

IRGINIA BASEBALL www.virginiasports.com | @UVABaseball | facebook.com/UVABaseball

Baseball Contact: Scott Fitzgerald | s.fitzgerald@virginia.edu | C: (908) 246-6818

UVA VS GEORGIA TECH

Virginia All-Time vs. Georgia Tech (First Meeting) ... 65-77-2 (4/28/1924)

Georgia Tech Last Win vs. Virginia4/11/2022 (6-4) Series Streak.....UVA, W-6

CHARLOTTESVILLE. VA.

DISHAROON PARK

· · · · · · · · · · · · · · · · · · ·	
GAME INFORMATION	UVA AT A GLANCE
Date/Time April 19 - 6 p.m. April 20 - 4 p.m. April 21 - 1 p.m.	UVA All-Time Record2531-1862-41 (136th season)
TelevisionACCNX	Disharoon Park All-Time Record592-174 (23rd season)
RadioWINA (98.9 FM/1070 AM/WINA.com) - Fri/Sun. only	Head CoachBrian O'Connor (21st season)
Live Stat Linkstatbroadcast.com/events/statmonitr.php?gid=va	Career Record (Record at UVA)

UVA WEEK-BY-WEEK NATIONAL RANKINGS								
	D1B	BA	Coaches	NCBWA	PG			
PRESEASON	14	10	11	11	10			
Week 1 (2/19)	14	10	11	11	10			
Week 2 (2/26)	13	8	9	10	9			
Week 3 (3/4)	13	8	12	11	10			
Week 4 (3/11)	17	15	15	16	17			
Week 5 (3/18)	14	13	11	12	15			
Week 6 (3/25)	9	8	6	8	10			
Week 7 (4/1)	15	12	11	11	13			
Week 8 (4/8)	11	9	10	9	10			
Week 9 (4/15)	10	9	8	10	9			

NOTE: UVA/ESPN/ACCN(X) use D1Baseball poll when referencing rankings.

Day	Teams	Pitcher	2024 Stats (W-L, ERA, IP, BB, SO)
Friday	Georgia Tech	RHP Aedan Finateri	4-1, 4.95 ERA, 43.2 IP, 14 BB, 48 SO
	Virginia	LHP Evan Blanco	4-1, 3.94 ERA, 45.2 IP, 11 BB, 51 SO
Saturday	Georgia Tech	LHP Cam Jones	2-1, 3.86 ERA, 28.0 IP, 12 BB, 24 SO
	Virginia	LHP Owen Coady	1-0, 3.54 ERA, 20.1 IP, 9 BB, 24 SO
Sunday	Georgia Tech	RHP Tate McKee	3-3, 5.70 ERA, 23.2 IP, 13 BB, 34 SO
	Virginia	TBA	n/a

LEADING OFF

· Virginia is a consensus top-10 team for the for the second time this season. The Cavaliers moved up one spot in this week's D1Baseball.com poll and have been as high as No. 9 back in the week six poll (March 25).

· Virginia features one of the top offenses in college baseball and come into the weekend with the most hits (468) of any team in the country. It ranks in the top five in the nation batting average (2nd - .343), doubles (2nd - 98), runs (3rd - 379), and scoring (3rd - 10.2 rpg).

· UVA is one of 11 teams in the country with 28 or more wins. Of those 11 teams, four reside in the (Florida St., Clemson, & North Carolina).

·Virginia is 18-3 at home this season and has won 55 of its last 63 games at Disharoon Park.

• The Cavaliers have won four of their last five ACC series, including series victories over then No. 7 Wake Forest and then No. 10 North Carolina. · Virginia head coach Brian O'Connor and Georgia Tech head coach Danny Hall were both members of the 2024 American Baseball Coaches Association (ABCA) Hall of Fame Class this past January. Hall is the DI active leader in career wins with 1,400 while O'Connor owns the highest active winning

AGAINST GEORGIA TECH

percentage (.705) of any DI coach (min. 10 years).

· Friday will be the 145th meeting between Georgia Tech and Virginia, a series that was started on April 28, 1924, an 8-4 Cavalier victory in Charlottesville. · Virginia has won six-straight games against the Yellow Jackets, only the second time 100-year-old series that UVA has won six consecutive games against Georgia Tech. The only other stretch of six wins in a row for the Cavaliers came between 2004 and 2005, Brian O'Connor's first two years at UVA. • During UVA's current six-game winning streak against Georgia Tech, the Cavaliers have outscored the Yellow Jackets, 76-37.

· Virginia took all four games against Georgia Tech last season, including a 15-1, run-rule victory in pool play of the ACC Tournament in Durham. The Cavaliers swept the regular season series against Yellow Jackets in Atlanta for the first time since 2004. The three wins in 2004 were the first three ACC wins of O'Connor's career and the first time in program history UVA won a series at Georgia Tech.

· Virginia has won six-straight home series against Georgia Tech dating back to 2010. UVA is unbeaten in seven of the eight series against the Yellow Jackets at Disharoon Park under O'Connor (2004-present).

PROBABLE STARTERS BY POSITION (Lineup Subject to Change)

Pos.	No.	Name, Class	AVG	GP-GS	AB	R	H	2B	3B	HR	RBI	SB-SBA Notes
С	23	Ethan Anderson, Jr.	.318	38-38	154	44	49	13	0	4	25	5-7 Went 7-for-11 (.636) w/ 9 runs scored, 2 RBI vs. Louisville
C/DH	28	Jacob Ference, Gr.	.413	29-28	109	38	45	10	2	10	26	8-9 Reached safely in 27 of 28 starts; 4th in ACC in slg % and batting avg.
1B/DH	9	Henry Ford, Fr.	.371	37-37	151	47	56	11	1	13	49	2-2 3 multi homer games; hit 3 homers at LOU; leads all NCAA freshman in hits
2B	7	Henry Godbout, So.	.389	28-27	95	27	37	13	1	3	27	1-3 Missed last 9 gms w/ injury; still ranks 9th in ACC in 2B
SS	6	Griff O'Ferrall, Jr.	.322	38-38	177	38	57	10	1	3	37	11-14 Toughest in ACC to K; 4th in ACC in hits; hit safely in 9-straight games
3B	5	Luke Hanson, Fr.	.309	34-24	94	24	29	5	1	5	26	2-2 co-Leads ACC, 4th in NCAA in sacrifice hits (9); 1st 2 HR game in finale at LOU
	21	Eric Becker, Fr.	.349	28-25	86	26	30	6	1	4	30	3-4 Last 5 gms: 8-for-19 (.421), 3 HR, 3B, 8 R, 14 RBI
LF/DH	16	Anthony Stephan, Jr.	.273	34-28	110	21	30	8	2	0	16	7-10 Reached in all but four of 28 starts
CF/LF	34	Harrison Didawick, So	298	38-38	151	53	45	7	0	15	50	8-10 T-3rd in ACC in HR; T-8 in NCAA & leads ACC in runs
	18	Bobby Whalen, Gr.	.400	35-21	90	22	36	7	1	0	19	4-5 5th in ACC in batting avg.; reached base in all but 3 starts this season
RF	8	Casey Saucke, Jr.	.358	38-38	162	40	58	10	0	8	42	4-4 5th in ACC in hits & 9th in ACC in RBI; 5-for-15, 6 RBI in last 3 gms

1st Base Coach: 1 Matt Kirby | 3rd Base Coach: 44 Kevin McMullan | Mound Visits: 41 Drew Dickinson | Pitching Changes: 26 Brian O'Connor

14-CONSECUTIVE NCAA TOURNAMENT APPEARANCES - '04-17 SUPER REGIONALS (8) - '09, '10, '11, '13, '14, '15, '21, '23 COLLEGE WORLD SERIES (6) - '09, '11, '14, '15, '21, '23 2015 NATIONAL CHAMPIONS

2024 SCHEDULE/RESULTS

			KESU				
	0 Hemor 1		11-7	2.0			
	Home: 18-3 Away: 8-6 Neutral: 3-0 Streak: W-1						
FEBRU/	ARY (8-0)						
Fri.	2/16	HOFSTRA	ACCNX	W, 10-8			
Sat.	2/17	HOFSTRA	ACCNX	W, 21-3			
Sun.	2/18	HOFSTRA	ACCNX	W, 11-9			
Wed.	2/21	ODU	ACCNX	W, 8-0			
		COLLEGE BASEBALL C					
Fri.	2/23		D1Baseba	W, 5-4			
Sat.	2/24		D1Baseba	1.			
Sun.	2/25	vs. Auburn 1	D1Baseba				
Wed.	2/28	VMI	ACCNX	W, 16-4			
MARCH Fri.	3/1	UMASS	ACCNX	W, 4-3 (10)			
Sat.	3/2	UMASS	ACCNX	L, 5-10			
Sun.	3/3	UMASS	ACCNX	W, 10-6			
Tue.	3/5	PENN STATE	ACCNX	W, 6-3			
Wed.	3/6	at George Washington	ESPN+	W, 26-12			
Fri.	3/8	at Miami*	ACCNX	L, 5-6			
Sat.	3/9	at Miami*	ACCNX	L, 12-16			
Sun.	3/10	at Miami*	ACCNX	W, 14-11			
Tue.	3/12	WILLIAM & MARY	ACCNX	W, 6-2			
Fri.	3/15	#7 WAKE FOREST*	ACCNX	W, 16-10			
Sat.	3/16	#7 WAKE FOREST*	ACCNX	L, 3-9			
Sun.	3/17	#7 WAKE FOREST*	ACCNX	W, 11-10 (10)			
Tue.	3/19	GEORGETOWN	ACCNX	W, 15-6			
Fri. Sat.	3/22	at Pitt*	ACCNX	W, 18-2 (7) W, 10-4			
Sat. Sun.	3/23 3/24	at Pitt* at Pitt*	ACCNX ACCNX	W, 10-4 W, 8-2			
Tue.	3/24	RICHMOND	ACCNX	W, 8-2 W, 15-5			
Thurs.	3/28	at #11 Duke*	ACCNX	L, 4-9			
Fri.	3/29	at #11 Duke*	ACCNX	W, 7-3			
Sat.	3/30	at #11 Duke*	ACCNX	L, 4-7			
APRIL (,			
Tue.	4/2	ODU	ACCNX	W, 4-0			
Thurs.	4/4	#10 NORTH CAROLINA		W, 14-11			
Fri.	4/5	#10 NORTH CAROLINA		W, 7-2			
Sat.	4/6	#10 NORTH CAROLINA		L, 7-12			
Tue.	4/9	VCU TOWSON	ACCNX	W, 8-4			
Wed. Fri.	4/10 4/12	at Louisville*	ACCNX ACCNX	ccd. W, 21-3			
Sat.	4/12 4/13	at Louisville*	ACCNX	W, 21-3 L, 10-14			
Sun.	4/14	at Louisville*	ACCNX	W, 16-7			
Tue.	4/16	at ODU	100101	L, 4-7			
Wed.	4/17	GEORGE MASON	ACCNX	W, 11-5			
Fri.	4/19	GEORGIA TECH*	ACCNX	6 p.m.			
Sat.	4/20	GEORGIA TECH*	ACCNX	4 p.m.			
Sun.	4/21	GEORGIA TECH*	ACCNX	1 p.m.			
Tue.	4/23	LIBERTY	ACCNX	6 p.m.			
Thurs.	4/25	at Boston College*	ACCN	7 p.m.			
Fri.	4/26	at Boston College*	ACCNX	3 p.m.			
Sat.	4/27	at Boston College*	ACCNX	1 p.m.			
Tue. MAY	4/30	at VCU ²	ESPN+	6:30 p.m.			
Wed.	5/1	NAVY	ACCNX	6 p.m.			
Wed.	5/8	GEORGE WASHINGTO		1 p.m.			
Fri.	5/10	NC STATE*	ACCNX	7 p.m.			
Sat.	5/11	NC STATE*	ACCN	4 p.m.			
Sun.	5/12	NC STATE*	ACCNX	1 p.m.			
Thurs.	5/16	VIRGINIA TECH*	ACCNX	6 p.m.			
Fri.	5/17	VIRGINIA TECH*	ACCN	6 p.m.			
Sat.	5/18	VIRGINIA TECH*	ACCNX	3 p.m.			
	un.May 21-26	ACC Tournament ³	TBD				
		NCAA Regionals ⁴	TBD				
	June 7-10	NCAA Super Regionals					
rnlue.J	nue to-june 50	College World Series ⁶	TBD				

Fri.-Tue.June 15-June 26 College World Series⁶ *Indicates ACC Contest | Home Games in BOLD

¹ Jacksonville, Fla. (121 Financial Ballpark) ² The Diamond (Richmond) | ³ Charlotte, N.C. |

⁴ Site TBA | ⁵Sites TBD |

6Charles Schwab Field (Omaha Neb.)

2024 VIRGINIA BASEBALL ROSTER

	Name	Pos.	B/T	Ht.	Wt.	CI.	Hometown/Previous School
2	Henry Godbout	INF	R/R	6-2	190	So.	Brooklyn, N.Y./Baylor School (TN)
3	Mark Gialluisi	С	R/R	5-11	205	Fr.	Westfield, N.J./Saint Joseph (Metuchen)
4	Jay Woolfolk	RHP	R/R	6-0	200	Jr.	Chesterfield, Va./Benedictine
5	Luke Hanson	INF	R/R	6-3	200	So.	Williamsburg, Va./Lafayette
6	Griff O'Ferrall	INF	R/R	6-1	185	Jr.	Richmond, Va./St. Christopher's
7	Aidan Teel	RHP/UTL	L/R	6-0	195	So.	Mahwah, N.J./Mahwah
8	Casey Saucke	OF	R/R	6-3	210	Jr.	Rochester, N.Y./Greece Athena
9	Henry Ford	INF	R/R	6-5	220	Fr.	Charlottesville, Va./The Baylor School (TN)
10	Bradley Hodges	LHP/OF	L/L	6-1	195	So.	Fleming Island, Fla./St. Johns Country Day
12	Charlie Oschell	RHP	R/R	6-5	225	Fr.	Phoenixville, Pa./Malvern Prep
13	Ryan Osinski	RHP	R/R	6-6	235	So.	Alexandria, Va./St. Stephens and St. Agnes/Bucknell
14	Jack O'Connor	RHP	R/R	6-5	225	So.	Arlington, Va./Bishop O'Connell
15	Evan Blanco	LHP	L/L	6-0	205	So.	Woburn, Mass./Austin Preparatory School
16	Anthony Stephan	OF	L/R	5-11	195	Jr.	Ridgewood, N.J./Ridgewood
17	Tristan Head	INF	S/R	6-1	200	Fr.	Jupiter, Fla./The Benjamin School
18	Bobby Whalen	OF	R/R	6-0	185	Gr.	Camp Hill, Pa./Cedar Cliff/Indiana
19	Owen Coady	LHP	R/L	6-3	250	Gr.	Larchmont, N.Y./ Rye Country Day School/Penn
20	Antonio Perrotta	1B	L/L	6-4	230	Fr.	Rockville, Md./Georgetown Prep
21	Eric Becker	INF	L/R	6-3	190	Fr.	Thiells, N.Y./Don Bosco Prep
23	Ethan Anderson	C/UTL	S/R	6-2	215	Jr.	Virginia Beach, Va./Frank W. Cox
25	Matthew Buchanan	LHP	L/L	6-0	195	Jr.	Lebanon, Va./Lebanon
27	Joe Savino	RHP	R/R	6-4	220	Gr.	Ronkonkoma, N.Y./ Connetquot
28	Jacob Ference	С	R/R	6-2	220	Gr.	Mt. Airy, Md./Linganore/Salisbury
29	Blake Barker	LHP	R/L	6-1	225	Jr.	Chardon, Ohio/Chardon/Seton Hill
30	Kevin Jaxel	RHP	R/R	6-5	220	So.	Congers, N.Y./Don Bosco Prep
31	Angelo Tonas	LHP	L/L	5-11	185	Gr.	Hillsborough, Calif./Sacred Heart Schools Atherton/Georgetown
32	Walker Buchanan	OF	R/R	6-3	220	F.	Jupiter, Fla./The Benjamin School
33	Freddy Beruvides Jr.	LHP	L/L	6-0	225	Fr.	Palm Beach Gardens, Fla./The Benjamin School
34	Harrison Didawick	OF	L/L	6-4	215	So.	Chesapeake, Va./Western Branch
35	Cullen McKay	RHP	R/R	6-1	210	So.	Norfolk, Va./Maury
36	Bryson Moore	RHP	R/R	6-3	215	Fr.	Fairfax, Va./Gonzaga College HS
37	Tommy Roldan	LHP/OF	L/L	6-1	210	Fr.	Poolesville, Md./Georgetown Prep
38	Dean Kampschror	LHP	L/L	6-5	225	Jr.	Falls Church, Va./Justice
39	Chase Hungate	RHP	L/R	6-1	175	Jr.	Abingdon, Va./Abingdon/VCU
40	Matt Augustin	RHP	R/R	6-2	195	Fr.	Cherry Hill, N.J./Bishop Eustace
45	Luke Schauer	LHP	L/L	6-2	210	Sr.	Washington, D.C./St. John's College
47	Nate Bassett	RHP	R/R	6-3	210	Fr.	Bristow, Va./Patriot
48	Patric Menk	LHP	S/L	6-1	195	Fr.	Jacksonville, Fla./The Bolles School

Scott Clore

Head Coach: Associate Head Coach: Assistant Coaches:

Student Assistant Coach: Asst. AD for Baseball Administration: **Recruiting & Operations Assistant: Director of Player Development & Scouting: Scouting & Operations Assistant:** Athletic Trainer: **Director of Baseball Sport Performance: Student Managers:** Performance & Mindset Development:

QUICK FACTS

THE UNIVERSITY OF VIRGINIA

Nomo	The University of Virginia
Name	The University of Virginia
Founded	by Thomas Jefferson in 1819
Nicknames	Cavaliers, Wahoos, 'Hoos
Location	Charlottesville, Va.
Enrollment	
President	James E. Ryan
Athletics Director	Carla Williams
Conference	Atlantic Coast
Colors	Orange and Blue

TEAM INFORMATION

2023 Record	50-15 overall, 19-11 ACC (1st Coastal)
2023 ACC Tournament	
2023 Postseason	
2023 Final Rankings6 (D1	1B, Coaches); 7 (CBN, NCBWA); 8 (BA, PG)
Letterwinners Returning/Lost	
Position Players Returning/Lost	t
	t
Starting Position Players Return	ning/Lost6/3
Starting Pitchers Returning/Los	st
Pitchers Returning/Lost	
Newcomers 19 (13 freshm	en, 4 grad transfers, 2 four-year transfers)

STADIUM INFORMATION

26 Brian O'Connor (Creighton '93), 21st season

1 Matt Kirby (William & Mary '03), 13th season

Kraigen Rasalla (Dominican '18), first season John Hendry (Indianapolis '21), third season

Brian McGuire (Slippery Rock '93), 21st season

John Hicks (Virginia '24), first season Justin Armistead (Virginia '08), ninth season

Justin Weiss (Lafayette '23) first season

Andrew Benham (Eastern '19), first season

Brandon Guyer (Virginia '07), second season

44 Kevin McMullan (Indiana-Pa. '90), 21st season 41 Drew Dickinson (Illinois '09), fifth season

Facility (Capacity)	Davenport Field at Disharoon Park (5,919)
Dimensions	
Surface	Natural Grass
First Year of Operation	
Largest Attendance Figure	5,919 (6 times - last: vs. Duke 6/11/23)
First Game	Feb. 16, 2002 vs. Bucknell
Hosted Regionals	
Hosted Super Regionals	

2024 ACC COACHES PRESEASON POLL

Coastal Division	Atlantic Division	Overall Champion:	
1. Wake Forest (10) - 95	1. Virginia (1) – 88	Wake Forest	
2. Clemson (1) - 79	2. North Carolina (2) -	- 86	
3. NC State - 68	3. Duke - 71		
4. Florida State - 54	4. Miami - 56		
5. Louisville - 48	5. Georgia Tech - 40		
6. Notre Dame – 31	6. Virginia Tech – 34		
7. Boston College – 17	7. Pitt - 17		
Number of first overall cham	pion votes in ()		

ALPHABETICAL N

ALF	PHABETICAL	
NO.	NAME	POS.
23	Anderson, Ethan	C/UTL
40	Matt Augustin	RHP
29	Barker, Blake	LHP
47	Bassett, Nate	RHP
21	Becker, Eric	INF
33	Beruvides Jr., Freddy	LHP
15	Blanco, Evan	
25	Buchanan, Matthew	
32	Buchanan, Walker	OF
19	Coady, Owen	
34	Didawick, Harrison	
28	Ference, Jacob	
9	Ford, Henry	
3	Gialluisi, Mark	
2	Godbout, Henry	
5	Hanson, Luke	
17	Head, Tristan	INF
10	Hodges, Bradley	
39	Hungate, Chase	
30	Jaxel, Kevin	
38	Kampschror, Dean	
35	McKay, Cullen	RHP
48	Menk, Patric	LHP
36	Moore, Bryson	
14	O'Connor, Jack	
6	O'Ferrall, Griff	
12	Oschell, Charlie	
13	Osinski, Ryan	
20	Perrotta, Antonio	
37	Roldan, Tommy	
8 27	Saucke, Casey	
27 45	Savino, Joe	
45 16	Schauer, Luke Stephan, Anthony	
10	Teel, Aidan R	
31	Tonas, Angelo	
18	Whalen, Bobby	
4	Woolfolk, Jay	RHP
-7	noonon, Juy	
PRO	ONUNCIATIONS	

PRONUNCIATIONS

Augustin Au	igus-TEEN
Beruvides Bet-c	h-vee-des
DidawickD	ID-uh-wick
Ference	. FER-entz
Gialluisi JEE-a	ah-lou-see
KampschorC	AMP-sure
Oschell	Oh-SHELL
Osinski	Oh-SIN-ski
Perrotta	PAH-radda
Roldan	Roll-DAHN
Saucke.SOW-kee (rhyme	s w/ how)
Schauer	Shower
Stephan	Steph-AHN

BREAKDOWN BY STATE/ PROVINCE/COUNTRY

California1
District of Columbia1
Florida5
Massachusetts1
Maryland3
New York6
New Jersey4
Ohio1
Pennsylvania2
Virginia14
5

BREAKDOWN BY CLASS

True Freshman	13
Sophomore	10
Junior	9
Senior	1
Graduate	5

HEAD COACH BRIAN O'CONNOR

PERSONAL INFORMATION

Born: April 21, 1971, in Omaha, Neb. High School: Saint Albert H.S., Council Bluffs, Iowa (1989) College: Creighton (1993), bachelor's in marketing Coaching Career: Creighton, Assistant Coach (1993-94) Notre Dame, Assistant Coach (1994-2001)

Notre Dame, Assoc. Head Coach (2001-03)

Virginia, Head Coach (2004-present)

Family: Married to former Cindy Petratis; three children - daughters, Ellie and Maggie and son, Dillon

VIRGINIA NOTES

All-time winningest coach at Virginia

Named the ACC Coach of the Decade (2010-19) by D1Baseball.com

 One of nine coaches in the history of the ACC to accumulate 700 wins and his .704 winning percentage is the highest among active NCAA coaches.

Won 2015 NCAA National Championship (one of 8 active coaches to own a national title)

•Three-time National Coach of the Year (2006, '09, '15) •Four-time ACBA Atlantic Region Coach of the Year (2004, '09, '11, '14, '15)

• Five-time ACC Coach of the Year (2004, '10, '11, '13, '14) • NCAA tournament appearances in 14-straight seasons (UVA had been to three NCAA tournaments prior to his arrival)

Guided UVA to 2009, 2011, 2014, 2015, 2021, 2023 College World Series including the 2014 and 2015 CWS Finals 2009 trip to CWS was first in school history

(Irvine Regional and Oxford Super Regional champions) • Competed in 17 NCAA regionals and eight super regionals (hosted nine NCAA regionals and five super regionals) • Has won eight regionals, six super regionals

Led UVA to 2010, 2011 & 2023 ACC Coastal Division titles Second fastest in ACC history to reach 600 wins (825 games); only FSU's Mike Martin did so faster (802)

 One of eight coaches in history of ACC with 300 conference wins Led teams to ACC Championship games in 2005, 2008, 2009 and 2011 (won '09 and '11 titles)

• Five 50-win seasons (51 in 2010, 56 in 2011, 50 in 2013, 53 in 2014, 50 in 2023)

Guided UVA to school-record win total each year from 2009-11 (49 in 2009, 51 in 2010, 56 in 2011)

 97 players picked in Major League Baseball Draft over the last 20 years and 31 have reached the big leagues

 $\cdot \text{UVA}$ has had 38 All-America and 89 all-conference selections in his tenure

CAREER NOTES

-Associate head coach of Notre Dame's 2002 College World Series team (head coach was former LSU coach Paul Mainieri)

Assistant coach at Notre Dame from 1994-2003
 Played college baseball at Creighton and nitched or

 Played college baseball at Creighton and pitched on the Bluejays' 1991 College World Series team
 Played in the minor leagues in the Philadelphia Phillies' farm

system before assistant coaching stints at Creighton and Notre Dame

COACHING RECORD AT VIRGINIA

	ILC ILLOOND /		
Year	Overall	ACC	Postseason
2004	44-15	18-6	NCAA C'ville Regional
2005	41-20	14-14	NCAA Corvallis Regional
2006	47-15	21-9	NCAA C'Ville Regional
2007	43-14	19-9	NCAA C'Ville Regional
2008	39-23	15-15	NCAA Fullerton Regional
2009	49-15-1	16-11-1	NCAA College World Series
2010	51-14	23-7	NCAA Super Regional
2011	56-12	22-8	NCAA College World Series
2012	39-19-1	18-12	NCAA C'Ville Regional
2013	50-12	22-8	NCAA Super Regional
2014	53-16	22-8	NCAA CWS Finals
2015	44-24	15-15	NCAA National Champions
2016	38-22	19-11	NCAA C'ville Regional
2017	43-16	18-12	NCAA Fort Worth Regional
2018	29-25	12-18	
2019	32-24	14-16	
2020	14-4	2-1	
2021	36-26	18-18	NCAA College World Series
2022	39-19	17-13	NCAA Greenville Regional
2023	50-15	19-11	NCAA College World Series
2024	29-9	11-7	-
Career	868-362-2	355-229-1	L

SPLIT MIDWEEK

Virginia lost its first midweek game in nearly two years, a span of 29 games when it fell 7-4 against ODU at Harbor Park on Tuesday. Virginia was held to seven hits, its second lowest total of the season. The Cavaliers bounced back with an 11-5 win over George Mason, a contest in which they never trailed. UVA kept its 26-game home win streak against midweek opponents intact.

ON THE MOUND

• Evan Blanco is the only Cavalier on the staff with nine weekend starts and has proved to be Virginia's most consistent pitcher this season.

He has turned in back-to-back quality starts in wins over then-No.
 10 North Carolina and Louisville. He has two of UVA's four quality starts this season.

Against Louisville last week, the Blanco established a new career-high with 11 strikeouts, the most by a Cavalier pitcher this season. After surrendering a leadoff home run in the first inning, he retired 14 of the next 15 batters. Blanco did not walk a batter and has issued only 11 free passes all year, tied for the fifth-fewest in the league.

• **Owen Coady** will make his fourth start of the season and served as last weekend's Sunday starter at Louisville. He pitched the first three innings and three runs on five hits.

 Coady has also made eight relief appearances this year, allowing one run over nine innings pitched out of the bullpen. He also has pitched in both of UVA shutouts this season. Of his 24 strikeouts in 2024, 13 have come in relief efforts.

• Saturday will be Coady's 20th collegiate start. He has served has Penn's Friday night start last season where he earned Second Team All-Ivy League honors.

POTENT ATTACK

The Virginia offense is ranks in the top-10 in the country in seven different categories – hits (1st – 482), doubles (1st – 100), batting average (2nd - .343), runs (2nd – 390), scoring (3rd – 10.3 rpg), slugging percentage (9th – .574) and on-base percentage (10th – .435).

• Virginia's 482 hits are 34 more that Texas Tech who has the second-most in the in the country.

•The Cavaliers are one of four teams in the country averaging over 10 runs per game – Wofford (11.0), Tennessee (10.3) and Austin Peay (10.1).

Virginia scored double-digit runs 20 times this season and is 18-2 when scoring 10 or more runs in a game.

• UVA leads the ACC in batting average, doubles, hits, on-base percentage, runs and scoring.

 Last season, Virginia led the country in batting average, doubles and hits. It ranked in the top-10 in seven different offensive categories.
 Virginia is tied for the third-highest scoring margin of any ACC team and tied for the 9th best in the NCAA, outscoring its opponents by average of 4.0 runs per game.

Highest Scoring Margin in ACC

Florida State +5.1 Duke +4.4 *Virginia* +4.0 North Carolina +4.0

HOOS DIG THE LONG BALL

 \cdot In Wednesday's game against George Mason, Virginia hit its 67th and 68th home runs of the season, the third-most ever in a single season. UVA has hit 35 of its 68 home runs at Disharoon Park.

Most UVA Home Runs in a Single Season

1.	83	2023
2.	75	2022
2. 3.	67	1988
	66	2024
4. 5.	62	1996

• Harrison Didawick reached the 15-home run mark in just 36 games, tied for the second-fastest in program history. In 1994 it took only 34 games for Brian Buchanan to reach the 15-home run mark. Last season, Jake Gelof broke UVA's single season mark and also had 15 long balls in his first 36 games.

FASTEST TO 15 HOMERS

RK	Name	GMS	TOTAL
1.	Brian Buchanan (1994)	34	22
2.	Harrison Didawick (2024)	36	15
	Jake Gelof (2023)	36	23
4.	Jake Gelof (2022)	40	21
5.	Jon Benick (2001)	41	18
6.	Jarrett Parker (2009)	52	16
7.	Joe Koshansky (2004)	53	16
8.	Mark Reynolds (2002)	55	15
9.	Ethan Anderson (2023)	65	15

Didawick needs one more home run and he will be tied with Jarrett Parker (2009) and Joe Koshansky for the fifth-most in a single season ever by a UVA hitter.

Most Home Runs in a Single Season (UVA History)

1.	Jake Gelof (2023)	23
2.	Brian Buchanan (1994)	22
3.	Jake Gelof (2022)	21
4.	Jon Benick (2001)	18
5.	Jarrett Parker (2009)	16
	Joe Koshansky (2004)	16
7.	Mark Reynolds (2002)	15
	Ethan Anderson (2023)	15
	Harrison Didawick (2024)	15
10.	Kent Savedge (1986)	14
	Kevin McDonald (1988)	14
	E.J. Anderson (1996)	14
	Adam Haseley (2017)	14

• **Henry Ford** has hit six home runs in his last eight games played, including multi-homer games in each of the last two ACC series openers. He hit three homers on Thursday night (April 4) against North Carolina and went deep in his first two at bats against Louisville on April 12. Ford is two home runs shy of matching UVA single-season freshman record held by former Cavalier big leaguer Mark Reynolds who hit 15 in 2002. One more home run for Ford and he will join Reynolds as the only two freshmen on UVA's top-10 single-season home run list.

• Six different Cavaliers have put forth multi-home run games this season – Jacob Ference (3), Henry Ford (3), Harrison Didawick (1), Ethan Anderson (1), Luke Hanson (1) and Casey Saucke (1). • Virginia went four games without a home run before blasting five in the opener against North Carolina on April 5. It marked the longest home run drought since a four-game spell between March 27 – April 21, 2021. The Cavaliers broke out of that homerless spell in 2021 with a grand slam by Nic Kent in an 8-2, game two at Georgia Tech. The win proved significant as UVA went on to win 14 of its next 20 ACC games after starting league play 4-12, a run that sparked a berth into College World Series for the fifth time in program history. Henry Ford broke UVA's latest home run drought with his first career grand slam and the second by a Cavalier this season (Henry Godbout vs. GW on March 6). It was the first of three long balls for Ford in the contest, the first three-homer game by a UVA hitter since 2002 (Dan Street vs. ODU).

PLAYER NOTABLES

• Eric Becker has played nine-straight games at second base for the injured Henry Godbout. Over his last five games he is 8-for-19 (.421) with 3 HR, 3B, 8 R, 14 RBI at the plate.

• Griff O'Ferrall is statistically the toughest batter in the ACC to strikeout (11.8 AB/K). He leads the team with 19 multi-hit efforts including five in his last seven games.

 O'Ferrall has scored 170 career runs, tied with former Kyle Teel for the eighth most in program history. He needs five more hits to enter the top-10 in program history in hits and currently has 235. He broke UVA's single-season hits record last season with 108.

 Henry Ford's 56 hits are the most of any freshman in the country and his 13 homers are tied for second-most of any first year in D-I baseball. Ford has reached base safely in 30-straight games, the longest active streak on the team.

 Casey Saucke recorded his 200th hit on Wednesday against George Mason in a 3-for-5 effort at the plate. It marked the 7th time this season Saucke has produced three or more hits in a game. Saucke leads the Cavaliers with 58 hits, the third-most in the ACC.

 In addition to his home run prowess this season, Harrison Didawick has scored an ACC-best 53 runs, the eighth-most in all of DI college baseball.

• Ethan Anderson went 7-for-11 (.636) and scored nine runs in last weekend's three-game series at Louisville. He recorded his second career five-hit game He's the third Cavalier this season with a five-hit performance.

 Bobby Whalen enters the series ranked fifth in the ACC in batting average (.400). He's reached in all but three of his starts this season.
 Luke Hanson is 9-for-20 (.450) with seven runs scored and seven RBI in his last five games. He produced his first multi-home run game in the series finale against Louisville last Sunday. Hanson leads the ACC with nine sac bunts this season.

OFF TO THE RACES IN LOUISVILLE

Virginia matched the school record for runs in a three-game ACC series, previously set in 2009 at Wake Forest. UVA scored 18 runs in the opener, eight runs in the middle game and 21 in the finale.
The 47 runs scored by Virginia are the most in any three-game series since plating 60 in a three-game series against Cornell in 2022.
The Cavaliers hit 11 home runs in the series, five in the opener, one in the middle game and six in the series finale. UVA has hit five or more home runs in a game, three times this year. Three different players had multi-home run games in the series – Henry Ford, Jacob Ference and Luke Hanson.

• The 21 runs on Friday were the most by any ACC team in a conference game this season and the most by the Cavaliers in a ACC game since scoring 27 against Maryland on April 23, 2010.

 Virginia scored 10 runs in the ninth inning in Friday's opener, the most in a single-inning this season and the most ninth-inning runs in any game over the last 24 years.

MOST DOUBLES IN UVA HISTORY

1.	Tyler Cannon	(2007-10)	62

- 2. Steven Proscia (2009-11) 59
- 3. John Hicks (2009-11) 54
- 4. Brandon Guyer (2005-07) 53
- 5. Bill Narleski (1984-87) 52 6. Kenny Towns (2012-15) 51
- 6. Kenny Towns (2012-15) 51 Ethan Anderson (2022-24) 51
- * Cavalier sophomore Ethan Anderson set UVA's single season for doubles with 26 in 2023.

MOST STOLEN BASES IN UVA HISTORY

NUJI	STOLEN DASES IN OVA INSTO	NI
1.	Greg Miclat (2006-08)	83
	David Stone (1999-02)	83
3.	Bill Narleski (1984-87)	72
4.	Adam Robinson (1994-97)	57
5.	Bobby Rivell (1987-90)	56
6.	Matt Street (2002-05)	55
7.	Chris Kughn (1987-90)	50
8.	Tyler Cannon (2007-10)	49
9.	Phil Gosselin (2008-10)	48
10.	Mike Mitchell (2004-07)	47
	Robbin Marvin (1969-72)	47
~	Griff O'Ferrall (2022-24)	44

- Junior **Griff O'Ferrall** stole two bases in the three-game series at Pitt, becoming the newest member of UVA's 40 career stolen bases. He's the first Cavalier with 40 career stolen bases since 2010 – Phil Gosselin (48), Tyler Cannon (49), Jarrett Parker (46). O'Ferrall needs three stolen bases to enter UVA's all-time top-10.

DOWN GOES NO. 7

•Virginia took two out of three against then-No. 7 Wake Forest on March 15-17, a matchup of the defending Atlantic and Coastal Division Champions. The Demon Deacons were the country's consensus preseason No. 1 team and held the position for each of the first three weeks of the season.

•Virginia had a total of 15,278 fans at Disharoon Park over the threegame stretch including a sellout (5,919) for Saturday's middle game. The sellout was Virginia's first ever in the month of March.

The Cavaliers won their seventh-straight series against Wake Forest at Disharoon Park. The Cavaliers are 17-4 against Wake Forest in Charlottesville under head coach Brian O'Connor.

The win was Virginia's first over a top-10 foe in the regular season since taking two out of three against then-No. 7 NC State in 2020. The 2020 season was canceled four days later due to the CoVID19 pandemic.

SERIES SALVAGE IN MIAMI

•The Cavaliers led by at least four runs in all three-games at Miami last weekend. The Hurricanes overcame a 4-run advantage in the opener on Friday and did the unthinkable, erasing a nine-run deficit in the middle game.

 Virginia used their own comeback magic in the finale, tying the game in the eighth on a Casey Saucke solo homer and plated three runs in the top of the ninth to open up a three-run advantage. The Cavaliers escaped bases loaded jams in the eighth and ninth innings to preserve the 14-11 victory.

The 31 runs in the series were tied for the most every by the Cavaliers against the Hurricanes. The two teams combined for 64 runs and 83 hits over the weekend. The 64 combined runs were the most 22 all-time, three-game series between the two schools.

two-run double in the top of the ninth inning to give UVA a three-run cushion in the series finale.

D.C. POWER SURGE

 Virginia hit eight home runs at George Washington on March 6, the second-most in a single-game in program history. A school-record, seven different Cavaliers homered in the contest including Henry Ford who left the yard twice.

·Virginia eclipsed the 20-run mark for the second time this season (21 vs. Hofstra – 2/17) with a 26-run outburst against the Revolutionaries. It marked back-to-back seasons that UVA has scored 26 runs in a game and is the 10th time since 1950 UVA has scored 26 or more runs in a game.

As a team UVA accumulated 24 hits, the most since racking up 25 against Longwood last year. The Cavaliers accumulated 54 total bases in the contest, the most in a game in the last 25 years.
Freshman Eric Becker collected five hits (four singles, one double) in UVA's 26-12 win over George Washington on Wednesday. The five hits were the most in a game by any UVA freshman in the last 25 years.

His seven at bats were the most by any UVA player since 2015 when Christian Lowry, Daniel Pinero and Kenny Towns all had eight at bats in UVA's 18-inning game against Marist.

O'CONNOR 850

• Brian O'Connor reached his 850th Career win on March 5, a 6-3 victory over Penn State at Disharoon Park

• Now in his 21st season, O'Connor is the eighth baseball coach in ACC history to accumulate 850 wins at an ACC institution. His .705 winning percentage is the highest of any active coach in DI baseball (min. 10 years).

All his career wins have come at Virginia. He became the program's all-time wins leader on May 28, 2016 with his 595th win, a 7-2 victory over Louisville in the ACC Tournament.

Overall Wins (While a Member of ACC)

Coach	Years	Wins
Mike Martin, Florida State	1992-19	1,363
Danny Hall, Georgia Tech*	1994-present	1,192
Bill Wilhelm, Clemson	1958-93	1,161
Jim Morris, GT & UM	1982-93, 2005-18	1,072
Elliott Avent, NC State*	1997-present	1,018
Jack Leggett, Clemson	1994-15	955
Mike Fox, North Carolina	1999-20	948
Brian O'Connor, Virginia*	2004-present	868
Mike Roberts, North Carolina	1978-98	780
*Active		

Fastest to 850 wins in ACC History (While a member of ACC)

	Years	Seasons	Games
Mike Martin, Florida State	1992-19	16	1,142
Brian O'Connor, Virginia	2004-present	21	1,206
Mike Fox, North Carolina	1999-20	20	1,216
Danny Hall, Georgia Tech	1994-present	20	1,249
Jack Leggett, Clemson	1994-15	20	1,256
Jim Morris, GT & Miami	1982-93; 2005-18	21	1,269
Bill Wilhelm, Clemson	1958-93	30	1,290
Elliott Avent, NC State	1997-present	23	1.359

ACC Wins (While a Member of ACC)

Coach	Years	Wins
Mike Martin, Florida State	1992-19	506
Danny Hall, Georgia Tech	1994-present	470
Jim Morris, GT & UM	1982-93, 2005-18	388
Elliott Avent, NC State	1997-present	388
Bill Wilhelm, Clemson	1958-93	378
Jack Leggett, Clemson	1994-15	369
Mike Fox, North Carolina	1999-20	359
Brian O'Connor, Virginia	2004-present	355
*Active		

UNDISPUTED JAX CHAMPS

-Virginia was awarded the championship belt after it captured the inaugural Jacksonville College Classic title this past weekend. After outlasting Wichita State in 10 innings on Friday, the Cavaliers downed then-No. 18 Iowa (12-9) and handed Auburn its first loss of the season with a 6-4 win on Sunday.

 Henry Ford, Henry Godbout, Casey Saucke, Anthony Stephan and Jay Woolfolk were each listed on the All-Tournament team.
 The Cavaliers made it to two ACC Championship games (2005 & 2008) when the conference tournament was played in Jacksonville.
 UVA improved to 11-6 all-time in games at 121 Financial Ballpark, home of the Jacksonville Jumbo Shrimp, Triple-A affiliate of the Miami Marlins.

PRESEASON RECOGNITIONS

 Juniors Ethan Anderson and Griff O'Ferrall headlined the Cavaliers preseason awards. O'Ferrall was a unanimous preseason All-American while Anderson garnered preseason All-America honors from D1Baseball and the NCBWA.

The duo of Anderson and O'Ferrall were also included on the Golden Spikes Award Watch List, an award annually given to the nation's top amateur player. Multiple Cavaliers have been featured have been featured on the preseason watch list in three of the last four years. Virginia had two semifinalists for the award last season in Jake Gelof

and Kyle Teel. •Virginia is ranked in all four major College Baseball polls and is ranked as high as No. 10 according to Baseball America. The No. 14 ranking from D1Baseball is the program's highest preseason slot in the poll since 2016.

ROSTER MAKEUP

• UVA added 19 newcomers (13 freshmen, 4 grad transfers, 2 fouryear transfers) to bolster its 2024 roster. D1Baseball ranked UVA's freshman class No. 21 in the country.

The Cavalier offensive attack, which co-led the country in team batting average (.332) and led the nation in doubles (172), doubles per game (2.65) and hits (766), returns nearly 60 percent of its at bats from a year ago. The 1,137 returning at bats are the most by UVA since the 2017 season.

•Virginia will need to replace three starting pitchers that all saw action the weekend rotation. Righthander Jack O'Connor, who made 11 weekend starts as a true freshman, will be the Cavaliers' top returning arm.

HOME FIELD ADVANTAGE

• Disharoon Park is in its 23rd season playing as the home of Virginia baseball. The Cavaliers have won 77 percent (592-174) of its games at The Dish since the facility opened in 2002.

The program's total attendance record (154,507) fell last season and UVA averaged it's second-highest per game total (3,678) in program history.

The Cavaliers ended the season with five-straight sellouts. Six of the top eight crowds in Disharoon Park history came over the six-game postseason run.

Virginia finished 37-5 mark at home in 2023, the most home wins of any team in the country and a new program record eclipsing the single-season record of 35 set in 2011 and 2013.

•The 32 regular season home wins were tied for the most in program history (2013).

2023 SEASON IN REVIEW

 Reached the Men's College World Series for the sixth time in program history and the second time in the last three seasons. The six trips to Omaha are tied for the second-most of any college baseball program since 2009.

• Virginia won the ACC Coastal Division Championship for the first time since winning back-to-back titles in 2010 and 2011. Virginia has finished first or second in the Coastal in 10 of the last 14 seasons. • Virginia was one of five 50-win teams in college baseball in 2023. It marked the fifth 50-win season in program history, all have come in the last 14 years. Only one other team has more 50-win seasons in that span (Louisville).

· UVA's 44 regular season wins are the second-most in UVA history. The program record of 45, has been achieved four times (2006, 2010, 2011, & 2013).

· UVA's 19 ACC wins were the most since 2016.

•Virginia was the last undefeated team in the country, winning its first 14 games. It became the first team in the country to reach 30 wins and the second team to attain 40 wins.

• The 14-game win streak to start the season was the second-longest in program history and the Cavaliers later matched their best 25game start by winning 23 of their first 25 games.

•The Cavaliers scored 65 runs in the first four games of the season, the second-best offensive output in the recorded Virginia baseball history. The inaugural 1889 club scored 70 through its first four games of its seven-game season.

Virginia earned the No. 7 National Seed and hosted an NCAA Regional for the first time since 2016 and a Super Regional for the first time since 2015. It marked the fifth top-8 seed in program history.
 UVA was a consensus top-8 team in the final national rankings. The Cavaliers ascended as high as No. 5 in the D1Baseball.com poll and lived in the top-10 for five-straight weeks from March 20 to April 17.
 Virginia went 25-0 against non-conference opponents in the regular season, only the third team since 2010 to accomplish the feat -- Virginia (2023 - 25-0). Texas A&M (2015 - 25-0) and Arizona State

Virginia (2023 - 25-0), Texas A&M (2015 - 25-0) and Arizona State (2010 - 24-0).

	VIRGINIA VS.	GFORGIA	TECH		4/4/1999	н	W	6-5
n					4/14/2000	A	L	4-8
an 9-			TECH (65-7		4/15/2000	A A	L	1-5 6-12
í			: 26-42-2		4/16/2000 3/30/2001	H	W	3-12
n		H	30C: 39-22 W	-1 8-4	3/31/2001	Н	L	3-10
)	4/28/1924 4/29/1924	Н	L	0-4 1-3	4/1/2001	н	L	9-13
	5/6/1924	A	W	7-4	4/26/2002	А	W	5-1
of	4/30/1926	Н	W	7-6	4/27/2002	А	L	2-3 (12)
"	4/2/1926	Н	L	6-7	4/28/2002	А	L	3-9
	4/2/1973	A	W	6-4	5/9/2003	Н	L	0-7
ŀ	4/3/1973	A	Т	11-11	5/10/2003	Н	L	2-5
	3/4/1974	A	W	14-6	5/11/2003 3/12/2004	H A	L W	0-1 4-3
	3/5/1974 3/7/1974	A A	L	2-4 3-8	3/13/2004	A	W	4-3 2-1
	3/6/1976	A	W	9-7	3/14/2004	A	W	8-5 (10)
	3/7/1976	A	L	2-3	4/22/2005	Н	W	4-2
	4/19/1980	A	W	5-4	4/23/2005	Н	W	9-2
	4/20/1980	A	W	10-8	4/24/2005	H	W	2-1
s	4/16/1981	Н	W	11-1	5/29/2005 # 3/10/2006	(17) A	L	3-4 2-8
	4/17/1981 4/22/1981 #	H (10)	W L	10-8 2-5	3/11/2006	A	L	6-7
	4/16/1982	(10) A	L	4-6 (7)	3/12/2006	А	W	6-3
	4/16/1982	А	L	2-12 (7)	4/13/2007	Н	L	1-2 (11)
	3/22/1983	Н	L	8-19	4/14/2007	Н	W	7-6
	3/23/1983	Н	W	15-2	5/24/2007 #	(17)	W	4-1
	4/21/1983 #	(10)	W	8-1	5/15/2008 5/16/2008	H H	W L	4-2 8-14
	3/9/1984 3/10/1984	A A	L W	2-7 13-1	5/17/2008	Н	L	7-9
a	3/30/1985	Ĥ	L	4-8	4/11/2009	A	L	6-7
S	3/31/1985	Н	W	9-4	4/11/2009	А	W	11-10
	3/8/1986	A	L	7-9	4/12/2009	А	Т	4-4
	3/9/1986	A	L	4-18	4/9/2010	Н	W	7-4
	3/12/1987	A H	L	2-18	4/10/2010 4/11/2010	H H	L W	7-9 9-1
e	3/28/1987 3/29/1987	Н	W	3-2 19-3	4/8/2011	A	Ŵ	6-2
	3/19/1988	A		10-11 (10)	4/9/2011	A	W	12-9
	3/20/1988	A	W	12-9	4/10/2011	А	L	8-10
	3/27/1988	Н	L	2-13	5/11/2012	Н	W	6-5
	5/14/1988 #	(14)	L	4-5	5/12/2012	Н	W	4-2
n	3/10/1989	A H	L	0-18 2-3	5/13/2012 5/25/2012 #	H (4)	L	4-5 (10) 17-5 (7)
	4/16/1989 4/16/1989	Н	L	2-3 2-6	4/12/2013	A	L	1-2
	5/13/1989 #	(14)	L	0-3	4/13/2013	А	W	7-2
	3/9/1990	A	L	6-17	4/14/2013	А	L	2-3 (6)
	3/10/1990	A	L	4-9	5/23/2013#	(13)	W	8-2
	3/11/1990	A	L	6-13	5/9/2014 5/10/2014	H H	W	4-3 4-3 (11)
ne	3/25/1991 3/26/1991	H H	W L	6-5 1-11	5/11/2014	н	W	3-1
	3/27/1991	Н	L	0-13	4/10/2015	A	W	14-4
lt	5/13/1991 #	(14)	L	3-9	4/11/2015	А	L	4-11
IL	3/13/1992	А	L	3-4 (7)	4/12/2015	A	L	3-4
	3/13/1992	A	L	4-10 (7)	5/19/2015#	(4) ⊔	W	11-0 (7)
	3/14/1992 3/26/1993	A H	L	4-5 (10) 3-6 (10)	5/13/2016 5/14/2016	H H	W	6-3 9-4
	3/28/1993	н	W	3-2 (7)	5/15/2016	Н	L	4-5
	3/28/1993	Н	L	5-7 (7)	5/18/2017	А	L	7-14
	3/11/1994	A	L	1-4	5/19/2017	A	W	16-3
st	3/1/1994	A	L	2-6	5/20/2017	A	W	10-9
	3/13/1994	A H	L	6-7	5/11/2018 5/12/2018	H H	W L	8-6 1-5
t	4/21/1995 4/22/1995	н Н	W L	2-1 13-18	5/14/2018	н	W	8-4
	4/23/1995	Н	W	4-1	3/15/2019	А	W	9-8
	5/18/1995 #	(14)	L	2-3	3/16/2019	А	L	3-7
	3/16/1996	A	L	6-7	3/17/2019	A	L	5-6
	3/16/1996	A	L	4-5	4/1/2021	A	L	5-6
	3/17/1996	A (13)	L W	5-13 8-4	4/2/2021 4/3/2021	A A	W	8-2 11-4
	5/18/1996 # 4/13/1997	(13) H	VV L	8-4 2-8	4/1/2022	Ĥ	L	4-6
st	4/13/1997	н	L	2-4 (7)	4/2/2022	Н	Ŵ	13-9
,	4/13/1997	Н	W	10-8 (7)	4/3/2022	Н	W	18-9
d	3/6/1998	А	L	3-5	5/18/2023	A	W	12-5
.	3/7/1998	A	L	4-27	5/19/2023 5/20/2023	A A	W	10-6 8-7
r	4/2/1999 4/3/1999	H H	W L	7-6 (14) 6-7	5/24/2023	N	W	0-7 15-1 (7)
	., 0, 1000		-	5-1	, ,			

QUALITY	Y START	S (4)			
Pitcher	Date	Opponent	IP	ER	Result
McKay	2/28	VMI	6.0	1	W, 14-6
Woolfolk	3/3	UMass	6.0	1	W, 10-6
Blanco	4/5	North Carolina	6.1	2	W, 7-2
Blanco	4/12	Louisville	6.0	3	W, 21-3
	Quality	Start = 6 IP, 3 earne	ed runs	or less	

OUTFIELD ASSISTS (3)

		• •			
Date 3/19 3/30 4/5	Player Whalen Didawick Stephan	Opponent Georgetown Duke North Carolina			Scoring 862 752 764
BULLPEN HOLDS (10)					
Pitcher	Date	Opponent	IP	ER	Result
Tonas	2/18	Hofstra	1.0	0	W, 11-9
Barker	2/18	Hofstra	1.1	0	W, 11-9
Barker	2/23	Wichita St.	0.2	0	W, 5-4 (10)
Tonas	2/25	Auburn	1.2	1	W, 6-4
Tonas	3/5	Penn State	1.0	0	W, 6-3
Osinski	3/5	Penn State	0.1	0	W, 6-3
Barker	3/5	Penn State	1.0	0	W, 6-3
Barker	3/24	Pitt	2.0	0	W, 8-2
Teel	4/9	VCU	1.0	0	W, 8-4
Tonas	4/9	VCU	0.1	0	W, 8-4

Hold = Relief pitcher enters game in save situation hands over that lead to another reliever without the score having been tied in the interim, needs to record an out, enter after the 5th inning. Cannot receive a hold and a win in same outing.

COME FROM BEHIND WINS (16)					
Date	Opponent	Deficit (Inn	ing) Result		
2/16	Hofstra	1-0 (1)*			
		4-1 (3)	W, 10-8		
2/17	Hofstra	1-0 (3)	W, 21-3		
2/18	Hofstra	2-0 (1)*			
		5-3 (2)*			
		6-5 (3)*	W, 11-9		
2/23	Wichita State	1-0 (2)			
		3-1 (5)	W, 5-4 (10)		
2/24	lowa	6-0 (1)			
		8-7 (4)	W, 12-9		
2/25	Auburn	2-1 (4)	W, 6-4		
3/1	UMass	3-2 (6)	W, 4-3 (10)		
3/10	Miami	10-11 (8)	W, 14-11		
3/12	William & Mary	2-0 (5)	W, 6-2		
3/15	Wake Forest	5-0 (2)	W, 16-10		
		10-7 (6)			
3/17	Wake Forest	2-0 (1)	W, 11-10 (10)		
		5-4 (4)			
		10-5 (7)			
3/19	Georgetown	3-1 (3)	W, 15-6		
		5-4 (4)			
3/24	Pitt	1-0 (2)*	W, 8-2		
3/26	Richmond	4-0 (1)	W, 15-5		
		5-4 (4)*			
4/4	North Carolina	11-6 (3)	W, 14-11		
4/9	VCU	1-0 (1)*	W, 8-4		
		4-3 (5)*			
*Recapture	ed lead or tied gam	e in same inn	ing		

WALK-OFF WINS (3)					
Date	Opponent	Score (Inn.)	GW Play		
2/23	Wichita State	5-4 (10)	Ford 2B		
3/1	UMass	4-3 (10)	Godbout 1B		
3/17	Wake Forest	11-10 (10)	Anderson E1		

	HOME RUN TRACKER (54)							
HI	R Name O'Ferrall*	Gm	ROB	Inn	Outs	Date 2/16	Opponent	
1.	Didawick	1 1	0 1	1 6	0 1	2/16 2/16	Hofstra Hofstra	
$\frac{2}{3}$	Hanson*	2	0	3	0	2/10	Hoistra	
4.	0'Ferrall	2	1	3	0	2/17	Hofstra	
5.	Ford	2	0	4	2	2/17	Hofstra	
6.	Didawick	2	1	8	0	2/17	Hofstra	
7.	Ford	3	2	6	1	2/18	Hofstra	
8.	Didawick	4	0	2	2	2/21	ODU	
9.	Anderson	6	1	4	1	2/24	Iowa	
10		6	0	7	0	2/24	lowa	
11		8	0	8	0	2/28	VMI	
12		11 11	1 1	3 4	2	3/3 3/3	UMass UMass	
14			0	2	0	3/5	Penn State	
15		13	1	1	2	3/6	G. Washington	
16		13	0	2	0	3/6	G. Washington	
17	7. Ford	13	1	2	2	3/6	G. Washington	
18	3. Godbout	13	3	2	2	3/6	G. Washington	
19		13	0	3	0	3/6	G. Washington	
20		13	2	5	1	3/6	G. Washington	
21		13	1	7	1	3/6	G. Washington	
22		13	0	7	2	3/6	G. Washington	
$\frac{23}{24}$		14 15	<u>1</u> 1	2	0	3/8	Miami	
22		15 15	2	2	2	3/9 3/9	Miami Miami	
26		15	1	5	2	3/9	Miami	
27		16	1	6	0	3/10	Miami	
28		16	0	8	0	3/10	Miami	
1 29). Saucke*	17	0	6	0	3/12	William & Mary	
1 <u>3</u>		18	0	8	0	3/15	Wake Forest	
1 31		19	0	2	2	3/16	Wake Forest	
32		19	1	9	1	3/16	Wake Forest	
33		20 20	1 0	3 7	2 0	3/17	Wake Forest Wake Forest	
35		20	2	8	0	3/17 3/17	Wake Forest	
36		20	0	9	2	3/17	Wake Forest	
37		21	0	4	1	3/19	Georgetown	
38		21	0	8	0	3/19	Georgetown	
39). Ference*	22	0	3	0	3/22	Pitt	
40		22	1	5	2	3/22	Pitt	
41		22	0	6	1	3/22	Pitt	
42		22	2	7	1	3/22	Pitt	
43		24 25	1	7	2	3/24	Pitt Richmond	
45		25 25	2	4	1	3/26 3/26	Richmond	
46		30	3	1	0	4/4	North Carolina	
47		30	1	1	2	4/4	North Carolina	
48		30	0	4	1	4/4	North Carolina	
49		30	0	6	0	4/4	North Carolina	
50		30	0	8	2	4/4	North Carolina	
51		31	2	1	2	4/5	North Carolina	
52			0	7	0	4/5	North Carolina	
<u>53</u> 54		<u>31</u> 33	0	8 5	0	4/5 4/9	North Carolina VCU	
55		33 34	1	1	2	4/9	Louisville	
56		34	0	2	0	4/12	Louisville	
57		34	0	3	0	4/12	Louisville	
58		34	2	9	1	4/12	Louisville	
59		34	1	9	2	4/12	Louisville	
60		35	2	9	2	4/13	Louisville	
61		36	0	2	1	4/14	Louisville	
62		36 36	2 0	2 3	2 1	4/14 4/14	Louisville Louisville	
64		30 36	2	5 6	1	4/14	Louisville	
65		36	0	7	1	4/14	Louisville	
66		36	0	9	2	4/14	Louisville	
67		38	2	7	2	4/17	George Mason	
68		38	0	8	2	4/17	George Mason	

*Indicates Leadoff Homer | % Back-to-back

CONSECUTIVE GAMES STARTED					
PLAYER	STREAK	STARTED			
Griff O'Ferrall	161 games	2/18/2022			
Casey Saucke	121 games	4/24/2022			
Ethan Anderson	112 games	5/15/2022			

BIG INI	VINGS - 5+ RUNS	(16)	
Date	Opponent	Runs	Inning
2/16	Hofstra	6	6
2/17	Hofstra	8	3
2/17	Hofstra	5	4
2/24	Iowa	5	4
2/27	VMI	5	4
3/7	G. Washington	8	2
3/7	G. Washington	5	5
3/7	G. Washington	6	7
3/12	William & Mary	6	6
3/15	Wake Forest	7	2
3/15	Wake Forest	8	6
3/19	Georgetown	5	5
3/22	Pitt	5	2
3/23	Pitt	5	2
4/4	North Carolina	6	1
4/14	Louisville	10	9

OPPONENT BIG INNINGS - 5+ RUNS (6)

Date	Opponent	Runs	Inning
2/24	lowa	6	1
3/9	Miami	6	7
3/10	Miami	7	8
3/15	Wake Forest	5	2
3/30	Duke	5	7
4/4	North Carolina	7	3
4/14	Louisville	5	1

TEAM SINGLE GAME RECORDS					
TEAM SINGLE G					
MOST RUNS SCORE	BATTING				
29	Niagara	3/13/2007			
MOST HITS 28	at Maryland	4/23/2010			
MOST DOUBLES 10	at Maryland	4/23/2010			
MOST TRIPLES 4	Towson	3/31/2010			
MOST HOME RUNS 10	Maryland	4/11/1978			
MOST WALKS 17	Cornell	2/25/2022			
Most hit by Pitch 9	ES at North Carolina	4/1/2005			
MOST TIMES STRUC 18	K OUT at North Carolina	3/10/2023			
MOST STOLEN BASE 9	at Clemson	4/20/2007			
	PITCHING				
HITS ALLOWED 26	Duke	3/24/2017			
RUNS ALLOWED 28 28	Baltimore Yale	1894 1894			
MOST STRIKEOUTS 24	vs. ODU	6/6/2021			
MOST WALKS 22	at Miami	4/24/2004			
	FIELDING				
MOST ERRORS 9	at NC State	5/18/2002			
MOST DOUBLE PLAY 5	rs at Coastal Carolina at Virginia Tech	2/18/2012 3/27/2005			
*MOST TEAN	A RECORDS DATE BAC				
TOP D	ISHAROON PARK CRO	WDS			
4/6/2024	North Carolina	5919			
3/16/2024	Wake Forest	5919			
6/11/2023	Duke Duke	5919 5919			
6/10/2023 6/9/2023	Duke	5919			
6/4/2023	East Carolina*	5919			
6/3/2023	East Carolina*	5919			
4/30/2022	Virginia Tech	5919			
6/2/2023	Army*	5487			
5/1/2022	Virginia Tech	5485			
4/3/2022 4/15/2023	Georgia Tech Pitt	5286 5309			
4/15/2025	Fill North Carolina	5074			

THE LAST TIME VIRGINIA ... Won 10 or more consecutive gamesFeb. 17-March 11, 2023 (14 games) Won 19 consecutive games (school record)Feb. 20-March 20, 2009 Won 10 or more consecutive home games......May 15, 2022-April 12, 2023 (23 games) Won 23 consecutive home games (school record)May 15, 2022-April 12, 2023 (23 games-Scho) Lost five or more consecutive games April 9-15, 2022 (5 games) Scored 20 or more runs in a game 21 at Louisville (April 12, 2024) Had 20 or more hits in a game...... 21 at Louisville (April 12, 2024) Gave up 10 or more runs in an inning......10 in 5th inning at Louisville (March 27, 2016) Turned a triple play...... Koshansky (Feb. 13, 2004) at North Carolina A&T 5-4-3 Zimmerman, Werman, Koshansky (Feb. 13, 2004) Shut out an opponent (7 innings).....at UNC (11-0) (May 19, 2015 - ACC Tournament) Shut out consecutive opponents...... Bellarmine (1-0) and Gardner-Webb (7-0) (Feb. 18 & 19, 2022) Was shut out at North Carolina-2 (March 11, 2023 Was shut out in consecutive ACC gamesat Clemson (April 16-17, 1976) Had zero RBIs and won.....vs. William & Mary (Feb. 28, 2018) Had one hit and wonvs. Miami (March 27, 2021) Hit consecutive triples Jarrett Parker and Tyler Cannon at UC Irvine (May 31, 2009 - NCAA Regional) Hit back-to-back home runsBake Gelof & Kyle Teel at NC State (March 18, 2022) Hit three consecutive home runsJon Benick, Mark Rueffert and Dan Street at Virginia Tech (April 18, 2001) Had four different players homer in one game Didawick, Ford, Saucke, Becker, Hanson (2) at Louisville (April 14, 2024) Had five different players homer in one game Didawick, Ford, Saucke, Becker, Hanson (2) at Louisville (April 14, 2024) Swept a home ACC doubleheader North Carolina (April 14, 2018) Swept a road ACC doubleheader.....at Notre Dame (April 6, 2019) Was swept in an ACC doubleheaderat Notre Dame (April 23, 2023) Swept a three-game ACC series at home Louisville (May 12-14 2023) Swept a three-game ACC series on the road......at Pitt (March 22-24, 2024) Was swept in a three-game ACC series at homeNotre Dame (March 12-14, 2021) Was swept in a three-game ACC series on the roadat Notre Dame (April 21-23, 2023) Was no-hit......Bob Thomson, North Carolina (April 17, 1976) Recorded a walk-off victoryEthan Anderson E1 vs. Wake Forest (March 17, 2024) Lost on a walk-offCannon Peebles (NC State) 2-RBI single (March 18, 2023) THE LAST TIME A CAVALIER ... Hit two home runs in a game......Luke Hanson (April 14, 2024) Hit two home runs in the same inning......Jack Weiller (9th) at Wake Forest (May 18, 2018) Homered from both sides of the plate in same game.....Ethan Anderson at VCU (April 18, 2023) Hit three home runs in a game (April 4, 2024) Hit a walk-off home run Devin Ortiz - Grand Slam vs. North Carolina (April 23, 2022) Hit a grand slam Henry Ford vs. North Carolina (April 4, 2024) Hit a home run to lead off a gameGriff O'Ferrall vs. Hofstra (Feb. 16, 2024) Hit a home run over UVA's "Blue Monster" Chris Newell vs. Virginia Tech (May 1, 2022) Hit a pinch-hit home run Aidan Teel at Louisville (April 13, 2024) Hit for the cycle.....Jake Gelof vs. Cornell (Feb. 27, 2022) Hit three doubles in a game...... Jacob Ference vs. VMI (Feb. 28, 2024) Hit two triples in a game Max Cotier vs. Dartmouth (Feb. 29, 2020) Had five hits in a game...... Ethan Anderson at Louisville (April 12, 2024) Scored five or more runs in a game.....Luke Hanson (5) vs. Hofstra (Feb. 17, 2024) Had seven RBI in a game...... Pavin Smith vs. Old Dominion (April 4, 2017) Had eight RBI in a game.....Jake Gelof vs. Cornell (Feb. 25, 2022) Had nine or more RBI in a game.....Brandon Guyer (9) vs. Niagara (March 13, 2007) Stole three bases in a game Casey Saucke (3) vs. Conell (Feb. 25, 2022 Stole home......Alex Tappen vs. Boston College (March 20, 2022) Walked five times in a game (Feb. 25, 2022) Walked five times in a game Had 10 or more strikeouts in a game (11) at Louisvile (April 12, 2024) Pitched a nine-inning complete game...... Brian Edgington vs. Duke (June 11, 2023) Pitched back-to-back complete games.....Connor Jones at Pitt (April 30, 2016) and Ga. Tech (May 13, 2016) Pitched a seven-inning shutout......Josh Sborz vs. Georgia Tech (May 19, 2015 - ACC Tournament) Pitched a nine-inning shutout Nate Savino at Duke (March 11, 2022) Pitched a combined no-hitterAndrew Abbott, Jake Berry, Griff McGarry vs. Wake Forest (May 14, 2021) Pitched a no-hitter..... Nathan Kirby at Pitt (April 4, 2014)

Pitched a perfect gameWill Roberts vs. George Washington (March 29, 2011)

Capacity at Disharoon Park is 5,919


North Carolina

5074


4/14/2012

*Postseason

SINGLE-GAME/MISCELLANEOUS RECORDS



Peter Sposato



Greg Miclat

BATTING

DAITING				
At Bats	Adam Haseley	8	vs. Marist	2/22/15
	Christian Lowry	8	vs. Marist	2/22/15
	Daniel Pinero	8	vs. Marist	2/22/15
	Brandon Guyer	8	at Coll. of Charleston	2/26/06
	Mike Mitchell	8	at Coll. of Charleston	2/26/06
	26 times last by Eric Becker	7	at G. Washington	3/6/24
Runs	12x, last by Luke Hanson	5	Hofstra	2/17/24
Hits	Mark McMillian	6	at Maryland	4/28/90
	Jeff Booker	6	Liberty Baptist	4/1/85
	34x, last by Ethan Anderson	5	at Louisville	4/12/24
RBI	Peter Sposato	10	vs. Maryland	4/11/78
	Brandon Guyer	9	Niagara	3/13/07
	Bobby Rivell	9	at Maryland	4/28/90
Stolen Bases	Greg Miclat	4	at Clemson	4/20/07
	Mike Mitchell	4	at NC A&T	2/15/04
	25x, last by Casey Saucke	3	Cornell	2/25/22
Caught Stealing	13x, last by Ethan O'Donnell	2	vs. Florida	6/16/23
Doubles	33x, last by Jacob Ference	3	VMI	2/28/24
Triples	14x, last by Max Cotier	2	Dartmouth	2/28/20
Home Runs	Peter Sposato	4	vs. Maryland	4/11/78
	Dan Street	3	vs. Old Dominion	2/22/02
	Steve Cunha	3	at Maryland	4/27/90
	Jay West	3	vs. Maryland	4/11/78
	Henry Ford	3	North Carolina	4/4/24
	79 times, last by Luke Hanson	2	at Louisville	4/5/24
Bases on Balls	Phil Gosselin	5	at James Madison	3/17/10
	Kyle Teel	5	Cornell	2/25/22
	19x, last by Griff O'Ferrall	4	Georgetown	4/20/22
Hit By Pitch	5x, last by Caleb Knight	3	at Miami	3/25/18
Sacrifice Hits	4x, last by Nick Howard	3	Boston College	3/15/14
Sacrifice Flies	25x, last by Justin Novak	2	Clemson	4/29/18
Strikeouts	3x, last by Jared King	5	at Duke	4/20/12

PITCHING

Strikeouts	Harry Thomas Nathan Kirby Seth Greisinger		Clemson at Pittsburgh North Carolina	4/26/74 4/4/14 3/23/96
	Brandon Neeck	16	vs. Old Dominion	6/6/21
	Andrew Abbott	16	Wake Forest	5/14/21
Earned Runs	Seth Greisinger	13	at Old Dominion	2/23/95
Runs	Seth Greisinger	13	at Old Dominion	2/23/95
	Mike Long	13	Kent State	3/21/87
Bases on Balls	Derrick Cusic	10	Md. Eastern Shore	2/29/92
	George Cave	10	vs. Purdue-Fort Wayne	3/17/79

WIN/LOSS MARGIN

WIN			LO	SS		
1. 27 (29-2)	Niagara	3/13/07	1.	28 (28-0)	Baltimore	1894
2. 26 (27-1)	Coppin State	2/28/08	2.	24 (28-4)	Yale	1894
26 (28-2)	at Richmond	4/16/71	3.	23 (23-0)	Boston (AL)	1901
26 (27-1)	Akron	1950		23 (25-2)	Pennsylvania	1890
26 (27-1)	William & Mary	1902	5.	22 (26-4)	Clemson	4/17/77
				22 (22-0)	Buffalo	1921
				22 (22-0)	Boston	1892

GAME LENGTH: INNINGS

-			
1.	18	vs. Marist (Charleston, S.C.)	2/22/15
2.	17	at College of Charleston	2/26/06
3.	16	at Clemson	4/19/74
4.	15	vs. TCU (College World Series; Omaha, Neb.)	6/17/14
5.	14	James Madison	4/25/07
	14	at North Carolina	4/1/05
	14	Georgia Tech	4/2/99
	14	at North Carolina	4/9/89
9.	13	at Boston College	4/10/16
	13	vs. South Carolina (CWS; Omaha, Neb.)	6/24/11
	13	Oregon State (NCAA Regional)	6/2/07
	13	at Wake Forest	4/3/93

GAME LENGTH: TIME

1.	5:30 (11)	at Virginia Tech	5/16/19
2.	5:19 (17)	at College of Charleston	2/26/06
3.	5:08 (18)	vs. Marist (Charleston, S.C.)	2/22/15
4.	5:01 (13)	at Boston College	4/10/16
5.	4:53 (13)	Oregon State (NCAA Regional)	6/2/07
	4:53 (9)	Boston College	3/18/18
7.	4:51 (15)	vs. TCU (College World Series; Omaha, Neb.)	6/17/14
8.	4:48 (11)	vs. Southern California (NCAA Lake Elsinore Regional)	5/31/15
9.	4:46 (12)	vs. Arkansas (College World Series; Omaha, Neb.)	6/17/09
10.	4:40 (14)	at North Carolina	4/1/05
	4:40 (12)	William & Mary	4/6/21
12.	4:39 (14)	James Madison	4/25/07
13.	4:36 (11)	Virginia Tech	3/9/12

Longest 9-Inning Games:

4:53	Boston College	
4:48	at Wake Forest	
4:32	Virginia Tech	
4:30	North Carolina	

NO-HITTERS (7)

Name	Opponent	Score	Date
Ned Turnbull	NC State	4-0	4/22/66
Barry Hollar	Mansfield State	4-1	3/27/74
Mike Ballard	Boston College	5-0	4/16/06
Will Roberts (perfect game)	George Washington	2-0	3/29/11
Nathan Kirby	at Pittsburgh	4-0	4/4/14
Nicholson/Rohm/Donahue			
Wilson/Meyer/Sousa	William & Mary	4-3 (11)	2/28/18
A. Abbott/J. Berry/G. McGarry	Wake Forest	17-0	5/14/21

NOTE: Single-game records are since 1958 season

(No statistics available for 1971 or prior to 1958. Only statistics available from 1958 through the 1970 season are hits, AB, 2B, 3B, HR)



Will Roberts - 2011 Perfect Game



2024 Virginia Baseball Overall Statistics for Virginia (as of Apr 17, 2024) (All games Sorted by Batting avg)



Record: 29-9 Home: 18-3 Away: 8-5 Neutral: 3-1 ACC: 11-7

Player	avg	gp-gs	ab	r	h	2b	3b	hr	rbi	tb	slg%	bb	hp	so	gdp	ob%	sf	sh	sb-att	ро	а	е	fld%
28 Jacob Ference	.413	29-28	109	38	45	10	2	10	26	89	.817	16	8	21	1	.515	1	0	8-9	183	17	2	.990
2 Henry Godbout	.389	28-27	95	27	37	13	1	3	27	61	.642	14	7	13	0	.487	3	2	1-3	56	67	4	.969
9 Henry Ford	.371	37-37	151	47	56	11	1	13	49	108	.715	22	5	31	3	.461	2	0	2-2	241	18	3	.989
8 Casey Saucke	.358	38-38	162	40	58	10	0	8	42	92	.568	16	2	34	2	.415	3	1	5-5	70	0	1	.986
6 Griff O'Ferrall	.322	38-38	177	38	57	10	1	3	37	78	.441	13	2	15	2	.364	6	0	11-14	33	106	2	.986
23 Ethan Anderson	.318	38-38	154	44	49	13	0	4	25	74	.481	24	4	16	4	.414	4	0	5-7	194	12	3	.986
5 Luke Hanson	.309	34-24	94	24	29	5	1	5	26	51	.543	10	5	24	2	.400	1	9	2-2	23	50	4	.948
34 Harrison Didawick	.298	38-38	151	53	45	7	0	15	50	97	.642	27	4	44	2	.418	0	2	8-11	73	1	4	.949
16 Anthony Stephan	.273	34-28	110	21	30	8	2	0	16	42	.382	24	4	22	1	.420	0	3	7-10	31	1	0	1.000
20 Antonio Perrotta	.500	12-0	10	5	5	0	0	1	4	8	.800	2	0	2	0	.583	0	0	1-1	7	1	0	1.000
17 Tristan Head	.500	3-0	2	0	1	0	0	0	1	1	.500	1	0	0	1	.667	0	0	0-0	1	0	1	.500
18 Bobby Whalen	.400	35-21	90	22	36	7	1	0	19	45	.500	13	3	15	0	.481	2	1	4-5	48	1	3	.942
7 Aidan Teel	.375	8-0	8	3	3	0	0	2	5	9	1.125	1	0	2	0	.444	0	0	0-0	2	0	0	1.000
21 Eric Becker	.349	28-25	86	26	30	6	1	4	30	50	.581	10	6	22	0	.442	2	2	3-4	32	52	7	.923
32 Walker Buchanan	.250	7-0	4	2	1	0	0	0	0	1	.250	2	0	1	0	.500	0	0	0-0	3	0	0	1.000
Totals	.344	38	1403	390	482	100	10	68	357	806	.574	195	50	262	18	.435	24	20	57-73	1011	356	40	.972
Opponents	.281	38	1337	242	376	61	9	39	225	572	.428	181	35	344	29	.379	10	10	38-53	975	348	57	.959

LOB - Team (328), Opp (321). DPs turned - Team (32), Opp (23). Cl - Team (1), Anderson 1, Opp (1).

(All games Sorted by Earned run avg)

Player	era	w-l	арр	gs	cg	sho	sv	ip	h	r	er	bb	so	2b	3b	hr	b/avg	wp	hp	bk :	sfa	sha
15 Evan Blanco	3.94	4-1	9	9	0	0/0	0	45.2	50	24	20	11	51	8	1	6	.273	1	5	0	1	0
	ı																					
36 Bryson Moore	0.00	1-0	3	1	0	0/0	0	6.2	8	0	0	2	7	2	0	0	.308	0	0	0	1	0
48 Patric Menk	0.00	0-0	2	0	0	0/0	0	2.0	0	0	0	1	1	0	0	0	.000	0	0	0	0	0
31 Angelo Tonas	2.78	1-0	18	0	0	0/0	1	22.2	26	11	7	4	20	1	1	2	.289	1	3	0	0	1
38 Dean Kampschror	3.00	2-0	15	0	0	0/1	0	9.0	5	3	3	7	10	2	0	0	.172	3	2	0	1	0
19 Owen Coady	3.54	1-0	11	3	0	0/2	1	20.1	19	9	8	9	24	1	0	1	.253	2	0	0	1	2
39 Chase Hungate	3.64	4-0	17	0	0	0/1	0	29.2	29	12	12	10	27	6	1	2	.257	0	4	0	1	0
40 Matt Augustin	3.86	2-0	14	1	0	0/1	0	18.2	20	9	8	10	18	6	0	1	.278	0	2	0	0	0
27 Joe Savino	4.50	0-1	2	2	0	0/1	0	2.0	4	3	1	0	2	2	0	0	.364	0	0	0	0	0
25 Matthew Buchanan	5.23	0-0	7	1	0	0/0	0	10.1	13	8	6	5	9	0	1	1	.310	0	0	0	2	1
13 Ryan Osinski	5.40	3-0	18	0	0	0/2	0	18.1	20	12	11	10	7	5	0	1	.294	3	0	0	2	2
29 Blake Barker	6.95	2-1	18	0	0	0/1	1	22.0	26	17	17	14	21	2	0	4	.295	2	1	0	0	0
35 Cullen McKay	7.12	2-1	10	7	0	0/1	0	30.1	24	27	24	25	38	7	1	3	.212	5	7	0	0	2
4 Jay Woolfolk	7.14	1-1	12	4	0	0/1	0	29.0	37	28	23	24	32	5	1	4	.308	2	4	0	0	1
14 Jack O'Connor	7.50	0-1	9	3	0	0/0	2	18.0	26	18	15	7	24	5	2	2	.325	2	4	0	0	1
7 Aidan Teel	8.44	2-2	15	0	0	0/1	4	16.0	17	15	15	13	21	4	0	4	.254	2	0	0	0	0
10 Bradley Hodges	9.00	0-0	1	0	0	0/0	0	2.0	3	2	2	1	2	1	0	0	.333	0	0	0	0	0
33 Freddy Beruvides Jr.	9.72	0-0	7	3	0	0/0	0	8.1	10	9	9	6	11	0	0	2	.286	4	0	0	0	0
30 Kevin Jaxel	10.65	4-1	12	4	0	0/1	0	23.2	32	28	28	18	18	3	0	6	.323	4	2	0	1	0
12 Charlie Oschell	23.14	0-0	5	0	0	0/0	0	2.1	7	7	6	4	1	1	1	0	.636	2	1	0	0	0
Totals	5.69	29-9	38	38	0	2/2	9	337.0	376	242	213	181	344	61	9	39	.281	33	35	0	10	10
Opponents	9.42	9-29	38	38	0	0/0	2	325.0	482	390	340	195	262	100	10	68	.344	48	50	6	24	20

PB - Team (7), Ference 4, Anderson 3, Opp (9). Pickoffs - Team (2), O'Connor 1, Augustin 1, Opp (5).



2024 Virginia Baseball Conference statistics for Virginia (as of Apr 14, 2024) (ACC games only Sorted by Batting avg)



Record: 11-7 Home: 4-2 Away: 7-5 ACC: 11-7

Player	avg	gp-gs	ab	r	h	2b	3b	hr	rbi	tb	slg%	bb	hp	so	gdp	ob%	sf	sh	sb-att	ро	а	е	fld%
28 Jacob Ference	.400	15-15	60	22	24	7	1	7	15	54	.900	9	4	11	0	.507	0	0	6-7	89	7	1	.990
18 Bobby Whalen	.362	16-12	47	11	17	1	0	0	5	18	.383	5	3	10	0	.455	0	1	0-1	25	0	0	1.000
23 Ethan Anderson	.360	18-18	75	21	27	8	0	2	11	41	.547	11	0	5	0	.437	1	0	2-3	68	2	1	.986
9 Henry Ford	.351	18-18	77	22	27	6	0	8	27	57	.740	11	1	19	1	.433	1	0	1-1	124	8	1	.992
6 Griff O'Ferrall	.341	18-18	88	20	30	8	0	0	19	38	.432	2	1	7	0	.344	5	0	4-6	10	48	0	1.000
8 Casey Saucke	.329	18-18	82	16	27	5	0	4	20	44	.537	6	1	21	1	.378	1	0	1-1	35	0	1	.972
5 Luke Hanson	.291	16-14	55	11	16	2	0	3	12	27	.491	5	2	13	0	.371	0	3	1-1	13	28	1	.976
34 Harrison Didawick	.268	18-18	71	25	19	2	0	8	26	45	.634	18	1	26	0	.422	0	0	3-4	40	1	2	.953
16 Anthony Stephan	.262	15-9	42	10	11	3	0	0	7	14	.333	11	0	10	0	.415	0	1	2-3	14	1	0	1.000
	1																						
20 Antonio Perrotta	.750	5-0	4	3	3	0	0	1	3	6	1.500	1	0	1	0	.800	0	0	0-0	2	0	0	1.000
7 Aidan Teel	.500	2-0	2	1	1	0	0	1	3	4	2.000	0	0	0	0	.500	0	0	0-0	0	0	0	.000
2 Henry Godbout	.317	11-11	41	11	13	5	0	1	7	21	.512	2	6	11	0	.429	0	1	0-1	22	28	1	.980
21 Eric Becker	.282	14-11	39	13	11	3	0	3	16	23	.590	6	3	10	0	.417	0	1	2-2	18	19	3	.925
32 Walker Buchanan	.000	2-0	1	1	0	0	0	0	0	0	.000	0	0	0	0	.000	0	0	0-0	1	0	0	1.000
Totals	.330	18	684	187	226	50	1	38	171	392	.573	87	22	144	2	.418	8	7	22-30	468	154	14	.978
Opponents	.297	18	630	138	187	29	5	26	131	304	.483	94	19	154	13	.401	6	3	22-27	472	156	27	.959

LOB - Team (150), Opp (146). DPs turned - Team (15), Opp (5). Cl - Team (0), Opp (1).

(ACC games only Sorted by Earned run avg)

Player	era	w-l	app	gs	cg	sho	sv	ip	h	r	er	bb	so	2b	3b	hr	b/avg	wp	hp	bk	sfa	sha
15 Evan Blanco	4.68	3-1	6	6	0	0/0	0	32.2	41	18	17	8	35	6	1	5	.304	1	2	0	1	0
35 Cullen McKay	10.50	1-1	6	5	0	0/0	0	18.0	18	24	21	19	26	6	1	2	.257	4	6	0	0	1
14 Jack O'Connor	0.00	0-0	4	0	0	0/0	2	5.2	4	0	0	3	8	0	0	0	.190	0	0	0	0	0
38 Dean Kampschror	0.00	1-0	6	0	0	0/0	0	3.0	2	0	0	3	4	1	0	0	.200	1	1	0	0	0
33 Freddy Beruvides Jr.	0.00	0-0	2	0	0	0/0	0	1.1	0	0	0	0	1	0	0	0	.000	0	0	0	0	0
48 Patric Menk	0.00	0-0	1	0	0	0/0	0	1.0	0	0	0	0	0	0	0	0	.000	0	0	0	0	0
31 Angelo Tonas	3.09	0-0	9	0	0	0/0	1	11.2	15	7	4	4	10	1	1	0	.326	1	3	0	0	1
19 Owen Coady	4.05	0-0	4	1	0	0/0	1	6.2	6	3	3	4	8	0	0	1	.231	2	0	0	0	0
25 Matthew Buchanan	4.50	0-0	1	0	0	0/0	0	2.0	2	1	1	3	2	0	0	0	.286	0	0	0	1	0
40 Matt Augustin	4.70	2-0	6	0	0	0/0	0	7.2	7	4	4	3	7	1	0	1	.233	0	0	0	0	0
13 Ryan Osinski	6.23	0-0	5	0	0	0/0	0	4.1	7	4	3	1	2	1	0	1	.412	2	0	0	2	0
39 Chase Hungate	6.48	2-0	9	0	0	0/0	0	16.2	20	12	12	6	11	5	1	2	.294	0	2	0	1	0
29 Blake Barker	8.74	0-1	8	0	0	0/0	0	11.1	14	11	11	8	9	1	0	4	.318	1	1	0	0	0
4 Jay Woolfolk	9.00	0-1	6	2	0	0/0	0	13.0	17	17	13	14	13	2	1	3	.309	2	3	0	0	1
30 Kevin Jaxel	12.67	2-1	8	4	0	0/0	0	16.1	25	23	23	10	11	2	0	4	.352	3	1	0	1	0
7 Aidan Teel	27.00	0-2	4	0	0	0/0	0	4.2	9	14	14	8	7	3	0	3	.391	1	0	0	0	0
Totals	7.21	11-7	18	18	0	0/0	4	156.0	187	138	125	94	154	29	5	26	.297	18	19	0	6	3
Opponents	9.21	7-11	18	18	0	0/0	1	157.1	226	187	161	87	144	50	1	38	.330	24	22	2	8	7

PB - Team (5), Ference 3, Anderson 2, Opp (6). Pickoffs - Team (0), Opp (2).



2024 Virginia Baseball Overall Statistics for Virginia (as of Apr 18, 2024) (Last 5 Games Sorted by Batting avg)



Record: 3-2 Home: 1-0 Away: 2-1 Neutral: 0-1 ACC: 2-1

Player	avg	gp-gs	ab	r	h	2b	3b	hr	rbi	tb	slg%	bb	hp	so	gdp	ob%	sf	sh	sb-att	ро	а	е	fld%
23 Ethan Anderson	.474	5-5	19	11	9	0	0	0	3	9	.474	6	0	4	0	.556	2	0	1-1	21	2	0	1.000
5 Luke Hanson	.450	5-5	20	7	9	1	1	2	7	18	.900	0	1	6	1	.455	1	1	1-1	2	6	1	.889
21 Eric Becker	.421	5-5	19	8	8	0	1	3	14	19	1.000	2	2	3	0	.522	0	0	2-2	10	11	2	.913
28 Jacob Ference	.400	5-5	20	8	8	0	0	3	6	17	.850	3	1	2	0	.500	0	0	2-2	21	4	1	.962
18 Bobby Whalen	.385	4-3	13	4	5	1	0	0	1	6	.462	2	0	1	0	.467	0	0	0-0	8	0	1	.889
9 Henry Ford	.375	4-4	16	7	6	1	0	3	6	16	1.000	4	0	1	0	.500	0	0	0-0	26	4	2	.938
6 Griff O'Ferrall	.364	5-5	22	4	8	2	0	0	6	10	.455	2	1	3	0	.407	2	0	1-2	3	13	0	1.000
8 Casey Saucke	.240	5-5	25	2	6	2	0	1	6	11	.440	0	0	6	0	.240	0	0	1-1	14	0	1	.933
34 Harrison Didawick	.143	5-5	21	5	З	0	0	1	3	6	.286	5	0	7	1	.308	0	0	1-2	13	0	0	1.000
7 Aidan Teel	1.000	1-0	1	1	1	0	0	1	3	4	4.000	0	0	0	0	1.000	0	0	0-0	0	0	0	.000
20 Antonio Perrotta	.667	3-0	3	2	2	0	0	0	2	2	.667	0	0	0	0	.667	0	0	0-0	1	0	0	1.000
16 Anthony Stephan	.182	4-3	11	2	2	0	0	0	0	2	.182	1	1	5	0	.308	0	0	0-1	5	0	0	1.000
32 Walker Buchanan	.000	1-0	1	1	0	0	0	0	0	0	.000	0	0	0	0	.000	0	0	0-0	1	0	0	1.000
Totals	.351	5	191	62	67	7	2	14	57	120	.628	25	6	38	2	.432	5	1	9-12	129	43	9	.950
Opponents	.328	5	183	36	60	7	0	8	33	91	.497	16	3	37	4	.387	2	1	11-14	132	51	9	.953

LOB - Team (34), Opp (40). DPs turned - Team (4), Opp (3).

(Last 5 Games Sorted by Earned run avg)

Player	era	w-l	app gs	cg	sho	sv	ip	h	r	er	bb	so	2b	3b	hr	b/avg	wp	hp	bk s	sfa	sha
39 Chase Hungate	1.50	1-0	2 0	0	0/0	0	6.0	4	1	1	0	2	1	0	1	.182	0	0	0	0	0
15 Evan Blanco	4.50	1-0	1 1	0	0/0	0	6.0	6	3	3	0	11	1	0	2	.250	0	1	0	0	0
36 Bryson Moore	0.00	0-0	1 1	0	0/0	0	1.0	2	0	0	0	1	0	0	0	.500	0	0	0	0	0
48 Patric Menk	0.00	0-0	1 0	0	0/0	0	1.0	0	0	0	0	0	0	0	0	.000	0	0	0	0	0
12 Charlie Oschell	0.00	0-0	1 0	0	0/0	0	1.0	0	0	0	0	0	0	0	0	.000	0	0	0	0	0
4 Jay Woolfolk	2.70	0-0	1 0	0	0/0	0	3.1	2	3	1	4	4	0	0	0	.167	0	0	0	0	0
25 Matthew Buchanan	3.00	0-0	1 0	0	0/0	0	3.0	4	1	1	0	3	0	0	0	.308	0	0	0	0	0
33 Freddy Beruvides Jr.	3.00	0-0	2 0	0	0/0	0	3.0	2	1	1	1	2	0	0	0	.182	1	0	0	0	0
13 Ryan Osinski	4.50	0-0	1 0	0	0/0	0	2.0	3	1	1	1	0	1	0	0	.375	0	0	0	0	0
31 Angelo Tonas	6.00	1-0	2 0	0	0/0	0	3.0	6	2	2	0	2	0	0	1	.400	0	0	0	0	0
38 Dean Kampschror	6.75	0-0	2 0	0	0/0	0	1.1	2	1	1	0	1	2	0	0	.400	1	0	0	1	0
19 Owen Coady	9.00	0-0	1 1	0	0/0	0	3.0	5	3	3	3	4	0	0	1	.357	0	0	0	0	0
27 Joe Savino	9.00	0-1	1 1	0	0/0	0	1.0	3	3	1	0	0	1	0	0	.429	0	0	0	0	0
29 Blake Barker	13.50	0-0	2 0	0	0/0	0	3.1	9	5	5	3	4	1	0	0	.500	0	0	0	0	0
40 Matt Augustin	13.50	0-0	2 0	0	0/0	0	2.0	3	3	3	1	2	0	0	1	.375	0	0	0	0	0
35 Cullen McKay	18.00	0-0	2 0	0	0/0	0	2.0	4	4	4	1	1	0	0	1	.444	1	1	0	0	1
30 Kevin Jaxel	45.00	0-1	1 1	0	0/0	0	1.0	5	5	5	2	0	0	0	1	.714	1	1	0	1	0
Totals	6.70	3-2	55	0	0/0	о	43.0	60	36	32	16	37	7	0	8	.328	4	3	0	2	1
Opponents	10.84	2-3	55	0	0/0	о	44.0	67	62	53	25	38	7	2	14	.351	8	6	1	5	1



2024 Virginia Baseball Overall Statistics for Virginia (as of Apr 18, 2024) (Last 10 Games Sorted by Batting avg)



Record: 7-3 Home: 5-1 Away: 2-1 Neutral: 0-1 ACC: 4-2

Player	avg	gp-gs	ab	r	h	2b	3b	hr	rbi	tb	slg%	bb	hp	so	gdp	ob%	sf	sh	sb-att	ро	а	е	fld%
9 Henry Ford	.405	9-9	37	14	15	1	1	6	14	36	.973	6	0	2	0	.488	0	0	0-0	63	6	2	.972
23 Ethan Anderson	.385	10-10	39	15	15	2	0	2	8	23	.590	7	1	5	0	.469	2	0	1-2	39	2	0	1.000
21 Eric Becker	.355	9-9	31	10	11	0	1	4	16	25	.806	3	3	8	0	.459	0	1	2-2	20	23	2	.956
5 Luke Hanson	.351	10-10	37	11	13	1	1	3	10	25	.676	2	1	10	1	.390	1	2	1-1	7	15	1	.957
28 Jacob Ference	.341	10-10	41	12	14	3	1	3	8	28	.683	4	1	8	1	.413	0	0	2-2	53	7	1	.984
6 Griff O'Ferrall	.341	10-10	44	10	15	3	0	0	9	18	.409	3	1	3	1	.373	3	0	3-5	8	28	0	1.000
8 Casey Saucke	.273	10-10	44	5	12	2	0	1	10	17	.386	4	0	10	1	.333	0	0	1-1	25	0	1	.962
34 Harrison Didawick	.184	10-10	38	11	7	0	0	3	10	16	.421	9	0	13	1	.340	0	1	1-2	22	0	1	.957
7 Aidan Teel	1.000	1-0	1	1	1	0	0	1	3	4	4.000	0	0	0	0	1.000	0	0	0-0	0	0	0	.000
2 Henry Godbout	.667	1-1	3	0	2	0	0	0	1	2	.667	1	0	0	0	.750	0	0	0-0	2	3	0	1.000
20 Antonio Perrotta	.600	5-0	5	2	3	0	0	0	2	3	.600	0	0	1	0	.600	0	0	1-1	2	0	0	1.000
18 Bobby Whalen	.391	9-5	23	6	9	1	0	0	3	10	.435	4	1	5	0	.500	0	0	0-0	12	0	1	.923
16 Anthony Stephan	.200	7-6	20	4	4	0	1	0	1	6	.300	2	1	6	0	.304	0	0	0-1	6	1	0	1.000
32 Walker Buchanan	.000	1-0	1	1	0	0	0	0	0	0	.000	0	0	0	0	.000	0	0	0-0	1	0	0	1.000
Totals	.332	10	364	102	121	13	5	23	95	213	.585	45	9	71	5	.413	6	4	12-17	264	94	11	.970
Opponents	.291	10	354	65	103	13	2	14	61	162	.458	40	5	88	7	.369	2	2	17-23	255	93	15	.959

LOB - Team (71), Opp (74). DPs turned - Team (7), Opp (6).

(Last 10 Games Sorted by Earned run avg)

Player	era	w-l	app gs	cg	sho	sv	ip	h	r	er	bb	so	2b	3b	hr	b/avg	wp	hp	bk :	sfa	sha
15 Evan Blanco	3.65	2-0	2 2	0	0/0	0	12.1	12	5	5	1	18	1	0	4	.255	0	1	0	0	0
48 Patric Menk	0.00	0-0	1 0	0	0/0	0	1.0	0	0	0	0	0	0	0	0	.000	0	0	0	0	0
36 Bryson Moore	0.00	0-0	1 1	0	0/0	0	1.0	2	0	0	0	1	0	0	0	.500	0	0	0	0	0
12 Charlie Oschell	0.00	0-0	1 0	0	0/0	0	1.0	0	0	0	0	0	0	0	0	.000	0	0	0	0	0
31 Angelo Tonas	2.45	1-0	5 0	0	0/0	0	7.1	8	2	2	1	7	0	1	1	.276	0	0	0	0	0
38 Dean Kampschror	2.70	0-0	5 0	0	0/1	0	3.1	2	1	1	1	4	2	0	0	.182	1	0	0	1	0
13 Ryan Osinski	2.84	0-0	5 0	0	0/1	0	6.1	6	2	2	2	1	2	0	0	.250	0	0	0	0	0
33 Freddy Beruvides Jr.	3.00	0-0	2 0	0	0/0	0	3.0	2	1	1	1	2	0	0	0	.182	1	0	0	0	0
19 Owen Coady	3.38	1-0	4 1	0	0/1	1	8.0	7	3	3	5	13	0	0	1	.226	0	0	0	0	0
25 Matthew Buchanan	4.50	0-0	2 1	0	0/0	0	4.0	6	2	2	0	3	0	0	1	.353	0	0	0	0	0
27 Joe Savino	4.50	0-1	2 2	0	0/1	0	2.0	4	3	1	0	2	2	0	0	.364	0	0	0	0	0
4 Jay Woolfolk	5.06	0-0	4 0	0	0/1	0	5.1	4	6	3	7	8	0	0	0	.211	0	1	0	0	1
40 Matt Augustin	5.06	1-0	5 0	0	0/1	0	5.1	5	3	3	3	7	1	0	1	.263	0	0	0	0	0
29 Blake Barker	7.00	0-0	6 0	0	0/1	0	9.0	13	7	7	6	11	1	0	0	.351	0	0	0	0	0
39 Chase Hungate	7.45	2-0	4 0	0	0/0	0	9.2	11	8	8	3	4	2	1	1	.275	0	0	0	0	0
7 Aidan Teel	8.10	0-1	3 0	0	0/1	0	3.1	4	3	3	1	5	0	0	2	.267	0	0	0	0	0
35 Cullen McKay	24.00	0-0	3 1	0	0/0	0	3.0	5	8	8	5	1	1	0	1	.385	1	2	0	0	1
30 Kevin Jaxel	33.00	0-1	2 2	0	0/0	0	3.0	12	11	11	4	1	1	0	2	.600	3	1	0	1	0
Totals	6.14	7-3	10 10	0	1/1	1	88.0	103	65	60	40	88	13	2	14	.291	6	5	0	2	2
Opponents	9.21	3-7	10 10	0	0/0	0	85.0	121	102	87	45	71	13	5	23	.332	13	9	1	6	4

PB - Team (1), Ference 1, Opp (2). Pickoffs - Team (1), Augustin 1.



2024 Virginia Baseball Miscellaneous Stats for Virginia (as of Apr 18, 2024) (All games)



Multiple Hit Games	2	3	4	5+	Total
6 Griff O'Ferrall	13	5	1	-	19
8 Casey Saucke	11	6	1	-	18
9 Henry Ford	11	6	1	-	18
23 Ethan Anderson	9	3	-	1	13
34 Harrison Didawick	10	1	1	-	12
28 Jacob Ference	7	3	1	1	12
2 Henry Godbout	10	-	1	-	11
18 Bobby Whalen	4	3	2	-	9
16 Anthony Stephan	8	1	-	-	9
21 Eric Becker	5	1	-	1	7
5 Luke Hanson	5	1	-	-	6
TEAM	93	30	8	3	134

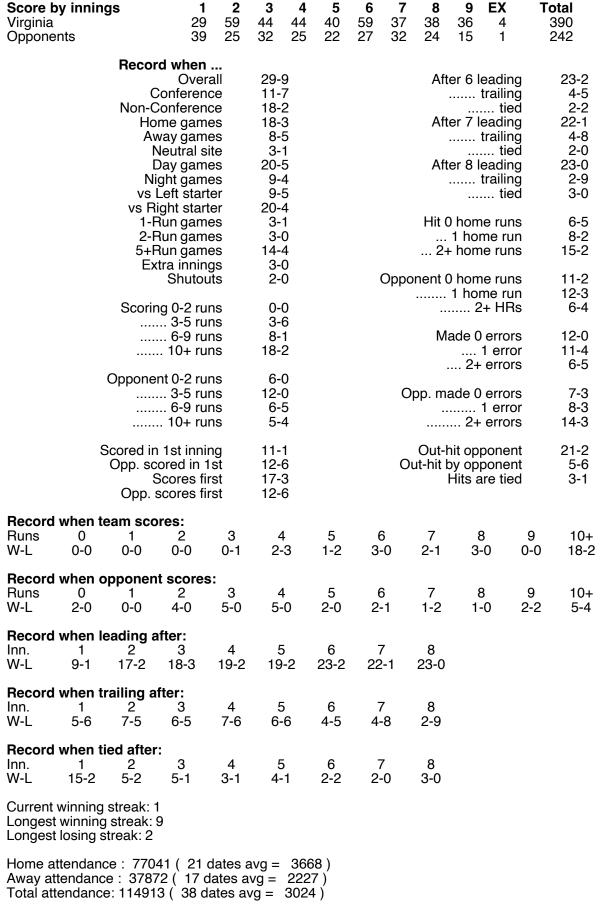
Multiple RBI Games	2	3	4	5+	Total
34 Harrison Didawick	7	4	2	2	15
9 Henry Ford	5	7	1	1	14
8 Casey Saucke	6	3	2	-	11
6 Griff O'Ferrall	5	2	2	-	9
21 Eric Becker	4	3	1	-	8
23 Ethan Anderson	6	-	1	-	7
5 Luke Hanson	7	-	-	-	7
2 Henry Godbout	3	2	1	-	6
28 Jacob Ference	2	2	1	1	6
18 Bobby Whalen	1	-	-	1	2
16 Anthony Stephan	2	-	-	-	2
7 Aidan Teel	-	1	-	-	1
20 Antonio Perrotta	1	-	-	-	1
TEAM	49	24	11	5	89

Hitting Streaks	Longest	Current
34 Harrison Didawick	17	-
28 Jacob Ference	15	7
23 Ethan Anderson	15	1
6 Griff O'Ferrall	14	9
2 Henry Godbout	13	11
8 Casey Saucke	10	1
9 Henry Ford	8	2
18 Bobby Whalen	7	1
5 Luke Hanson	6	6
21 Eric Becker	6	6
16 Anthony Stephan	5	-
20 Antonio Perrotta	3	-
17 Tristan Head	1	-
7 Aidan Teel	1	1
32 Walker Buchanan	1	-

Reached Base Streaks	Longest	Current
9 Henry Ford	30	30
23 Ethan Anderson	26	10
34 Harrison Didawick	18	-
16 Anthony Stephan	18	1
8 Casey Saucke	18	1
6 Griff O'Ferrall	15	9
2 Henry Godbout	15	12
28 Jacob Ference	15	7
21 Eric Becker	14	14
18 Bobby Whalen	11	1
5 Luke Hanson	6	6
20 Antonio Perrotta	3	-
17 Tristan Head	2	-
32 Walker Buchanan	2	-
7 Aidan Teel	1	1

2024 Virginia Baseball Games Summary for Virginia (as of Apr 18, 2024) (All games)







BATTER CAREER HIGHS

2 HENRY GODBOUT · SO. · INF

CARE	CAREER HIGHS				
AB	5	9x, last: Wake Forest (3/17/24)			
Н	4	vs. Iowa (2/24/24)			
R	3	2x, last: Army 6/2/23			
HR	1	6x, last:at G. Washington (3/6/24)			
BB	2	4x, last: UMass (3/2/24)			
RBI	4	3x, last: G. Washington (3/6/24)			
SB	2	2x, last: Army (6/2/23)			

3 MARK GIALUISI · FR. · C

CAREER HI	GHS
-----------	-----

AB	 	
Н	 	
R	 	
HR	 	
BB	 	
BB RBI SB	 	
SB	 	

5 LUKE HANSON · SO. · INF

CAREER HIGHS

AB	5	5x, last: at Louisville (4/12/24)
Н	3	at Louisville (4/14/24)
R	5#	Hofstra (2/17/24)
HR	2	at Louisville (4/14/24)
BB	2	2x, last: Wake Forest (3/17/24)
RBI	3	at VCU (4/18/23)
SB	1	at Miami (3/9/24)

6 GRIFF O'FERRALL · JR. · INF

CAREER HIGHS

AB	6	11x, last: Richmond (3/26/24)
Н	4	6x, last: Duke (6/11/23)
R	4	Cornell (2/25/22)
HR	1	4x, last: at G. Washington (3/6/24)
BB	4	Georgetown (4/20/22)
RBI	4	6x, last: at G. Washington (3/6/24)
SB	2	7x, last: Towson (4/26/23)

7 AIDAN TEEL · SO. · INF CAREER HIGHS

AB	2	vs. Hofstra (2/17/24)
Н	1	2x, last: at G. Washington (3/6/24)
R	2	VMI (2/28/24)
HR	1	2x, last: at Louisville (4/13/24)
BB		
RBI	3	2x, at Louisville (4/13/24)
SB		

8 CASEY SAUCKE · JR. · OF

CAREER HIGHS

6	3x, last: at Louisville (4/14/24)
4	2x, last: at Miami (3/10/24)
4	at G. Washington (3/6/24)
2	2x, last: at Miami (3/10/24)
3	3x, last: at G. Washington (3/7/24)
4	4x, last: at Louisville (4/14/24)
3	Cornell (2/25/22)
	4 4 2 3 4

9 HENRY FORD · FR. · INF CAREER HIGHS

VAIN		
AB	6	3x, last: Wake Forest (3/17/24)
Н	4	at G. Washington (3/6/24)
R	4	2x, at Louisville (4/12/24)
HR	3	North Carolina (4/4/24)
BB	2	3x, last: at Louisville (4/14/24)
RBI	6	North Carolina (4/4/24)
SB	1	2x, last: Richmond (3/26/24)

10 BRADLEY HODGES · SO. · LHP/OF CAREER HIGHS

٨B	1	Army (6/2/23)
1		
2		
HR		
3B		
RBI		
SB		

16 ANTHONY STEPHAN · JR. · INF

CAREER HIGHS

6	at G. Washington (3/6/24)
3	2x, last: at Miami (3/8/24)
3	at Pitt (3/22/24)
1	5x, last: Duke (6/11/23)
4	vs. Iowa (2/24/24)
3	2x, last: East Carolina (6/4/23)
2	2x, last: vs. Auburn (2/25/24)
	3 1 4

17 TRISTAN HEAD · FR. · INF

CAREER HIGHS

AB	1	2x, last at G. Washington (3/6/24)
Н	1	VMI (2/28/24)
R		
HR		
BB	1	vs. Hofstra (2/17/24)
RBI	1	vs. Hofstra (2/17/24)
SB		

18 BOBBY WHALEN · GR. · OF CAREER HIGHS

AB	6	10x, last:Wake Forest (3/15/24)
Н	4	5x, last: at Miami (3/9/23)
R	4*	Illinois (4/29/22)
HR	1*	5x, last: vs. Michigan (5/26/23)
BB	2	7x, last: vs. Hofstra (2/17/24)
RBI	6	vs. Hofstra (2/17/24)
SB	3*	Cincinnati (3/8/22)

20 ANTONIO PERROTTA · FR. · 1B Career Highs

AB	1	9x, last: at Louisville (4/13/24)
Н	1	5x, last: at Louisville (4/13/24)
R	1	5x, last: at Louisville (4/13/24)
HR	1	Wake Forest (3/16/24)
BB	1	at Pitt (3/22/24)
RBI	2	Wake Forest (3/16/24)
SB	1	VCU (4/9/24)
RBI	1 2 1	Wake Forest (3/16/24)

21 ERIC BECKER · FR. · OF

CAR		uno	
AB	7	at G. Washington (3/6/24)	
Н	5	at G. Washington (3/6/24)	
R	3	at Louisville (4/14/24)	
HR	1	3x, last: at Louisville (4/14/24)	
BB	2	2x, last: at Louisville (4/14/24)	
RBI	4	George Mason (4/17/24)	
SB	1	2x, at Louisville (4/12/24)	

23 ETHAN ANDERSON · JR. · C/INF CAREER HIGHS

AB	6	4x, last: vs. Hofstra (2/17/24)	
Н	5	2x, last: at Louisville (4/12/24)	
R	4	3x, last: at Louisville (4/12/24)	
HR	2	2x, last: North Carolina (4/5/24)	
BB	3	3x, last: at Louisville (4/13/24)	
RBI	5	Richmond (4/11/23)	
SB	2	Rhode Island-2 (3/4/23	

25 MATTHEW BUCHANAN · JR. · LHP/UTL CAREER HIGHS

AB 2 Cornell (2/27/22) H - R - HR - BB - RBI - SB -

28 JACOB FERENCE · GR. · C

CAREER HIGHS

AB	6	4x, last: at Louisville (4/12/24)
Н	5	VMI (2/28/24)
R	4	2x, last: at G. Washington (3/6/24)
HR	2	7x, last: at Louisville (4/12/24)
BB	3*	at Rowan (5/27/23)
RBI	5	2x, last: VMI (2/28/24)
SB	1	13x, last: at Louisville (4/14/24)

<u>32 WALKER BUCHANAN · FR. · OF</u> CAREER HIGHS

1	4x, last: at Louisville (4/12/24)
1	Georgetown (3/19/24)dsf
1	2x, last: at Louisville (4/12/24)
1	2x, last: Richmond (2/26/24)
	1 1 1 1

34 HARRISON DIDAWICK · SO. · OF CAREER HIGHS

AB	5	14x, last: George Mason (4/18/24)	
Н	4	VMI (2/28/24)	
R	4	vs. Hofstra (2/17/24)	
HR	2	at Miami (3/9/24)	
BB	3	North Carolina (4/4/24)	
RBI	5	2x, last: at Pitt (3/22/24)	
SB	2	2x, last: Richmond (3/26/24)	
# Sch	nool R	ecord	

School Record

* Done at Previous School

-	CHING SU		AKI	E	5					
-	ER HIGHS	к. • кпр								
IP	6.0	UMass (3	/3/24	1)						
H	8	UMass (3		<i>'</i>						
R	6	2x, last: a			3/1	0/24	l)			
ER	6	2x, last: a	ıt Miar	ni (3/1	0/24	l)			
BB	5	Hofstra (2								
K	6	at Miami	(3/10	/24	4)					
2024										
Date	Opponent	Score GS	IP	H	R	ER	BB	SO	NP	DEC
2/18	Hofstra	11-9 *	2.0		6	6	5	3	62	
2/24	vs. Iowa	12-9	4.1	5	1	0	2	5	85	
3/3	UMass	10-6 *	6.0		1	1	1	5	88	W
3/10 3/17	at Miami Wake Forest	14-11 * 11-10 (10	4.1		6 4	6 4	3 3	6 0	99 72	
3/23	at Pitt	10-4	0.1	1	4	4	1	1	31	
3/26	Richmond	15-5	2.2		1	1	1	4	55	
3/30	at Duke	4-7	0.2	1	2	2	1	0	20	
4/2	ODU	4-0	0.2		0	0	1	1	7	
4/6	North Carolina	7-12	1.0		1	0	0	2	31	
4/9 4/13	VCU at Louisville	8-4 10-14	0.1 3.1		2 3	2 1	0 4	1 4	20 76	
-1/ 10	מו בטעוסיווול	10.14	5.1	2	J	T	+	+	10	
2023 Date	Opponent	Score GS	IP	H	R	ER	BB	SO	ND	DEC
2/19	at UNCW	7-0	1.0		0	0	0	2	10	DLC
2/24	Columbia-2	11-3	1.0		0	0	0	2	14	
2/26	Columbia	9-1	1.2	1	1	1	0	2	22	W
2/28	VMI	3-0	1.0		0	0	0	0	14	S
3/5	Rhode Island	12-6	1.0		0	0	0	1	13	
3/7	William & Mary at North Carolina-1	7-3 • 1	1.0 2.0		1 1	0 1	1 3	2 2	27 37	
3/17	at NC State	7-0	2.0		0	0	1	2	17	
3/18		4-5	1.0		0	0	0	1	12	
'	Georgetown	6-4	1.0		1	0	1	0	25	S
ý 3/24	Florida State	3-2	1.2	0	0	0	1	3	30	W
3/28	ODU	8-1	1.0	0	0	0	1	1	12	
3/31	0	9-5	1.0	1	0	0	1	1	15	
4/2	at Virginia Tech	7-12	1.1		2	2	0	1	20	
4/4	at Liberty	4-1	1.0		0	0	0	1	15	0
4/8 4/16	Miami Pitt	6-5 8-5	1.0 1.2		0 2	0 2	1 3	1 2	24 51	S S
4/10	Liberty	o-5 7-4	1.2		2	2	3 0	2	14	S
4/26	Towson	13-4	1.0		0	0	1	3	16	Ŭ
4/30	Duke	3-7	3.0	4	0	0	0	3	49	
5/3	James Madison	9-8	1.1		2	1	2	1	40	S
5/10	Radford	8-0	1.0		0	0	0	1	14	
5/13 5/19	Louisville	8-3 10.6	1.0 1.1		0	0	1 1	1	30	c
5/19	at Georgia Tech at Georgia Tech	10-6 8-7	1.1		0 1	0 1	1	0 3	21 26	S S
5/25	vs. North Carolina		1.0		1	1	1	2	20	0
6/4	East Carolina	8-3	0.0	1	0	0	0	0	1	
6/9	Duke	4-5	0.1		2	2	0	0	10	L
6/16	vs. Florida	5-6	0.1		0	0	0	0	3	
6/18	vs. TCU	3-4	0.2	0	0	0	0	0	4	
2022										
Date	Opponent	Score GS		H	R	ER	BB	SO 1	NP 7	DEC
2/19 2/23	at Gardner-Webb VMI	7-0 14-0	1.0 1.0		0 0	0 0	0 2	2	7 30	
2/25	Cornell	17-2	2.1		1	1	1	4	40	
3/6	Penn State	13-1	1.2		0	0	1	2	33	
3/8	George Washington	10-2	1.0	0	0	0	0	2	13	
3/13	at Duke-2	6-7	2.0	1	0	0	3	3	48	
3/16	Rider	12-3	1.0		0	0	0	2	12	
3/18	Boston College	7-6	1.0		2	2	1	2	25	,
3/20		16-8	1.0		1	1	0	1	20	W
3/26	at Wake Forest	8-0 8-2	2.0		0	0	2	4	34 16	
3/29 4/1	Richmond Georgia Tech	8-2 4-6	1.1 3.0		2 0	1 0	0 2	1 5	16 56	
4/1 4/9	at Miami	4-0 4-5	3.0 1.2		0 1	0	2	5 2	56 31	
4/12	at ODU	2-9	0.0		0	0	3	0	16	
4/15	at Pitt	4-9	0.2		2	0	0	1	22	
4/19	at VCU	7-9	0.0		1	1	0	0	5	

4/20 4/22	Coordatown		1.2			0		-		
	Georgerown	6-4		0	0		1	5	23	W
	North Carolina	4-2	1.2		0	0	0	2	17	W
'	North Carolina	10-3	2.0		0	0	0	2	23	
'										
4/29	Virginia Tech	2-5	0.1	2	1	1	1	0	11	
5/1	Virginia Tech	5-7	1.1	2	0	0	0	2	31	
5/4	VCU	12-6	1.0	0	0	0	0	2	14	
		8-3	1.0		0	0		3	17	
5/11	0				-	-	0			Н
5/13	Clemson	11-6	1.2	1	0	0	0	3	26	Н
5/15	Clemson-2	6-3	1.0	2	1	1	0	0	15	
5/21	at Louisville	3-11	2.2	6	2	2	0	1	39	L
			1.0	-	3	2			30	
	vs. Florida St.	3-13		-			1	1		
6/3	VS. Coastal Carolina	7-2	1.2	2	0	0	1	2	34	
7 AID	AN TEEL · SO. ·	RHP								
	ER HIGHS									
			o. //		~ . ~					
IP	2.0	vs. Wichita		· ·	· ·	· ·				
Н	3	3x, last: No	orth C	Caro	lina	(4/6)	5/23)		
R	6	at Miami (3/9/	24)						
ER	6	at Miami (
						14-				
BB	4	2x, last: Wa					(24)			
Κ	5	vs. Wichita	St. (2	2/2	3/2	4)				
2024										
Date	Opponent	Score GS	IP	H	R	ER	BB	S0	NP	DEC
		10-8								
2/16	Hofstra		0.2		0	0	0	2	17	S
2/18		11-9	1.0		0	0	0	0	17	S
2/23	vs. Wichita St.	5-4 (10)	2.0	1	1	1	2	5	40	W
2/25	vs. Auburn	6-4	1.0	1	0	0	0	0	7	S
3/1	UMass	4-3 (10)	1.0		0	0	0	1	18	W
3/3	UMass	10-6	0.2		0	0	0	2	11	.,
,										~
3/5	Penn State	6-3	1.0		0	0	0	0	11	S
3/9	at Miami	12-16	1.0	3	6	6	4	1	38	L
3/12	William & Mary	6-2	1.0	1	0	0	1	2	21	
3/17	Wake Forest	11-10(10)	1.1	3	5	5	4	1	44	
3/26	Richmond	15-5	1.0		0	0	1	0	17	
3/28	at Duke	4-9	1.0		0	0	0	2	22	
'										
4/2	ODU	4-0	1.0		0	0	0	0	9	
4/6	North Carolina	7-12	1.1	3	3	3	0	3	21	L
4/9	VCU	8-4	1.0	1	0	0	1	2	28	Н
10 P		EC.CO.	μÞ							
	RADLEY HODG	c9.20'.	LIIP							
CARE	ER HIGHS									
IP	3.0	2x, last: at	Virgi	nia [:]	Tech	(4/	1/23	3)		
H	4	3x, last: at	-				· ·	· ·		
	-									
R	3	2x, last: Lo								
ER	3	2x, last: Lo		le (5/1	0/01	3)			
	0				-/-	2/23	<i>'</i>			
BB	4	Towson (4/		23)	-/ -	2/23	<i>'</i>			
BB K			26/2							
	4	Towson (4/ 2x, last: Lo	26/2							
K	4		26/2							
K 2024	4	2x, last: Lo	/26/2 uisvil	le (5/1	2/23	3)			
K 2024 Date	4	2x, last: Lo Score GS	^{26/2} uisvil	lle (5/1 R	2/23 ER	3) BB			DEC
K 2024	4	2x, last: Lo	/26/2 uisvil	le (5/1	2/23	3)	SO 2	NP 36	DEC
K 2024 Date	4 4 Opponent	2x, last: Lo Score GS	^{26/2} uisvil	lle (5/1 R	2/23 ER	3) BB			DEC
K 2024 Date 2/17	4 4 Opponent	2x, last: Lo Score GS	^{26/2} uisvil	lle (5/1 R	2/23 ER	3) BB			DEC
K 2024 Date 2/17 2023	4 4 Opponent Hofstra	2x, last: Lo Score GS 21-3	(26/2 uisvil IP .0	H 3	5/1 R 2	2/23 ER 2	3) BB 1	2	36	
K 2024 Date 2/17 2023 Date	4 4 Opponent Hofstra Opponent	2x, last: Lo Score GS 21-3 Score GS	(26/2 uisvil IP .0	H 3 H	5/1 R 2 R	2/23 ER 2 ER	3) BB 1 BB	2 SO	36 NP	DEC
K 2024 Date 2/17 2023	4 4 Opponent Hofstra	2x, last: Lo Score GS 21-3	(26/2 uisvil IP .0 IP 2.0	H 3 H	5/1 R 2	2/23 ER 2	3) BB 1	2	36	DEC
K 2024 Date 2/17 2023 Date	4 4 Opponent Hofstra Opponent	2x, last: Lo Score GS 21-3 Score GS	(26/2 uisvil IP .0	H 3 H	5/1 R 2 R	2/23 ER 2 ER	3) BB 1 BB	2 SO	36 NP	DEC
K 2024 Date 2/17 2023 Date 2/18 2/26	4 4 Opponent Hofstra Opponent vs. Ohio	2x, last: Lo Score GS 21-3 Score GS 8-4	(26/2 uisvil IP .0 IP 2.0	H 3 H 2	5/1 R 2 R 0	2/23 ER 2 ER 0	BB 1 BB 1	2 SO 2	36 NP 31 29	DEC H
K 2024 Date 2/17 2023 Date 2/18 2/26 3/4	4 4 Opponent Hofstra Opponent vs. Ohio Columbia Rhode Island-1	2x, last: Lo Score GS 21-3 Score GS 8-4 9-1 12-6	(26/2 uisvil IP 2.0 1.1 3.0	H 3 H 2 2	5/1 R 2 R 0 0 2	2/23 ER 2 ER 0 0 2	BB 1 BB 1 1 1 1	2 SO 2 3 4	36 NP 31 29 57	DEC H
K 2024 Date 2/17 2023 Date 2/18 2/26 3/4 3/11	4 4 Opponent Hofstra Opponent vs. Ohio Columbia Rhode Island-1 at North Carolina-2	2x, last: Lo Score GS 21-3 Score GS 8-4 9-1 12-6 0-6	(26/2 uisvil IP 2.0 1.1 3.0 2.0	H 3 H 1 2 1	5/1 R 2 R 0 0 2 2	2/23 ER 2 ER 0 0 2 2	BB 1 BB 1 1 1 2	2 SO 2 3 4 0	36 NP 31 29 57 31	DEC H
K 2024 Date 2/17 2023 Date 2/18 2/26 3/4 3/11 3/14	4 4 Opponent Hofstra Opponent vs. Ohio Columbia Rhode Island-1 at North Carolina-2 G. Washington	2x, last: Lo Score GS 21-3 Score GS 8-4 9-1 12-6 0-6 20-5	 IP .0 IP 2.0 1.1 3.0 2.0 1.0 	H 3 H 1 2 1 1	5/1 R 2 R 0 2 2 1	2/23 ER 2 ER 0 0 2 2 0	BB 1 BB 1 1 1 2 1	2 SO 2 3 4 0 2	36 NP 31 29 57 31 25	DEC H
K 2024 Date 2/17 2023 Date 2/18 2/26 3/4 3/11 3/14 3/22	4 4 Opponent Hofstra Opponent vs. Ohio Columbia Rhode Island-1 at North Carolina-2 G. Washington	2x, last: Lo Score GS 21-3 Score GS 8-4 9-1 12-6 0-6	(26/2 uisvil IP 2.0 1.1 3.0 2.0	H 3 H 1 2 1 1	5/1 R 2 R 0 0 2 2	2/23 ER 2 ER 0 0 2 2	BB 1 BB 1 1 1 2	2 SO 2 3 4 0	36 NP 31 29 57 31 25 51	DEC H
K 2024 Date 2/17 2023 Date 2/18 2/26 3/4 3/11 3/14	4 4 Opponent Hofstra Opponent vs. Ohio Columbia Rhode Island-1 at North Carolina-2 G. Washington	2x, last: Lo Score GS 21-3 Score GS 8-4 9-1 12-6 0-6 20-5	IP .0 IP 2.0 1.1 3.0 2.0 1.1 3.0 1.1	H 3 H 1 2 1 1 3	5/1 R 2 R 0 2 2 1	2/23 ER 2 ER 0 0 2 2 0	BB 1 BB 1 1 1 2 1	2 SO 2 3 4 0 2	36 NP 31 29 57 31 25	DEC H
K 2024 Date 2/17 2023 Date 2/18 2/26 3/4 3/11 3/14 3/22 3/28	4 4 Opponent Hofstra Opponent vs. Ohio Columbia Rhode Island-1 at North Carolina-2 G. Washington Georgetown ODU	2x, last: Lo Score GS 21-3 Score GS 8-4 9-1 12-6 0-6 20-5 6-4 * 8-1	(26/2) uisvil IP .0 IP 2.0 1.1 3.0 2.0 1.0 2.2 1.2	H 3 H 1 2 1 1 3 1	R 2 R 0 0 2 2 1 1 1	2/23 ER 2 ER 0 0 2 2 0 1 1	BB 1 1 1 1 2 1 2 1	2 SO 2 3 4 0 2 2 2 2	36 NP 31 29 57 31 25 51 34	DEC H
K 2024 Date 2/17 2023 Date 2/18 2/26 3/4 3/11 3/14 3/14 3/22 3/28 4/1	4 4 Opponent Hofstra Opponent vs. Ohio Columbia Rhode Island-1 at North Carolina-2 G. Washington Georgetown ODU at Virginia Tech	2x, last: Lo Score GS 21-3 Score GS 8-4 9-1 12-6 0-6 20-5 6-4 * 8-1 10-12	(26/2) uisvil IP .0 IP 2.0 1.1 3.0 2.0 1.0 2.2 1.2 3.0	H 3 H 1 2 1 1 3 1 2	R 2 R 0 0 2 2 1 1 1 1 1	2/23 ER 2 ER 0 0 2 2 0 1 1 1	BB 1 1 1 1 2 1 2 1 1	2 SO 2 3 4 0 2 2 2 2 2	36 NP 31 29 57 31 25 51 34 38	DEC H
K 2024 Date 2/17 2023 Date 2/18 2/26 3/4 3/11 3/14 3/22 3/28 4/1 4/4	4 4 Opponent Hofstra Opponent vs. Ohio Columbia Rhode Island-1 at North Carolina-2 G. Washington Georgetown ODU at Virginia Tech at Liberty	2x, last: Lo Score GS 21-3 Score GS 8-4 9-1 12-6 0-6 20-5 6-4 * 8-1 10-12 4-1	(26/2) uisvil IP 2.0 1.1 3.0 2.0 1.0 2.2 1.2 3.0 1.0	H 3 H 1 2 1 1 3 1 2 1	5/1 R 2 R 0 0 2 2 1 1 1 1 0	2/23 ER 2 ER 0 0 2 2 0 1 1 1 1 0	BB 1 1 1 1 2 1 2 1 1 1 1	2 SO 2 3 4 0 2 2 2 2 1	36 NP 31 29 57 31 25 51 34 38 22	DEC H
K 2024 Date 2/17 2023 Date 2/18 2/26 3/4 3/11 3/14 3/14 3/22 3/28 4/1	4 4 Opponent Hofstra Opponent vs. Ohio Columbia Rhode Island-1 at North Carolina-2 G. Washington Georgetown ODU at Virginia Tech at Liberty Richmond	2x, last: Lo Score GS 21-3 Score GS 8-4 9-1 12-6 0-6 20-5 6-4 * 8-1 10-12	(26/2) uisvil IP .0 IP 2.0 1.1 3.0 2.0 1.0 2.2 1.2 3.0	H 3 H 1 2 1 1 3 1 2 1	R 2 R 0 0 2 2 1 1 1 1 1	2/23 ER 2 ER 0 0 2 2 0 1 1 1	BB 1 1 1 1 2 1 2 1 1	2 SO 2 3 4 0 2 2 2 2 2	36 NP 31 29 57 31 25 51 34 38	DEC H
K 2024 Date 2/17 2023 Date 2/18 2/26 3/4 3/11 3/14 3/22 3/28 4/1 4/4	4 4 Opponent Hofstra Opponent vs. Ohio Columbia Rhode Island-1 at North Carolina-2 G. Washington Georgetown ODU at Virginia Tech at Liberty Richmond	2x, last: Lo Score GS 21-3 Score GS 8-4 9-1 12-6 0-6 20-5 6-4 * 8-1 10-12 4-1	IP .0 IP 2.0 1.1 3.0 1.0 2.2 1.2 3.0 1.0 1.0 1.0 1.0 1.0 1.0 1.0	H 3 H 1 2 1 1 3 1 2 1 2 1 2	5/1 R 2 R 0 0 2 2 1 1 1 1 0	2/23 ER 2 ER 0 0 2 2 0 1 1 1 1 0	BB 1 1 1 1 2 1 2 1 1 1 1	2 SO 2 3 4 0 2 2 2 2 1 2	36 NP 31 29 57 31 25 51 34 38 22 21	DEC H
K 2024 Date 2/17 2023 Date 2/18 2/26 3/4 3/11 3/14 3/22 3/28 4/1 4/4 4/11 4/12	4 4 Opponent Hofstra Opponent vs. Ohio Columbia Rhode Island-1 at North Carolina-2 G. Washington Georgetown ODU at Virginia Tech at Liberty Richmond Mount St. Mary's	2x, last: Lo Score GS 21-3 Score GS 8-4 9-1 12-6 0-6 20-5 6-4 * 8-1 10-12 4-1 18-0 16-4	IP .0 IP 2.0 1.1 3.0 1.0 2.2 1.2 3.0 1.0	H 3 H 1 2 1 1 3 1 2 1 2 0	5/1 R 2 R 0 0 2 1 1 1 0 0 0 0	2/23 ER 2 ER 0 0 2 2 0 1 1 1 0 0 0 0 0	BB 1 1 1 1 2 1 2 1 1 1 0 1	2 SO 2 3 4 0 2 2 2 1 2 1 2 1	36 NP 31 29 57 31 25 51 34 38 22 21 20	DEC H
K 2024 Date 2/17 2023 Date 2/18 2/26 3/4 3/11 3/14 3/22 3/28 4/1 4/4 4/11 4/12 4/14	4 4 Opponent Hofstra Opponent vs. Ohio Columbia Rhode Island-1 at North Carolina-2 G. Washington Georgetown ODU at Virginia Tech at Liberty Richmond Mount St. Mary's Pitt	2x, last: Lo Score GS 21-3 Score GS 8-4 9-1 12-6 0-6 20-5 6-4 * 8-1 10-12 4-1 18-0 16-4 5-7	IP .0 IP .0 IP 2.0 1.1 3.0 2.0 1.0 2.2 1.2 3.0 1.0 1.0 1.0 2.1	H 3 H 1 2 2 1 1 3 1 2 1 2 0 4	R 2 R 0 0 2 2 1 1 1 1 0 0 0 1	2/23 ER 2 ER 0 0 2 2 0 1 1 1 0 0 0 1	BB 1 1 1 1 1 2 1 1 1 1 0 1 2	2 SO 2 3 4 0 2 2 2 2 1 2 1 3	36 NP 31 29 57 31 25 51 34 38 22 21 20 50	DEC H
K 2024 Date 2/17 2023 Date 2/18 2/26 3/4 3/11 3/14 3/22 3/28 4/1 4/4 4/11 4/12 4/14 4/23	4 4 Opponent Hofstra Opponent vs. Ohio Columbia Rhode Island-1 at North Carolina-2 G. Washington Georgetown ODU at Virginia Tech at Liberty Richmond Mount St. Mary's Pitt at Norte Dame-1	2x, last: Lo Score GS 21-3 Score GS 8-4 9-1 12-6 0-6 20-5 6-4 * 8-1 10-12 4-1 18-0 16-4 5-7 2-10	IP .0 IP .0 IP 2.0 1.1 3.0 2.0 1.0 2.2 3.0 1.0 1.0 1.0 1.0 1.1 1.1	H 3 H 1 2 1 1 3 1 2 1 2 0 4 3	R 2 R 0 0 0 2 2 1 1 1 1 0 0 0 1 3	2/23 ER 2 ER 0 0 2 2 0 1 1 1 0 0 0 1 3	BB 1 1 1 1 1 2 1 1 2 1 1 0 1 2 1	2 SO 2 3 4 0 2 2 2 2 1 2 1 3 2	36 NP 31 29 57 31 25 51 34 38 22 21 20 50 46	DEC H S
K 2024 Date 2/17 2023 Date 2/18 2/26 3/4 3/11 3/14 3/22 3/28 4/1 4/4 4/11 4/12 4/14	4 4 Opponent Hofstra Opponent vs. Ohio Columbia Rhode Island-1 at North Carolina-2 G. Washington Georgetown ODU at Virginia Tech at Liberty Richmond Mount St. Mary's Pitt	2x, last: Lo Score GS 21-3 Score GS 8-4 9-1 12-6 0-6 20-5 6-4 * 8-1 10-12 4-1 18-0 16-4 5-7	IP .0 IP .0 IP 2.0 1.1 3.0 2.0 1.0 2.2 1.2 3.0 1.0 1.0 1.0 2.1	H 3 H 1 2 1 1 3 1 2 1 2 0 4 3	R 2 R 0 0 2 2 1 1 1 1 0 0 0 1	2/23 ER 2 ER 0 0 2 2 0 1 1 1 0 0 0 1	BB 1 1 1 1 1 2 1 1 1 1 0 1 2	2 SO 2 3 4 0 2 2 2 2 1 2 1 3	36 NP 31 29 57 31 25 51 34 38 22 21 20 50	DEC H S
K 2024 Date 2/17 2023 Date 2/18 2/26 3/4 3/11 3/14 3/14 3/22 3/28 4/1 4/4 4/11 4/12 4/14 4/23 4/26	4 4 Opponent Hofstra Opponent vs. Ohio Columbia Rhode Island-1 at North Carolina-2 G. Washington Georgetown ODU at Virginia Tech at Liberty Richmond Mount St. Mary's Pitt at Norte Dame-1 Towson	2x, last: Lo Score GS 21-3 Score GS 8-4 9-1 12-6 0-6 20-5 6-4 * 8-1 10-12 4-1 18-0 16-4 5-7 2-10 13-4	IP .0 IP .0 1.1 3.0 2.0 1.0 1.0 2.2 3.0 1.0 1.0 1.0 1.0 2.1 1.1 2.2	H 3 H 1 2 2 1 1 3 1 2 0 4 3 1	R 2 R 0 0 2 2 1 1 1 1 0 0 0 1 3 2	2/23 ER 2 ER 0 0 2 2 0 1 1 1 0 0 0 1 3 2	BB 1 1 1 1 2 1 1 1 2 1 1 1 0 1 2 1 4	2 SO 2 3 4 0 2 2 2 2 1 2 1 3 2 3	36 NP 31 29 57 31 25 51 34 38 22 21 20 50 46 56	DEC H S
K 2024 Date 2/17 2023 Date 2/18 2/26 3/4 3/11 3/14 3/22 3/28 4/1 4/4 4/11 4/12 4/14 4/23 4/26 5/2	4 4 Opponent Hofstra Opponent vs. Ohio Columbia Rhode Island-1 at North Carolina-2 G. Washington Georgetown ODU at Virginia Tech at Liberty Richmond Mount St. Mary's Pitt at Norte Dame-1 Towson VCU	2x, last: Lo Score GS 21-3 Score GS 8-4 9-1 12-6 0-6 20-5 6-4 * 8-1 10-12 4-1 18-0 16-4 5-7 2-10 13-4 11-6	IP .0 IP 2.0 1.1 3.0 2.0 1.0 2.2 1.2 3.0 1.0 1.0 1.0 2.1 1.1 2.2 1.1	H H H H H H H H H H H H H H H H H H H	R 2 R 0 0 0 2 2 1 1 1 1 1 0 0 0 1 3 2 0	2/23 ER 2 ER 0 0 2 2 0 1 1 1 0 0 0 1 3 2 0	BB 1 1 1 1 2 1 1 1 0 1 2 1 4 0	2 SO 2 3 4 0 2 2 2 1 2 1 3 2 3 1	36 NP 31 29 57 31 25 51 34 38 22 21 20 50 46 56 29	DEC H S
K 2024 Date 2/17 2023 Date 2/18 2/26 3/4 3/11 3/14 3/22 3/28 4/1 4/4 4/11 4/12 4/14 4/12 4/14 4/12 5/2 5/10	4 4 Opponent Hofstra Opponent vs. Ohio Columbia Rhode Island-1 at North Carolina-2 G. Washington Georgetown ODU at Virginia Tech at Liberty Richmond Mount St. Mary's Pitt at Norte Dame-1 Towson VCU Radford	2x, last: Lo Score GS 21-3 Score GS 8-4 9-1 12-6 0-6 20-5 6-4 * 8-1 10-12 4-1 18-0 16-4 5-7 2-10 13-4 11-6 8-0	IP .0 IP 2.0 1.1 3.0 2.0 1.0 2.2 1.2 3.0 1.0 1.0 1.0 1.0 1.1 1.1 2.2 1.1 1.1 1.1 1.1 1.1	Ile (H 3 H 1 2 1 2 1 2 1 2 1 2 1 2 1 2 1 1 1 1 1 1 1 1 1	5/1 R 2 R 0 0 2 2 1 1 1 0 0 0 1 3 2 0 0	2/23 ER 2 ER 0 0 2 2 0 1 1 1 0 0 0 1 3 2 0 0 1 3 2 0 0	BB 1 1 1 1 1 2 1 1 1 0 1 2 1 4 0 1	2 SO 2 3 4 0 2 2 2 1 2 1 3 2 3 1 2 3 1 2	36 NP 31 29 57 31 25 51 34 38 22 21 20 50 46 56 29 25	DEC H S
K 2024 Date 2/17 2023 Date 2/18 2/26 3/4 3/11 3/14 3/22 3/28 4/1 4/4 4/11 4/12 4/14 4/23 4/26 5/2 5/10 5/12	4 4 Opponent Hofstra Opponent vs. Ohio Columbia Rhode Island-1 at North Carolina-2 G. Washington Georgetown ODU at Virginia Tech at Liberty Richmond Mount St. Mary's Pitt at Notre Dame-1 Towson VCU Radford Louisville	2x, last: Lo Score GS 21-3 Score GS 8-4 9-1 12-6 0-6 20-5 6-4 * 8-1 10-12 4-1 18-0 16-4 5-7 2-10 13-4 11-6 8-0 15-5	IP .0 IP 2.0 1.1 3.0 2.0 1.0 2.2 1.2 3.0 1.0 1.0 1.0 1.0 2.1 1.1 2.2 1.1 1.0 2.2	Ile (H 3 H 1 2 1 2 1 2 1 2 1 2 1 2 1 2 1 2 1 2 1 1 4	5/1 R 2 R 0 0 2 2 1 1 1 0 0 0 1 3 2 0 0 3	2/23 ER 2 ER 0 0 2 2 0 1 1 1 0 0 0 1 3 2 0 0 0 3	BB 1 BB 1 1 1 1 2 1 1 1 2 1 1 1 0 1 2 1 4 0 1 2 1 4 0 1 2 1 4 0 1 2 1 4 0 1 2 1 2 1 1 2 1 1 2 1 1 2 1 1 2 1 1 2 1 2 1 1 2 1 1 2 1 1 2 1 2 1 1 2 1 2 1 1 1 1 2 1 1 1 1 1 1 1 1 1 1 1 1 1	2 SO 2 3 4 0 2 2 2 2 1 2 1 3 2 3 1 2 4 2 3 4 0 2 2 2 2 2 1 2 3 4 0 2 2 2 2 2 2 1 2 2 3 4 0 2 2 2 2 2 2 2 2 2 2 2 2 2	36 NP 31 29 57 31 25 51 34 38 22 21 20 50 46 56 29 25 60	DEC H S
K 2024 Date 2/17 2023 Date 2/18 2/26 3/4 3/11 3/14 3/22 3/28 4/1 4/4 4/11 4/12 4/14 4/12 4/14 4/12 5/2 5/10	4 4 Opponent Hofstra Opponent vs. Ohio Columbia Rhode Island-1 at North Carolina-2 G. Washington Georgetown ODU at Virginia Tech at Liberty Richmond Mount St. Mary's Pitt at Notre Dame-1 Towson VCU Radford Louisville at Georgia Tech	2x, last: Lo Score GS 21-3 Score GS 8-4 9-1 12-6 0-6 20-5 6-4 * 8-1 10-12 4-1 18-0 16-4 5-7 2-10 13-4 11-6 8-0	IP .0 IP 2.0 1.1 3.0 2.0 1.0 2.2 1.2 3.0 1.0 1.0 1.0 1.0 1.1 1.1 2.2 1.1 1.1 1.1 1.1 1.1	Ile (H 3 H 1 2 1 2 1 2 1 2 1 2 1 2 1 2 1 2 1 2 1 1 4	5/1 R 2 R 0 0 2 2 1 1 1 0 0 0 1 3 2 0 0	2/23 ER 2 ER 0 0 2 2 0 1 1 1 0 0 0 1 3 2 0 0 1 3 2 0 0	BB 1 1 1 1 1 2 1 1 1 0 1 2 1 4 0 1	2 SO 2 3 4 0 2 2 2 1 2 1 3 2 3 1 2 3 1 2	36 NP 31 29 57 31 25 51 34 38 22 21 20 50 46 56 29 25	

12 C	HARLIE OSCH	<u>ELL • FR •</u> R	RHP							
	ER HIGHS									
IP 	1.0	vs. ODU (4								
H	3	at G. Wash		<u> </u>						
R	4 4	at G. Wash	-							
ER BB	-	at G. Wash	<u> </u>	n (:	5/0/	24)				
K K	3	VMI (2/28	<u>, ,</u>	n /3)/6/	(24)				
n	1	at G. Wash	ingto	n (3	5/0/	24)				
2024	. .							~~		
Date 2/28	Opponent VMI	Score GS 16-4	IP 0.1	H 2	R 3	ER 2	BB 3	SU 0	NP 17	DEC
3/2	UMass	5-10	0.1		0	0	0	0	5	
3/6	G. Washington	26-12	0.1	-	4	4	0	1		
3/19	0	15-6	0.1	1	0	0	1	0	10	
4/16	vs. ODU	4-7	1.0	0	0	0	0	0	9	
13 R'	YAN OSINSKI •	SO. • RHP								
	ER HIGHS									
IP	3.2*	vs. Army (5								
H	2	Hofstra (2)		<i></i>						
R	3	Hofstra (2)		<u> </u>						
ER	3	Hofstra (2)			n /	/10	()1)			
BB K	3 4*	2x, last: Ge vs. Army (5	-		<u> </u>	/ 19/	24)			
11	+	vs. Anny (9	/ 22/	2J)						
2024								~~		
Date	Opponent	Score GS	IP	H	R	ER	BB			DEC
2/18	Hofstra ODU	11-9 8-0	0.2		3 0	3 0	0 0	0 2	11 18	
2/21 2/24	lowa	8-0 12-9	0.2	-	0	0	1	2	10 6	W
3/1	UMass	4-3 (10)	1.0		0	0	1	0	19	
3/3	UMass	10-6	1.0		0	0	0	0	10	
3/5	Penn State	6-3	0.1		0	0	0	0	1	Н
, 3/6	G. Washington	26-12	2.1	3	1	1	1	1		W
3/9	at Miami	12-16	0.1	1	1	1	0	0	9	
3/12	William & Mary	6-2	1.0	1	0	0	1	1	19	W
3/16	Wake Forest	3-9	1.0	2	1	1	1	1	20	
3/19	Georgetown	15-6	0.0		2	2	3	0	16	
3/26	Richmond	15-5	1.0	-	0	0	0	1	18	
3/28	at Duke	4-9	1.2		2	1	0	0	21	
4/2	ODU	4-0	1.0		0	0	0	0	7	
4/4	North Carolina	14-11	1.1		0	0	0	1	21	
4/5	North Carolina	7-2 × 4	0.0		0	0	0	0	7 26	
4/9 4/17	VCU George Mason	8-4 11-5	2.0 2.0		1 1	1 1	1 1	0 0	36 26	
2023	(at Bucknell)									
Date	Opponent	Score GS	IP	H	R	ER	BB	S 0	NP	DEC
2/19	at Louisville	3-5	1.0	0	0	0	1	2	15	
2/25	vs. Ball State	7-2	1.0	0	0	0	0	3	17	
3/5	vs. WMU	5-9	1.0		0	0	1	1	-	-
3/11	Rhode Island	8-6	1.1		0	0	0	0	19	SV
3/18	at Navy	6-7	0.1		1	1	0	0	12	L
3/21	Villanova	4-3	1.0		0	0	0	1	16	SV
4/2 ///	at Army	4-9 17-14	1.0		0	0	0	1	24 46	
4/4 4/8	at Penn State at Lafayette	17-14 8-5	2.2 1.0		2 0	2 0	3 0	2 0	46 -	SV
,	at UMBC	8-0 5-9	1.0		0	0	0	3	22	31
///11	Army	5-9 4-9	1.0		0	0	0	3 1	22 24	
4/11	A(11)		1.0		0	0	0	0	24 13	
4/16	Navy			5	U		5	0	10	
4/16 4/19	Navy at Lehigh	5-1 8-7		2	1	1	0	2	-	SV
4/16 4/19 4/22	at Lehigh	8-7	1.0		1 0	1 0	0 1	2 0	-	
4/16 4/19 4/22 4/23	at Lehigh at Lehigh			1	1 0 0	1 0 0	0 1 1	2 0 1		SV
4/16 4/19 4/22	at Lehigh	8-7 8-7	1.0 1.0	1 0	0	0	1	0	-	SV SV SV SV

	ACK O'CONNOR	≀ • SO .	• RH	r							
	ER HIGHS										
P	6.1	Miami				2 /	222				
{ ₹	10 8	at Not vs. low			. /	23/.	23)				
R	8	vs. low									
BB	4	2x, las				roli	na-2	(3/	11/2	23)	
(9	Miami						. /	,	,	
2024	•	•	~~				ER		~~		
)ate 2/16	Opponent Hofstra	Score 10-8	65 *	IP 4.0	H Q	R 4	ЕК 3	BB 1	SO 3	NP 69	DEC
2/24	vs. Iowa	12-9	*	3.0		8	8	0	3	60	
, 3/2	UMass	6-10	*	3.2	6	6	4	1	5	68	L
8/6	G. Washington	26-12		1.0		0	0	0	3		
8/9	at Miami	12-16		1.0		0	0	0	2	13	
8/10 8/12	at Miami William & Mary	14-11 6-2		1.0 0.2		0 0	0 0	1 2	1 3	24 18	S
8/15	Wake Forest	16-10		0.2 3.0		0	0	2	4	46	S
/17	Wake Forest	11-10				0	0	2	1	17	-
023	0	c .		10							
)ate 2/19	Opponent at UNCW	Score 7-0	GS *	IP 5.0	H 1	R 0	ER 0	BB 3	SO 7	NP 79	DEC
2/19	Columbia	7-0 9-1	*	5.0 6.0	-	0	0	3 1	7 3	79 74	VV
3/20 3/5	Rhode Island	9-1 12-6	*	4.2		4	3	4	4	96	
/11	at North Carolina-2		*	5.0		3	3	4	3	98	L
8/18	at NC State	4-5	*	5.2		2	2	0	8	89	
8/26	Florida State	15-4	*	5.0		2	1	0	3	87	
/2 /9	at Virginia Tech Miami	7-12 6-3	*	1.2 6.1		4 3	3 3	3 1	0 9	44 99	
/16	Pitt	0-5 8-5	*	6.0		1	1	2	4	86	W
/23	at Notre Dame-1		*	4.0		4	4	1	6	80	L
/30	Duke	3-7	*	3.2	5	5	5	3	5	73	L
6/10	Radford	8-0		3.0		0	0	0	5	34	W
6/14	Louisville	8-3		1.0		0	0	0	1	7	
i/18 i/20	at Georgia Tech at Georgia Tech	12-5 8-7		0.2 2.1		2 0	2 0	2 0	0 2	26 31	W
6/25	vs. North Carolina			2.0		0	0	0	1	27	**
5/2	Army	15-1		1.0		0	0	1	1	23	
/10	Duke	14-4		20	2	1	1	0	2	33	
6/10	Dukc	14-4		2.0	5	Ŧ	-	-	2	აა	
6/10 6/16	vs. Florida	5-6		2.0 0.1		0	0	0	0	33 12	
6/16	vs. Florida	5-6	040			-	-				
5/16 L 5 E	vs. Florida VAN BLANCO •	5-6	RHP			-	-				
5/16 L 5 E	vs. Florida VAN BLANCO • S ER HIGHS	5-6 SO. • F		0.1	1	0	0				
5/16 15 EV CARE	vs. Florida VAN BLANCO •	5-6	Caro	0.1 lina (1	0	0				
/16 . 5 E CARE	vs. Florida VAN BLANCO • 5 ER HIGHS 6.1	5-6 SO. • F North	Caro Fores	0.1 lina (1 (4/5) (16/	0	0 3)				
5/16 L 5 EV CARE P	vs. Florida VAN BLANCO • S EER HIGHS 6.1 8 4 3	5-6 SO. • F North Wake Wake 5x, las	Caro Fores Fores st: at	0.1 lina (it (3/ it (3/ Louis	1 (4/5 (16/ (16/ sville	0 (/23 (24) (24) (24) (24)	0 3)) /12/	0			
/16 .5 EV CARE P I R B B	vs. Florida VAN BLANCO • • EER HIGHS 6.1 8 4 3 3 3	5-6 SO. • F North Wake 5x, las 2x, las	Caro Fores Fores st: at st: Wa	0.1 lina (it (3/ it (3/ Louis ke Fe	1 (16/ (16/ (16/ sville	0 6/23 (24) 2(24) 2(24) 2(4) 2(4) 2(4) 2(4) 2(0 3)) /12/ /16/	0			
5/16 L 5 EV CARE P I R BB	vs. Florida VAN BLANCO • S EER HIGHS 6.1 8 4 3	5-6 SO. • F North Wake Wake 5x, las	Caro Fores Fores st: at st: Wa	0.1 lina (it (3/ it (3/ Louis ke Fe	1 (16/ (16/ (16/ sville	0 6/23 (24) 2(24) 2(24) 2(4) 2(4) 2(4) 2(4) 2(0 3)) /12/ /16/	0			
/16 .5 EV CARE P I R B B	vs. Florida VAN BLANCO • • EER HIGHS 6.1 8 4 3 3 3	5-6 SO. • F North Wake 5x, las 2x, las	Caro Fores Fores st: at st: Wa	0.1 lina (it (3/ it (3/ Louis ke Fe	1 (16/ (16/ (16/ sville	0 6/23 (24) 2(24) 2(24) 2(4) 2(4) 2(4) 2(4) 2(0 3)) /12/ /16/	0			
/16 .5 EV CARE 	vs. Florida VAN BLANCO • • EER HIGHS 6.1 8 4 3 3 3	5-6 SO. • F North Wake 5x, las 2x, las	Caro Fores Fores st: at st: Wa isville	0.1 lina (it (3/ it (3/ Louis ke Fe	1 (16/ (16/ (16/ sville	0 6/23 (24) 2(24) 2(24) 2(4) 2(4) 2(4) 2(4) 2(0 3)) /12/ /16/	0	0 	12	DEC
/16 .5 EV CARE 	vs. Florida VAN BLANCO • • EER HIGHS 6.1 8 4 3 3 11 0pponent Hofstra	5-6 SO. • F Wake Wake 5x, las 2x, las at Lou Score 21-3	Caro Fores Fores st: at st: Wa isville GS *	0.1 lina (tt (3/ Louis ke Fe e (4/ IP 3.0	1 (4/5) (16/ (16/ ores) 12/ H 4	0 7/23 7/24 7/2	0 3)) /12/ /16/	0 (24) (24) BB 0	0 50 3	12 NP 48	
//16 .5 EV CARE P 	vs. Florida VAN BLANCO • • EER HIGHS 6.1 8 4 3 3 11 0pponent Hofstra vs. Wichita St.	5-6 SO F Wake Vake 5x, las 2x, las at Lou Score 21-3 5-4 (1	Caro Fores Fores st: at t: Wa isvillo GS * 0) *	0.1 lina (t (3/ Louis ke Fr 3.0 4.1	1 (4/5 (16/ (16/ (16/ (16/ (16/ (16/ (16/ (16/	0 <u>(24)</u> <u>(24)</u> <u>(24)</u> <u>(24)</u> <u>(24)</u> <u>(24)</u> <u>(24)</u> <u>(24)</u> <u>(24)</u> <u>(24)</u> <u>(24)</u> <u>(24)</u> <u>(24)</u> <u>(24)</u> <u>(24)</u> <u>(24)</u> <u>(24)</u> <u>(24)</u> <u>(24)</u> <u>(24)</u> <u>(24)</u> <u>(24)</u> <u>(24)</u> <u>(24)</u> <u>(24)</u> <u>(24)</u> <u>(24)</u> <u>(24)</u> <u>(24)</u> <u>(24)</u> <u>(24)</u> <u>(24)</u> <u>(24)</u> <u>(24)</u> <u>(24)</u> <u>(24)</u> <u>(24)</u> <u>(24)</u> <u>(24)</u> <u>(24)</u> <u>(24)</u> <u>(24)</u> <u>(24)</u> <u>(24)</u> <u>(24)</u> <u>(24)</u> <u>(24)</u> <u>(24)</u> <u>(24)</u> <u>(24)</u> <u>(24)</u> <u>(24)</u> <u>(24)</u> <u>(24)</u> <u>(24)</u> <u>(24)</u> <u>(24)</u> <u>(24)</u> <u>(24)</u> <u>(24)</u> <u>(24)</u> <u>(24)</u> <u>(24)</u> <u>(24)</u> <u>(24)</u> <u>(24)</u> <u>(24)</u> <u>(24)</u> <u>(24)</u> <u>(24)</u> <u>(24)</u> <u>(24)</u> <u>(24)</u> <u>(24)</u> <u>(24)</u> <u>(24)</u> <u>(24)</u> <u>(24)</u> <u>(24)</u> <u>(24)</u> <u>(24)</u> <u>(24)</u> <u>(24)</u> <u>(24)</u> <u>(24)</u> <u>(24)</u> <u>(24)</u> <u>(24)</u> <u>(24)</u> <u>(24)</u> <u>(24)</u> <u>(24)</u> <u>(24)</u> <u>(24)</u> <u>(24)</u> <u>(24)</u> <u>(24)</u> <u>(24)</u> <u>(24)</u> <u>(24)</u> <u>(24)</u> <u>(24)</u> <u>(24)</u> <u>(24)</u> <u>(24)</u> <u>(24)</u> <u>(24)</u> <u>(24)</u> <u>(24)</u> <u>(24)</u> <u>(24)</u> <u>(24)</u> <u>(24)</u> <u>(25)</u> <u>(24)</u> <u>(24)</u> <u>(24)</u> <u>(24)</u> <u>(25)</u> <u>(24)</u> <u>(25)</u> <u>(24)</u> <u>(25)</u> <u>(24)</u> <u>(25)</u> <u>(24)</u> <u>(25)</u> <u>(25)</u> <u>(25)</u> <u>(25)</u> <u>(25)</u> <u>(25)</u> <u>(25)</u> <u>(25)</u> <u>(25)</u> <u>(25)</u> <u>(25)</u> <u>(25)</u> <u>(25)</u> <u>(25)</u> <u>(25)</u> <u>(25)</u> <u>(25)</u> <u>(25)</u> <u>(25)</u> <u>(25)</u> <u>(25)</u> <u>(25)</u> <u>(25)</u> <u>(25)</u> <u>(25)</u> <u>(25)</u> <u>(25)</u> <u>(25)</u> <u>(25)</u> <u>(25)</u> <u>(25)</u> <u>(25)</u> <u>(25)</u> <u>(25)</u> <u>(25)</u> <u>(25)</u> <u>(25)</u> <u>(25)</u> <u>(25)</u> <u>(25)</u> <u>(25)</u> <u>(25)</u> <u>(25)</u> <u>(25)</u> <u>(25)</u> <u>(25)</u> <u>(25)</u> <u>(25)</u> <u>(25)</u> <u>(25)</u> <u>(25)</u> <u>(25)</u> <u>(25)</u> <u>(25)</u> <u>(25)</u> <u>(25)</u> <u>(25)</u> <u>(25)</u> <u>(25)</u> <u>(25)</u> <u>(25)</u> <u>(25)</u> <u>(25)</u> <u>(25)</u> <u>(25)</u> <u>(25)</u> <u>(25)</u> <u>(25)</u> <u>(25)</u> <u>(25)</u> <u>(25)</u> <u>(25)</u> <u>(25)</u> <u>(25)</u> <u>(25)</u> <u>(25)</u> <u>(25)</u> <u>(25)</u> <u>(25)</u> <u>(25)</u> <u>(25)</u> <u>(25)</u> <u>(25)</u> <u>(25)</u> <u>(25)</u> <u>(25)</u> <u>(25)</u> <u>(25)</u> <u>(25)</u> <u>(25)</u> <u>(25)</u> <u>(25)</u> <u>(25)</u> <u>(25)</u> <u>(25)</u> <u>(25)</u> <u>(25)</u> <u>(25)</u> <u>(25)</u> <u>(25)</u> <u>(25)</u> <u>(25)</u> <u>(25)</u> <u>(25)</u> <u>(25)</u> <u>(25)</u> <u>(25)</u> <u>(25)</u> <u>(25)</u> <u>(25)</u> <u>(25)</u> <u>(25)</u> <u>(25)</u> <u>(25)</u> <u>(25)</u> <u>(25)</u> <u>(25)</u> <u>(25)</u> <u>(25)</u> <u>(25)</u> <u>(25)</u> <u>(25)</u> <u>(25)</u> <u>(25)</u> <u>(25)</u> <u>(25)</u> <u>(25)</u> <u>(25)</u> <u>(25)</u> <u>(2</u>	0 3)) /12/ /16, 8 8 8 0 3	0 (24) (24) (24) 8B 0 0	0 SO 3 5	12 NP 48 68	
/16 15 E CARE P 1 R B CARE P 1 R B CARE P 1 CARE P 1 CARE P 1 CARE P 1 CARE P 1 CARE P 1 CARE P 1 CARE P 1 CARE P 1 CARE P 1 CARE P 1 CARE P 1 CARE P 1 CARE P 1 CARE P 1 CARE P 1 CARE P 1 CARE P 1 CARE CARE CARE CARE CARE CARE CARE CARE CARE CARE CARE CARE CARE CARE CARE CARE CARE CARE CARE CARE CARE CARE CARE CARE CARE CARE CARE CARE CARE CARE CARE CARE CARE CARE CARE CARE CARE CARE CARE CARE CARE CARE CARE CARE CARE CARE CARE CARE CARE CARE CARE CARE CARE CARE CARE CARE CARE CARE CARE CARE CARE CARE CARE CARE CARE CARE CARE CARE CARE CARE CARE CARE CARE CARE CARE CARE CARE CARE CARE CARE CARE CARE CARE CARE CARE CARE CARE CARE CARE CARE CARE CARE CARE CARE CARE CARE CARE CARE CARE CARE CARE CARE CARE CARE CARE CARE CARE CARE CARE CARE CARE CARE CARE CARE CARE CARE CARE CARE CARE CARE CARE CARE CARE CARE CARE CARE CARE CARE CARE CARE CARE CARE CARE CARE CARE CARE CARE CARE CARE CARE CARE CARE CARE CARE CARE CARE CARE CARE CARE CARE CARE CARE CARE CARE CARE CARE CARE CARE CARE CARE CARE CARE CARE CARE CARE CARE CARE CARE CARE CARE CARE CARE CARE CARE CARE CARE CARE CARE CARE CARE CARE CARE CARE CARE CARE CARE CARE CARE CARE CARE CARE CARE CARE CARE CARE CARE CARE CARE CARE CARE CARE CARE CARE CARE CARE CARE CARE CARE CARE CARE CARE CARE CARE CARE CARE CARE CARE	vs. Florida VAN BLANCO • • EER HIGHS 6.1 8 4 3 3 11 Opponent Hofstra vs. Wichita St. UMass	5-6 SO. • F North Wake Wake 5x, las 2x, las at Lou Score 21-3 5-4 (1 4-3 (1)	Caro Fores Fores st: at t: Wa isville GS * 0) *	0.1 lina (tt (3/ Louis ke Fe e (4/ IP 3.0 4.1 5.2	1 (4/5 (16/ (16/ sville pres 12/ H 4 4 1	0 0 0 0 0 0 0 0 0 0 0 0 0 0	0 3))) /12/ /16/ ER 0 3 0	0 (24) (24) (24) BB 0 0 3	0 SO 3 5 8	12 NP 48 68 82	
5/16 L5 EV CARE P I R R B B C C C C C C C C C C C C C C C C	vs. Florida VAN BLANCO • EER HIGHS 6.1 8 4 3 3 11 Opponent Hofstra vs. Wichita St. UMass at Miami	5-6 SO. • F North Wake Wake 5x, las 2x, las 2x, las 5-4 (1 4-3 (1 12-16	Caro Fores Fores st: at t: Wa isville GS * 0) *	0.1 lina (t (3/ Louis ke Fi 2 (4/ IP 3.0 4.1 5.2 5.0	1 (16/ (16/ (16/ sville pres 12/ H 4 4 1 7	0 (24) (25) (25	0 3)) /12/ /16/ 0 3 0 3	0 (24) (24) BB 0 0 3 2	0 SO 3 5 8 6	12 NP 48 68 82 85	W
5/16 L5 EV CARE P H R R B B C C C C C C C C C C C C C C C C	vs. Florida VAN BLANCO • • EER HIGHS 6.1 8 4 3 3 11 Opponent Hofstra vs. Wichita St. UMass	5-6 SO. • F North Wake Wake 5x, las 2x, las at Lou Score 21-3 5-4 (1 4-3 (1)	Caro Fores Fores st: at st: Wa isville \$ \$ \$ \$ \$ \$ \$ \$ \$ \$ \$ \$ \$ \$ \$ \$ \$ \$	0.1 lina (tt (3/ Louis ke Fe e (4/ IP 3.0 4.1 5.2	1 (4/5 (16/ (16/ sville Dres 12/ H 4 4 1 7 8	0 0 0 0 0 0 0 0 0 0 0 0 0 0	0 3))) /12/ /16/ ER 0 3 0	0 (24) (24) (24) BB 0 0 3	0 SO 3 5 8	12 NP 48 68 82	W
5/16 L5 EV CARE P 1 R R BB K C 2024 Date 2/17 2/23 8/1	vs. Florida VAN BLANCO • EER HIGHS 6.1 8 4 3 3 11 Opponent Hofstra vs. Wichita St. UMass at Miami Wake Forest	5-6 SO. • F North Wake Wake 5x, las 2x, las at Lou Score 21-3 5-4 (1 4-3 (1) 12-16 3-9	Caro Fores Fores St: at isville GS * 0) * * *	0.1 lina (t (3/ Louis ke Fr 3.0 4.1 5.2 5.0 5.0	1 (4/5 (16/ (16/ ores 12/ H 4 4 1 7 8 7	0 (24) (25) (25	0 3)) /12/ /16, /16, 0 3 0 3 3 3	0 (24) (24) (24) 8B 0 0 3 2 3	0 SO 3 5 8 6 4	12 NP 48 68 82 85 10	W
/16 .5 E CARE 2 R B 024 024 024 024 /17 /23 /1 /9 /16 /23 /29 /6	vs. Florida VAN BLANCO EER HIGHS 6.1 8 4 3 3 11 Opponent Hofstra vs. Wichita St. UMass at Miami Wake Forest at Pitt at Duke North Carolina	5-6 SO. • F North Wake 5x, lass 2x, lass 2x, lass at Lou Score 21-3 5-4 (1 4-3 (1 12-16 3-9 10-4 7-3 7-2	Caro Fores Fores St: at t: Wa isvillo GS * 0) * 0) * * * * * *	0.1 lina (t (3/ Louis ke Fo e (4/ IP 3.0 4.1 5.2 5.0 5.2 4.2 6.1	1 (16/ (16/ (16/ sville press 12/ H 4 4 1 7 8 7 6	0 (24) (24	0 3)) /12/ /16/ 0 3 0 3 3 3 3 2	0 (224) (224) 0 0 3 2 3 0 2 2 2	0 SO 3 5 8 6 4 6 1 7	NP 48 68 82 85 10 95 94 94	W 1 L W
//16 .5 E CARE P	vs. Florida VAN BLANCO • EER HIGHS 6.1 8 4 3 3 11 Opponent Hofstra vs. Wichita St. UMass at Miami Wake Forest at Pitt at Duke	5-6 SO. • F North Wake Sx, lass 2x, lass at Lou Score 21-3 5-4 (1 4-3 (1 12-16 3-9 10-4 7-3	Caro Fores Fores St: at isvillo GS * 0) * * * * *	0.1 lina (tt (3/ Louis ke Fo e (4/ IP 3.0 4.1 5.2 5.0 5.2 4.2	1 (16/ (16/ (16/ sville press 12/ H 4 4 1 7 8 7 6	0 (24) (25) (25	0 3)) /12/ /16/ 0 3 0 3 3 3 3 3	0 (24) (24) 0 0 3 2 3 0 2	0 SO 3 5 8 6 4 6 1	NP 48 68 82 85 102 95 94	W 1 L W
/16 5 EV CARE P I C R B C C C C C C C C	vs. Florida VAN BLANCO EER HIGHS 6.1 8 4 3 3 11 Opponent Hofstra vs. Wichita St. UMass at Miami Wake Forest at Pitt at Duke North Carolina	5-6 SO. • F North Wake 5x, lass 2x, lass 2x, lass at Lou Score 21-3 5-4 (1 4-3 (1 12-16 3-9 10-4 7-3 7-2	Caro Fores Fores St: at t: Wa isvillo GS * 0) * 0) * * * * * *	0.1 lina (t (3/ Louis ke Fo e (4/ IP 3.0 4.1 5.2 5.0 5.2 4.2 6.1	1 (16/ (16/ (16/ sville press 12/ H 4 4 1 7 8 7 6	0 (24) (24	0 3)) /12/ /16/ 0 3 0 3 3 3 3 2	0 (224) (224) 0 0 3 2 3 0 2 2 2	0 SO 3 5 8 6 4 6 1 7	NP 48 68 82 85 10 95 94 94	W 1 L W
16 15 10 15 10 10 11 12 13 14 15 16 17 17 10 10 10 11 12 12 12 12	vs. Florida VAN BLANCO EER HIGHS 6.1 8 4 3 3 11 Opponent Hofstra vs. Wichita St. UMass at Miami Wake Forest at Pitt at Duke North Carolina	5-6 SO. • F North Wake 5x, lass 2x, lass 2x, lass at Lou Score 21-3 5-4 (1 4-3 (1 12-16 3-9 10-4 7-3 7-2	Caro Fores Fores St: at st: Wa isvillo GS * 0) * * * * * * * * *	0.1 lina (t (3/ Louis ke Fo e (4/ IP 3.0 4.1 5.2 5.0 5.2 4.2 6.1	1 (16/ (16/ (16/ sville press 12/ H 4 4 1 7 8 7 6	0 (24) (24	0 3)) /12/ /16/ 0 3 0 3 3 3 3 2	0 (224) (224) 0 0 3 2 3 0 2 2 2	0 SO 3 5 8 6 4 6 1 7	NP 48 68 82 85 10: 95 94 94 90	W L L W W
5/16 L5 E CARE P 1 2 2 2 2 2 2 2 2 2 2 2 2 2	vs. Florida VAN BLANCO • EER HIGHS 6.1 8 4 3 3 11 Opponent Hofstra vs. Wichita St. UMass at Miami Wake Forest at Pitt at Duke North Carolina at Louisville	5-6 SO. • F North Wake <u>5x, las</u> 2x, las at Lou Score 21.3 5-4 (1 4-3 (1 12.16 3-9 10-4 7-3 7-2 21-3	Caro Fores Fores St: at st: Wa isvillo GS * 0) * * * * * * * * *	0.1 lina (t (3/ Louis ke Fi 2 (4/ IP 3.0 4.1 5.2 5.0 5.2 4.2 6.1 6.0	1 (4/5) (16/ (16/ sville Dres 12/ H 4 4 1 7 8 7 6 6 6 H	0 (24) (25) (24) (25)	0 3) /12/ /16/ 0 3 0 3 3 3 3 2 3	0 (24) (24) (24) 0 3 0 2 2 0	0 3 5 8 6 4 6 1 7 11	NP 48 68 82 85 10: 95 94 94 90	W 1 L W
<pre>//16 //16 //2 //2 //2 //2 //2 //2 //2 //2 //2 //</pre>	vs. Florida VAN BLANCO • • EER HIGHS 6.1 8 4 3 3 11 Opponent Hofstra vs. Wichita St. UMass at Miami Wake Forest at Pitt at Duke North Carolina at Louisville Opponent vs. Ohio Columbia-2	5-6 SO. • F North Wake Wake 5x, las 2x, las at Lou Score 21-3 5-4 (1 12-16 3-9 10-4 7-3 7-2 21-3 Score 8-4 11-3	Caro Fores Fores St: at st: Wa isvillo GS * 0) * * * * * * * * *	0.1 lina (t (3) Louis ke Fo 2 (4/ IP 3.0 5.2 4.2 6.1 6.0 IP 1.0 1.0	1 (16/ (16/ sville ores 12/ H 4 4 1 7 6 6 H 0 1	0 (24) (24	0 3) /12/ /16/ /16/ 8 8 8 8 8 8 8 8 8 8 9 12/ 12/ 16/ 16/ 13 3 3 3 3 3 3 3 2 3 8 8 8 8 9 10 10 10 10 10 10 10 10 10 10	0 (24) (24) (24) 0 0 3 2 3 0 2 2 0 BB 1 0	0 SO 3 5 8 6 4 6 1 7 11 SO 3 1	NP 48 68 82 85 10: 95 94 90 NP 18 19	W L L W W
16 15 15 15 16 17 18 17 18 17 17 <td>vs. Florida VAN BLANCO • • EER HIGHS 6.1 8 4 3 3 11 Opponent Hofstra vs. Wichita St. UMass at Miami Wake Forest at Pitt at Duke North Carolina at Louisville Opponent vs. Ohio Columbia-2 Rhode Island-2</td> <td>5-6 SO. • F North Wake Wake 5x, las 2x, las at Lou Score 21-3 5-4 (1 4-3 (1 12-16 3-9 10-4 7-3 7-2 21-3 Score 8-4 11-3 13-0</td> <td>Caro Fores Fores St: at st: Wa isvillo GS * 0) * * * * * * * * *</td> <td>0.1 lina (t (3/ t (3/ Louis ke F e (4/ IP 3.0 4.1 5.2 5.0 5.0 5.2 4.2 6.1 6.0 IP 1.0 1.0 1.0 1.0</td> <td>1 (4/5) (16) (16) (16) sville pres 12/ H 4 4 1 7 6 6 H 0 1 0</td> <td>0 24 24 24 24 24 24 24 24 24 24</td> <td>0 3) /12/ /16/ /16/ 5 6 7 6 7 7 7 7 7 7 7 7 7 7 7 7 7</td> <td>0 (24) (24) (24) (24) (24) (24) (24) (24)</td> <td>0 SO 3 5 8 6 4 6 1 7 111 SO 3 1 0</td> <td>NP 48 68 82 85 10: 95 94 90 NP 18 19 11</td> <td>W L L W W</td>	vs. Florida VAN BLANCO • • EER HIGHS 6.1 8 4 3 3 11 Opponent Hofstra vs. Wichita St. UMass at Miami Wake Forest at Pitt at Duke North Carolina at Louisville Opponent vs. Ohio Columbia-2 Rhode Island-2	5-6 SO. • F North Wake Wake 5x, las 2x, las at Lou Score 21-3 5-4 (1 4-3 (1 12-16 3-9 10-4 7-3 7-2 21-3 Score 8-4 11-3 13-0	Caro Fores Fores St: at st: Wa isvillo GS * 0) * * * * * * * * *	0.1 lina (t (3/ t (3/ Louis ke F e (4/ IP 3.0 4.1 5.2 5.0 5.0 5.2 4.2 6.1 6.0 IP 1.0 1.0 1.0 1.0	1 (4/5) (16) (16) (16) sville pres 12/ H 4 4 1 7 6 6 H 0 1 0	0 24 24 24 24 24 24 24 24 24 24	0 3) /12/ /16/ /16/ 5 6 7 6 7 7 7 7 7 7 7 7 7 7 7 7 7	0 (24) (24) (24) (24) (24) (24) (24) (24)	0 SO 3 5 8 6 4 6 1 7 111 SO 3 1 0	NP 48 68 82 85 10: 95 94 90 NP 18 19 11	W L L W W
16 L5 EV CARE P I R BB G GR	vs. Florida VAN BLANCO • • EER HIGHS 6.1 8 4 3 3 11 Opponent Hofstra vs. Wichita St. UMass at Miami Wake Forest at Pitt at Duke North Carolina at Louisville Opponent vs. Ohio Columbia-2 Rhode Island-2 at North Carolina-2	5-6 SO F North Wake Wake 5x, las 2x, las at Lou Score 21-3 5-4 (1 4-3 (1 12-16 3-9 10-4 7-3 7-2 21-3 Score 8-4 11-3 13-0 0-6	Caro Fores Fores St: at st: Wa isvillo GS * 0) * 0) * * * * * * *	0.1 lina (t (3/ Louis ke F e (4/ IP 3.0 4.1 5.2 5.0 5.0 5.2 4.2 6.1 6.0 IP 1.0 1.0 1.0 1.0 1.0 1.0	1 4/5 16/ 16/ 12/ H 4 4 1 7 6 6 H 0 1 0 1 0 1	0 (24) (25) (24) (25	0 3)) /12/ /16/ ER 0 3 3 3 3 3 2 3 ER 0 0 0 1	0 (24) (24) (24) 0 3 2 3 0 2 2 0 8 B 8 1 0 0 0 0 0	0 SO 3 5 8 6 4 6 1 7 11 SO 3 1 0 1	12 NP 48 68 82 85 10 95 94 90 NP 18 19 11 13	W L L W W
16 15 15 16 17 18 18 19 10 10 10 10 10 10 10 11 10 11 10 11 10 11 11 11	vs. Florida VAN BLANCO • : EER HIGHS 6.1 8 4 3 3 11 Opponent Hofstra vs. Wichita St. UMass at Miami Wake Forest at Pitt at Duke North Carolina at Louisville Opponent vs. Ohio Columbia-2 Rhode Island-2 at North Carolina-2 G. Washington	5-6 SO F North Wake Wake 5x, las 2x, las 2x, las 3-9 10-4 7-3 21-3 5-4 (1 12-16 3-9 10-4 7-3 21-3 Score 8-4 11-3 13-0 0-6 20-5	Caro Fores Fores St: at st: Wa isvillo GS * 0) * 0) * * * * * * *	0.1 lina (t (3/ Louis ke Fi e (4/ IP 3.0 4.1 5.2 5.0 5.2 4.2 6.1 6.0 IP 1.0 1.0 1.0 1.0 1.0	1 4/5 16/ 16/ 12/ H 4 4 1 7 6 6 H 0 1 0 1 0	0 (24) (25) (25	0 3) /12/ /16/ ER 0 3 3 3 3 3 2 3 ER 0 0 0 1 0	0 (24) (24) (24) 0 3 2 3 0 2 2 0 8 8 8 1 0 0 0 1	0 SO 3 5 8 6 4 6 1 7 11 SO 3 1 0 1 0	NP 48 68 82 85 10 95 94 94 90 NP 18 19 11 13 17	0 1 L W DEC
16 15 15 16 17 18 17 18 17 17 17 18 17 17 17 18 17 17 18 17 17 18 <td>vs. Florida VAN BLANCO • • EER HIGHS 6.1 8 4 3 3 11 Opponent Hofstra vs. Wichita St. UMass at Miami Wake Forest at Pitt at Duke North Carolina at Louisville Opponent vs. Ohio Columbia-2 Rhode Island-2 at North Carolina-2</td> <td>5-6 SO F North Wake Wake 5x, las 2x, las at Lou Score 21-3 5-4 (1 4-3 (1 12-16 3-9 10-4 7-3 7-2 21-3 Score 8-4 11-3 13-0 0-6</td> <td>Caro Fores Fores St: at st: Wa isvillo GS * 0) * 0) * * * * * * *</td> <td>0.1 lina (t (3/ Louis ke F e (4/ IP 3.0 4.1 5.2 5.0 5.0 5.2 4.2 6.1 6.0 IP 1.0 1.0 1.0 1.0 1.0 1.0</td> <td>1 (4/5 (16/ (16/ (16/ (16/ (16/ (16/ (16/ (16/</td> <td>0 (24) (25) (24) (25</td> <td>0 3)) /12/ /16/ ER 0 3 3 3 3 3 2 3 ER 0 0 0 1</td> <td>0 (24) (24) (24) 0 3 2 3 0 2 2 0 8 8 8 1 0 0 0 0 0</td> <td>0 SO 3 5 8 6 4 6 1 7 11 SO 3 1 0 1</td> <td>12 NP 48 68 82 85 10 95 94 90 NP 18 19 11 13</td> <td>0 1 L W DEC</td>	vs. Florida VAN BLANCO • • EER HIGHS 6.1 8 4 3 3 11 Opponent Hofstra vs. Wichita St. UMass at Miami Wake Forest at Pitt at Duke North Carolina at Louisville Opponent vs. Ohio Columbia-2 Rhode Island-2 at North Carolina-2	5-6 SO F North Wake Wake 5x, las 2x, las at Lou Score 21-3 5-4 (1 4-3 (1 12-16 3-9 10-4 7-3 7-2 21-3 Score 8-4 11-3 13-0 0-6	Caro Fores Fores St: at st: Wa isvillo GS * 0) * 0) * * * * * * *	0.1 lina (t (3/ Louis ke F e (4/ IP 3.0 4.1 5.2 5.0 5.0 5.2 4.2 6.1 6.0 IP 1.0 1.0 1.0 1.0 1.0 1.0	1 (4/5 (16/ (16/ (16/ (16/ (16/ (16/ (16/ (16/	0 (24) (25) (24) (25	0 3)) /12/ /16/ ER 0 3 3 3 3 3 2 3 ER 0 0 0 1	0 (24) (24) (24) 0 3 2 3 0 2 2 0 8 8 8 1 0 0 0 0 0	0 SO 3 5 8 6 4 6 1 7 11 SO 3 1 0 1	12 NP 48 68 82 85 10 95 94 90 NP 18 19 11 13	0 1 L W DEC
16 L5 EV CARE P I R BB C R BB C P I R B I <td>vs. Florida VAN BLANCO • : EER HIGHS 6.1 8 4 3 3 11 Opponent Hofstra vs. Wichita St. UMass at Miami Wake Forest at Pitt at Duke North Carolina at Louisville Opponent vs. Ohio Columbia-2 Rhode Island-2 at North Carolina-2 G. Washington at NC State</td> <td>5-6 SO F North Wake Wake 5x, las 2x, las at Lou Score 21-3 5-4 (1 4-3 (1 12-16 3-9 10-4 7-3 7-2 21-3 Score 8-4 11-3 13-0 0-6 20-5 7-0</td> <td>Caro Fores Fores St: at st: Wa isvillo GS * 0) * 0) * * * * * * *</td> <td>0.1 lina (tt (3)/ Louis ke Fi a (4)/ IP 3.0 4.1 5.2 5.0 5.2 4.2 6.1 6.0 IP 1.0 1.0 1.0 1.0 1.0 1.0 1.0 1.0</td> <td>1 4/5 16/ 16/ sville pres 12/ H 4 4 1 7 6 6 H 0 1 0 0 0 0 0</td> <td>$\begin{array}{c} \hline 0 \\ \hline 24 \\ \hline 0 \\ 0 \\ 0 \\ 0 \\ \hline 0 \\ 0 \\ 0 \\ 0 \\ \hline 0 \\ 0 \\$</td> <td>0 3)))) (12/ /12/ /12/ /12/ /12/ /12/ 0 3 3 3 2 3 ER 0 0 0 1 0 0 1 0 0 0 1 0 0 0 0 1 0 0 0 0 0 0 0 0 0 0 0 0 0</td> <td>0 (24) (24) (24) 0 0 3 2 3 0 2 2 0 8 8 8 1 0 0 0 1 0 0 1 0</td> <td>0 SO 3 5 8 6 4 6 1 7 111 SO 3 1 0 1 0 0</td> <td>NP 12 NP 18 19 11 13 17 4</td> <td>DEC W 1 L W W DEC</td>	vs. Florida VAN BLANCO • : EER HIGHS 6.1 8 4 3 3 11 Opponent Hofstra vs. Wichita St. UMass at Miami Wake Forest at Pitt at Duke North Carolina at Louisville Opponent vs. Ohio Columbia-2 Rhode Island-2 at North Carolina-2 G. Washington at NC State	5-6 SO F North Wake Wake 5x, las 2x, las at Lou Score 21-3 5-4 (1 4-3 (1 12-16 3-9 10-4 7-3 7-2 21-3 Score 8-4 11-3 13-0 0-6 20-5 7-0	Caro Fores Fores St: at st: Wa isvillo GS * 0) * 0) * * * * * * *	0.1 lina (tt (3)/ Louis ke Fi a (4)/ IP 3.0 4.1 5.2 5.0 5.2 4.2 6.1 6.0 IP 1.0 1.0 1.0 1.0 1.0 1.0 1.0 1.0	1 4/5 16/ 16/ sville pres 12/ H 4 4 1 7 6 6 H 0 1 0 0 0 0 0	$ \begin{array}{c} \hline 0 \\ \hline 24 \\ \hline 0 \\ 0 \\ 0 \\ 0 \\ \hline 0 \\ 0 \\ 0 \\ 0 \\ \hline 0 \\ 0 \\$	0 3)))) (12/ /12/ /12/ /12/ /12/ /12/ 0 3 3 3 2 3 ER 0 0 0 1 0 0 1 0 0 0 1 0 0 0 0 1 0 0 0 0 0 0 0 0 0 0 0 0 0	0 (24) (24) (24) 0 0 3 2 3 0 2 2 0 8 8 8 1 0 0 0 1 0 0 1 0	0 SO 3 5 8 6 4 6 1 7 111 SO 3 1 0 1 0 0	NP 12 NP 18 19 11 13 17 4	DEC W 1 L W W DEC

4/2	at Virginia Tech	7-12		0.2	2	1	1	1	0	23	
4/4	at Liberty	4-1		1.0	2	1	1	0	1	18	
4/8	Miami	6-5		1.0	0	0	0	0	2	12	
4/9	Miami	6-3		0.2	0	0	0	0	1	9	Н
4/16	Pitt	8-5		0.2	1	0	0	0	1	10	Н
4/25	Liberty	7-4		2.0	0	0	0	0	5	28	W
4/30	Duke	3-7		2.1	0	1	0	1	2	36	
5/3	James Madison	9-8		1.1	3	3	0	0	0	31	
5/14	Louisville	8-3		0.1	1	2	2	1	0	16	
5/18	at Georgia Tech	12-5		2.0	1	0	0	0	3	22	
5/25	vs. North Carolina			0.1	1	1	1	0	0	7	
6/4	East Carolina	8-3		1.0		1	1	1	0	27	Н
6/9	Duke	4-5		0.1	0	0	0	0	0	1	Н
6/16	at Florida	5-6		0.1	0	1	1	1	0	6	
19 0	WEN COADY · G	:R • I	HP								
	ER HIGHS										
IP	7.0*	3x, las	st: Yal	e (4,	/22	/23)				
Н	7	Penn S	State	(3/5	5/24	4)					
R	5*	2x, las									
ER	5*	2x, las	st: at	Sout	h Ca	aroli	na (2	2/24	/23)	
BB	6*	2x, las	st: Pri	ncet	on (4/8	/23)				
Κ	11*	2x, las	st: at	Dart	mοι	ıth (4/2/	(23)			
*at Pe	nn										
2024											
Date	Opponent	Score	GS	IP	H	R	ER	BB	SO	NP I	DEC
2/17	Hofstra	21-3		1.0	0	0	0	1	1	21	
2/21	ODU	8-0		1.0	0	0	0	0	2	14	
2/25	vs. Auburn	6-4	*	3.2	4	2	1	2	2	68	
3/2	UMass	5-10		1.0	1	1	1	0	0	11	
3/5	Penn State	6-3	*	4.2	7	3	3	0	5	68	
3/17	Wake Forest	11-10	(10)	0.2	0	0	0	0	1	8	
3/30	at Duke	4-7		0.1	0	0	0	1	0	10	
4/3	ODU	4-0		2.0	0	0	0	0	6	26	W
4/5	North Carolina	7-2		2.2	1	0	0	0	3	24	S
4/9	VCU	8-4		0.1	1	0	0	2	0	16	
4/14	at Louisville	16-7	*	3.0	5	3	3	3	4	62	
2023 ((at Penn)										
Date	Opponent	Score	GS	IP	H	R	ER	BB	SO	NP I	DEC
2/24	at South Carolina	4-7		4.1	6	5	5	4	5	84	L
3/3	at Lamar	6-1		7.0	1	1	0	1	4		W
3/10	at Tulane	8-5		4.0	3	1	1	2	7	103	
3/17	Massachusetts	0-1		7.0		1	1	2	11		L
3/24	Harvard	2-3		7.0		0	0	2	7		
4/2	at Dartmouth	10-6		5.2	1	0	0	6	11	110	W
4/8	Princeton	10-5		5.0		3	3	6	7		W
4/14	at Brown	6-4		5.1		0	0	4	4	102	W
4/22	Yale	0-4		7.0		3	3	3	6	106	L
4/28	at Cornell	5-4 0 2		5.1		4	4 2	5 2	6	109	W
5/13 5/19	Columbia vs. Columbia	8-3 10-6		4.0 0.2		3 0	3 0	3 0	6 1	79 8	
5/19 6/4	vs. Columbia vs. Southern Miss			0.2 4.0		0 1	0 1	0 2	1 3	8 72	
J) T	-3. 000thom W135	~ 11		-r.U	J	Ŧ	1	4	5	12	
	(at Penn)										
Date	Opponent	Score	GS	IP		R	ER			NP I	
2/25	at Texas A&M	2-1		4.2		0	0	1	8	70	W
3/4	at Wofford	2-4		1.0		0	0	0	1	15	
3/6	at Wofford	4-5		4.0	2	0	0	1	6	64	
3/13	at Winthrop	2-1		6.0	1	0	0	2	6		W
3/19	Wagner	5-3		6.0	3	3	3	2	10	93	
3/27	at Columbia	13-7		5.0		5	5	3	6		W
4/2	Dartmouth	9-4		4.0		3	2	2	6	82	SV
4/10		6-2		3.0		1	1	1	6	52	SV
'	Cornelli	15-6		5.0		1	1	2	9	80	W
4/24		4-2		4.0		1	1	2	9	68	W
										00	W
'										01	
'											L
'											W
5/22	columbia	1-9		2.0	2	1	U	2	2	49	
4/30 5/8	at Yale at Harvard at Princeton	4-0 3-4 7-3 1-9		5.0 1.0 4.0 2.0	1 3 4	0 3 2 1	0 2 2 0	1 0 3 2	3 1 4 2	21 64 49	

2021	(at Penn)										
Date	Opponent	Score	GS	IP	H	R	ER	BB	SO	NP	DEC
2/27	Villanova	2-3		3.0	2	1	1	2	3	61	
4/3	La Salle	5-4		3.0	1	4	3	3	5	58	S
4/14	at La Salle	4-6		4.1	4	2	2	2	4	88	
'	La Salle	8-7		3.0			0	1	4	45	
5/1		16-3		3.0	1	0	0	1	7	54	SI
2021	(at Penn)										
Date	Opponent	Score	GS	IP	H	R	ER	BB	SO	NP	DE
3/1	at Kennesaw State	5-6		2.0	1	0	0	1	2		
3/10	at Florida Atlantic	: 0-5		4.0	0	0	0	3	4	68	
	ATTHEW BUCH	IANAN	I · JI	₹. • L	HP						
IP	EER HIGHS 5.2	Georg	ia Te	ch (/	/2/	' ? ?\					
H	7	Georg									
R	5	2x, las))			
ER	5	2x, las			<u>,</u>	<u> </u>		,			
BB	4	at Wal			· ·	· ·		-/			
K	9	at Wal			• •	,					
2024											
Date	Opponent	Score	GS	IP	H	R	ER	BB		NP	DE
2/28		16-4		0.2		0	0	0	0	12	
3/2	UMass	5-10		0.2		2	0	0	0	16	
3/6	G. Washington	26-12		1.0		3	3	2	2		
3/19	•	15-6		2.0		0	0	0	2	23	
3/28		4-9	*	2.0		1	1	3	2	54	
4/9 4/16	VCU vs. ODU	8-4 4-7	۴	1.0 3.0		1 1	1 1	0 0	0 3	16 50	
2023											
Date	Opponent	Score	GS	IP	H	R	ER	BB	SO	NP	DEC
2/21		26-2		1.0	2	2	2	0	0	18	
3/14	G. Washington	20-5		1.0	1	0	0	0	1	11	
3/25	Florida State	12-4		1.0	1	1	1	0	1	17	
4/12	Mount St. Mary's	16-4		1.0	0	0	0	0	2	18	
4/18	at VCU	19-6		0.1	4	3	3	0	0	9	
2022											
Date	Opponent	Score	GS	IP	H	R	ER		S0		DE
2/26	Cornell	17-2		1.0		0	0	0	2	9	
3/5		10-4				0		1	2	27	
3/15	Rider	14-4	*	3.2		0	0	1	6	70	V
3/22		15-3	*	4.0		0	0	1	4	60	V
3/27	at Wake Forest	1-8		1.1		0	0	0	3	28	
3/29		8-2 19.0		0.2		0	0	0	1	10	
4/3 4/6	Georgia Tech Liberty	18-9 7-2		1.0 2.0		0 1	0 1	0 0	0 5	14 30	
4/6 4/10		7-2 5-15		2.0 1.1		1	1	0 1	5 2	30 29	
4/10	odu	2-15 2-9		0.2		4	0	0	2	29 53	
4/12		2-9 6-4	*	3.0		4	4	1	2	71	
4/20	George Mason	0-4 17-7	*	3.0 2.1		4	4	0	0	44	
4/21 5/4	VCU	12-6		1.0		0	0	0	1	44 9	
5/11		8-3		2.0		1	1	0	5	3 29	
5/13	-	11-6		1.0		0	0	0	0	11	V
5/21		3-11		1.0		0	0	0	0	8	'
5/25		3-13		0.2		2	2	2	1	28	
<u>2</u> 7 J(DE SAVINO · GR	<u>≀. •</u> RH	P			_			_	_	_
	ER HIGHS 7.1*	at UN		5/27	/21)					
<u>"</u> Н	11*	at Nor					3/5/	(21)			
R	6*	3x, las									
ER	6*	2x, las			_						
	0* 3*					. ,			/ 2 2 2		
BB	3* 13*	2x, las at UN					2011	(4/1	/ 22)		
Κ	on		`	. '	,						
K *at El											
*at El 2024											
*at El 2024 Date	Opponent	Score		IP		R	ER		SO		DEC
*at El 2024 Date 4/2	Opponent ODU vs. ODU	Score 4-0 4-8	GS * *	IP 1.0 1.0	1	R 0 3	ER 0	BB 0 0	SO 2 0	NP 22 29	DEC

	(at Elon)			_						LAKE BARKER	· JR. · LHP									EVIN JAXEL · S	0. · RHP							
	Opponent							DEC		ER HIGHS		(DI) : : :	10							ER HIGHS	.							
	Kentucky	1-5	2.1 1						IP	3.2*	at Indiana	. , . ,		,					IP	5.0	2x, last: at							
	Akron	5-12	2.1 5						H	5	at Louisvill								H	7	North Card	. ,	,	,				
3/1	at UNC Greensbord		3.1 3						R	4	3x, last: at								R	6	North Card		<u> </u>	<u> </u>				
3/8	East Carolina	1-5	2.0 0						ER	4	2x, last: at		,		, ,				ER	6	North Card			3)				
'	Northeastern	4-3	4.0 2					W	BB	3	2x, last: at								BB	3	vs. Auburn	<u>, , ,</u>						
'	at Monmouth	12-5	1.1 4		2 1			SV	K	5	2x, last: No	orth Car	olina	a (4/	4/23	3)			K	6	Georgetow	n (3/22	2/23)				
'		0-20	1.2 1		1 1				*at Se	eton Hill									2024									
'	Delaware	8-3	1.0 0				18	14/	2024										2024	Annonant	C	IP H	р	ED	DD	60		
	USC Upstate	14-1	2.0 0		0 (W	2024	0	6 66					~~	ND	D.F.0		Opponent Hofstra	Score GS 10-8	2.2 3			2	30		DEC
4/1	at Towson	17-5 5-2	3.1 2					W		Opponent Liefotro	Score GS	IP H							2/10		8-0	1.2 1			2	2	33	W
4/4 4/9	Wake Forest UNCW	5-3 6-7	1.0 0 1.1 2						1 '	Hofstra Hofstra	10-8 11-9	0.2 2 1.1 1			0	1	18 28	W H	1 '	vs. Auburn	6-4	2.2 1			2	2	66	W
'	at High Point	7-3	1.0 0		0 (1 '	vs. Wichita St.	5-4 (10)	0.2 0		0	0		10	Н	3/1	UMass	4-3 (10)	0.1 2			1	0		
'	at William & Mary		4.1 2						1 '	vs. wichita st. vs. lowa	12-9	1.0 0		0	1		10	S	3/9	at Miami	12-16	0.1 3			1	1		
	Gardner-Webb	2-12			0 0				3/3	UMass	12-5	0.1 3			2	1		5	1 '	at Miami	14-11	0.1 2			1	1	18	
'	Stony Brook	5-8			4 (L	3/5	Penn State	6-3	1.0 0			1	2	20	Н	1 '	Wake Forest	3-9	1.1 3			1	0	30	
'	at Charleston	5-3			0 (3/8	at Miami	5-6	1.0 0		1	1	0	20	1	1 '	Wake Forest	11-10 (10					1	14	W
'	at Charleston	10-9	3.2 3					57		at Miami	14-11	1.0 2			1		26	L		at Pitt	8-2 *	5.0 2			1	3	64	W
4/30 5/6	at Navy	3-1	2.0 2		0 (W	1	Wake Forest	14-11	0.2 1			0	1				at Duke	4-7 *	5.0 3		2	2	4	77	
	North Carolina A&1		6.1 5		3 1			W	· ·	Wake Forest	11-10(10)				0	1	21		4/6	North Carolina	7-12 *	2.0 7		6	2	1	68	
'	at Hofstra	7-5	1.0 2					vv	1 '	Georgetown	11-10(10)	1.2 1		0		1			· ·	at Louisville	10-14 *	3.1 6				4	70	L
'	at Charleston	10-5	4.0 3					SV	1 '	at Pitt	8-2	2.0 1		0	1	1	23 64	Н	1/ 10	de Eoulornio	10 11	0.1 0	0	Ŭ	-		10	-
5/20	at chanceton	10.5	4.0 5	2	2	L J	10	51	4/2	ODU	4-0	1.1 0		0	1	2	25		2023									
2022	(at Elon)								4/4		4-0 14-11	3.1 3		0	0		35		Date	Opponent	Score GS	IP H	R	ER	BB	SO	NP	DEC
	Opponent	Score GS	IP H	P	FD I	R C	O NP	DEC	4/4	North Carolina	7-12	0.0 0		2	2		11		2/21	Longwood	26-2	1.0 1	0	0	0	1	19	
	Fairfield	3-5 *	5.0 5					L	4/9	VCU	8-4	1.0 1		0	0		12		3/4	Rhode Island-2	13-0	1.0 0	0	0	0	2	14	
	Longwood	3-3 4-3 *	6.0 G				0 90	L	1 '	at Louisville	10-14	1.1 5			3	1			3/7	William & Mary	7-3	1.0 1	0	0	0	2	20	
3/5	Toledo	13-2 *	5.0 5					W	1		10 14	2.0 4					50		3/14	G. Washington	20-5	1.0 0	0	0	0	1	8	
	UNC Greensboro		6.0 10						4/1/	George Mason	11-5	2.0 4	2	2	0	T	50		3/17	NC State	7-0	0.2 1	0	0	0	0	14	Н
3/18		7-3 *		3				,	2023	(at Seton Hill)									3/22	Georgetown	6-4	2.2 0	0	0	0	6	39	W
'	Hofstra	2-6 *	5.0 10					L		Opponent	Score GS	IP H	R	ER	BB	SO	NP	DEC	3/25	Florida State	12-4	1.0 1	1	1	1	1	19	W
4/1	at James Madison		3.0 5					L		Walsh	6-0	2.1 1			0		36		3/28	ODU	8-1	2.0 2	0	0	0	3	33	
4/8	at Northeastern				0 (L	3/6	at Tampa	5-12	0.2 3		1	0	1	9		4/2	at Virginia Tech	7-12	3.0 2	0	0	0	3	41	
'	East Carolina	1-7	1.0 0				17	-	1 '	vs Sioux Falls	12-0	2.0 0		0	1	4			4/4	at Liberty	4-1	1.0 0	0	0	0	2	13	
	UNC Asheville	6-3	4.1 3					W	· ·	LeMoyne	3-2	3.0 2			2	3	55	W	4/8	Miami	6-5	0.0 3	1	1	1	0	18	
'	Charleston	2-11 *	4.1 7		6 (1 '	at Shippenburg		1.0 0		0		1			4/9	Miami	6-3	1.0 0	0	0	0	1	8	Н
'	at UNCW	7-16	0.2 1				19	-	1 '	California (PA)		1.0 0		0	1		16	W	4/14	Pitt	5-7	1.1 3	1	1	0	1	26	
5/8	at Delaware	4-0	1.0 0				9		1 '	at California (PA		1.0 1			0		14		4/16	Pitt	4-6	0.2 2	2	2	0	1	16	
'	Towson	5-4 *	4.0 5				57		4/2	Pitt Johnstown		1.0 1		0	1	0	24	W	4/23	at Notre Dame-1	.2-10	1.2 1	1	1	0	2	21	
'		3-4	2.0 1		0 (4/8	at Indiania (PA)		3.2 2		0	1	5	53	W	4/25	Liberty	7-4	0.1 1	0	0	0	0	11	
'	at UNCW	13-3	4.0 1					SV	1 '	Clarion	11-0	1.0 0					10			Duke	10-2	0.1 0	0	0	1	0	7	Н
-/ = -				-	-				1 '		3-0	1.0 0			0	3	26	SV	4/30	Duke	3-7	0.0 2	1	1	1	0	16	
2021	(at Elon)									at Slippery Rock		1.0 1			0		11		5/2	VCU	11-6	1.0 1	1	1	0	1	16	Н
	Opponent	Score GS	IP H	R	ER E	3B S	O NP	DEC	1 '	at Gannon	1-0	1.0 1						SV	5/10	Radford	8-0	1.0 0	0	0	0	1	10	
2/27		3-4	1.1 3							Mercyhurst	4-2	2.0 0					20	SV	5/13	Louisville	8-3	0.2 2	1	1	0	1	12	
'	UNCG	3-7	5.0 3							vs. West Chester		1.0 1							5/18	at Georgia Tech	12-5	1.1 0	0	0	1	1	18	
,	at North Carolina A&T		5.0 11				84		1 '		6-8	1.0 2						L	5/20	at Georgia Tech	8-7	0.1 3	1	1	0	0	10	
	East Carolina	0-15	5.2 4							at Mercyhurst	4-0	1.0 0																
4/2	at UNCW	4-6 *	6.0 6					L	5/27	Millersville	6-11	2.1 3	2	2	1	4	54											
	William & Mary	7-6 *	3.1 4	6	1 () 7	61																					
4/17	at William & Mary	/ 4-6 *	6.1 6	4	2 () 9	101	L	2022	(at Seton Hill)																		
4/25	UNCW	7-6 *	6.0 4						Date	Opponent	Score GS	IP H	R	ER	BB	SO	NP	DEC										
5/2	Charleston	3-6 *	5.1 3	3	1 () 1	71	L	2/20	at Limestone	2-3	1.1 0	0	0	0	1												
5/14	Georgia Southern	6-4 *	3.0 2	1	1 2	2 3	52		3/7	at Tampa	2-9	1.2 1	1	1	2	2	33											
5/21	at Charleston	6-7 *	5.1 4	0	0 1	L 5	80		3/10	vs. Minnesota State	4-5	2.1 0	1	0	3	3		L										
5/27	at UNCW	0-2 *	7.1 5	2	1 2	2 8	103	3 L	3/19	LeMoyne	8-2	1.0 0	0	0	1	1	21											
									3/29	Lock Haven	7-6	1.0 1	1	1	1	2	20											
									4/3	at Indiana (PA)	5-8	2.1 2	1	1	0	4												
									4/10	at Clarion	7-2	2.1 1	1	1	2	3												
									4/15	at Slippery Rock		1.0 2	1	1	0	2	21											
									4/23	Gannon	5-2	2.1 1	1	1	1	1	33											
										Mercyhurst	3-2	3.0 0	0	0	2	4												
										California (PA)		1.1 1																
									1 '	at West Chester		2.2 3																
									5/21	at West Chester	6-9	1.0 3	1	1	1	1	25	L										
																			I									

CARE	NGELO TONAS · Eer highs	GR. · LHP)							4/12	at Creighton at UMBC	2-14 10-2	0.0 4 1.0 0	0	0	0 0	1	15 11			JLLEN MCKAY Er highs	• SO. • RH	P						
IP		St. John's (., ,	1)						· ·	at Butler	8-4	2.1 6				4		SV	IP	6.0	VMI (2/2		<i>'</i>					
Н	12*	at VCU (2/2								· ·	at Virginia	4-6	0.2 1			0		13		Н	5	at Duke (3							
R	10*	at VCU (2/2								4/22		1-4	1.2 2			1	1	30	L	R	7	Wake Fores	. /						
ER BB	7* 3	at VCU (2/2	, ,	Tool	- (A)	/1 /0	2)			· ·	Xavier Seton Hall	7-8 2-11	0.1 1 1.0 0			0 0	0 1	9 8	L	ER	7 5	Wake Fores	. ,		24)				
	3 11*	5x, last: at at Davidso	-			1/2	3)				at Maryland	1-19	2.1 3			3				BB K	10	at Duke (3) at Pitt (3/2			—				
	eorgetown	at Davidso	II (<i>2</i> / <i>2</i> 2)	/20)					5/13	at St. John's	11-5	3.0 2	1	1	1	8		SV		10	at 1 itt (0/ 2	-2/2-	Ŧ)					
2024										· ·	at St. John's UConn	9-10 13-2	1.0 1 3.0 1			1 0	0 1	12 34	SV	2024 Date	Opponent	Score GS	IP	н	R	ER	BB	S0	NP DI
Date	Opponent	Score GS	IP H	R	ER	BB	SO	NP	DEC	5/21	UConn	6-5	1.0 1	0	0	1	0	18		'	Hofstra	21-3	1.0		0 (1	1	15
2/16	Hofstra	10-8	1.0 1	0	0	0	1	16		5/26	vs. Connecticut	0-4	1.0 1	0	0	1	0	15		2/21		8-0 *	4.1						80
'	Hofstra	11-9	1.0 1			0		14		5/28	vs. Xavier	8-16	1.0 4	2	2	1	2	30		2/28		16-4 *		3					90
'		6-4	1.2 1			0	2	24												· '	at Miami	5-6 *	5.2						91
3/1	UMass	4-3 (10) 10-6	2.0 1		0	0	2 0	28 8			(at Georgetown) Opponent	Score GS	IP H	D	ED	DD	50	NP D	EC	· ·	Wake Forest at Pitt	16-10 * 18-2 *		4 3 2				0	60 108
3/3 3/5	UMass Penn State	10-6 6-3	1.0 2 1.0 1	1	0 0	0 0	2	o 16	Н		at Connecticut		3.0 5			1	2	65	L	'	at Duke	4-9 *	3.1						94
3/8	at Miami	0-3 5-6	0.2 1		0	0	2	10		'	St. John's	5-1 *	7.0 1			3		92	Ŵ	4/4	North Carolina	14-11 *	1.0						39
	at Miami	14-11	0.2 0			2		14			Creighton	0-6 *	4.0 1			1	3	69	L	4/13	at Louisville	10-14		3 2			0	1 3	23
	William & Mary	6-2	1.0 0	0	0	0	1	9		4/30	at Seton Hall	7-8 *	4.0 4	4	4	1	1		L	4/16	vs. ODU	4-7	1.0	1 2	2 :	2	1	0	28
3/15	Wake Forest	16-10	1.1 4	2	2	0	3	38		5/7	vs. Villanova	4-6 *	3.2 3	2	2	1	4	73											
	at Pitt	10-4	3.0 1		0	0	1	38	S	· ·	at Xavier	0-2	2.0 1			0	3	29		2023 Date	Opponent	Score GS	IP	н	D ·	FD	RR	su .	NP DI
	at Pitt at Duke	8-2 4-7	0.2 0 0.1 4	0	0	0	0 0	2 20		'	at Xavier	0-10	2.2 7			0		50			Longwood	26-2	1.0					2	
3/30 4/4	North Carolina	14-11	0.1 4	0	2	0	1	3		· ·	Butler Butler	5-4 3-11	5.0 3 1.1 0					57 22		3/4	Rhode Island-2		1.0						15
4/6		7-12			0	1	3	58		5/22	Dutiei	3-11	1.1 0	0	0	3	Z	32		3/14	G. Washington	20-5	0.2	2 4			3	1	32
4/9	VCU	8-4	0.1 0	0	0	0	1	5	Н	2020	(at Georgetown)									3/26	Florida State	15-4	2.0	2	1	1	0	2	28
	at Louisville	16-7			0	0	1				Opponent	Score GS	IP H	R	ER	BB	SO	NP D	EC	· ·	at Virginia Tech		1.0						14
4/17	George Mason	11-5	2.0 4	2	2	0	1	28	W	2/22	at Davidson	4-5 *	5.0 2	1	1	2	11			4/4	at Liberty	4-1 *	3.0						51
2023										· ·	at VCU	6-20 *	4.0 1				5		L		Mount St. Mary's			3 4			-		43
	Opponent	Score GS	IP H	R	FR	BB	SO	NP	DFC		vs. Iowa	2-22 *	1.0 3						L		at VCU Towson	19-6 13-4 *	2.0	2 (38 45
	Longwood	26-2	1.0 0		0	0		11		3/11	vs. Army	4-6 *	6.0 8	4	4	3	2	99	L		vs. Army	15-4		1 1				4	
	Columbia-2	11-3	1.0 1	1	0	0	3	22		22 5										0/2	vo.numy	10 1	2.0	1 .		0	0	-	10
2/28	VMI	3-0	0.1 0	0	0	0	0	4	Н		REDDY BERUV ER HIGHS	IDE2 JK	FK. ' L	nr						36 BI	RYSON MOORI	E · FR. · RH	IP						
3/5		12-6	1.0 4			0	2	21	W	IP	2.0	2x, last: vs		4/16	(24)						ER HIGHS								
	at North Carolina		2.0 0		0	0	2	21	W	H	3	Georgetow	,	, ,						IP	3.0	Hofstra (2/	/18/2	24)					
	at NC State at NC State	2-1 7-0	0.2 1 0.1 1	0	0	0 0	1 0	18 2	Н	R	4	Richmond								Н	3	2x, last: vs.	. Wich	iita S	tate	e (2/	/23/	24)	
	High Point	8-3				0		2 17		ER	2	Richmond	(3/26/	24)						R									
	Georgetown	6-4	0.1 2		0	0	1			BB	2	2x, last: Ri				4)				ER			10/0	4)					
	Florida State	3-2	0.2 0			0	0	6		K	5	Georgetow	/n (3/19	9/24)						BB K	2 3	Hofsra (2/ 2x, last: vs.			tate	()	1221	24)	
1/1	at Virginia tech	10-12	1.1 2	2	2	3	0	36		2024										N	5	21, 1031. 13.	. WICH		late	5 (2/	23/	24)	
4/1	at Liberty	4-1	1.0 1								Opponent	Score GS	IP H	R	ER	BB	S0	NP D	EC	2024									
4/4				0	Ω	Ω	1	12	14/															н і	R			SO	
4/4 4/8	Miami	6-5	1.0 0						W	3/6	at G. Washington	n 26-12	0.2 1	0	0	0	T				Opponent	Score GS							
4/4 4/8 4/12	Miami Mount St. Mary's	16-4	0.2 1	0	0	0	0	23	vv		at G. Washington William & Mary							 45		2/18	Hofstra	11-9	3.0	3 (
4/4 4/8 4/12 4/14	Miami Mount St. Mary's Pitt	516-4 5-7	0.2 1 0.1 0	0 0	0 0	0 0	0 0	23 2	vv	3/12 3/16	William & Mary Wake Forest	6-2 * 3-9	0.2 1 1.1 2 0.1 0	2 0	2 0	2 0	3 0	45 3		2/18 2/23	Hofstra vs. Wichita St.	11-9 5-4 (10)	3.0 2.2	3 (3 (0 (0	0	3	37
4/4 4/8 4/12 4/14 4/21	Miami Mount St. Mary's Pitt at Notre Dame	516-4 5-7 7-10	0.2 1 0.1 0 1.0 1	0 0 1	0 0 1	0 0 0	0 0 2	23 2 17	vv	3/12 3/16 3/19	William & Mary Wake Forest Georgetown	6-2 * 3-9 15-6 *	0.2 1 1.1 2 0.1 0 2.0 3	2 0 2	2 0 2	2 0 1	3 0 5	45 3 46		2/18 2/23	Hofstra	11-9 5-4 (10)	3.0	3 (3 (0 (0	0	3	37
4/4 4/8 4/12 4/14 4/21 4/26	Miami Mount St. Mary's Pitt at Notre Dame Towson	5-7 5-7 7-10 13-4	0.2 1 0.1 0 1.0 1 1.2 2	0 0 1 0	0 0 1 0	0 0 0 1	0 0 2 1	23 2 17 31	vv	3/12 3/16 3/19 3/26	William & Mary Wake Forest Georgetown Richmond	6-2 * 3-9 15-6 * 15-5 *	0.2 1 1.1 2 0.1 0 2.0 3 1.0 2	2 0 2 4	2 0 2 4	2 0 1 2	3 0 5 0	45 3 46 25		2/18 2/23	Hofstra vs. Wichita St.	11-9 5-4 (10)	3.0 2.2	3 (3 (0 (0	0	3	37
4/4 4/8 4/12 4/14 4/21 4/26 5/2	Miami Mount St. Mary's Pitt at Notre Dame Towson	516-4 5-7 7-10	0.2 1 0.1 0 1.0 1	0 0 1 0 0	0 0 1 0 0	0 0 0 1 0	0 0 2 1 4	23 2 17 31 27	vv	3/12 3/16 3/19 3/26 4/13	William & Mary Wake Forest Georgetown Richmond at Louisville	6-2 * 3-9 15-6 * 15-5 * 10-14	0.2 1 1.1 2 0.1 0 2.0 3 1.0 2 1.0 0	2 0 2 4 0	2 0 2 4 0	2 0 1 2 0	3 0 5 0 1	45 3 46 25 15		2/18 2/23	Hofstra vs. Wichita St.	11-9 5-4 (10)	3.0 2.2	3 (3 (0 (0	0	3	37
4/4 4/8 4/12 4/14 4/21 4/26 5/2 5/10	Miami Mount St. Mary's Pitt at Notre Dame Towson VCU	16-4 5-7 7-10 13-4 11-6 8-0	0.2 1 0.1 0 1.0 1 1.2 2 2.0 0	0 0 1 0 0 0	0 0 1 0 0	0 0 1 0 0	0 2 1 4 1	23 2 17 31 27 15		3/12 3/16 3/19 3/26 4/13	William & Mary Wake Forest Georgetown Richmond	6-2 * 3-9 15-6 * 15-5 *	0.2 1 1.1 2 0.1 0 2.0 3 1.0 2	2 0 2 4 0	2 0 2 4 0	2 0 1 2 0	3 0 5 0 1	45 3 46 25 15		2/18 2/23	Hofstra vs. Wichita St.	11-9 5-4 (10)	3.0 2.2	3 (3 (0 (0	0	3	37
4/4 4/8 4/12 4/14 4/21 4/26 5/2 5/10 5/19	Miami Mount St. Mary's Pitt at Notre Dame Towson VCU Radford at Georgia Tech	16-4 5-7 7-10 13-4 11-6 8-0	0.2 1 0.1 0 1.0 1 1.2 2 2.0 0 1.0 1	0 0 1 0 0 0 0	0 0 1 0 0 0 0	0 0 1 0 0 0	0 2 1 4 1 0	23 2 17 31 27 15 15		3/12 3/16 3/19 3/26 4/13	William & Mary Wake Forest Georgetown Richmond at Louisville	6-2 * 3-9 15-6 * 15-5 * 10-14	0.2 1 1.1 2 0.1 0 2.0 3 1.0 2 1.0 0	2 0 2 4 0	2 0 2 4 0	2 0 1 2 0	3 0 5 0 1	45 3 46 25 15		2/18 2/23	Hofstra vs. Wichita St.	11-9 5-4 (10)	3.0 2.2	3 (3 (0 (0	0	3	37
4/4 4/8 4/12 4/14 4/21 4/26 5/2 5/10 5/19 6/4	Miami Mount St. Mary's Pitt at Notre Dame Towson VCU Radford at Georgia Tech	16-4 5-7 7-10 13-4 11-6 8-0 10-6	0.2 1 0.1 0 1.0 1 1.2 2 2.0 0 1.0 1 1.0 0	0 0 1 0 0 0 0	0 0 1 0 0 0 0	0 0 1 0 0 0	0 2 1 4 1 0	23 2 17 31 27 15 15		3/12 3/16 3/19 3/26 4/13	William & Mary Wake Forest Georgetown Richmond at Louisville	6-2 * 3-9 15-6 * 15-5 * 10-14	0.2 1 1.1 2 0.1 0 2.0 3 1.0 2 1.0 0	2 0 2 4 0	2 0 2 4 0	2 0 1 2 0	3 0 5 0 1	45 3 46 25 15		2/18 2/23	Hofstra vs. Wichita St.	11-9 5-4 (10)	3.0 2.2	3 (3 (0 (0	0	3	37
4/4 4/8 4/12 4/14 4/21 4/26 5/2 5/10 5/19 6/4 2022 (Date	Miami Mount St. Mary's Pitt at Notre Dame Towson VCU Radford at Georgia Tech East Carolina (at Georgetown) Opponent	16-4 5-7 7-10 13-4 11-6 8-0 10-6 8-3 Score GS	0.2 1 0.1 0 1.0 1 1.2 2 2.0 0 1.0 1 1.0 0 0.2 1	0 0 1 0 0 0 0 0 0 8	0 0 1 0 0 0 0 0 0	0 0 1 0 0 0 0 0	0 0 2 1 4 1 0 0	23 2 17 31 27 15 15 11	W	3/12 3/16 3/19 3/26 4/13	William & Mary Wake Forest Georgetown Richmond at Louisville	6-2 * 3-9 15-6 * 15-5 * 10-14	0.2 1 1.1 2 0.1 0 2.0 3 1.0 2 1.0 0	2 0 2 4 0	2 0 2 4 0	2 0 1 2 0	3 0 5 0 1	45 3 46 25 15		2/18 2/23	Hofstra vs. Wichita St.	11-9 5-4 (10)	3.0 2.2	3 (3 (0 (0	0	3	37
4/4 4/8 4/12 4/14 4/21 4/26 5/2 5/10 5/19 6/4 2022 (Date 2/18	Miami Mount St. Mary's Pitt at Notre Dame Towson VCU Radford at Georgia Tech East Carolina (at Georgetown) Opponent vs. Rider	16-4 5-7 7-10 13-4 11-6 8-0 10-6 8-3 Score GS 4-6	0.2 1 0.1 0 1.0 1 1.2 2 2.0 0 1.0 1 1.0 1 1.0 0 0.2 1 IP H 2.0 0	0 0 1 0 0 0 0 0 0 8 0	0 0 1 0 0 0 0 0 0 8	0 0 1 0 0 0 0 0	0 0 2 1 4 1 0 0 0 SO 2	23 2 17 31 27 15 15 11 NP 29	W	3/12 3/16 3/19 3/26 4/13	William & Mary Wake Forest Georgetown Richmond at Louisville	6-2 * 3-9 15-6 * 15-5 * 10-14	0.2 1 1.1 2 0.1 0 2.0 3 1.0 2 1.0 0	2 0 2 4 0	2 0 2 4 0	2 0 1 2 0	3 0 5 0 1	45 3 46 25 15		2/18 2/23	Hofstra vs. Wichita St.	11-9 5-4 (10)	3.0 2.2	3 (3 (0 (0	0	3	37
4/4 4/8 4/12 4/14 4/21 4/26 5/2 5/10 5/19 6/4 2022 (Date 2/18 2/20	Miami Mount St. Mary's Pitt at Notre Dame Towson VCU Radford at Georgia Tech East Carolina (at Georgetown) Opponent vs. Rider vs. Lafayette	16-4 5-7 7-10 13-4 11-6 8-0 10-6 8-3 Score GS 4-6 15-8	0.2 1 0.1 0 1.0 1 1.2 2 2.0 0 1.0 1 1.0 0 0.2 1 IP H 2.0 0 2.0 1	0 0 1 0 0 0 0 0 0 R 0 0	0 0 1 0 0 0 0 0 0 0 8 R 0 0	0 0 1 0 0 0 0 0 0	0 0 2 1 4 1 0 0 SO 2 1	23 2 17 31 27 15 15 11 NP 29 14	W	3/12 3/16 3/19 3/26 4/13	William & Mary Wake Forest Georgetown Richmond at Louisville	6-2 * 3-9 15-6 * 15-5 * 10-14	0.2 1 1.1 2 0.1 0 2.0 3 1.0 2 1.0 0	2 0 2 4 0	2 0 2 4 0	2 0 1 2 0	3 0 5 0 1	45 3 46 25 15		2/18 2/23	Hofstra vs. Wichita St.	11-9 5-4 (10)	3.0 2.2	3 (3 (0 (0	0	3	37
4/4 4/8 4/12 4/14 4/21 4/26 5/2 5/10 5/19 6/4 2022 (Date 2/18 2/20 2/25	Miami Mount St. Mary's Pitt at Notre Dame Towson VCU Radford at Georgia Tech East Carolina (at Georgetown) Opponent vs. Rider vs. Lafayette at Norfolk State	16-4 5-7 7-10 13-4 11-6 8-0 10-6 8-3 Score GS 4-6 15-8 1-2	0.2 1 0.1 0 1.0 1 1.2 2 2.0 0 1.0 1 1.0 0 0.2 1 IP H 2.0 0 2.0 1 0.1 0	0 0 1 0 0 0 0 0 0 R 0 0 0	0 0 1 0 0 0 0 0 0 0 0 0 0	0 0 1 0 0 0 0 0 0 0 0 0 0 0 0	0 0 2 1 4 1 0 0 SO 2 1 1 1	23 2 17 31 27 15 15 11 NP 29 14	W DEC	3/12 3/16 3/19 3/26 4/13	William & Mary Wake Forest Georgetown Richmond at Louisville	6-2 * 3-9 15-6 * 15-5 * 10-14	0.2 1 1.1 2 0.1 0 2.0 3 1.0 2 1.0 0	2 0 2 4 0	2 0 2 4 0	2 0 1 2 0	3 0 5 0 1	45 3 46 25 15		2/18 2/23	Hofstra vs. Wichita St.	11-9 5-4 (10)	3.0 2.2	3 (3 (0 (0	0	3	37
4/4 4/8 4/12 4/14 4/21 4/26 5/2 5/10 5/19 6/4 2022 (Date 2/18 2/20 2/25 2/27	Miami Mount St. Mary's Pitt at Notre Dame Towson VCU Radford at Georgia Tech East Carolina (at Georgetown) Opponent vs. Rider vs. Lafayette at Norfolk State at Norfolk State	16-4 5-7 7-10 13-4 11-6 8-0 10-6 8-3 Score GS 4-6 15-8 1-2 15-7	0.2 1 0.1 0 1.0 1 1.2 2 2.0 0 1.0 1 1.0 0 0.2 1 IP H 2.0 0 2.0 1 0.1 0 1.2 0	0 0 1 0 0 0 0 0 0 0 0 0 0 0	0 0 1 0 0 0 0 0 0 0 0 0 0 0 0	0 0 1 0 0 0 0 0 0 0 0 0 0 0 0 0	0 0 2 1 4 1 0 0 SO 2 1 1 4	23 2 17 31 27 15 15 11 NP 29 14 28	W DEC	3/12 3/16 3/19 3/26 4/13	William & Mary Wake Forest Georgetown Richmond at Louisville	6-2 * 3-9 15-6 * 15-5 * 10-14	0.2 1 1.1 2 0.1 0 2.0 3 1.0 2 1.0 0	2 0 2 4 0	2 0 2 4 0	2 0 1 2 0	3 0 5 0 1	45 3 46 25 15		2/18 2/23	Hofstra vs. Wichita St.	11-9 5-4 (10)	3.0 2.2	3 (3 (0 (0	0	3	37
4/4 4/8 4/12 4/14 4/26 5/2 5/10 5/19 6/4 2022 (2/28 2/27 2/25 2/27 3/1	Miami Mount St. Mary's Pitt at Notre Dame Towson VCU Radford at Georgia Tech East Carolina (at Georgetown) Opponent vs. Rider vs. Lafayette at Norfolk State uMBC	16-4 5-7 7-10 13-4 11-6 8-0 10-6 8-3 Score GS 4-6 15-8 1-2 15-7 9-7	0.2 1 0.1 0 1.0 1 1.2 2 2.0 0 1.0 1 1.0 0 0.2 1 IP H 2.0 0 2.0 1 0.1 0 1.2 0 0.1 2	0 0 1 0 0 0 0 0 0 0 0 0 0 1	0 0 1 0 0 0 0 0 0 0 0 0 0 1	0 0 1 0 0 0 0 0 0 0 0 0 0 0 1	0 0 2 1 4 1 0 0 SO 2 1 1 4 0 0	23 2 17 31 27 15 15 11 NP 29 14 28 	W DEC	3/12 3/16 3/19 3/26 4/13	William & Mary Wake Forest Georgetown Richmond at Louisville	6-2 * 3-9 15-6 * 15-5 * 10-14	0.2 1 1.1 2 0.1 0 2.0 3 1.0 2 1.0 0	2 0 2 4 0	2 0 2 4 0	2 0 1 2 0	3 0 5 0 1	45 3 46 25 15		2/18 2/23	Hofstra vs. Wichita St.	11-9 5-4 (10)	3.0 2.2	3 (3 (0 (0	0	3	37
4/4 4/8 4/12 4/14 4/26 5/2 5/10 5/19 6/4 2022 (2022 (2/18 2/20 2/25 2/27 3/1 3/5	Miami Mount St. Mary's Pitt at Notre Dame Towson VCU Radford at Georgia Tech East Carolina (at Georgetown) Opponent vs. Rider vs. Lafayette at Norfolk State uMBC UMass	16-4 5-7 7-10 13-4 11-6 8-0 10-6 8-3 Score GS 4-6 15-8 1-2 15-7 9-7 11-8	0.2 1 0.1 0 1.0 1 1.2 2 2.0 0 1.0 1 1.0 0 0.2 1 IP H 2.0 0 2.0 1 0.1 0 1.2 0 0.1 2 0.2 1	0 0 1 0 0 0 0 0 0 0 0 0 0 0 1 0	0 0 1 0 0 0 0 0 0 0 0 0 0 0 1 0	0 0 1 0 0 0 0 0 0 0 0 0 0 0 0 0 0 0 0 0	0 0 2 1 4 1 0 0 0 SO 2 1 1 4 0 0	23 2 17 31 27 15 15 11 NP 29 14 28 6	W DEC SV	3/12 3/16 3/19 3/26 4/13	William & Mary Wake Forest Georgetown Richmond at Louisville	6-2 * 3-9 15-6 * 15-5 * 10-14	0.2 1 1.1 2 0.1 0 2.0 3 1.0 2 1.0 0	2 0 2 4 0	2 0 2 4 0	2 0 1 2 0	3 0 5 0 1	45 3 46 25 15		2/18 2/23	Hofstra vs. Wichita St.	11-9 5-4 (10)	3.0 2.2	3 (3 (0 (0	0	3	37
4/4 4/8 4/12 4/14 4/21 5/2 5/10 5/19 6/4 2022 (Date 2/18 2/20 2/25 2/27 3/1 3/5 3/6	Miami Mount St. Mary's Pitt at Notre Dame Towson VCU Radford at Georgia Tech East Carolina (at Georgetown) Opponent vs. Rider vs. Lafayette at Norfolk State uMBC	16-4 5-7 7-10 13-4 11-6 8-0 10-6 8-3 Score GS 4-6 15-8 1-2 15-7 9-7 11-8 8-7	0.2 1 0.1 0 1.0 1 1.2 2 2.0 0 1.0 1 1.0 0 0.2 1 IP H 2.0 0 2.0 1 0.1 0 1.2 0 0.1 2	0 0 0 0 0 0 0 0 0 0 0 0 0 0 0 0	0 0 1 0 0 0 0 0 0 0 0 0 0 1 0 0	0 0 1 0 0 0 0 0 0 0 0 0 0 0 0 0 0 1 0 0 0	0 0 2 1 4 1 0 0 0 SO 2 1 1 4 0 0	23 2 17 31 27 15 15 11 NP 29 14 28 6	W DEC SV	3/12 3/16 3/19 3/26 4/13	William & Mary Wake Forest Georgetown Richmond at Louisville	6-2 * 3-9 15-6 * 15-5 * 10-14	0.2 1 1.1 2 0.1 0 2.0 3 1.0 2 1.0 0	2 0 2 4 0	2 0 2 4 0	2 0 1 2 0	3 0 5 0 1	45 3 46 25 15		2/18 2/23	Hofstra vs. Wichita St.	11-9 5-4 (10)	3.0 2.2	3 (3 (0 (0	0	3	37
4/4 4/8 4/12 4/14 4/21 5/2 5/10 5/19 6/4 2022 (Date 2/18 2/20 2/25 2/27 3/1 3/5 3/6 3/8	Miami Mount St. Mary's Pitt at Notre Dame Towson VCU Radford at Georgia Tech East Carolina (at Georgetown) Opponent vs. Rider vs. Lafayette at Norfolk State UMBC UMass UMass	16-4 5-7 7-10 13-4 11-6 8-0 10-6 8-3 Score GS 4-6 15-8 1-2 15-7 9-7 11-8 8-7	0.2 1 0.1 0 1.0 1 1.2 2 2.0 0 1.0 1 1.0 0 0.2 1 IP H 2.0 0 2.0 1 0.1 0 1.2 0 0.1 2 0.2 1 1.1 0	0 0 1 0 0 0 0 0 0 0 0 0 0 0 0 0 0 0 0 0	0 0 1 0 0 0 0 0 0 0 0 0 0 1 0 0 0 0	0 0 1 0 0 0 0 0 0 0 0 0 0 0 0 0 0 0 0 0	0 0 2 1 4 1 0 0 2 1 1 4 0 0 2 1 1 4 0 0 2 3	23 2 17 31 27 15 15 11 27 15 11 29 14 28 6 15 21	W DEC SV SV	3/12 3/16 3/19 3/26 4/13	William & Mary Wake Forest Georgetown Richmond at Louisville	6-2 * 3-9 15-6 * 15-5 * 10-14	0.2 1 1.1 2 0.1 0 2.0 3 1.0 2 1.0 0	2 0 2 4 0	2 0 2 4 0	2 0 1 2 0	3 0 5 0 1	45 3 46 25 15		2/18 2/23	Hofstra vs. Wichita St.	11-9 5-4 (10)	3.0 2.2	3 (3 (0 (0	0	3	37
4/4 4/8 4/12 4/14 4/26 5/2 5/10 5/19 6/4 2022 (Date 2/18 2/20 2/25 2/27 3/1 3/5 3/6 3/8 3/11 3/13	Miami Mount St. Mary's Pitt at Notre Dame Towson VCU Radford at Georgia Tech East Carolina (at Georgetown) Opponent vs. Rider vs. Lafayette at Norfolk State uMBC UMass UMass at William & Mary at Maryland vs. Cornell	16-4 5-7 7-10 13-4 11-6 8-0 10-6 8-3 Score GS 4-6 15-8 1-2 15-7 9-7 11-8 8-7 5-4 9-10 9-8	0.2 1 0.1 0 1.0 1 1.2 2 2.0 0 1.0 1 1.0 0 0.2 1 IP H 2.0 0 2.0 1 0.1 0 1.2 0 0.1 2 0.2 1 1.1 0 2.0 1	0 0 0 0 0 0 0 0 0 0 0 0 0 0 0 0 0 2	0 0 1 0 0 0 0 0 0 0 0 0 0 0 0 0 0 0 2	0 0 1 0 0 0 0 0 0 0 0 0 0 0 0 0 0 0 0 0	0 0 2 1 4 1 0 0 2 1 1 4 0 0 2 3 1	23 2 17 31 27 15 15 15 15 11 NP 29 14 28 6 15 21 20	W DEC SV W	3/12 3/16 3/19 3/26 4/13	William & Mary Wake Forest Georgetown Richmond at Louisville	6-2 * 3-9 15-6 * 15-5 * 10-14	0.2 1 1.1 2 0.1 0 2.0 3 1.0 2 1.0 0	2 0 2 4 0	2 0 2 4 0	2 0 1 2 0	3 0 5 0 1	45 3 46 25 15		2/18 2/23	Hofstra vs. Wichita St.	11-9 5-4 (10)	3.0 2.2	3 (3 (0 (0	0	3	37
4/4 4/8 4/12 4/14 4/26 5/2 5/10 5/19 6/4 2022 (Date 2/18 2/20 2/25 2/27 3/1 3/5 3/6 3/8 3/11 3/13 3/16	Miami Mount St. Mary's Pitt at Notre Dame Towson VCU Radford at Georgia Tech East Carolina (at Georgetown) Opponent vs. Rider vs. Lafayette at Norfolk State uMBC UMass UMass at William & Mary at Maryland vs. Cornell at George Masor	16-4 5-7 7-10 13-4 11-6 8-0 10-6 8-3 Score GS 4-6 15-8 1-2 15-7 9-7 11-8 8-7 5-4 9-10 9-8 15-4	0.2 1 0.1 0 1.0 1 1.2 2 2.0 0 1.0 1 1.0 0 0.2 1 IP H 2.0 0 2.0 1 0.1 0 1.2 0 0.1 2 0.2 1 1.1 0 2.0 1 1.1 0 2.0 1 1.1 0 2.0 1 1.1 0 2.0 1 1.2 0 0.2 1 0.1 0 1.0 1 1.0 0 0.2 1 1.0 1 1.0 0 1.0 1 1.0 0 0.2 1 1.0 1 1.0 0 0.2 1 1.0 1 1.0 0 0.2 1 1.0 0 1.0 1 1.0 0 0.2 1 1.0 0 1.0 1 1.0 0 0.2 1 1.0 0 1.0 1 1.0 0 0.2 1 1.0 0 1.0 1 1.0 0 0.0 1 0.0 1 0.0 0 1 0.0 0 1 0.0 0 0 0.0 1 0.0 0 0 0.0 1 0 0.0 1 0 0 0 0 0 0 0 0 0 0 0 0 0 0 0 0 0 0	0 0 0 0 0 0 0 0 0 0 0 0 0 0 0 0 0 0 2 2 0	0 0 1 0 0 0 0 0 0 0 0 0 0 0 0 0 0 0 0 0	0 0 1 0 0 0 0 0 0 0 0 0 0 0 0 0 0 0 0 0	0 0 2 1 4 1 0 0 2 1 1 4 0 0 2 3 1 0	23 2 17 31 27 15 15 15 15 11 NP 29 14 28 6 15 21 20	W DEC SV SV W L	3/12 3/16 3/19 3/26 4/13	William & Mary Wake Forest Georgetown Richmond at Louisville	6-2 * 3-9 15-6 * 15-5 * 10-14	0.2 1 1.1 2 0.1 0 2.0 3 1.0 2 1.0 0	2 0 2 4 0	2 0 2 4 0	2 0 1 2 0	3 0 5 0 1	45 3 46 25 15		2/18 2/23	Hofstra vs. Wichita St.	11-9 5-4 (10)	3.0 2.2	3 (3 (0 (0	0	3	37
4/4 4/8 4/12 4/14 4/26 5/2 5/10 5/19 6/4 2022 (Date 2/18 2/20 2/25 2/27 3/1 3/5 3/6 3/8 3/11 3/13 3/16 3/20	Miami Mount St. Mary's Pitt at Notre Dame Towson VCU Radford at Georgia Tech East Carolina (at Georgetown) Opponent vs. Rider vs. Lafayette at Norfolk State uMBC UMass UMass at William & Mary at Maryland vs. Cornell at George Masor at Mount St. Mary's	16-4 5-7 7-10 13-4 11-6 8-0 10-6 8-3 Score GS 4-6 15-8 1-2 15-7 9-7 11-8 8-7 5-4 9-10 9-8 15-4 \$1-3	0.2 1 0.1 0 1.0 1 1.2 2 2.0 0 1.0 1 1.0 0 0.2 1 IP H 2.0 0 2.0 1 0.1 0 1.2 0 0.1 2 0.2 1 1.1 0 2.0 1 1.1 0 2.0 1 1.1 0 2.0 1 1.1 0 2.0 1 1.2 0 0.2 1 1.1 0 0.2 1 1.2 0 0.2 1 0.1 0 0.2 1 0.2 1 0.1 0 0.2 1 0.2 1 0.1 0 0.2 1 0.1 0 0.1 0 0.2 1 0.1 0 0.2 1 0.1 0 0.2 1 0.1 0 0.2 1 0.1 0 0.2 1 0.1 0 0.1 0 0.0 0 0.0 0 0.0 0 0.0 0000000000	0 0 0 0 0 0 0 0 0 0 0 0 0 0 0 0 0 0 0	0 0 1 0 0 0 0 0 0 0 0 0 0 0 0 0 0 0 0 0	0 0 1 0 0 0 0 0 0 0 0 0 0 0 0 0 0 0 0 0	0 0 2 1 4 1 0 0 2 1 1 4 0 0 2 3 1 0 0 6	23 2 17 31 27 15 15 11 NP 29 14 28 6 15 21 20 16 17 50	W DEC SV SV W L	3/12 3/16 3/19 3/26 4/13	William & Mary Wake Forest Georgetown Richmond at Louisville	6-2 * 3-9 15-6 * 15-5 * 10-14	0.2 1 1.1 2 0.1 0 2.0 3 1.0 2 1.0 0	2 0 2 4 0	2 0 2 4 0	2 0 1 2 0	3 0 5 0 1	45 3 46 25 15		2/18 2/23	Hofstra vs. Wichita St.	11-9 5-4 (10)	3.0 2.2	3 (3 (0 (0	0	3	37
4/4 4/8 4/12 4/14 4/26 5/2 5/10 5/19 6/4 2022 (Date 2/18 2/20 2/25 2/27 3/1 3/5 3/6 3/8 3/11 3/13 3/16 3/20 3/26	Miami Mount St. Mary's Pitt at Notre Dame Towson VCU Radford at Georgia Tech East Carolina (at Georgetown) Opponent vs. Rider vs. Lafayette at Norfolk State uMBC UMass UMass at William & Mary at Maryland vs. Cornell at George Masor at Mount St. Mary's VMI	16-4 5-7 7-10 13-4 11-6 8-0 10-6 8-3 Score GS 4-6 15-8 1-2 15-7 9-7 11-8 8-7 5-4 9-10 9-8 15-4 \$-3 9-5	0.2 1 0.1 0 1.0 1 1.2 2 2.0 0 1.0 1 1.0 0 0.2 1 IP H 2.0 0 2.0 1 0.1 0 1.2 0 0.1 2 0.2 1 1.1 0 2.0 1 1.0 2 0.1 2 1.0 0 3.0 1 1.0 1	0 0 0 0 0 0 0 0 0 0 0 0 0 0 0 0 0 0 0	0 0 1 0 0 0 0 0 0 0 0 0 0 0 0 0 0 0 0 0	0 0 0 1 0 0 0 0 0 0 0 0 0 0 0 0 0 0 0 0	0 0 2 1 4 1 0 0 2 1 1 4 0 0 2 3 1 0 0 6 1	23 2 17 31 27 15 15 11 NP 29 14 28 6 15 21 20 16 17 50 17	W DEC SV W L SV	3/12 3/16 3/19 3/26 4/13	William & Mary Wake Forest Georgetown Richmond at Louisville	6-2 * 3-9 15-6 * 15-5 * 10-14	0.2 1 1.1 2 0.1 0 2.0 3 1.0 2 1.0 0	2 0 2 4 0	2 0 2 4 0	2 0 1 2 0	3 0 5 0 1	45 3 46 25 15		2/18 2/23	Hofstra vs. Wichita St.	11-9 5-4 (10)	3.0 2.2	3 (3 (0 (0	0	3	37
4/4 4/8 4/12 4/14 4/26 5/2 5/10 5/19 6/4 2022 (Date 2/18 2/20 2/25 2/27 3/1 3/5 3/6 3/8 3/11 3/13 3/16 3/20 3/26	Miami Mount St. Mary's Pitt at Notre Dame Towson VCU Radford at Georgia Tech East Carolina (at Georgetown) Opponent vs. Rider vs. Lafayette at Norfolk State uMBC UMass UMass at William & Mary at Maryland vs. Cornell at George Masor at Mount St. Mary's VMI	16-4 5-7 7-10 13-4 11-6 8-0 10-6 8-3 Score GS 4-6 15-8 1-2 15-7 9-7 11-8 8-7 5-4 9-10 9-8 15-4 \$-3 9-5 9-7	0.2 1 0.1 0 1.0 1 1.2 2 2.0 0 1.0 1 1.0 0 0.2 1 IP H 2.0 0 2.0 1 0.1 0 1.2 0 0.1 2 0.2 1 1.1 0 2.0 1 1.0 2 0.1 2 1.0 0 3.0 1 1.0 1 1.0 1 1.0 1 1.0 1 1.1 0 1.2 0 0.2 1 1.1 0 1.2 0 0.2 1 1.1 0 0.2 1 1.0 0 0.2 1 1.0 0 0.1 1 1.0 0 0.2 1 1.0 1 1.0 0 0.2 1 1.0 0 1.0 1 1.0 0 0.1 1 1.0 0 0.2 1 1.0 0 1.0 1 1.0 0 0.1 1 1.0 0 1.0 1 1.0 0 1.0 1 1.0 0 1.0 0 1.0 1 1.0 0 1.0 1 1.0 0 1.0 1 1.0 0 1.0 0 1.0 1 1.0 0 1.0 0 1.0 0 1.0 0 1.0 0 1.0 0 1.0 0 1.0 0 1.0 0 1.0 1 1.0 0 1.0 0 1.0 1 1.0 0 1.0 0 1.0 0 1.0 0 1.0 0 1.0 1.0 0 1.0 0 1.0 0 1.0 0 1.0 0 0 1.0 0 1.0 0 1.0 0 0 0 1.0 0 0 1.0 0 0 0 0 0 0 0 0 0 0 0 0 0 0 0 0 0 0	0 0 1 0 0 0 0 0 0 0 0 0 0 0 0 0 0 0 0 0	0 0 1 0 0 0 0 0 0 0 0 0 0 0 0 0 0 0 0 0	0 0 0 1 0 0 0 0 0 0 0 0 0 0 0 0 0 0 0 0	0 0 2 1 4 1 0 0 2 1 1 4 0 0 2 3 1 0 0 6 1 1	23 2 17 31 27 15 15 15 15 11 NP 29 14 28 6 15 21 20 16 17 50 17 15	W DEC SV W L SV	3/12 3/16 3/19 3/26 4/13	William & Mary Wake Forest Georgetown Richmond at Louisville	6-2 * 3-9 15-6 * 15-5 * 10-14	0.2 1 1.1 2 0.1 0 2.0 3 1.0 2 1.0 0	2 0 2 4 0	2 0 2 4 0	2 0 1 2 0	3 0 5 0 1	45 3 46 25 15		2/18 2/23	Hofstra vs. Wichita St.	11-9 5-4 (10)	3.0 2.2	3 (3 (0 (0	0	3	37
4/4 4/8 4/12 4/14 4/26 5/2 5/10 5/19 6/4 2022 (Date 2/18 2/20 2/25 2/27 3/1 3/5 3/6 3/8 3/11 3/13 3/16 3/20 3/26 3/29	Miami Mount St. Mary's Pitt at Notre Dame Towson VCU Radford at Georgia Tech East Carolina (at Georgetown) Opponent vs. Rider vs. Lafayette at Norfolk State uMBC UMass UMass at William & Mary at Maryland vs. Cornell at George Masor at Mount St. Mary's VMI	16-4 5-7 7-10 13-4 11-6 8-0 10-6 8-3 Score GS 4-6 15-8 1-2 15-7 9-7 11-8 8-7 5-4 9-10 9-8 15-4 \$-3 9-5 9-7	0.2 1 0.1 0 1.0 1 1.2 2 2.0 0 1.0 1 1.0 0 0.2 1 IP H 2.0 0 2.0 1 0.1 0 1.2 0 0.1 2 0.2 1 1.1 0 2.0 1 1.0 2 0.1 2 1.0 0 3.0 1 1.0 1	0 0 1 0 0 0 0 0 0 0 0 0 0 0 0 0 0 0 0 0	0 0 1 0 0 0 0 0 0 0 0 0 0 0 0 0 0 0 0 0	0 0 0 1 0 0 0 0 0 0 0 0 0 0 0 0 0 0 0 0	0 0 2 1 4 1 0 0 2 1 1 4 0 0 2 3 1 0 0 6 1 1 2	23 2 17 31 27 15 15 15 15 11 NP 29 14 28 6 15 21 20 16 17 50 17 15 28	W DEC SV W L SV	3/12 3/16 3/19 3/26 4/13	William & Mary Wake Forest Georgetown Richmond at Louisville	6-2 * 3-9 15-6 * 15-5 * 10-14	0.2 1 1.1 2 0.1 0 2.0 3 1.0 2 1.0 0	2 0 2 4 0	2 0 2 4 0	2 0 1 2 0	3 0 5 0 1	45 3 46 25 15		2/18 2/23	Hofstra vs. Wichita St.	11-9 5-4 (10)	3.0 2.2	3 (3 (0 (0	0	3	37

BB SO NP DEC 2 3 51 W

		C	- 10 14 0	10 4					
P	1.1	Georgetow							
+ {	2	Georgetow 3x, last: Ge				17/0	<i>ا</i> ۱		
R R	1	3x, last: Ge 3x, last: G					<i>,</i>		
BB	2	2x, last: Wa							
(2	3x, last: No			<u> </u>				
-	-				(-)	-,	,		
024				_					
ate	Opponent Upfetre	Score GS	IP H	R 0	ER	BB 2			DEC
/1/	Hofstra UMass	21-3 5-10	0.2 0 0.1 0	1	0 1	2	0 0	15 12	
/6	G. Washington	26-12	1.0 0	0	0	0	2		
/9	at Miami	12-16	0.0 1	0	0	0	0	1	
		6-2	0.1 0	0	0	0	1	5	
8/15	Wake Forest	16-10	0.2 0	0	0	2	2	14	W
	Wake Forest	3-9	0.0 0	0	0	1	0	5	
8/19	Georgetown	15-6	1.1 2	1	1	0	1	20	
3/22		18-2	1.0 0	0	0	0	0	5	
	Richmond	15-5	0.1 0	0	0	0	0	4	W
1/2	ODU North Carolina	4-0	1.0 0	0	0	0	1	18	
/6 /9	North Carolina VCU	7-12 8-4	1.0 0 0.0 0	0 0	0 0	0 1	2 0	15 5	
·	at Louisville	8-4 10-14	0.0 0	0	0	1	0	5 6	
	George Mason	10-14 11-5	1.0 1	1	1	0	1	0 12	
		•	1	-	-		-		
	HASE HUNGATI ER HIGHS	E•JR.•RI	IP						
ARE	5.0	Florida Sta	te (3/24	1/2:	3)				
	7	North Card							
2	7	North Card							
R	7	North Card							
В	4	3x, last: Du							
	5	4x, last: Flo	orida Sta	te (3/24	1/23)		
024 ate	Opponent	Score GS	IP H	R	ER	DD	۶N	ND	DEC
	Hofstra	21-3	и г и 1.12	π 0	ск 0	DD ()	30	23	DEC
	ODU	8-0	1.0 0	0	0	0	2	12	
	vs. Wichita St.	5-4 (10)	0.1 2	0	0	0			
		16-4					0	9	
/28	VMI	10 4	1.0 0	0	0	0	0 1	9 9	
	VMI UMass	5-10	1.0 0 2.2 2		0 0	0 1			
/2	UMass Penn State						1	9	W
/2 /5 /8	UMass Penn State at Miami	5-10 6-3 5-6	2.2 2 1.0 2 0.2 1	0 0 0	0 0 0	1 0 0	1 3 3 1	9 37 20 9	W
/2 /5 /8 /9	UMass Penn State at Miami at Miami	5-10 6-3 5-6 12-16	2.2 2 1.0 2 0.2 1 0.1 3	0 0 0 2	0 0 0 2	1 0 0 0	1 3 3 1 0	9 37 20 9 11	W
/2 /5 /8 /9 /12	UMass Penn State at Miami at Miami William & Mary	5-10 6-3 5-6 12-16 6-2	2.2 2 1.0 2 0.2 1 0.1 3 3.2 1	0 0 0 2 0	0 0 0 2 0	1 0 0 0 2	1 3 1 0 3	9 37 20 9 11 45	W
/2 /5 /8 /9 /12 /16	UMass Penn State at Miami at Miami William & Mary Wake Forest	5-10 6-3 5-6 12-16 6-2 3-9	2.2 2 1.0 2 0.2 1 0.1 3 3.2 1 1.1 1	0 0 2 0 1	0 0 2 0 1	1 0 0 0 2 3	1 3 1 0 3 3	9 37 20 9 11 45 39	W
/2 /5 /8 /9 /12 /16 /22	UMass Penn State at Miami at Miami William & Mary Wake Forest at Pitt	5-10 6-3 5-6 12-16 6-2 3-9 18-2	2.2 2 1.0 2 0.2 1 0.1 3 3.2 1 1.1 1 1.0 1	0 0 2 0 1 0	0 0 2 0 1 0	1 0 0 2 3 0	1 3 1 0 3 3 0	9 37 20 9 11 45 39 10	W
/2 /5 /9 /12 /16 /22 /24	UMass Penn State at Miami at Miami William & Mary Wake Forest at Pitt at Pitt	5-10 6-3 5-6 12-16 6-2 3-9 18-2 8-2	2.2 2 1.0 2 0.2 1 0.1 3 3.2 1 1.1 1 1.0 1 1.1 1	0 0 2 0 1 0 1	0 0 2 0 1 0 1	1 0 0 2 3 0 1	1 3 1 0 3 3 0 1	9 37 20 9 11 45 39 10 23	
/2 /5 /8 /12 /12 /22 /24 /29	UMass Penn State at Miami at Miami William & Mary Wake Forest at Pitt at Pitt at Duke	5-10 6-3 5-6 12-16 6-2 3-9 18-2 8-2 7-3	2.2 2 1.0 2 0.2 1 0.1 3 3.2 1 1.1 1 1.0 1 1.1 1 4.1 2	0 0 2 0 1 0	0 0 2 0 1 0	1 0 0 2 3 0 1 0	1 3 1 0 3 3 0	9 37 20 9 11 45 39 10 23 53	W
/2 /5 /8 /12 /12 /16 /22 /24 /29 /4	UMass Penn State at Miami at Miami William & Mary Wake Forest at Pitt at Pitt	5-10 6-3 5-6 12-16 6-2 3-9 18-2 8-2	2.2 2 1.0 2 0.2 1 0.1 3 3.2 1 1.1 1 1.0 1 1.1 1	0 0 2 0 1 0 1 0	0 0 2 0 1 0 1 0	1 0 0 2 3 0 1	1 3 1 0 3 3 0 1 3	9 37 20 9 11 45 39 10 23	
/2 /5 /8 /12 /12 /12 /22 /24 /29 /4 /9	UMass Penn State at Miami at Miami William & Mary Wake Forest at Pitt at Pitt at Duke North Carolina VCU	5-10 6-3 5-6 12-16 6-2 3-9 18-2 8-2 7-3 14-11	2.2 2 1.0 2 0.2 1 0.1 3 3.2 1 1.1 1 1.0 1 1.1 1 4.1 2 1.2 7	0 0 2 0 1 0 1 0 7	0 0 2 0 1 0 1 0 7	1 0 0 2 3 0 1 0 2	1 3 1 0 3 0 1 3 1	9 37 20 9 11 45 39 10 23 53 51	W
/2 /5 /8 /12 /12 /22 /24 /29 /4 /9 /12	UMass Penn State at Miami at Miami William & Mary Wake Forest at Pitt at Pitt at Duke North Carolina VCU	5-10 6-3 5-6 12-16 6-2 3-9 18-2 8-2 7-3 14-11 8-4	2.2 2 1.0 2 0.2 1 0.1 3 3.2 1 1.1 1 1.0 1 1.1 1 4.1 2 1.2 7 2.0 0	0 0 2 0 1 0 1 0 7 0	0 0 2 0 1 0 1 0 7 0	1 0 0 2 3 0 1 0 2 1	1 3 1 0 3 0 1 3 1 1	9 37 20 9 11 45 39 10 23 53 51 34	W
/2 //5 //8 //12 //12 //22 //24 //29 //12 //12 //14	UMass Penn State at Miami at Miami William & Mary Wake Forest at Pitt at Pitt at Duke North Carolina VCU at Louisville	5-10 6-3 5-6 12-16 6-2 3-9 18-2 8-2 7-3 14-11 8-4 21-3	2.2 2 1.0 2 0.2 1 0.1 3 3.2 1 1.1 1 1.0 1 1.1 1 4.1 2 1.2 7 2.0 0 2.0 0	0 0 2 0 1 0 1 0 7 0 0	0 0 2 0 1 0 1 0 7 0 0 0	1 0 0 2 3 0 1 0 2 1 0	1 3 1 0 3 0 1 3 1 1 0	9 37 20 9 11 45 39 10 23 53 51 34 12	w w
/2 /5 /8 /12 /12 /22 /24 /29 /4 /9 /12 /14 023	UMass Penn State at Miami at Miami William & Mary Wake Forest at Pitt at Pitt at Duke North Carolina VCU at Louisville	5-10 6-3 5-6 12-16 6-2 3-9 18-2 8-2 7-3 14-11 8-4 21-3	2.2 2 1.0 2 0.2 1 0.1 3 3.2 1 1.1 1 1.0 1 1.1 1 4.1 2 1.2 7 2.0 0 2.0 0	0 0 2 0 1 0 1 0 7 0 0	0 0 2 0 1 0 1 0 7 0 0 0	1 0 0 2 3 0 1 0 2 1 0	$ \begin{array}{c} 1 \\ 3 \\ 1 \\ 0 \\ 3 \\ 0 \\ 1 \\ 3 \\ 1 \\ 1 \\ 0 \\ 2 \\ \end{array} $	9 37 20 9 11 45 39 10 23 53 51 34 12 50	w w
/2 /5 /8 /9 /12 /22 /24 /24 /29 /4 /9 /12 /14 023 aate	UMass Penn State at Miami at Miami William & Mary Wake Forest at Pitt at Pitt at Duke North Carolina VCU at Louisville at Louisville	5-10 6-3 5-6 12-16 6-2 3-9 18-2 8-2 7-3 14-11 8-4 21-3 16-7	2.2 2 1.0 2 0.2 1 0.1 3 3.2 1 1.1 1 1.0 1 1.1 1 4.1 2 1.2 7 2.0 0 2.0 0 4.0 4	0 0 2 0 1 0 1 0 7 0 0 1	0 0 2 0 1 0 1 0 7 0 0 1	1 0 0 2 3 0 1 0 2 1 0 0	$ \begin{array}{c} 1 \\ 3 \\ 1 \\ 0 \\ 3 \\ 0 \\ 1 \\ 3 \\ 1 \\ 1 \\ 0 \\ 2 \\ \end{array} $	9 37 20 9 11 45 39 10 23 53 51 34 12 50	W W W
/2 /5 /8 /9 /12 /12 /22 /24 /29 /4 /29 /4 /12 /14 023 ate /19	UMass Penn State at Miami at Miami William & Mary Wake Forest at Pitt at Pitt at Duke North Carolina VCU at Louisville at Louisville	5-10 6-3 5-6 12-16 6-2 3-9 18-2 8-2 7-3 14-11 8-4 21-3 16-7 Score GS	2.2 2 1.0 2 0.2 1 0.1 3 3.2 1 1.1 1 1.1 1 1.1 1 4.1 2 1.2 7 2.0 0 2.0 0 4.0 4	0 0 2 0 1 0 1 0 7 0 0 1 8	0 0 2 0 1 0 1 0 7 0 0 1 8	1 0 0 2 3 0 1 0 2 1 0 0 0 8 B	1 3 1 0 3 3 0 1 3 1 1 0 2 SO	9 37 20 9 11 45 39 10 23 53 51 34 12 50	W W W
/2 /5 /8 /9 /12 /22 /24 /29 /4 /9 /12 /14 023 rate /19 /4 /14	UMass Penn State at Miami at Miami William & Mary Wake Forest at Pitt at Ditk North Carolina VCU at Louisville at Louisville Opponent Navy Rhode Island-1 G. Washington	5-10 6-3 5-6 12-16 6-2 3-9 18-2 8-2 7-3 14-11 8-4 21-3 16-7 Score GS 24-5	2.2 2 1.0 2 0.2 1 0.1 3 3.2 1 1.1 1 1.1 1 4.1 2 1.2 7 2.0 0 2.0 0 4.0 4 IP H 1.0 1 1.1 2 1.1 1	0 0 2 0 1 0 1 0 7 0 0 1 8 1	0 0 2 0 1 0 1 0 7 0 0 1 8 R 0 0 0	1 0 0 2 3 0 1 0 2 1 0 2 1 0 0 8 B 8 0	1 3 1 0 3 3 0 1 3 1 1 0 2 SO 1	9 37 20 9 11 45 39 10 23 51 34 12 50 NP 22 35 25	W W W DEC
//5 //8 //12 //16 //22 //24 //29 //4 //12 //14 //14 //14 //14 //14	UMass Penn State at Miami at Miami William & Mary Wake Forest at Pitt at Pitt at Duke North Carolina VCU at Louisville at Louisville Opponent Navy Rhode Island-1 G. Washington Georgetown	5-10 6-3 5-6 12-16 6-2 3-9 18-2 8-2 7-3 14-11 8-4 21-3 16-7 Score GS 24-5 12-6	2.2 2 1.0 2 0.2 1 0.1 3 3.2 1 1.1 1 1.1 1 4.1 2 1.2 7 2.0 0 2.0 0 4.0 4 IP H 1.0 1 1.1 2 1.1 1 0.2 1	0 0 2 0 1 0 1 0 7 0 0 1 R 1 0	0 0 2 0 1 0 1 0 7 0 0 1 8 R 0 0 0 2	1 0 0 2 3 0 1 0 2 1 0 2 1 0 0 0 0 0 0 0 0 0	1 3 3 1 0 3 3 0 1 3 1 1 0 2 SO 1 2 3 2	9 37 20 9 11 45 39 10 23 53 51 34 12 50 NP 22 35 25 13	W W W DEC
/2 /5 /8 /9 /12 /22 /24 /29 /4 /9 /12 /14 023 ate /19 /4 /14 /22 /24	UMass Penn State at Miami at Miami William & Mary Wake Forest at Pitt at Ditke North Carolina VCU at Louisville at Louisville Opponent Navy Rhode Island-1 G. Washington Georgetown Florida State	5-10 6-3 5-6 12-16 6-2 3-9 18-2 8-2 7-3 14-11 8-4 21-3 16-7 Score GS 24-5 12-6 20-5 6-4 3-2	2.2 2 1.0 2 0.2 1 0.1 3 3.2 1 1.1 1 1.1 1 4.1 2 1.2 7 2.0 0 2.0 0 4.0 4 IP H 1.0 1 1.1 2 1.1 1 1.1 2 1.1 1 0.2 1 5.0 2	0 0 2 0 1 0 1 0 7 0 0 1 R 1 0 0 2 0	0 0 2 0 1 0 1 0 7 0 0 1 0 0 1 8 R 0 0 0 2 0	1 0 0 2 3 0 1 0 2 1 0 0 2 1 0 0 0 0 0 0 0 2	1 3 3 1 0 3 3 0 1 3 1 1 0 2 SO 1 2 3 2 5	9 37 20 9 11 45 39 10 23 53 51 34 12 50 NP 22 35 25 13 68	W W W DEC
/2 //5 //8 //12 //12 //22 //24 //24 //29 //14 //14 //14 //14 //14 //14 //22 //24 //24	UMass Penn State at Miami at Miami William & Mary Wake Forest at Pitt at Duke North Carolina VCU at Louisville at Louisville at Louisville Opponent Navy Rhode Island-1 G. Washington Georgetown Florida State ODU	5-10 6-3 5-6 12-16 6-2 3-9 18-2 8-2 7-3 14-11 8-4 21-3 16-7 Score GS 24-5 12-6 20-5 6-4 3-2 8-1	2.2 2 1.0 2 0.2 1 0.1 3 3.2 1 1.1 1 1.0 1 1.1 1 4.1 2 1.2 7 2.0 0 2.0 0 4.0 4 IP H 1.0 1 1.1 2 1.1 1 1.1 2 1.1 1 0.2 1 5.0 2 1.1 1	0 0 2 0 1 0 1 0 7 0 0 1 0 7 0 0 1 R 1 0 0 2 0 0	0 0 2 0 1 0 1 0 7 0 0 1 0 7 0 0 1 8 R 0 0 0 2 0 0 0	1 0 0 2 3 0 1 0 2 1 0 0 2 1 0 0 0 0 0 0 0 0 0 0 2 0 0	1 3 3 1 0 3 3 0 1 3 1 1 0 2 SO 1 2 3 2 5 3	9 37 20 9 11 45 39 10 23 53 51 34 12 50 NP 22 35 25 13 68 21	W W W DEC
/2 /5 /8 /9 /12 /24 /24 /29 /14 /12 /14 023 wate /19 /14 /14 /14 /22 /24 /24 /23	UMass Penn State at Miami at Miami William & Mary Wake Forest at Pitt at Ditk North Carolina VCU at Louisville at Louisville at Louisville Opponent Navy Rhode Island-1 G. Washington Georgetown Florida State ODU at Virginia Tech	5-10 6-3 5-6 12-16 6-2 3-9 18-2 8-2 7-3 14-11 8-4 21-3 16-7 Score GS 24-5 12-6 20-5 6-4 3-2 8-1 9-5	2.2 2 1.0 2 0.2 1 0.1 3 3.2 1 1.1 1 1.0 1 1.1 1 4.1 2 1.2 7 2.0 0 2.0 0 4.0 4 IP H 1.0 1 1.1 2 1.1 1 0.2 1 5.0 2 1.1 1 2.0 2	0 0 2 0 1 0 1 0 7 0 0 1 0 7 0 0 1 R 1 0 0 2 0 0 3	0 0 2 0 1 0 1 0 7 0 0 1 ER 0 0 0 2 0 0 3	1 0 0 2 3 0 1 0 2 1 0 0 2 1 0 0 0 0 0 0 0 2 0 1	1 3 3 1 0 3 3 0 1 3 1 1 0 2 SO 1 2 3 2 5 3 2	9 37 20 9 11 45 39 10 23 53 51 34 12 50 NP 22 35 25 13 68 21 33	W W W DEC W
//2 //5 //8 //12 //12 //24 //29 //4 //12 //14 //14 //14 //14 //14 //14	UMass Penn State at Miami at Miami William & Mary Wake Forest at Pitt at Dike North Carolina VCU at Louisville at Louisville Opponent Navy Rhode Island-1 G. Washington Georgetown Florida State ODU at Virginia Tech at Liberty	5-10 6-3 5-6 12-16 6-2 3-9 18-2 8-2 7-3 14-11 8-4 21-3 16-7 Score GS 24-5 12-6 20-5 6-4 3-2 8-1 9-5 4-1	2.2 2 1.0 2 0.2 1 0.1 3 3.2 1 1.1 1 1.0 1 1.1 1 4.1 2 1.2 7 2.0 0 2.0 0 4.0 4 IP H 1.0 1 1.1 2 1.1 1 0.2 1 5.0 2 1.1 1 2.0 2 1.1 1 2.0 2 1.0 1	0 0 2 0 1 0 1 0 7 0 0 1 0 7 0 0 1 R 1 0 0 2 0 0 3 0	0 0 2 0 1 0 1 0 7 0 0 1 ER 0 0 0 2 0 0 3 0	1 0 0 2 3 0 1 0 2 1 0 0 2 1 0 0 0 0 0 0 0 0 1 0	1 3 3 1 0 3 3 0 1 3 1 1 0 2 SO 1 2 3 2 5 3 2 0	9 37 20 9 11 45 39 10 23 53 51 34 12 50 NP 22 35 25 13 68 21 33 13	W W W DEC
//2 //5 //8 //12 //12 //12 //24 //29 //4 //12 //14 //19 //14 //14 //14 //22 //24 //24 //24 //24	UMass Penn State at Miami at Miami William & Mary Wake Forest at Pitt at Ditk at Duke North Carolina VCU at Louisville at Louisville at Louisville Opponent Navy Rhode Island-1 G. Washington Georgetown Florida State ODU at Virginia Tech at Liberty Miami	5-10 6-3 5-6 12-16 6-2 3-9 18-2 8-2 7-3 14-11 8-4 21-3 16-7 Score GS 24-5 12-6 20-5 6-4 3-2 8-1 9-5 4-1 14-2	2.2 2 1.0 2 0.2 1 0.1 3 3.2 1 1.1 1 1.0 1 1.1 1 4.1 2 1.2 7 2.0 0 2.0 0 4.0 4 IP H 1.0 1 1.1 2 1.1 1 0.2 1 5.0 2 1.1 1 2.0 2 1.1 1 2.0 2 1.0 1 3	0 0 2 0 1 0 2 0 1 0 1 0 7 0 0 1 R 1 0 0 2 0 0 1 0 1 0 1 0 1 0 1 0 1 0 1 0	0 0 2 0 1 0 1 0 7 0 0 1 ER 0 0 0 2 0 0 2 0 0 3 0 1	1 0 0 2 3 0 1 0 2 1 0 0 2 1 0 0 0 0 0 0 0 0 0 0 0	1 3 3 1 0 3 3 0 1 3 1 1 0 2 SO 1 2 3 2 5 3 2 0 1	9 37 20 9 11 45 39 10 23 53 51 34 12 50 NP 22 35 25 13 68 21 33 13 19	W W DEC W
//2 //2 //2 //2 //12 //12 //2 //2 //2 //	UMass Penn State at Miami at Miami William & Mary Wake Forest at Pitt at Duke North Carolina VCU at Louisville at Louisville at Louisville Opponent Navy Rhode Island-1 G. Washington Georgetown Florida State ODU at Virginia Tech at Liberty Miami Mount St. Mary's	5-10 6-3 5-6 12-16 6-2 3-9 18-2 8-2 7-3 14-11 8-4 21-3 16-7 Score GS 24-5 12-6 20-5 6-4 3-2 8-1 9-5 4-1 14-2 16-4	2.2 2 1.0 2 0.2 1 0.1 3 3.2 1 1.1 1 1.0 1 1.1 1 4.1 2 1.2 7 2.0 0 2.0 0 4.0 4 IP H 1.0 1 1.1 2 1.1 1 0.2 1 5.0 2 1.1 1 2.0 2 1.1 1 2.0 2 1.0 1 1.0 3 2.1 1	0 0 2 0 1 0 1 0 7 0 0 1 0 7 0 0 1 0 2 0 0 2 0 0 3 0 1 0	0 0 2 0 1 0 1 0 7 0 0 1 0 7 0 0 1 0 0 2 0 0 0 2 0 0 1 0 0 1 0 1 0 0 1 0 1	1 0 0 2 3 0 1 0 2 1 0 0 2 1 0 0 0 0 0 0 0 0 0 0 0	1 3 3 1 0 3 3 0 1 3 1 1 0 2 SO 1 2 3 2 5 3 2 0 1 0	9 37 20 9 11 45 39 10 23 53 51 34 12 50 NP 22 35 25 13 68 21 33 13 19 19	W W W DEC W
//2 //2 //2 //2 //12 //12 //2 //2 //2 //	UMass Penn State at Miami at Miami William & Mary Wake Forest at Pitt at Duke North Carolina VCU at Louisville at Louisville at Louisville Opponent Navy Rhode Island-1 G. Washington Georgetown Florida State ODU at Virginia Tech at Liberty Miami Mount St. Mary's Pitt	5-10 6-3 5-6 12-16 6-2 3-9 18-2 8-2 7-3 14-11 8-4 21-3 16-7 Score GS 24-5 12-6 20-5 6-4 3-2 8-1 9-5 4-1 14-2 16-4 4-6	2.2 2 1.0 2 0.2 1 0.1 3 3.2 1 1.1 1 1.0 1 1.1 1 4.1 2 1.2 7 2.0 0 2.0 0 4.0 4 IP H 1.0 1 1.1 2 1.1 1 0.2 1 5.0 2 1.1 1 2.0 2 1.1 1 2.0 2 1.0 1 1.0 3 2.1 1 2.2 2	0 0 2 0 1 0 2 0 1 0 1 0 7 0 0 1 R 1 0 0 2 0 0 1 0 1 0 1 0 1 0 1 0 1 0 1 0	0 0 2 0 1 0 1 0 7 0 0 1 ER 0 0 0 2 0 0 2 0 0 3 0 1	1 0 0 2 3 0 1 0 2 1 0 0 2 1 0 0 0 0 0 0 0 0 0 0 0	1 3 3 1 0 3 3 0 1 3 1 1 0 2 SO 1 2 3 2 5 3 2 0 1	9 37 20 9 11 45 39 10 23 53 51 34 12 50 NP 22 35 25 13 68 21 33 13 19 19 33	W W DEC W
//2 //2 //2 //2 //12 //12 //2 //2 //2 //	UMass Penn State at Miami at Miami William & Mary Wake Forest at Pitt at Duke North Carolina VCU at Louisville at Louisville at Louisville Opponent Navy Rhode Island-1 G. Washington Georgetown Florida State ODU at Virginia Tech at Liberty Miami Mount St. Mary's	5-10 6-3 5-6 12-16 6-2 3-9 18-2 8-2 7-3 14-11 8-4 21-3 16-7 Score GS 24-5 12-6 20-5 6-4 3-2 8-1 9-5 4-1 14-2 16-4	2.2 2 1.0 2 0.2 1 0.1 3 3.2 1 1.1 1 1.0 1 1.1 1 4.1 2 1.2 7 2.0 0 2.0 0 4.0 4 IP H 1.0 1 1.1 2 1.1 1 0.2 1 5.0 2 1.1 1 2.0 2 1.1 1 2.0 2 1.0 1 1.0 3 2.1 1	0 0 2 0 1 0 1 0 7 0 0 1 0 7 0 0 1 0 0 2 0 0 2 0 0 1 0 0 2 0 1 0 0 1 0 7 0 0 1 0 7 0 0 1 0 1 0 0 0 1 0 0 1 0 0 1 0 0 1 0 0 1 0 0 1 0 0 0 1 0 0 0 0 0 0 0 1 0	0 0 2 0 1 0 1 0 7 0 0 1 0 0 0 1 0 0 0 2 0 0 0 3 0 1 0 0 2 0 0 1 0 0 0 1 0 0 0 1 0 0 0 1 0 0 0 1 0 0 0 1 0 0 0 0 0 0 1 0	1 0 0 2 3 0 1 0 2 1 0 0 2 1 0 0 0 0 0 0 0 0 1 0 0 1 0 0 1	1 3 3 1 0 3 3 0 1 3 1 1 0 2 SO 1 3 3 0 1 3 1 0 2 SO 1 3 1 0 2 SO 1 0 3 3 0 1 3 1 0 2 5 3 0 1 3 1 0 2 5 1 0 1 0 1 0 1 0 1 0 1 0 1 0 1 0 1 0 1	9 37 20 9 11 45 39 10 23 53 51 34 12 50 NP 22 35 25 13 68 21 33 13 19 19	W W DEC W

4/28 Duke

5-17

0.1 5 4 4 0 0 22

5/3 6/2	James Madison Army	9-8 15-1	0.1 1.0		3 0	3 0	0 0	0 0	10 9	
2022	(at VCU)									
Date	Opponent	Score GS	IP	H	R	ER	BB	SO	NP	DEC
2/19	vs. Lafayette	13-3	3.0	3	2	0	0	4		W
2/25	at Ole Miss	4-10	3.0	2	1	0	1	1	40	
3/1	Old Dominion	1-3	2.0	2	3	0	0	1	42	L
3/6	Rutgers	0-8	4.0	2	1	1	1	5	69	
3/13	Monmouth	4-2	3.2	4	2	2	1	5	59	W
3/18	Quinnipac	8-2	4.0	1	0	0	0	5	46	W
3/22	Longwood	6-5	2.0	5	4	4	2	1	55	
4/1	at George Mason	6-7	3.0	6	3	2	2	1	61	L
4/5	VMI	1-4	3.0	1	1	1	0	4	40	
4/10	Davidson	2-7	1.1	6	5	3	0	0	38	L
4/15	at Richmond	0-7	1.2	4	5	3	0	1	29	L
4/19	Virginia	9-7	3.2	4	4	4	1	3	62	
4/29	at University of Daytor	7-0	2.1	0	0	0	1	2	33	W
5/4	at Virginia	6-12	3.0	2	0	0	1	1	32	
5/8	George Washington	7-2	4.0	3	2	2	0	1	52	
5/14	at UMass	18-3	3.0	4	0	0	0	3	37	
5/19	Fordham	17-1	3.0	1	0	0	2	1	51	
F /0 4	vs. Richmond	4-3	3.0	2	0	0	0	0	34	W
5/24	vs. Richmond	10-7	4.2	3	1	0	0	3	69	W
'	vs. Richinonu							2	47	
, 5/28	vs. Richhond vs. Georgia	8-1	3.1	3	1	1	1	3	41	
5/24 5/28 6/3 6/6			3.1 2.1	-	1 3	1 2	1 1	3 1	47 51	
5/28 6/3 6/6 40 M	vs. Georgia at North Carolina	3-7	2.1	-	-	-				
5/28 6/3 6/6 40 M	vs. Georgia at North Carolina IATT AUGUSTIN EER HIGHS	3-7 • FR. • RHI	2.1 P	4	3	2				
5/28 6/3 6/6 40 M CARI	vs. Georgia at North Carolina ATT AUGUSTIN ER HIGHS 2.2	3-7 • FR. • RHI at G. Washi	2.1 P	4 n (3	3	2 24)				
5/28 6/3 6/6 40 M CARI IP H	vs. Georgia at North Carolina ATT AUGUSTIN EER HIGHS 2.2 6	3-7 • FR. • RHI at G. Washi at G. Washi	2.1 P ngto	4 n (3 n (3	3 /6/	2 24) 24)				
5/28 6/3 6/6 40 M CARI IP H R	vs. Georgia at North Carolina ATT AUGUSTIN EER HIGHS 2.2 6 4	3-7 • FR. • RHI at G. Washin at G. Washin at G. Washin	2.1 P ngto ngto	4 n (3 n (3 n (3	3 /6/ /6/	2 24) 24) 24)	1			
5/28 6/3 6/6 40 M CARI IP H R ER	vs. Georgia at North Carolina ATT AUGUSTIN EER HIGHS 2.2 6 4 3	3-7 • FR. • RHI at G. Washin at G. Washin at G. Washin 2x, last: at	2.1 P ngto ngto Louis	4 n (3 n (3 sville	3 /6/ /6/ e (4	2 24) 24) 24) /14/	1			
5/28 6/3 6/6 40 M CARI IP H R ER BB	vs. Georgia at North Carolina ATT AUGUSTIN EER HIGHS 2.2 6 4 3 2	3-7 • FR. • RHI at G. Washii at G. Washii 2x, last: at 3x, North C.	2.1 P ngto ngto Louis aroli	4 n (3 n (3 sville na (3 /6/ /6/ /6/ e (4 4/4	2 24) 24) 24) /14/ /23)	1			
5/28 6/3 6/6 40 M CARI IP H R ER	vs. Georgia at North Carolina ATT AUGUSTIN EER HIGHS 2.2 6 4 3	3-7 • FR. • RHI at G. Washin at G. Washin at G. Washin 2x, last: at	2.1 P ngto ngto Louis aroli	4 n (3 n (3 sville na (3 /6/ /6/ /6/ e (4 4/4	2 24) 24) 24) /14/ /23)	1			
5/28 6/3 6/6 40 M CARI IP H R ER BB K 2024	vs. Georgia at North Carolina HATT AUGUSTIN EER HIGHS 2.2 6 4 3 2 3	3-7 • FR. • RHI at G. Washi at G. Washi at G. Washi at G. Washi 2x, last: at 3x, North C. 2x, last: at	2.1 P ngtoi ngtoi Louis aroli Miar	4 n (3 n (3 sville na (ni (3	3 /6/ /6/ /6/ e (4, 4/4 3/10	2 24) 24) 24) /14/ /23))/24	1 (24))	1	51	DEC
5/28 6/3 6/6 40 M CARI IP H R ER BB K 2024 Date	vs. Georgia at North Carolina IATT AUGUSTIN EER HIGHS 2.2 6 4 3 2 3 0pponent	3-7 • FR. • RHI at G. Washii at G. Washii at G. Washii at G. Washii 2x, last: at 3x, North C 2x, last: at Score GS	2.1 P ngto ngto Louis aroli Miar	4 n (3 n (3 sville na (ni (3 H	3 /6/ /6/ /6/ e (4) 4/4 3/10 R	2 24) 24) /14/ /23))/24 ER	1 (24)) BB	1 	51 NP	DEC
5/28 6/3 6/6 40 M CARI IP H R ER BB K 2024 2024 2024 2024	vs. Georgia at North Carolina IATT AUGUSTIN EER HIGHS 2.2 6 4 3 2 3 0pponent VMI	3-7 • FR. • RHI at G. Washii at G. Washii at G. Washii at G. Washii 2x, last: at 3x, North C 2x, last: at Score GS 16-4	2.1 P ngto ngto ngto Louis aroli Miar IP 1.0	4 n (3 n (3 sville na (ni (3 sville na (1 0	3 /6/ /6/ /6/ /6/ e (4, 4/4 3/10 R 0	2 <u>24)</u> <u>24)</u> <u>714/</u> <u>723</u> <u>724</u> ER 0	1 (24))) BB 1	1 50 1	51 NP 15	DEC
5/28 6/3 6/6 40 M CARI IP H H R ER BB K 2024 2024 2024 2024 2024 2024 2024 2024 2024	vs. Georgia at North Carolina IATT AUGUSTIN EER HIGHS 2.2 6 4 3 2 3 0pponent VMI UMass	3-7 • FR. • RHI at G. Washii at G. Washii at G. Washii at G. Washii 2x, last: at 3x, North C 2x, last: at Score GS 16-4 5-10	2.1 P ngtoi ngtoi Louis aroli Miar IP 1.0 0.1	4 n (3 n (3 sville na (ni (3 ni (3	3 /6/ /6/ /6/ /6/ 8 (4) 4/4 3/10 R 0 0	2 24) 24) 24) /14/ /23))/24 ER 0 0	1 (24)) BB 1 1	1 SO 1 0	51 NP 15 20	DEC
5/28 6/3 6/6 40 M CARI IP H R ER BB K 2024 2024 2024 2024 2024 2024 2024 2024 2024 2024 2024 2024 202 202 202 202 202 202 202 202 202 202 202 202 202 202 202 202 202 202 202 202 202 202 202 202 202 202 202 202 202 202 202 202 202 202 202 202 202 202 202 202 202 202 202 202 202 202 202 202 202 202 202 202 202 202 202 202 202 202 202 202 202 202 202 202 202 202 202 202 202 202 202 202 202 202 202 202 202 202 202 202 202 202 202 202 202 202 202 202 202 202 202 202 202 202 202 202 202 202 202 202 202 202 202 202 202 202 202 202 202 202 202 202 202 202 202 202 202 202 202 202 202 202 202 202 202 202 202 202 202 202 202 202 202 202 202 202 202 202 202 202 202 202 202 202 202 202 202 202 202 202 202 202 202 202 202 202 202 202 202 202 202 202 202 202 202 202 202 202 202 202 202 202 202 202 202 202 202 20220 202 20220202020	vs. Georgia at North Carolina ATT AUGUSTIN EER HIGHS 2.2 6 4 3 2 3 0pponent VMI UMass G. Washington	3-7 • FR. • RHI at G. Washii at G. Washii at G. Washii 2x, last: at 3x, North C 2x, last: at Score GS 16-4 5-10 26-12 *	2.1 P ngtoi ngtoi ngtoi Saroli Miar IP 1.0 0.1 2.2	4 n (3 n (3 n (3 sville na (ni (3 H 0 2 6	3 /6/ /6/ /6/ /6/ /6/ /6/ /6/ /6/ /6/ /20 8 0 4	2 24) 24) 24) /14/ /23))/24 ER 0 0 3	1 (24)) BB 1 1 1	1 SO 1 0 3	51 NP 15 20 	
5/28 6/3 6/6 40 M CARI IP H R ER BB K 2024 Date 2/28 3/2 3/6 3/10	vs. Georgia at North Carolina IATT AUGUSTIN EER HIGHS 2.2 6 4 3 2 3 0pponent VMI UMass G. Washington at Miami	3-7 • FR. • RHI at G. Washii at G. Washii at G. Washii 2x, last: at 3x, North C 2x, last: at Score GS 16-4 5-10 26-12 * 14-11	2.1 P ngtoi ngtoi ngtoi arolii Miar IP 1.0 0.1 2.2 1.2	4 <u>n (3</u> <u>n (3</u> <u>n (3</u> <u>sville</u> na (ni (3 <u>H</u> 0 2 6 2	3 /6/ /6/ /6/ e (4) 4/4 3/10 R 0 0 4 0	2 24) 24) /14/ /23))/24 ER 0 0 3 0	1 (24)) BB 1 1 1 1	1 SO 1 0 3 3	51 NP 15 20 35	
5/28 6/3 6/6 40 M CARI IP H R ER BB K 2024 Date 2/28 3/2 3/6 3/10 3/15	vs. Georgia at North Carolina ATT AUGUSTIN EER HIGHS 2.2 6 4 3 2 3 Opponent VMI UMass G. Washington at Miami Wake Forest	3-7 • FR. • RHI at G. Washii at G. Washii at G. Washii at G. Washii 2x, last: at 3x, North C 2x, last: at Score GS 16-4 5-10 26-12 * 14-11 16-10	2.1 P ngto ngto ngto Louis aroli Miar IP 1.0 0.1 2.2 1.2 1.2	4 n (3 n (3 sville na (ni (3 H 0 2 6 2 2	3 /6/ /6/ /6/ /6/ 4/4 3/10 R 0 0 4 0 1	2 24) 24) 24) /14/ /23) 0/24 ER 0 0 3 0 1	1 (224))))) BB 1 1 1 1 1	1 SO 1 0 3 3 1	51 NP 15 20 35 21	
5/28 6/3 6/6 40 M CARI IP H R ER BB K 2024 Date 2/28 3/2 3/6 3/10 3/15 3/17	vs. Georgia at North Carolina ATT AUGUSTIN EER HIGHS 2.2 6 4 3 2 3 Opponent VMI UMass G. Washington at Miami Wake Forest Wake Forest Wake Forest	3-7 • FR. • RHI at G. Washii at G. Washii at G. Washii 2x, last: at 3x, North C 2x, last: at Score GS 16-4 5-10 26-12 * 14-11 16-10 11-10 (10)	2.1 ngto ngto ngto Louis aroli Miar IP 1.0 0.1 2.2 1.2 1.2 1.0 1.0	4 n (3 n (3 n (3 sville na (ni (3 B 0 2 6 2 2 1	3 /6/ /6/ /6/ /6/ /6/ /6/ /6/ /6/ /6/ /6	2 24) 24) 24) /14/ /23) //24 ER 0 0 3 0 1 0	1 (224) () () () () () () () () () () () () ()	1 SO 1 0 3 3 1 0	51 NP 15 20 35 21 15	
5/28 6/3 6/6 40 M CARI IP H R ER BB K 2024 Date 2/28 3/6 3/10 3/15 3/17 3/19	vs. Georgia at North Carolina ATT AUGUSTIN EER HIGHS 2.2 6 4 3 2 3 Opponent VMI UMass G. Washington at Miami Wake Forest Wake Forest Georgetown	3-7 • FR. • RHI at G. Washii at G. Washii at G. Washii 2x, last: at 3x, North C 2x, last: at Score GS 16-4 5-10 26-12 * 14-11 16-10 11-10 (10) 15-6	2.1 P ngtoi ngtoi ngtoi Louis aroli Miar IP 1.0 0.1 2.2 1.2 1.0 1.0 1.0 1.0	4 n (3 n (3 sville na (ni (3 sville na (0 2 6 2 2 1 1	3 / <u>///////////////////////////////////</u>	2 24) 24) 24) /14/ /23))/24 ER 0 0 3 0 1 0 1 0 1	1 (224)))) BB 1 1 1 1 1 1 0 2	1 SO 1 0 3 1 0 1	51 NP 15 20 35 21 15 34	
5/28 6/3 6/6 40 M CARI IP H R ER BB K 2024 Date 2/28 3/6 3/10 3/15 3/17 3/19 3/26	vs. Georgia at North Carolina ATT AUGUSTIN EER HIGHS 2.2 6 4 3 2 3 Opponent VMI UMass G. Washington at Miami Wake Forest Wake Forest Georgetown Richmond	3-7 • FR. • RHI at G. Washii at G. Washii at G. Washii 2x, last: at 3x, North C 2x, last: at Score GS 16-4 5-10 26-12 * 14-11 16-10 11-10 (10) 15-6 15-5	2.1 P ngto ngto ngto Louis aroli Miar IP 1.0 0.1 2.2 1.2 1.0 1.0 3.0	4 n (3 n (3 sville na (ni (3 8 VIII na (0 2 6 2 1 1 1	3 /6/ /6/ /6/ e (4) 4/4 3/10 R 0 0 4 0 1 0 1 0 1 0	2 24) 24) 24) /14/ /23))/24 ER 0 0 3 0 1 0 1 0	1 (224)) BB 1 1 1 1 1 1 0 2 0	1 50 1 0 3 3 1 0 1 1	51 NP 15 20 35 21 15 34 39	W
5/28 6/3 6/6 40 M CARI IP H R ER BB K 2024 Date 2/28 3/2 3/6 3/10 3/15 3/17 3/19 3/26 4/2	vs. Georgia at North Carolina ATT AUGUSTIN EER HIGHS 2.2 6 4 3 2 3 Opponent VMI UMass G. Washington at Miami Wake Forest Wake Forest Georgetown Richmond ODU	3-7 • FR. • RHI at G. Washii at G. Washii at G. Washii at G. Washii at G. Washii at G. Washii at G. Washii 2x, last: at 3x, North C 2x, last: at Score GS 16-4 5-10 26-12 * 14-11 16-10 11-10 (10) 15-6 15-5 4-0	2.1 P ngto ngto ngto Louis aroli Miar IP 1.0 0.1 2.2 1.2 1.0 1.0 3.0 1.0	4 n (3) n (3) svillina (ni (3) H 0 2 6 2 2 1 1 1 1 1	3 /6/ /6/ /6/ e (4, 4/4 3/10 R 0 0 4 0 1 0 1 0 0 1 0 0	2 24) 24) /14/ /23))/24 ER 0 0 3 0 1 0 1 0 0 1 0 0	1 (224))) BBB 1 1 1 1 1 1 0 2 0 2	1 50 1 0 3 1 0 1 1 2	51 NP 15 20 35 21 15 34 39 25	W
5/28 6/3 6/6 40 M CARI IP H R ER BB K 2024 Date 2/28 3/6 3/10 3/15 3/17 3/19 3/26 4/2 4/9	vs. Georgia at North Carolina ATT AUGUSTIN EER HIGHS 2.2 6 4 3 2 3 Opponent VMI UMass G. Washington at Miami Wake Forest Wake Forest Wake Forest Georgetown Richmond ODU VCU	3-7 • FR. • RHI at G. Washii at G. Washii at G. Washii 2x, last: at 3x, North C 2x, last: at Score GS 16-4 5-10 26-12 * 14-11 16-10 11-10 (10) 15-6 15-5 4-0 8-4	2.1 ngtoi ngtoi Louis aroli Miar IP 1.0 0.1 2.2 1.2 1.0 1.0 1.0 1.0 1.0 1.0 1.0 1.0	4 n (3) n (3) n (3) svillena (ni (3) B 0 2 6 2 2 1 1 1 1 1 1 1	3 /6/ /6/ /6/ /6/ /6/ /6/ /6/ /6/ /6/ /6	2 24) 24) /14/ /23))/24 ER 0 0 3 0 1 0 1 0 0 0 0 0 0 0 0 0 0 0 0 0	1 (224))) BBB 1 1 1 1 1 1 0 2 0 2 0	1 SO 1 0 3 1 0 1 1 2 2	51 NP 15 20 35 21 15 34 39 25 16	W
5/28 6/3 6/6 40 M CARI IP H R ER BB K 2024 Date 2/28 3/2 3/6 3/10 3/15 3/17 3/19 3/26 4/2	vs. Georgia at North Carolina ATT AUGUSTIN EER HIGHS 2.2 6 4 3 2 3 Opponent VMI UMass G. Washington at Miami Wake Forest Wake Forest Georgetown Richmond ODU	3-7 • FR. • RHI at G. Washii at G. Washii at G. Washii at G. Washii at G. Washii at G. Washii at G. Washii 2x, last: at 3x, North C 2x, last: at Score GS 16-4 5-10 26-12 * 14-11 16-10 11-10 (10) 15-6 15-5 4-0	2.1 P ngto ngto ngto Louis aroli Miar IP 1.0 0.1 2.2 1.2 1.0 1.0 3.0 1.0	4 n (3 n (3 svill n (3	3 /6/ /6/ /6/ e (4, 4/4 3/10 R 0 0 4 0 1 0 1 0 0 1 0 0	2 24) 24) /14/ /23))/24 ER 0 0 3 0 1 0 1 0 0 1 0 0	1 (224))) BBB 1 1 1 1 1 1 0 2 0 2	1 50 1 0 3 1 0 1 1 2	51 NP 15 20 35 21 15 34 39 25	DEC

CARE	ER HIGHS									
IP	1.2	2x, last: vs	. NJIT	(2)	/20/	/22)				
Н	1	12x, last: v	s. NJ	IT (2	2/20)/22)			
R	2	Pitt (3/21,	/21)		,	,	,			
ER	1	6x, last: at	Bost	on (Colle	ege (5/22	2/21)	
BB	2	2x, last: Lil	perty	(4/	27/	21)	,	,	,	
K	5	vs. NJIT (2,	/20/2	22)						
2022										
Date	Opponent	Score GS	IP	H	R	ER	BB	SO	NP	DEC
2/20	vs. NJIT	8-3	1.2	1	0	0	0	5	25	
2021										
Date	Opponent	Score GS	IP	H	R	ER	BB	SO	NP	DEC
2/20	UConn	9-10	0.0	1	0	0	2	0	12	
2/23	VMI	14-5	1.1	0	0	0	0	3	19	
2/27	at North Carolina	1-2	0.0	0	0	0	0	0	1	
3/3	G. Washington	11-1	0.0	0	0	0	1	0	6	
3/6	at Florida St.	4-9	1.0	1	0	0	0	1	23	
3/14	Notre Dame	4-12	1.0	1	1	1	1	2	27	
3/21	Pitt	2-6	1.1	1	2	1	0	1	29	
3/24	at Liberty	2-10	1.1	0	0	0	0	2	19	
3/26	Miami	6-8	0.1	1	1	1	0	0	15	
3/30	at G. Washington	7-2	0.1	1	1	1	0	0	3	
4/6	William & Mary	7-6 (12)	0.2	0	0	0	2	0	21	
'	at Clemson	6-5	0.0	-	0	0	0	0	6	
·	Louisville	5-9	1.0	-	0	0	0	1	19	
4/20		3-5	1.2	-	1	1	0	1	30	
4/27		6-5		1	0	0	2	3	32	
5/22	at Boston Coll	6-8	0.0	1	1	1	0	0	2	
48 PA	TRIC MENK · I	R. · LHP								
CARE	ER HIGHS									
IP	1.0	2x, last: at	Louis	svill	e (4	/12/	(24)			

VAI		
IP	1.0	2x, last: at Louisville (4/12/24)
Η		
R		
ER		
BB	1	Georgetown (3/19/24)
K	1	Georgetown (3/19/24)

	2022
--	------

1	Date	Opponent	Score GS	IP	H	R	ER	BB	SO	NP DEC
3	3/19	Georgetown	15-6	1.0	0	0	0	1	1	18
4	1/12	Georgetown at Louisville	21-3	1.0	0	0	0	0	0	12

2024 GAME-BY-GAME LINEUPS (BY BATTING ORDER)

			(
Date	Opponent	1	2	3	4	5	6	7	8	9
2/16	Hofstra	O'Ferrall	Stephan	Anderson	Ford	Saucke	Didawick	Ference	Godbout	Becker
2/17	Hofstra	O'Ferrall	Stephan	Anderson	Ford	Saucke	Didawick	Becker	Hanson	Whalen
2/18	Hofstra	O'Ferrall	Stephan	Anderson	Ford	Saucke	Didawick	Hanson	Godbout	Whalen
2/21	ODU	O'Ferrall	Stephan	Anderson	Ford	Saucke	Didawick	Ference	Godbout	Becker
2/23	vs. Wichita St.	O'Ferrall	Stephan	Anderson	Ford	Saucke	Didawick	Godbout	Hanson	Whalen
2/24	vs. Iowa	O'Ferrall	Stephan	Anderson	Ford	Saucke	Didawick	Godbout	Ference	Becker
2/25	vs. Auburn	O'Ferrall	Stephan	Anderson	Ford	Saucke	Didawick	Godbout	Hanson	Whalen
2/28	VMI	O'Ferrall	Stephan	Ford	Anderson	Saucke	Didawick	Godbout	Ference	Becker
3/1	UMass	O'Ferrall	Stephan	Ford	Anderson	Saucke	Didawick	Godbout	Hanson	Whalen
3/2	UMass	O'Ferrall	Stephan	Ford	Anderson	Saucke	Didawick	Godbout	Ference	Becker
3/3	UMass	O'Ferrall	Whalen	Stephan	Ford	Saucke	Didawick	Godbout	Anderson	Becker
3/5	Penn State	O'Ferrall	Stephan	Ford	Anderson	Saucke	Didawick	Godbout	Hanson	Whalen
3/6	G. Washington	O'Ferrall	Stephan	Ford	Anderson	Saucke	Didawick	Godbout	Ference	Becker
3/8	at Miami	O'Ferrall	Stephan	Ford	Anderson	Saucke	Didawick	Ference	Becker	Hanson
3/9	at Miami	O'Ferrall	Whalen	Stephan	Ford	Saucke	Didawick	Godbout	Anderson	Hanson
3/10	at Miami	O'Ferrall	Whalen	Stephan	Ford	Saucke	Didawick	Godbout	Anderson	Hanson
3/12	William & Mary	O'Ferrall	Stephan	Saucke	Ford	Didawick	Godbout	Anderson	Ference	Becker
3/15	Wake Forest	O'Ferrall	Whalen	Saucke	Ford	Didawick	Godbout	Ference	Anderson	Hanson
3/16	Wake Forest	O'Ferrall	Stephan	Saucke	Ford	Didawick	Godbout	Anderson	Becker	Whalen
3/17	Wake Forest	O'Ferrall	Whalen	Saucke	Ford	Didawick	Godbout	Ference	Anderson	Hanson
3/19	Georgetown	O'Ferrall	Whalen	Saucke	Ford	Didawick	Godbout	Ference	Anderson	Becker
3/22	at Pitt	O'Ferrall	Stephan	Saucke	Ford	Didawick	Godbout	Ference	Anderson	Becker
3/23	at Pitt	O'Ferrall	Whalen	Saucke	Ford	Didawick	Ference	Godbout	Anderson	Becker
3/24	at Pitt	O'Ferrall	Stephan	Saucke	Ford	Didawick	Ference	Godbout	Anderson	Hanson
3/26	Richmond	O'Ferrall	Stephan	Saucke	Ford	Didawick	Ference	Godbout	Anderson	Becker
3/28	at Duke	O'Ferrall	Whalen	Saucke	Ford	Didawick	Ference	Godbout	Anderson	Hanson
3/29	at Duke	O'Ferrall	Stephan	Saucke	Ford	Didawick	Ference	Godbout	Anderson	Becker
3/30	at Duke	O'Ferrall	Whalen	Saucke	Ford	Didawick	Ference	Godbout	Anderson	Hanson
4/2	ODU	O'Ferrall	Ference	Saucke	Didawick	Ford	Godbout	Stephan	Anderson	Hanson
4/4	North Carolina	O'Ferrall	Whalen	Saucke	Ford	Didawick	Ference	Anderson	Hanson	Becker
4/5	North Carolina	O'Ferrall	Stephan	Saucke	Ford	Didawick	Ference	Anderson	Hanson	Becker
4/6	North Carolina	O'Ferrall	Whalen	Saucke	Ford	Didawick	Ference	Anderson	Hanson	Becker
4/9	VCU	O'Ferrall	Stephan	Saucke	Ford	Didawick	Ference	Anderson	Hanson	Becker
4/12	at Louisville	O'Ferrall	Whalen	Saucke	Ford	Didawick	Ference	Anderson	Hanson	Becker
4/13	at Louisville	O'Ferrall	Whalen	Saucke	Ford	Didawick	Ference	Anderson	Hanson	Becker
4/14	at Louisville	O'Ferrall	Anderson	Saucke	Ford	Didawick	Ference	Stephan	Hanson	Becker
4/16	vs. ODU	O'Ferrall	Anderson	Saucke	Ford	Didawick	Ference	Stephan	Hanson	Becker
4/10										

No. of lineup combinations: 24

2024 GAME-BY-GAME LINEUPS (BY POSITION)

2/16HofstraFerenceAndersonGodboutO'FerrallBeckerStephanDidawickSauckeFord2/17HofstraAndersonFordHansonO'FerrallBeckerDidawickWhalenSauckeStephan2/18HofstraAndersonFordGodboutO'FerrallHansonDidawickWhalenSauckeStephan2/14DDUFerenceAndersonGodboutO'FerrallHansonDidawickWhalenSauckeStephan2/23vs. Wichita StateAndersonFordGodboutO'FerrallHansonDidawickWhalenSauckeStephan2/24vs. IowaFerenceAndersonGodboutO'FerrallHansonDidawickWhalenSauckeFord2/25vs. AuburnAndersonFordGodboutO'FerrallHansonDidawickWhalenSauckeStephan2/26vs. AuburnAndersonFordGodboutO'FerrallHansonDidawickWhalenSauckeStephan3/1UMassAndersonFordGodboutO'FerrallHansonDidawickWhalenSauckeStephan3/2UMassAndersonFordGodboutO'FerrallHansonDidawickWhalenSauckeStephan3/3UMassAndersonFordGodboutO'FerrallBeckerStephanDidawickSauckeStephan3/5Penn StateAnderson
2/18HofstraAndersonFordGodboutO'FerrallHansonDidawickWhalenSauckeStephan2/21ODUFerenceAndersonGodboutO'FerrallBeckerStephanDidawickWhalenSauckeStephan2/23vs. Nichita StateAndersonFordGodboutO'FerrallHansonDidawickWhalenSauckeStephan2/24vs. IowaFerenceAndersonGodboutO'FerrallHansonDidawickWhalenSauckeStephan2/25vs. AuburnAndersonFordGodboutO'FerrallHansonDidawickWhalenSauckeStephan2/28VMIFerenceAndersonGodboutO'FerrallBeckerStephanDidawickSauckeFord3/1UMassAndersonFordGodboutO'FerrallBeckerStephanDidawickSauckeAnderson3/2UMassAndersonFordGodboutO'FerrallBeckerStephanDidawickSauckeStephan3/3UMassAndersonFordGodboutO'FerrallBeckerStephanDidawickSauckeStephan3/5Penn StateAndersonFordGodboutO'FerrallHansonDidawickWhalenSauckeAnderson3/6G. WashingtonFerenceFordGodboutO'FerrallHansonDidawickWhalenSauckeStephan3/10at Mia
2/21ODUFerenceAndersonGodboutO'FerrallBeckerStephanDidawickSauckeFord2/23vs. Wichita StateAndersonFordGodboutO'FerrallHansonDidawickWhalenSauckeStephan2/24vs. IowaFerenceAndersonGodboutO'FerrallHansonStephanDidawickWhalenSauckeFord2/25vs. AuburnAndersonFordGodboutO'FerrallHansonDidawickWhalenSauckeFord2/28VMIFerenceAndersonGodboutO'FerrallBeckerStephanDidawickSauckeFord3/1UMassAndersonFordGodboutO'FerrallBeckerStephanDidawickSauckeStephan3/2UMassAndersonFordGodboutO'FerrallBeckerStephanDidawickSauckeStephan3/3UMassAndersonFordGodboutO'FerrallBeckerStephanDidawickSauckeStephan3/4UMassAndersonFordGodboutO'FerrallBeckerStephanDidawickSauckeAnderson3/5Penn StateAndersonFordGodboutO'FerrallHansonDidawickWhalenSauckeAnderson3/6G. WashingtonFerenceFordGodboutO'FerrallHansonDidawickWhalenSauckeAnderson3/10at Miami <t< td=""></t<>
2/23vs. Wichita StateAndersonFordGodboutO'FerrallHansonDidawickWhalenSauckeStephan2/24vs. IowaFerenceAndersonGodboutO'FerrallHansonStephanDidawickSauckeFord2/25vs. AuburnAndersonFordGodboutO'FerrallHansonDidawickWhalenSauckeStephan2/25vs. AuburnAndersonFordGodboutO'FerrallHansonDidawickWhalenSauckeStephan2/28VMIFerenceAndersonFordGodboutO'FerrallBeckerStephanDidawickSauckeFord3/1UMassAndersonFordGodboutO'FerrallBeckerStephanDidawickSauckeAnderson3/2UMassAndersonFordGodboutO'FerrallBeckerStephanDidawickSauckeAnderson3/3UMassAndersonFordGodboutO'FerrallBeckerStephanDidawickSauckeStephan3/6G. WashingtonFerenceFordGodboutO'FerrallHansonStephanDidawickSauckeFord3/9at MiamiAndersonFordGodboutO'FerrallHansonDidawickWhalenSauckeStephan3/10at MiamiAndersonFordGodboutO'FerrallHansonDidawickWhalenSauckeAnderson3/12William &
2/24vs. IowaFerenceAndersonGodboutO'FerrallHansonStephanDidawickSauckeFord2/25vs. AuburnAndersonFordGodboutO'FerrallHansonDidawickWhalenSauckeStephan2/28VMIFerenceAndersonGodboutO'FerrallBeckerStephanDidawickWhalenSauckeFord3/1UMassAndersonFordGodboutO'FerrallBeckerStephanDidawickWalenSauckeStephan3/2UMassAndersonFordGodboutO'FerrallBeckerStephanDidawickSauckeAnderson3/3UMassAndersonFordGodboutO'FerrallBeckerStephanDidawickSauckeAnderson3/3UMassAndersonFordGodboutO'FerrallBeckerStephanDidawickSauckeStephan3/5Penn StateAndersonFordGodboutO'FerrallHansonDidawickWhalenSauckeStephan3/6G. WashingtonFerenceFordGodboutO'FerrallHansonDidawickWhalenSauckeFord3/9at MiamiAndersonFordGodboutO'FerrallHansonDidawickWhalenSauckeAnderson3/10at MiamiAndersonFordGodboutO'FerrallHansonDidawickWhalenSauckeAnderson3/12Willia
2/25vs. AuburnAndersonFordGodboutO'FerrallHansonDidawickWhalenSauckeStephan2/28VMIFerenceAndersonGodboutO'FerrallBeckerStephanDidawickSauckeFord3/1UMassAndersonFordGodboutO'FerrallHansonDidawickWhalenSauckeStephan3/2UMassAndersonFordGodboutO'FerrallBeckerStephanDidawickSauckeAnderson3/3UMassAndersonFordGodboutO'FerrallBeckerStephanDidawickWhalenSauckeStephan3/3UMassAndersonFordGodboutO'FerrallBeckerDidawickWhalenSauckeStephan3/5Penn StateAndersonFordGodboutO'FerrallHansonDidawickWhalenSauckeStephan3/6G. WashingtonFerenceFordGodboutO'FerrallHansonDidawickSauckeAnderson3/8at MiamiAndersonFordGodboutO'FerrallHansonDidawickWhalenSauckeStephan3/10at MiamiAndersonFordGodboutO'FerrallHansonDidawickWhalenSauckeAnderson3/12William & MaryFerenceFordGodboutO'FerrallHansonDidawickWhalenSauckeAnderson3/15Wake ForestAnderson </td
2/28VMIFerenceAndersonGodboutO'FerrallBeckerStephanDidawickSauckeFord3/1UMassAndersonFordGodboutO'FerrallHansonDidawickWhalenSauckeStephan3/2UMassFerenceFordGodboutO'FerrallBeckerStephanDidawickSauckeAnderson3/3UMassAndersonFordGodboutO'FerrallBeckerDidawickWhalenSauckeStephan3/5Penn StateAndersonFordGodboutO'FerrallBeckerDidawickWhalenSauckeStephan3/6G. WashingtonFerenceFordGodboutO'FerrallBeckerStephanDidawickSauckeAnderson3/8at MiamiFerenceAndersonBeckerO'FerrallHansonDidawickWhalenSauckeFord3/9at MiamiAndersonFordGodboutO'FerrallHansonDidawickWhalenSauckeStephan3/10at MiamiAndersonFordGodboutO'FerrallHansonDidawickWhalenSauckeStephan3/12William & MaryFerenceFordGodboutO'FerrallHansonDidawickWhalenSauckeAnderson3/15Wake ForestFerenceFordGodboutO'FerrallHansonDidawickWhalenSauckeAnderson3/16Wake ForestAnderson<
3/1UMassAndersonFordGodboutO'FerrallHansonDidawickWhalenSauckeStephan3/2UMassFerenceFordGodboutO'FerrallBeckerStephanDidawickSauckeAnderson3/3UMassAndersonFordGodboutO'FerrallBeckerDidawickWhalenSauckeStephan3/5Penn StateAndersonFordGodboutO'FerrallHansonDidawickWhalenSauckeStephan3/6G. WashingtonFerenceFordGodboutO'FerrallHansonDidawickWhalenSauckeAnderson3/8at MiamiFerenceAndersonBeckerO'FerrallHansonDidawickWhalenSauckeFord3/9at MiamiAndersonFordGodboutO'FerrallHansonDidawickWhalenSauckeStephan3/10at MiamiAndersonFordGodboutO'FerrallHansonDidawickWhalenSauckeStephan3/12William & MaryFerenceFordGodboutO'FerrallHansonDidawickWhalenSauckeAnderson3/15Wake ForestAndersonFordGodboutO'FerrallHansonDidawickWhalenSauckeAnderson3/16Wake ForestAndersonFordGodboutO'FerrallBeckerDidawickWhalenSauckeAnderson3/17Wake ForestF
3/2UMassFerenceFordGodboutO'FerrallBeckerStephanDidawickSauckeAnderson3/3UMassAndersonFordGodboutO'FerrallBeckerDidawickWhalenSauckeStephan3/5Penn StateAndersonFordGodboutO'FerrallHansonDidawickWhalenSauckeStephan3/6G. WashingtonFerenceFordGodboutO'FerrallBeckerStephanDidawickSauckeAnderson3/8at MiamiFerenceAndersonBeckerO'FerrallHansonStephanDidawickSauckeFord3/9at MiamiAndersonFordGodboutO'FerrallHansonDidawickWhalenSauckeStephan3/10at MiamiAndersonFordGodboutO'FerrallHansonDidawickWhalenSauckeStephan3/12William & MaryFerenceFordGodboutO'FerrallBeckerStephanDidawickSauckeAnderson3/15Wake ForestFerenceFordGodboutO'FerrallBeckerDidawickWhalenSauckeAnderson3/16Wake ForestAndersonFordGodboutO'FerrallBeckerDidawickWhalenSauckeAnderson3/17Wake ForestFerenceFordGodboutO'FerrallBeckerDidawickWhalenSauckeAnderson3/19Georgetown </td
3/3UMassAndersonFordGodboutO'FerrallBeckerDidawickWhalenSauckeStephan3/5Penn StateAndersonFordGodboutO'FerrallHansonDidawickWhalenSauckeStephan3/6G. WashingtonFerenceFordGodboutO'FerrallBeckerStephanDidawickWhalenSauckeAnderson3/8at MiamiFerenceAndersonBeckerO'FerrallHansonStephanDidawickSauckeFord3/9at MiamiAndersonFordGodboutO'FerrallHansonDidawickWhalenSauckeStephan3/10at MiamiAndersonFordGodboutO'FerrallHansonDidawickWhalenSauckeStephan3/12William & MaryFerenceFordGodboutO'FerrallBeckerStephanDidawickWhalenSauckeAnderson3/15Wake ForestFerenceFordGodboutO'FerrallBeckerStephanDidawickWhalenSauckeAnderson3/16Wake ForestFerenceFordGodboutO'FerrallBeckerDidawickWhalenSauckeAnderson3/17Wake ForestFerenceFordGodboutO'FerrallBeckerDidawickWhalenSauckeAnderson3/19GeorgetownAndersonFordGodboutO'FerrallBeckerDidawickWhalenSaucke
3/5Penn StateAndersonFordGodboutO'FerrallHansonDidawickWhalenSauckeStephan3/6G. WashingtonFerenceFordGodboutO'FerrallBeckerStephanDidawickSauckeAnderson3/8at MiamiFerenceAndersonBeckerO'FerrallHansonStephanDidawickSauckeFord3/9at MiamiAndersonFordGodboutO'FerrallHansonDidawickWhalenSauckeStephan3/10at MiamiAndersonFordGodboutO'FerrallHansonDidawickWhalenSauckeStephan3/10at MiamiAndersonFordGodboutO'FerrallHansonDidawickWhalenSauckeStephan3/12William & MaryFerenceFordGodboutO'FerrallBeckerStephanDidawickSauckeAnderson3/15Wake ForestFerenceFordGodboutO'FerrallBeckerDidawickWhalenSauckeAnderson3/16Wake ForestAndersonFordGodboutO'FerrallBeckerDidawickWhalenSauckeAnderson3/17Wake ForestFerenceFordGodboutO'FerrallBeckerDidawickWhalenSauckeAnderson3/19GeorgetownAndersonFordGodboutO'FerrallBeckerStephanDidawickSauckeAnderson3/23a
3/6G. WashingtonFerenceFordGodboutO'FerrallBeckerStephanDidawickSauckeAnderson3/8at MiamiFerenceAndersonBeckerO'FerrallHansonStephanDidawickSauckeFord3/9at MiamiAndersonFordGodboutO'FerrallHansonDidawickWhalenSauckeStephan3/10at MiamiAndersonFordGodboutO'FerrallHansonDidawickWhalenSauckeStephan3/12William & MaryFerenceFordGodboutO'FerrallBeckerStephanDidawickWhalenSauckeAnderson3/15Wake ForestFerenceFordGodboutO'FerrallBeckerStephanDidawickWhalenSauckeAnderson3/16Wake ForestAndersonFordGodboutO'FerrallBeckerDidawickWhalenSauckeAnderson3/17Wake ForestAndersonFordGodboutO'FerrallBeckerDidawickWhalenSauckeAnderson3/19GeorgetownAndersonFordGodboutO'FerrallBeckerDidawickWhalenSauckeAnderson3/22at PittFerenceFordGodboutO'FerrallBeckerDidawickWhalenSauckeAnderson3/23at PittAndersonFordGodboutO'FerrallBeckerDidawickWhalenSauckeAnderson
3/8at MiamiFerenceAndersonBeckerO'FerrallHansonStephanDidawickSauckeFord3/9at MiamiAndersonFordGodboutO'FerrallHansonDidawickWhalenSauckeStephan3/10at MiamiAndersonFordGodboutO'FerrallHansonDidawickWhalenSauckeStephan3/10at MiamiAndersonFordGodboutO'FerrallHansonDidawickWhalenSauckeStephan3/12William & MaryFerenceFordGodboutO'FerrallBeckerStephanDidawickSauckeAnderson3/15Wake ForestFerenceFordGodboutO'FerrallBeckerDidawickWhalenSauckeAnderson3/16Wake ForestAndersonFordGodboutO'FerrallBeckerDidawickWhalenSauckeAnderson3/17Wake ForestFerenceFordGodboutO'FerrallBeckerDidawickWhalenSauckeAnderson3/19GeorgetownAndersonFordGodboutO'FerrallBeckerDidawickWhalenSauckeAnderson3/22at PittFerenceFordGodboutO'FerrallBeckerStephanDidawickSauckeAnderson3/23at PittAndersonFordGodboutO'FerrallBeckerDidawickWhalenSauckeFerence3/24at Pitt </td
3/9at MiamiAndersonFordGodboutO'FerrallHansonDidawickWhalenSauckeStephan3/10at MiamiAndersonFordGodboutO'FerrallHansonDidawickWhalenSauckeStephan3/12William & MaryFerenceFordGodboutO'FerrallBeckerStephanDidawickWhalenSauckeAnderson3/15Wake ForestFerenceFordGodboutO'FerrallBeckerStephanDidawickWhalenSauckeAnderson3/16Wake ForestAndersonFordGodboutO'FerrallBeckerDidawickWhalenSauckeStephan3/17Wake ForestFerenceFordGodboutO'FerrallBeckerDidawickWhalenSauckeAnderson3/19GeorgetownAndersonFordGodboutO'FerrallBeckerDidawickWhalenSauckeAnderson3/22at PittFerenceFordGodboutO'FerrallBeckerStephanDidawickSauckeAnderson3/23at PittAndersonFordGodboutO'FerrallBeckerStephanDidawickWhalenSauckeAnderson3/24at PittFerenceFordGodboutO'FerrallBeckerDidawickWhalenSauckeAnderson3/24at PittFerenceFordGodboutO'FerrallBeckerDidawickWhalenSauckeFe
3/10at MiamiAndersonFordGodboutO'FerrallHansonDidawickWhalenSauckeStephan3/12William & MaryFerenceFordGodboutO'FerrallBeckerStephanDidawickSauckeAnderson3/15Wake ForestFerenceFordGodboutO'FerrallHansonDidawickWhalenSauckeAnderson3/15Wake ForestAndersonFordGodboutO'FerrallHansonDidawickWhalenSauckeAnderson3/16Wake ForestAndersonFordGodboutO'FerrallBeckerDidawickWhalenSauckeStephan3/17Wake ForestFerenceFordGodboutO'FerrallBeckerDidawickWhalenSauckeAnderson3/19GeorgetownAndersonFordGodboutO'FerrallBeckerDidawickWhalenSauckeAnderson3/22at PittFerenceFordGodboutO'FerrallBeckerStephanDidawickSauckeAnderson3/23at PittAndersonFordGodboutO'FerrallBeckerDidawickWhalenSauckeFerence3/24at PittFerenceFordGodboutO'FerrallBeckerDidawickWhalenSauckeFerence3/24at PittFerenceFordGodboutO'FerrallBeckerDidawickWhalenSauckeAnderson
3/12William & MaryFerenceFordGodboutO'FerrallBeckerStephanDidawickSauckeAnderson3/15Wake ForestFerenceFordGodboutO'FerrallHansonDidawickWhalenSauckeAnderson3/16Wake ForestAndersonFordGodboutO'FerrallBeckerDidawickWhalenSauckeAnderson3/16Wake ForestAndersonFordGodboutO'FerrallBeckerDidawickWhalenSauckeAnderson3/17Wake ForestFerenceFordGodboutO'FerrallBeckerDidawickWhalenSauckeAnderson3/19GeorgetownAndersonFordGodboutO'FerrallBeckerDidawickWhalenSauckeFerence3/22at PittFerenceFordGodboutO'FerrallBeckerStephanDidawickSauckeAnderson3/23at PittAndersonFordGodboutO'FerrallBeckerDidawickWhalenSauckeFerence3/24at PittFerenceFordGodboutO'FerrallBeckerDidawickWhalenSauckeFerence3/24at PittFerenceFordGodboutO'FerrallBeckerDidawickWhalenSauckeAnderson
3/15Wake ForestFerenceFordGodboutO'FerrallHansonDidawickWhalenSauckeAnderson3/16Wake ForestAndersonFordGodboutO'FerrallBeckerDidawickWhalenSauckeStephan3/17Wake ForestFerenceFordGodboutO'FerrallBeckerDidawickWhalenSauckeAnderson3/19GeorgetownAndersonFordGodboutO'FerrallBeckerDidawickWhalenSauckeFerence3/22at PittFerenceFordGodboutO'FerrallBeckerStephanDidawickSauckeAnderson3/23at PittAndersonFordGodboutO'FerrallBeckerDidawickWhalenSauckeFerence3/24at PittFerenceFordGodboutO'FerrallBeckerDidawickWhalenSauckeFerence3/24at PittFerenceFordGodboutO'FerrallBeckerDidawickSauckeAnderson
3/16Wake ForestAndersonFordGodboutO'FerrallBeckerDidawickWhalenSauckeStephan3/17Wake ForestFerenceFordGodboutO'FerrallBeckerDidawickWhalenSauckeAnderson3/19GeorgetownAndersonFordGodboutO'FerrallBeckerDidawickWhalenSauckeFerence3/22at PittFerenceFordGodboutO'FerrallBeckerStephanDidawickSauckeAnderson3/23at PittAndersonFordGodboutO'FerrallBeckerDidawickWhalenSauckeFerence3/24at PittFerenceFordGodboutO'FerrallBeckerDidawickWhalenSauckeAnderson3/24at PittFerenceFordGodboutO'FerrallHansonStephanDidawickSauckeAnderson
3/17Wake ForestFerenceFordGodboutO'FerrallBeckerDidawickWhalenSauckeAnderson3/19GeorgetownAndersonFordGodboutO'FerrallBeckerDidawickWhalenSauckeFerence3/22at PittFerenceFordGodboutO'FerrallBeckerStephanDidawickSauckeAnderson3/23at PittAndersonFordGodboutO'FerrallBeckerDidawickWhalenSauckeFerence3/24at PittFerenceFordGodboutO'FerrallBeckerDidawickWhalenSauckeFerence3/24at PittFerenceFordGodboutO'FerrallHansonStephanDidawickSauckeAnderson
3/19GeorgetownAndersonFordGodboutO'FerrallBeckerDidawickWhalenSauckeFerence3/22at PittFerenceFordGodboutO'FerrallBeckerStephanDidawickSauckeAnderson3/23at PittAndersonFordGodboutO'FerrallBeckerDidawickWhalenSauckeFerence3/24at PittFerenceFordGodboutO'FerrallBeckerDidawickSauckeFerence3/24at PittFerenceFordGodboutO'FerrallHansonStephanDidawickSauckeAnderson
3/22 at PittFerenceFordGodboutO'FerrallBeckerStephanDidawickSauckeAnderson3/23 at PittAndersonFordGodboutO'FerrallBeckerDidawickWhalenSauckeFerence3/24 at PittFerenceFordGodboutO'FerrallHansonStephanDidawickSauckeAnderson
3/23 at PittAndersonFordGodboutO'FerrallBeckerDidawickWhalenSauckeFerence3/24 at PittFerenceFordGodboutO'FerrallHansonStephanDidawickSauckeAnderson
3/24 at Pitt Ference Ford Godbout O'Ferrall Hanson Stephan Didawick Saucke Anderson
3/26 Richmond Anderson Ford Godbout O'Ferrall Becker Stephan Didawick Saucke Ference
3/28 at Duke Ference Ford Godbout O'Ferrall Hanson Didawick Whalen Saucke Anderson
3/29 at Duke Anderson Ford Godbout O'Ferrall Becker Stephan Didawick Saucke Ference
3/30 at Duke Ference Ford Godbout O'Ferrall Hanson Didawick Whalen Saucke Anderson
4/2 ODU Ference Ford Godbout O'Ferrall Hanson Stephan Didawick Saucke Anderson
4/4 North Carolina Ference Ford Becker O'Ferrall Hanson Didawick Whalen Saucke Anderson
4/5 North Carolina Anderson Ford Becker O'Ferrall Hanson Stephan Didawick Saucke Ference
4/6 North Carolina Ference Ford Becker O'Ferrall Hanson Didawick Whalen Saucke Anderson
4/9 VCU Anderson Ford Becker O'Ferrall Hanson Stephan Didawick Saucke Ference
4/12 at Louisville Anderson Ford Becker O'Ferrall Hanson Didawick Whalen Saucke Ference
4/13 at Louisville Ference Ford Becker O'Ferrall Hanson Didawick Whalen Saucke Anderson
4/14 at Louisville Ference Ford Becker O'Ferrall Hanson Stephan Didawick Saucke Anderson
4/16 vs. ODU Anderson Ford Becker O'Ferrall Hanson Stephan Didawick Saucke Ference
4/17 George Mason Ference Anderson Becker O'Ferrall Hanson Didawick Whalen Saucke Stephan

No. of defensive alignments: 15



2024 Virginia Baseball Season Game Highs for Virginia (as of Apr 18, 2024) (All games)



TEAM GAME HIGHS

Batting

At bats:	48	-	at George Washington (Mar 06, 2024)
Runs scored:	26	-	at George Washington (Mar 06, 2024)
Hits:	24	-	at George Washington (Mar 06, 2024)
RBIs:	25		
Doubles:	7		vs Hofstra (Feb 18, 2024)
Doubloo.	, 7		vs VMI (Feb 28, 2024)
Triplos	2		vs VCU (Apr 09, 2024)
Triples:			
	2		vs George Mason (Apr 17, 2024)
Home runs:	8		at George Washington (Mar 06, 2024)
Total bases:			at George Washington (Mar 06, 2024)
Walks:	13	-	vs Hofstra (Feb 17, 2024)
Strikeouts:	15	-	vs Iowa (Feb 24, 2024 at Jacksonville, Fla)
	15	-	vs Wake Forest (Mar 16, 2024)
Sac hits:	2	-	vs Auburn (Feb 25, 2024 at Jacksonville, Fla.)
	2		vs Massachusetts (Mar 01, 2024)
Sac flies:	2		(5 times)
Stolen bases:	5		vs Richmond (Mar 26, 2024)
Hit by pitch:	3		(9 times)
	2		
Caught stealing:			vs Georgetown (Mar 19, 2024)
	2	-	\mathbf{O}
	2		vs North Carolina (Apr 05, 2024)
Runners LOB:	16		vs Wichita St. (Feb 23, 2024 at Jacksonville, Fla.)
Hit into DP:	3	-	vs Massachusetts (Mar 02, 2024)
			Fielding
Dutautau	00		wa Wishita Ct. (Esh. 00, 0004 at Isakaan villa, Ela.)
Putouts:			vs Wichita St. (Feb 23, 2024 at Jacksonville, Fla.)
	30		vs Massachusetts (Mar 01, 2024)
	30		vs Wake Forest (Mar 17, 2024)
Assists:	15	-	vs Hofstra (Feb 18, 2024)
	15	-	vs Massachusetts (Mar 02, 2024)
	15	-	at Pittsburgh (Mar 24, 2024)
Errors:	4	-	at Louisville (Apr 13, 2024)
Passed balls:	1	-	(7 times)
DPs turned:			at Pittsburgh (Mar 24, 2024)
Di o tanioa.	•		
			Pitching
			-
Innings pitched:	10.0	-	vs Wichita St. (Feb 23, 2024 at Jacksonville, Fla.)
0 1	10.0		vs Massachusetts (Mar 01, 2024)
			vs Wake Forest (Mar 17, 2024)
Runs allowed:			at Miami (FL) (Mar 09, 2024)
Earned runs:			at Miami (FL) (Mar 09, 2024)
Walks allowed:	9		(5 times)
Strikeouts:	14		vs Wichita St. (Feb 23, 2024 at Jacksonville, Fla.)
	14		vs Old Dominion (Apr 02, 2024)
Hits allowed:			at Miami (EL) (Mar 00, 2024)
	18		at Miami (FL) (Mar 09, 2024)
Doubles allowed:	18 5		at George Washington (Mar 06, 2024)
		-	
	5 5	-	at George Washington (Mar 06, 2024)



2024 Virginia Baseball Season Game Highs for Virginia (as of Apr 18, 2024) (All games)



INDIVIDUAL GAME HIGHS

Batting

At bats: Runs scored: Hits:	5 5	-	Eric Becker at George Washington (Mar 06, 2024)
RBIs:	6 6	-	
Doubles:	3	-	Jacob Ference vs VMI (Feb 28, 2024)
Triples:	1	-	(10 times)
Home runs:	3	-	Henry Ford vs North Carolina (Apr 04, 2024)
Total bases:	12	-	Jacob Ference at Pittsburgh (Mar 22, 2024)
	12	-	Henry Ford vs North Carolina (Apr 04, 2024)
Walks:	4	-	Anthony Stephan vs Iowa (Feb 24, 2024 at Jacksonville, Fla)
Strikeouts:	3	-	(13 times)
Sac hits:	2	-	Luke Hanson vs Massachusetts (Mar 01, 2024)
Sac flies:	1	-	(24 times)
Stolen bases:	2	-	Anthony Stephan vs Hofstra (Feb 18, 2024)
	2	-	Anthony Stephan vs Auburn (Feb 25, 2024 at Jacksonville, Fla.)
	-	-	
Hit by pitch:		-	Luke Hanson vs Hofstra (Feb 17, 2024)
	2	-	
Caught stealing:	1	-	(16 times)
Runners LOB:			Èthan Anderson vs Hofstra (Feb 17, 2024)
	7		
			Fielding
Putouts:	14	_	-
Putouts:	14 14		Ethan Anderson vs Wichita St. (Feb 23, 2024 at Jacksonville, Fla.)
Putouts: Assists:		-	Ethan Anderson vs Wichita St. (Feb 23, 2024 at Jacksonville, Fla.) Jacob Ference at George Washington (Mar 06, 2024)
	14 7	-	Ethan Anderson vs Wichita St. (Feb 23, 2024 at Jacksonville, Fla.) Jacob Ference at George Washington (Mar 06, 2024) Griff O'Ferrall vs Massachusetts (Mar 03, 2024)
Assists:	14	-	Ethan Anderson vs Wichita St. (Feb 23, 2024 at Jacksonville, Fla.) Jacob Ference at George Washington (Mar 06, 2024) Griff O'Ferrall vs Massachusetts (Mar 03, 2024) Jack O'Connor vs Hofstra (Feb 16, 2024)
Assists: Errors:	14 7 3	- - -	Ethan Anderson vs Wichita St. (Feb 23, 2024 at Jacksonville, Fla.) Jacob Ference at George Washington (Mar 06, 2024) Griff O'Ferrall vs Massachusetts (Mar 03, 2024)
Assists: Errors:	14 7 3	- - -	Ethan Anderson vs Wichita St. (Feb 23, 2024 at Jacksonville, Fla.) Jacob Ference at George Washington (Mar 06, 2024) Griff O'Ferrall vs Massachusetts (Mar 03, 2024) Jack O'Connor vs Hofstra (Feb 16, 2024)
Assists: Errors: Passed balls:	14 7 3 1	-	Ethan Anderson vs Wichita St. (Feb 23, 2024 at Jacksonville, Fla.) Jacob Ference at George Washington (Mar 06, 2024) Griff O'Ferrall vs Massachusetts (Mar 03, 2024) Jack O'Connor vs Hofstra (Feb 16, 2024) (7 times) Pitching
Assists: Errors: Passed balls: Innings pitched:	14 7 3 1 6.1	-	Ethan Anderson vs Wichita St. (Feb 23, 2024 at Jacksonville, Fla.) Jacob Ference at George Washington (Mar 06, 2024) Griff O'Ferrall vs Massachusetts (Mar 03, 2024) Jack O'Connor vs Hofstra (Feb 16, 2024) (7 times) Pitching Evan Blanco vs North Carolina (Apr 05, 2024)
Assists: Errors: Passed balls: Innings pitched: Runs allowed:	14 7 3 1 6.1 8		Ethan Anderson vs Wichita St. (Feb 23, 2024 at Jacksonville, Fla.) Jacob Ference at George Washington (Mar 06, 2024) Griff O'Ferrall vs Massachusetts (Mar 03, 2024) Jack O'Connor vs Hofstra (Feb 16, 2024) (7 times) Pitching Evan Blanco vs North Carolina (Apr 05, 2024) Jack O'Connor vs Iowa (Feb 24, 2024 at Jacksonville, Fla)
Assists: Errors: Passed balls: Innings pitched: Runs allowed: Earned runs:	14 7 3 1 6.1 8 8		Ethan Anderson vs Wichita St. (Feb 23, 2024 at Jacksonville, Fla.) Jacob Ference at George Washington (Mar 06, 2024) Griff O'Ferrall vs Massachusetts (Mar 03, 2024) Jack O'Connor vs Hofstra (Feb 16, 2024) (7 times) Pitching Evan Blanco vs North Carolina (Apr 05, 2024) Jack O'Connor vs Iowa (Feb 24, 2024 at Jacksonville, Fla) Jack O'Connor vs Iowa (Feb 24, 2024 at Jacksonville, Fla)
Assists: Errors: Passed balls: Innings pitched: Runs allowed:	14 7 3 1 6.1 8 8 5		Ethan Anderson vs Wichita St. (Feb 23, 2024 at Jacksonville, Fla.) Jacob Ference at George Washington (Mar 06, 2024) Griff O'Ferrall vs Massachusetts (Mar 03, 2024) Jack O'Connor vs Hofstra (Feb 16, 2024) (7 times) Pitching Evan Blanco vs North Carolina (Apr 05, 2024) Jack O'Connor vs Iowa (Feb 24, 2024 at Jacksonville, Fla) Jack O'Connor vs Iowa (Feb 24, 2024 at Jacksonville, Fla) Jay Woolfolk vs Hofstra (Feb 18, 2024)
Assists: Errors: Passed balls: Innings pitched: Runs allowed: Earned runs: Walks allowed:	14 7 3 1 6.1 8 5 5		Ethan Anderson vs Wichita St. (Feb 23, 2024 at Jacksonville, Fla.) Jacob Ference at George Washington (Mar 06, 2024) Griff O'Ferrall vs Massachusetts (Mar 03, 2024) Jack O'Connor vs Hofstra (Feb 16, 2024) (7 times) Pitching Evan Blanco vs North Carolina (Apr 05, 2024) Jack O'Connor vs Iowa (Feb 24, 2024 at Jacksonville, Fla) Jack O'Connor vs Iowa (Feb 24, 2024 at Jacksonville, Fla) Jack O'Connor vs Iowa (Feb 18, 2024) Cullen McKay at Duke (Mar 28, 2024)
Assists: Errors: Passed balls: Innings pitched: Runs allowed: Earned runs: Walks allowed: Strikeouts:	14 7 3 1 6.1 8 8 5 5 11	· · · · · · · · · · · · · · · · · · ·	Ethan Anderson vs Wichita St. (Feb 23, 2024 at Jacksonville, Fla.) Jacob Ference at George Washington (Mar 06, 2024) Griff O'Ferrall vs Massachusetts (Mar 03, 2024) Jack O'Connor vs Hofstra (Feb 16, 2024) (7 times) Pitching Evan Blanco vs North Carolina (Apr 05, 2024) Jack O'Connor vs Iowa (Feb 24, 2024 at Jacksonville, Fla) Jack O'Connor vs Iowa (Feb 24, 2024 at Jacksonville, Fla) Jack O'Connor vs Iowa (Feb 18, 2024) Cullen McKay at Duke (Mar 28, 2024) Evan Blanco at Louisville (Apr 12, 2024)
Assists: Errors: Passed balls: Innings pitched: Runs allowed: Earned runs: Walks allowed: Strikeouts: Hits allowed:	14 7 3 1 6.1 8 5 5 11 8		Ethan Anderson vs Wichita St. (Feb 23, 2024 at Jacksonville, Fla.) Jacob Ference at George Washington (Mar 06, 2024) Griff O'Ferrall vs Massachusetts (Mar 03, 2024) Jack O'Connor vs Hofstra (Feb 16, 2024) (7 times) Pitching Evan Blanco vs North Carolina (Apr 05, 2024) Jack O'Connor vs Iowa (Feb 24, 2024 at Jacksonville, Fla) Jack O'Connor vs Iowa (Feb 24, 2024 at Jacksonville, Fla) Jack O'Connor vs Iowa (Feb 18, 2024) Cullen McKay at Duke (Mar 28, 2024) Evan Blanco at Louisville (Apr 12, 2024) (4 times)
Assists: Errors: Passed balls: Innings pitched: Runs allowed: Earned runs: Walks allowed: Strikeouts:	14 7 3 1 6.1 8 5 5 11 8 3		Ethan Anderson vs Wichita St. (Feb 23, 2024 at Jacksonville, Fla.) Jacob Ference at George Washington (Mar 06, 2024) Griff O'Ferrall vs Massachusetts (Mar 03, 2024) Jack O'Connor vs Hofstra (Feb 16, 2024) (7 times) Pitching Evan Blanco vs North Carolina (Apr 05, 2024) Jack O'Connor vs Iowa (Feb 24, 2024 at Jacksonville, Fla) Jack O'Connor vs Iowa (Feb 24, 2024 at Jacksonville, Fla) Jack O'Connor vs Iowa (Feb 18, 2024) Cullen McKay at Duke (Mar 28, 2024) Evan Blanco at Louisville (Apr 12, 2024) (4 times) Jack O'Connor vs Iowa (Feb 24, 2024 at Jacksonville, Fla)
Assists: Errors: Passed balls: Innings pitched: Runs allowed: Earned runs: Walks allowed: Strikeouts: Hits allowed: Doubles allowed:	14 7 3 1 6.1 8 5 5 11 8 3 3		Ethan Anderson vs Wichita St. (Feb 23, 2024 at Jacksonville, Fla.) Jacob Ference at George Washington (Mar 06, 2024) Griff O'Ferrall vs Massachusetts (Mar 03, 2024) Jack O'Connor vs Hofstra (Feb 16, 2024) (7 times) Pitching Evan Blanco vs North Carolina (Apr 05, 2024) Jack O'Connor vs Iowa (Feb 24, 2024 at Jacksonville, Fla) Jack O'Connor vs Iowa (Feb 24, 2024 at Jacksonville, Fla) Jack O'Connor vs Iowa (Feb 18, 2024) Cullen McKay at Duke (Mar 28, 2024) Evan Blanco at Louisville (Apr 12, 2024) (4 times) Jack O'Connor vs Iowa (Feb 24, 2024 at Jacksonville, Fla) Matt Augustin at George Washington (Mar 06, 2024)
Assists: Errors: Passed balls: Innings pitched: Runs allowed: Earned runs: Walks allowed: Strikeouts: Hits allowed: Doubles allowed: Triples allowed:	14 7 3 1 6.1 8 5 5 11 8 3 3 2		Ethan Anderson vs Wichita St. (Feb 23, 2024 at Jacksonville, Fla.) Jacob Ference at George Washington (Mar 06, 2024) Griff O'Ferrall vs Massachusetts (Mar 03, 2024) Jack O'Connor vs Hofstra (Feb 16, 2024) (7 times) Pitching Evan Blanco vs North Carolina (Apr 05, 2024) Jack O'Connor vs Iowa (Feb 24, 2024 at Jacksonville, Fla) Jack O'Connor vs Iowa (Feb 24, 2024 at Jacksonville, Fla) Jay Woolfolk vs Hofstra (Feb 18, 2024) Cullen McKay at Duke (Mar 28, 2024) Evan Blanco at Louisville (Apr 12, 2024) (4 times) Jack O'Connor vs Iowa (Feb 24, 2024 at Jacksonville, Fla) Matt Augustin at George Washington (Mar 06, 2024) Jack O'Connor vs Iowa (Feb 24, 2024 at Jacksonville, Fla)
Assists: Errors: Passed balls: Innings pitched: Runs allowed: Earned runs: Walks allowed: Strikeouts: Hits allowed: Doubles allowed: Triples allowed:	14 7 3 1 6.1 8 5 5 11 8 3 2 2		Ethan Anderson vs Wichita St. (Feb 23, 2024 at Jacksonville, Fla.) Jacob Ference at George Washington (Mar 06, 2024) Griff O'Ferrall vs Massachusetts (Mar 03, 2024) Jack O'Connor vs Hofstra (Feb 16, 2024) (7 times) Pitching Evan Blanco vs North Carolina (Apr 05, 2024) Jack O'Connor vs Iowa (Feb 24, 2024 at Jacksonville, Fla) Jack O'Connor vs Iowa (Feb 24, 2024 at Jacksonville, Fla) Jack O'Connor vs Iowa (Feb 18, 2024) Cullen McKay at Duke (Mar 28, 2024) Evan Blanco at Louisville (Apr 12, 2024) (4 times) Jack O'Connor vs Iowa (Feb 24, 2024 at Jacksonville, Fla) Matt Augustin at George Washington (Mar 06, 2024) Jack O'Connor vs Iowa (Feb 24, 2024 at Jacksonville, Fla) (5 times)
Assists: Errors: Passed balls: Innings pitched: Runs allowed: Earned runs: Walks allowed: Strikeouts: Hits allowed: Doubles allowed: Triples allowed:	14 7 3 1 6.1 8 5 5 11 8 3 3 2		Ethan Anderson vs Wichita St. (Feb 23, 2024 at Jacksonville, Fla.) Jacob Ference at George Washington (Mar 06, 2024) Griff O'Ferrall vs Massachusetts (Mar 03, 2024) Jack O'Connor vs Hofstra (Feb 16, 2024) (7 times) Pitching Evan Blanco vs North Carolina (Apr 05, 2024) Jack O'Connor vs Iowa (Feb 24, 2024 at Jacksonville, Fla) Jack O'Connor vs Iowa (Feb 24, 2024 at Jacksonville, Fla) Jay Woolfolk vs Hofstra (Feb 18, 2024) Cullen McKay at Duke (Mar 28, 2024) Evan Blanco at Louisville (Apr 12, 2024) (4 times) Jack O'Connor vs Iowa (Feb 24, 2024 at Jacksonville, Fla) Matt Augustin at George Washington (Mar 06, 2024) Jack O'Connor vs Iowa (Feb 24, 2024 at Jacksonville, Fla)

2024 Virginia Baseball Team Game-by-Game for Virginia (as of Apr 18, 2024) Batting (All games)

Feb 16 HOFSTRA 29 10 7 7 1 0 2 14 5 1 0 0 3 0 1 1 7 27 8 3 4 Feb 17 HOFSTRA 40 21 17 20 5 0 4 34 13 0 2 0 2 1 8 27 6 1 12 Feb 18 HOFSTRA 36 11 15 11 7 0 1 25 4 1 3 0 0 1 1 2 3 27 6 1 12 Feb 18 HOFSTRA 36 11 15 11 7 0 1 25 4 1 3 0 0 1 1 2 3 27 6 1 12 Feb 21 OLD DOMINION 34 8 13 4 2 0 0 1 0 0 1 15 27 13 2 16 Feb	.241 .348 .371 .374 .361 .356 .350 .365 .353 .347 .347 .347 .363 .357
Feb 18 HOFSTRA 36 11 15 11 7 0 1 25 4 1 3 0 0 1 1 2 3 27 15 2 7 Feb 21 OLD DOMINION 34 8 13 6 3 0 1 19 3 0 0 0 3 0 0 1 3 27 4 1 8 Feb 23 vs Wichita St. 41 5 13 4 2 0 0 15 4 1 0 0 3 1 0 1 9 30 9 1 16 Feb 24 vs lowa 39 12 13 12 3 0 2 2 0 0 1 15 27 13 2 11 6 3 0 2 2 0 0 1 15 27 13 2 11 Feb 24 vs lowa 35 6 11 6 3 0 1	.371 .374 .361 .356 .350 .365 .353 .347 .347 .347 .363 .357
Feb 21 OLD DOMINION 34 8 13 6 3 0 1 19 3 0 0 0 3 0 0 1 3 27 4 1 8 Feb 23 vs Wichita St. 41 5 13 4 2 0 0 15 4 1 0 0 3 1 0 1 9 30 9 1 16 Feb 24 vs Iowa 39 12 13 12 3 0 2 22 9 0 0 0 1 15 27 13 2 11 16 Feb 24 vs Iowa 39 12 13 12 3 0 2 22 0 0 1 15 27 13 2 11 Feb 25 vs Auburn 35 6 11 6 3 0 1 29 10 0 1 1 0 8 27 9 1 10 Feb 28 VMI	.374 .361 .356 .350 .365 .353 .347 .347 .347 .363 .357
Feb 23 vs Wichita St. 41 5 13 4 2 0 0 15 4 1 0 0 3 1 0 1 9 30 9 1 16 Feb 24 vs lowa 39 12 13 12 3 0 2 22 9 0 0 0 2 0 0 1 15 27 13 2 11 Feb 25 vs Auburn 35 6 11 6 3 0 0 14 3 0 4 0 2 2 1 0 8 27 9 1 10 Feb 28 VMI 42 16 19 15 7 0 1 29 10 0 1 1 0 8 27 9 1 10 Feb 28 VMI 42 16 19 15 7 0 1 29 10 0 1 1 0 2 2 1 1 1 <	.361 .356 .350 .365 .353 .347 .347 .347 .363 .357
Feb 24 vs lowa 39 12 13 12 3 0 2 22 9 0 0 0 2 0 0 1 15 27 13 2 11 Feb 25 vs Auburn 35 6 11 6 3 0 0 14 3 0 4 0 2 2 1 0 8 27 9 1 10 Feb 28 VMI 42 16 19 15 7 0 1 29 10 0 1 1 0 0 2 2 1 0 8 27 9 1 10 Feb 28 VMI 42 16 19 15 7 0 1 29 10 0 1 1 0 0 2 1 0 5 27 12 1 14 Mar 01 MASSACHUSETTS 33 4 8 4 1 0 0 1 0 0 1 1 <td< td=""><td>.356 .350 .365 .353 .347 .347 .347 .363 .357</td></td<>	.356 .350 .365 .353 .347 .347 .347 .363 .357
Feb 25 vs Auburn 35 6 11 6 3 0 0 14 3 0 4 0 2 2 1 0 8 27 9 1 10 Feb 28 VMI 42 16 19 15 7 0 1 29 10 0 1 1 0 0 2 2 1 0 8 27 9 1 10 Feb 28 VMI 42 16 19 15 7 0 1 29 10 0 1 1 0 0 2 0 5 27 12 1 14 Mar 01 MASSACHUSETTS 33 4 8 4 1 0 0 9 7 0 3 1 0 2 1 0 4 30 6 2 11 Mar 02 MASSACHUSETTS 34 5 10 5 1 0 0 1 0 0 1 1 2 <t< td=""><td>.350 .365 .353 .347 .347 .347 .363 .357</td></t<>	.350 .365 .353 .347 .347 .347 .363 .357
Feb 28VMI421619157012910011002052712114Mar 01MASSACHUSETTS334841009703102104306211Mar 02MASSACHUSETTS345105100116010011212715210Mar 03MASSACHUSETTS321011911220504001213271316	.365 .353 .347 .347 .347 .363 .357
Mar 01 MASSACHUSETTS 33 4 8 4 1 0 0 9 7 0 3 1 0 2 1 0 4 30 6 2 11 Mar 02 MASSACHUSETTS 34 5 10 5 1 0 0 11 6 0 1 0 0 1 12 1 27 15 2 10 Mar 03 MASSACHUSETTS 32 10 11 9 1 1 2 20 5 0 4 0 0 1 2 1 3 27 13 1 6	.353 .347 .347 .347 .363 .357
Mar 02 MASSACHUSETTS 34 5 10 5 1 0 0 11 6 0 1 0 0 1 1 2 1 27 15 2 10 Mar 03 MASSACHUSETTS 32 10 11 9 1 1 2 0 1 1 0 1 1 2 1 3 27 13 1 6	.347 .347 .347 .363 .357
Mar 03 MASSACHUSETTS 32 10 11 9 1 1 2 20 5 0 4 0 0 1 2 1 3 27 13 1 6	.347 .347 .363 .357
	.347 .363 .357
	.363 .357
Mar 05 PENN ST. 31 6 11 6 2 1 1 18 4 1 1 1 3 1 0 0 4 27 6 0 9	.357
Mar 06 at George Washington 48 26 24 25 4 1 8 54 11 0 4 0 3 1 1 1 4 27 10 2 11	
*Mar 08 at Miami (FL) 38 5 11 4 3 0 1 17 4 0 1 0 3 0 0 0 6 24 4 2 13	
*Mar 09 at Miami (FL) 41 12 17 11 1 0 3 27 3 0 2 1 0 1 2 0 8 24 7 1 8	.362
*Mar 10 at Miami (FL) 45 14 17 13 4 0 2 27 4 0 2 0 3 0 0 12 27 9 0 11	.363
Mar 12 WILLIAM & MARY 31 6 7 5 2 0 1 12 4 0 0 1 1 0 0 0 10 27 11 0 6	.356
*Mar 15 WAKE FOREST 38 16 14 12 4 0 1 21 7 1 2 0 2 0 0 0 10 27 5 0 7	.357
*Mar 16 WAKE FOREST 33 3 5 3 1 0 2 12 2 0 0 0 0 0 0 0 15 27 8 1 5	.347
*Mar 17 WAKE FOREST 42 11 14 10 1 0 4 27 9 0 1 0 1 1 0 0 4 30 10 0 14	.346
Mar 19 GEORGETOWN 38 15 17 12 6 1 2 31 2 0 0 2 2 1 0 1 3 27 11 1 4	.351
*Mar 22 at Pittsburgh 40 18 19 17 4 1 4 37 4 0 1 0 0 0 1 0 10 21 7 0 6	.357
*Mar 23 at Pittsburgh 38 10 14 9 5 0 0 19 7 0 3 2 3 1 0 1 4 27 10 1 12	.358
*Mar 24 at Pittsburgh 41 8 12 7 6 0 1 21 4 0 3 1 1 0 1 0 6 27 15 0 12	.355
Mar 26 RICHMOND 38 15 17 14 0 0 2 23 6 0 5 0 2 1 2 0 4 27 10 1 10	.359
*Mar 28 at Duke 31 4 5 4 1 0 0 6 4 0 0 1 0 0 0 8 24 5 1 4	.352
*Mar 29 at Duke 33 7 8 7 4 0 0 12 4 0 1 0 2 0 0 0 8 27 14 0 5	.349
*Mar 30 at Duke 38 4 12 4 5 0 0 17 2 0 1 0 0 1 0 0 9 24 10 2 11	.347
Apr 02 OLD DOMINION 31 4 8 4 0 1 0 10 2 0 0 0 1 1 0 0 7 27 12 1 7	.345
*Apr 04 NORTH CAROLINA 34 14 10 14 3 0 5 28 7 0 0 0 2 0 1 0 9 27 10 0 6	.343
*Apr 05 NORTH CAROLINA 30 7 9 7 1 0 3 19 6 0 1 2 0 1 0 1 5 27 8 0 6	.342
*Apr 06 NORTH CAROLINA 40 7 13 6 2 0 0 15 3 0 0 0 1 0 0 8 27 8 1 10	.342
Apr 09 VCU 38 8 14 7 0 2 1 21 2 0 2 0 0 0 0 2 4 27 13 0 8	.342
*Apr 12 at Louisville 47 21 21 18 2 0 5 38 4 0 2 0 0 1 1 0 7 27 6 0 5	.346
*Apr 13 at Louisville 37 10 12 10 1 0 1 16 5 0 0 1 2 0 1 0 8 24 8 4 8	.346
*Apr 14 at Louisville 38 16 13 15 2 0 6 33 8 0 2 0 3 0 1 0 7 27 10 1 7	.346
Apr 16 vs Old Dominion 32 4 7 4 0 0 7 5 0 3 1 0 1 0 11 24 7 2 7	.343
Apr 17 GEORGE MASON 37 11 14 10 2 2 2 26 3 0 2 1 1 0 1 2 5 27 12 2 7	.344
Totals 1403 390 482 357 100 10 68 806 195 5 57 16 50 20 24 18 262 1011 356 40 328	.344

Team Game-by-Game for Virginia (as of Apr 18, 2024) Pitching (All games)

Date	Opponent	ір	h	r	er	bb	so	2b	3b	hr	wp	bk	hbp	dp	ibb	score	w-l	sv	era
Feb 16	HOFSTRA	9.0	15	8	7	3	10	2	0	1	1	0	0	1	0	10-8	1-0	1	7.00
Feb 17	HOFSTRA	9.0	9	3	2	5	10	1	0	0	0	0	1	0	0	21-3	2-0	1	4.50
Feb 18	HOFSTRA	9.0	11	9	9	7	7	3	0	1	0	0	0	1	0	11-9	3-0	2	6.00
Feb 21	OLD DOMINION	9.0	4	0	0	5	13	0	0	0	0	0	0	0	0	8-0	4-0	2	4.50
Feb 23	vs Wichita St.	10.0	10	4	4	2	14	4	0	2	0	0	2	1	0	5-4	5-0	2	4.30
Feb 24	vs lowa	9.0	13	9	8	4	8	3	2	1	2	0	3	0	0	12-9	6-0	3	4.91
Feb 25	vs Auburn	9.0	7	4	3	5	6	0	0	1	0	0	1	1	0	6-4	7-0	4	4.64
Feb 28	VMI	9.0	5	4	3	5	8	1	0	1	1	0	0	1	0	16-4	8-0	4	4.44
Mar 01	MASSACHUSETTS	10.0	4	3	.0	5	11	0	0	1	0	0	0	0	0	4-3	9-0	4	3.90
Mar 02	MASSACHUSETTS	9.0	13	10	6	4	8	1	0	1	0	0	1	2	0	5-10	9-1	4	4.11
Mar 03	MASSACHUSETTS	9.0	14	6	5	3	8	3	0	0	1	0	0	1	0	10-6	10-1	4	4.19
Mar 05	PENN ST.	9.0	11	3	3	1	12	1	0	0	0	0	0	1	0	6-3	11-1	5	4.09
Mar 06	at George Washington	9.0	16	12	11	4	13	5	1	0	0	0	2	1	0	26-12	12-1	5	4.61
*Mar 08	at Miami (FL)	8.0	5	6	.0	4	9	1	0	1	1	0	2	2	0	5-6	12-2	5	4.32
*Mar 09	at Miami (FL)	8.0	18	16	16	7	10	5	0	2	1	0	0	0	1	12-16	12-3	5	5.13
*Mar 10	at Miami (FL)	9.0	15	11	11	9	12	2	1	3	4	0	2	0	1	14-11	13-3	6	5.50
Mar 12	WILLIAM & MARY	9.0	5	2	2	8	13	0	0	1	4	0	2	2	0	6-2	14-3	6	5.29
*Mar 15	WAKE FOREST	9.0	13	10	10	7	11	4	0	1	1	0	2	1	1	16-10	15-3	7	5.56
*Mar 16	WAKE FOREST	9.0	14	9	8	9	8	0	1	2	1	0	1	0	1	3-9	15-4	7	5.68
*Mar 17	WAKE FOREST	10.0	10	10	10	9	5	1	0	3	2	0	0	1	0	11-10	16-4	7	5.87
Mar 19	GEORGETOWN	9.0	9	6	6	9	11	1	1	0	2	0	1	1	0	15-6	17-4	7	5.87
*Mar 22	at Pittsburgh	7.0	4	2	2	3	10	1	1	0	2	0	3	2	0	18-2	18-4	7	5.76
*Mar 23	at Pittsburgh	9.0	10	4	3	1	8	2	0	0	1	0	3	1	0	10-4	19-4	8	5.64
*Mar 24	at Pittsburgh	9.0	4	2	2	3	5	0	0	1	0	0	1	4	0	8-2	20-4	8	5.48
Mar 26	RICHMOND	9.0	8	5	5	4	6	1	0	1	2	0	1	0	0	15-5	21-4	8	5.46
*Mar 28	at Duke	8.0	9	9	8	8	11	3	0	0	1	0	2	0	0	4-9	21-5	8	5.59
*Mar 29	at Duke	9.0	9	3	3	2	4	2	0	0	0	0	0	1	0	7-3	22-5	8	5.49
*Mar 30	at Duke	8.0	8	7	6	5	5	1	0	1	0	0	0	0	1	4-7	22-6	8	5.53
Apr 02	OLD DOMINION	9.0	2	0	0	4	14	1	0	0	0	0	0	0	0	4-0	23-6	8	5.34
*Apr 04	NORTH CAROLINA	9.0	12	11	11	6	9	2	1	0	0	0	1	1	0	14-11	24-6	8	5.53
*Apr 05	NORTH CAROLINA	9.0	8	2	2	1	10	0	0	2	0	0	0	1	0	7-2	25-6	9	5.41
*Apr 06	NORTH CAROLINA	9.0	13	12	11	7	11	1	1	3	2	0	0	1	1	7-12	25-7	9	5.59
Apr 09	VCU	9.0	8	4	4	6	7	2	0	1	0	0	1	0	0	8-4	26-7	9	5.54
*Apr 12	at Louisville	9.0	6	3	3	0	11	1	0	2	0	0	1	0	0	21-3	27-7	9	5.47
*Apr 13	at Louisville	8.0	16	14	12	9	7	2	0	2	2	0	1	0	0	10-14	27-8	9	5.67
*Apr 14	at Louisville	9.0	13	7	7	4	8	1	0	3	0	0	0	0	0	16-7	28-8	9	5.71
Apr 16	vs Old Dominion	8.0	10	7	5	2	4	1	0	0	1	0	1	1	0	4-7	28-9	9	5.71
Apr 17	GEORGE MASON	9.0	15	5	5	1	7	2	0	1	1	0	0	3	0	11-5	29-9	9	5.69
Totals		337.0	376	242	213	181	344	61	9	39	33	0	35	32	6	390-242	29-9	9	5.69

CAREER vs GEORGIA TECH BATTING

AR	ODBOUT AVG	GP-GS	AB	R	H	2B	3B	HR	RBI	TB	SLG%	BB	HBP	SO	GDP	0B %	SF	SH	SB-ATT	ΡΛ	Α	E	FLD%
46 23	.286	4-4	АВ 14	4	4	2	0	0	3	6	.429	2	1	2	1	.412	0	1	0-0	11	11		1.000
20	.200		11			2	Ū	0	0	Ū	. 120	2	1	2	1		Ū	-	00			0	1.000
LUKE HAN	ISON																						
EAR	AVG	GP-GS	AB	R	H	2B	3B	HR	RBI	TB	SLG%	BB	HBP	SO	GDP	0B %	SF	SH	SB-ATT	PO	Α	Ε	FLD%
023	.000	1-0	1	0	0	0	0	0	0	0	.000	0	0	0	0	.000	0	0	0-0	0	0	0	.000
GRIFF O'F	FERRALL																						
EAR	AVG	GP-GS	AB	R	H	2B	3B	HR	RBI	TB	SLG%	BB	HBP	S0	GDP	0B %	SF	SH	SB-ATT		Α	E	FLD%
2022	.429	3-3	14	3	6	1	1	0	8	9	.643	2	0	2	0	.500	0	1	0-0	3	3	1	.857
2023	.333	4-4	21	5	7	1	0	0	3	8	.381	1	0	1	0	.364	0	0	2-3	3	14	1	.944
OTAL	.371	7-7	35	8	13	2	1	0	11	17	.486	3	0	3	0	.421	0	1	2-3	6	17	2	.920
CASEY SA	UCKE																						
'EAR	AVG	GP-GS	AB	R	H	2B	3B	HR	RBI	TB	SLG%	BB	HBP	S0	GDP	0B %	SF	SH	SB-ATT	PO	Α	Ε	FLD%
2022	.333	3-3	12	5	4	0	0	0	3	4	.333	3	0	4	0	.467	0	0	0-0	10	0	0	1.000
2023	.444	4-4	18	5	8	2	0	0	5	10	.556	2	0	2	1	.500	0	0	2-2	9	0	0	1.000
OTAL	.400	7-7	30	10	12	2	0	0	8	14	.467	5	0	6	1	.486	0	0	2-2	19	0	0	1.000
6 ANTHON	Y STEPHAI	N																					
/EAR	AVG	GP-GS	AB	R	H	2B	3B	HR	RBI	TB	SLG%	BB	HBP	SO	GDP	0B %	SF	SH	SB-ATT	PO	Α	Ε	FLD%
2023	.385	4-4	13	3	5	1	1	0	4	8	.615	4	0	2	0	.529	0	1	0-1	0	0	0	.000
3 ETHAN A	NDERSON																						
/EAR	AVG	GP-GS	AB	R	H	2B	3B	HR	RBI	TB	SLG%	BB	HBP	SO	GDP	0B %	SF	SH	SB-ATT	PO	Α	Ε	FLD%
2022	.400	2-2	5	2	2	0	0	0	1	2	.400	3	0	2	0	.625	0	0	0-0	0	0	0	.000
023	.267	4-4	15	8	4	0	0	1	1	7	.467	4	1	2	0	.450	0	0	0-0	36	1	1	.974
OTAL	.300	6-6	20	10	6	Ů	Û	1	2	9	.450	7	1	4	Û	.500	Û	Ů	0-0	36	1	1	.974
4 HARRISO	ON DIDAW	ICK																					
EAR	AVG	GP-GS	AB	R	H	2B	3B	HR	RBI	TB	SLG%	BB	HBP	SO	GDP	0B %	SF	SH	SB-ATT	PO	A	E	FLD%
023	.250	2-1	4	0	1	0	0	0	0	1	.250	0	0	3	0	.250	0	0	0-0	1	0	0	1.000
	10																						
PITCHIN	IG																						
I JAY WOOL	FOLK																						
'EAR	ERA	W-L	APP	GS	CG	SHO	SV	IP	H	R	ER	BB	SO	2B	3B	HR	BF	BAVG	WP	HBP	BK	SFA	SHA
2022	0.00	0-0	1	0	0	0/0	0	3.0	0	0	0	2	5	0	0	0	12	.000	1	1	0	0	0
2023	3.86	0-0	2	0	0	0/0	2	2.1	3	1	1	2	3	0	0	0	12	.300	0	0	0	0	0
TOTAL	1.69	0-0	3	0	0	0/0	2	5.1	3	1	1	4	8	0	0	0	24	.158	1	1	0	0	0
L4 JACK O'	CONNOR																						
/EAR	ERA	W-L	APP	GS	CG	SHO	SV	IP	H	R	ER	BB	SO	2B	3B	HR	BF	BAVG	WP	HBP	BK	SFA	SHA
2023	6.00	1-0	2	0	0	0/0	0	3.0	1	2	2	2	2	0	0	0	12	.100		0	0	0	0
5 EVAN BL	ANCO																						
/EAR	ERA	W-L	APP	GS	CG	SHO	SV	IP	H	R	ER	BB	SO	2B	3B	HR	BF	BAVG	WP	HBP	BK	SFA	SHA
2023	0.00	0-0	1	0		0/0	0	2.0	1	0	0	0	3	1	0	0	7	.143		0	0	0	0
25 MATTHE	W BLICHA	NAN																					
EAR	ERA	W-L	APP	GS	CG	SHO	SV	IP	H	R	ER	BB	SO	2B	3B	HR	BF	BAVG	WP	HBP	BK	SFA	SHA
2022	0.00	0-0	1	0		0/0		1.0	1	0	0	0	0	0	0	0	5	.200		0	0	0	0
0 KEVIN J																							
SU KEVIN JA VEAR	ERA	W-L	APP	GS	CC.	SHO	SV	IP	H	R	ER	BB	SO	2B	3B	HR	BF	BAVG	WP	HBP	BK	SEA	SHA
2023	5.40	0-0	2	0		эпо 0/0		1.2	п 3	π 1	ск 1	рр 1	30 1	2Б 1	эр 1	пк 0	р г 9	.375		пр г 0	о к 0	Эга 0	о
	0.40	0-0	2	U	0	0/0	0	1.2	5	T	T	T	T	T	T	0	5	.515	T	0	0	U	U
81 ANGELO (EAR 2023	TONAS ERA 0.00	W-L 1-0	APP 1	GS 0		SHO 0/0		IP 1.0	H 0	R 0	ER O	BB 0	SO 0	2B 0	3B 0	HR O	BF 3	BAVG .000		HBP 0	BK 0	SFA 0	SHA O

đ	
V	
Γ	
P	

2024 Virginia Baseball Individual Season/Career Summary for Virginia (as of Apr 18, 2024) (All games Sorted by Batting avg)



Record: 29-9 Home: 18-3 Away: 8-5 Neutral: 3-1 ACC: 11-7

Opponents	Totals	32 Walker Bu	21 Eric Beck	7 Aidan Teel	18 Bobby Whale	17 Tristan He	20 Antonio P	16 Anthony S	34 Harrison I	5 Luke Hanso	23 Ethan And	6 Griff O'Ferral	8 Casey Saucke	9 Henry Ford	2 Henry Goo	28 Jacob Fer	Player
		Ichanan	9r		ıalen	ad	Perrotta	y Stephan	Didawick	on	terson	rall	icke		lbout	Ference	
.281	.344	.250	.349	.375	.400	.500	.500	.273	.298	.309	.318	.322	.358	.371	.389	.413	Avg
				8-0				34-28	38-38	34-24	38-38	38-38	38-38	37-37	28-27	29-28	G-GS
1337	1403	4	86	œ	90	2	10	110	151	94	154	177	162	151	95	109	AB
242	390	2	26	ω	22	0	сл	21	ប្ច	24	44	အ 8	40	47	27	38	R
376	482	_	30	ω	36	<u> </u>	сл	30	45	29	49	57	58	56	37	45	т
61	100	0	ი	0	7	0	0	ω	7	сл	ໄ	10	10	1			P
9 30	10 68	0	1	02	<u> </u>	0	0	2	0 15		0 4	<u>~</u>	0	- 			SON 3B HF
				ю 01							1 25						_
				<u> </u>							24						
				0				4			4						Hbp
344	262	_	22	2	1 5	0	2	22	44	24	16	15 5	34	ω 1	1 3	21	so
38-53	57-73	0-0	3-4	0-0	4-5	0-0	<u>-</u>	7-10	8-11	2-2	5-7	11-14	បា បា	2-2	 င္ပ	6-8	Sb-Att
		.250	.349	.375	.400	.500	.500	.297	.274	.324	.339	.347	.334	.371	.320	.413	Avg
		7-0	28-25	8-0	35-21	3-0	12-0	110-76	91-87	60-31	153-144	161-161	156-153	37-37	84-78	29-28	G-GS
		4	86	œ	90	2	10	293	310	139	572	677	599	151	284	109	AB
		2	26	ω	22	0	ഗ	65	97	40	150	170	134	47	64	38	ᆔ
		<u> </u>	30	ω	<u>з</u> б	<u> </u>	сл	87	85 67	45	194	235	200	56	91	45	т
		0	ი	0	7	0	0										CARE 2B
		0		02							2 24						38 FR
				2 5							4 130						
				<u> </u>							0 87						
				0							ਹੇ ਹੋ						
		_	22	2	15	0	2				86						
		0-0	3-4	0-0	4-5	0-0	<u>+</u>	11-15	18-22	2-2	8-11	44-51	21-26	2-2	10-12	6-8	Sb-Att
																ļ	

(All games Sorted by Earned run avg)

Opponents	Totals	12 Charlie Oschell	30 Kevin Jaxel	33 Freddy Beruvides Jr.	10 Bradley Hodges	7 Aidan Teel	14 Jack O'Connor	4 Jay Woolfolk	35 Cullen McKay	29 Blake Barker	13 Ryan Osinski	25 Matthew Buchanan	27 Joe Savino	40 Matt Augustin	39 Chase Hungate	19 Owen Coady	38 Dean Kampschror	31 Angelo Tonas	48 Patric Menk	36 Bryson Moore	15 Evan Blanco	Player	
9.42	69.5	23.14	10.65	9.72	9.00	8.44	7.50	7.14	7.12	6.95	5.40	5.23	4.50	3.86	3.64	3.54	3.00	2.78	0.00	0.00	3.94	ERA	
9-29	29-9					2-2															4-1	₹	
38 38	38	ഗ	12	7	<u> </u>	15	9	12	10	18	18	7	2	14	17	11	15	18	2	ယ	6	App	
ယ္ထ အ	38	0	4	ω	0	0	ω	4	7	0	0	_	\sim	_	0	ω	0	0	0	<u> </u>	9	GS	
0	0	0	0	0	0	0	0	0	0	0	0	0	0	0	0	0	0	0	0	0	0	ဌိ	
0	2	0	0	0	0	0	0	0	0	0	0	0	0	0	0	0	0	0	0	0	0	Sho	
2	9	0	0	0	0	4	2	0	0	<u> </u>	0	0	0	0	0	<u> </u>	0	<u> </u>	0	0	0	Ş	SEAS
325.0	337.0	2.1	23.2	8.1	2.0	16.0	18.0	29.0	30.1	22.0	18.1	10.1	2.0	18.2	29.2	20.1	9.0	22.2	2.0	6.2	45.2	P	8
	376					17															50	т	n an an
390	242	7	28	9	2	15	18	28	27	17	12	ω	ω	9	12	9	ω	11	0	0	24	R	
340	213	ი	28	9	2	15	1 5	23	24	17	1	ი	<u> </u>	ω	12	ω	ω	7	0	0	20	R	
195	181	4	18	ი	<u> </u>	13	7	24	25	14	10	ഗ	0	10	10	9	7	4	<u> </u>	2	11	BB	
262	344	<u> </u>	18	11	2	21	24	32	38 8	21	7	9	2	18	27	24	10	20	<u> </u>	7	51	so	
		23.14	7.17	9.72	4.58	8.44	4.64	4.11	5.92	6.95	5.40	7.36	4.50	3.86	4.61	3.5z	3.00	2.53	0.00	0.00	3.63	ERA	
		-0-0				4 2-2															3 5-1		
		ы	35	7	20	15	28	70	20	18	18	12	N	14	ယ္သ	11	15	39	Ν	ω	33	App	
						0															9	GS	
		0	0	0	0	0	0	0	0	0	0	0	0	0	0	0	0	0	0	0	0	င္ပရ	
		0	0	0	0	0	0	0	0	0	0	0	0	0	0	0	0	0	0	0	0	Sho	_
		0	0	0	<u> </u>	4	2	9	0	<u> </u>	0	0	0	0	0	<u> </u>	0	<u> </u>	0	0	0	Sv	CAREE
		2.1	47.2	.8 .1	35.1	16.0	83.1	100.2	47.0	22.0	18.1	14.2	2.0	18.2	54.2	20.1	9.0	42.2	2.0	6.2	69.1	P	לל
		7	58	10	38 38	17	87	94	40	26	20	21	4	20	57	19	ഗ	46	0	ω	89	т	
		7	ယ အ	9	20	15	49	59	39 39	17	12	14	ω	9	29	9	ω	17	0	0	37	ᆔ	
		ი	ယ 8	9	18	15	43	46	<u>م</u>	17	1	12	<u> </u>	ω	28	œ	ω	12	0	0	28	R	
		4	23	ი	24	13	32	64	34 4	14	10	сл	0	10	14	9	7	∞	<u> </u>	2	21	BB	
		<u>ــ</u>	48	11	42	21	88	125	64	21	7	13	2	18	48	24	10	41	_	7	77	SO	