SCORE BY QUARTERS

Team	1st	2nd	3rd	4th	Total
Richmond	0	7	3	3	13
Virginia	17	10	7	0	34

SCORING SUMMARY

Qtr	Time	Scoring Play	V-H
1st	11:35	UVA - #11 T.Harris 35 yd pass from #10 A.Colandrea (#41 W.Bettridge kick), 3-77, 01:33	0-7
1st	06:23	UVA - #41 W.Bettridge 21 yd FG, 8-50, 03:22	0-10
1st	02:41	UVA - #34 J.Griese 57 yd pass from #10 A.Colandrea (#41 W.Bettridge kick), 5-77, 02:00	0-17
2nd	11:44	UVA - #41 W.Bettridge 33 yd FG, 9-59, 04:52	0-20
2nd	04:48	RIC - #16 K.Wickersham 5 yd rush (#34 B.Peskin kick), 13-75, 06:56	7-20
2nd	03:16	UVA - #5 K.Pace 3 yd rush (#41 W.Bettridge kick), 4-54, 01:32	7-27
3rd	08:31	UVA - #10 A.Colandrea 7 yd rush (#41 W.Bettridge kick), 12-75, 06:29	7-34
3rd	00:00	RIC - #34 B.Peskin 35 yd FG, 5-11, 02:33	10-34
4th	04:46	RIC - #34 B.Peskin 33 yd FG, 10-53, 05:26	13-34

TIME DETAILS

Kickoff time: 06:03 PM End of Game: 10:52 PM Total elapsed: 04:49

OFFICIALS

Referee: Riley Johnson Umpire: Troy Riley Line judge: Rob Marks Back judge: Michael Defee Field judge: Aaron Hochuli Side judge: Terrell Turner Center judge: Jeff Pumphrey Replay Official: Paul Verna

WEATHER

Weather: Cloudy 84 F Wind: North 7 mph



FULL GAME

RICHMOND

RUSHING		No.	Gain	Loss	Net	TD	Lg	Avg
Zach Palmer-Smith		7	77	1	76	0	43	10.9
Aziz Foster-Powell		14	41	2	39	0	11	2.8
Kyle Wickersham	12	40	3	37	1	9	3.1	
Jamaal Brown		4	4	1	3	0	2	0.8
Quanye Veney		1	0	8	-8	0	0	-8.0
	Totals:	38	162	15	147	1	43	3.9
PASSING		C	C-A-I	Yds	TD	Lor	ng	Sack
Kyle Wickersham		13-22-0		110	0	20		1
	Totals	: 13	3-22-0	110	0	20)	1

RECEIVING	TAR	No.	Yards	YAC	TD	Long
Nick DeGennaro	7	7	74	40	0	20
Landon Ellis	4	2	10	3	0	8
Matt Robbert	2	1	10	0	0	10
Zach Palmer-Smith	1	1	7	6	0	7
Jamaal Brown	2	1	6	0	0	6
Jerry Garcia Jr.	2	1	3	0	0	3
Ja'Vion Griffin	3	0	0	0	0	0
Tota	ls: 21	13	110	49	0	20

		No.	Yds	Avg	Lo	ng	In20	TB
		6	263	43.8	5	2	1	0
Tot	als:	6	263	43.8	52		1	0
	Pun	t	H	Kickof	f	ı	Interce	pt
No	Yds	Lg	No	Yds	Lg	No	Yds	Lg
0	0	0	2	42	22	0	0	0
0	0	0	0	0	0	1	6	6
0	0	0	2	42	22	1	6	6
		Qtr	Т	ime	Di	st	Res	ult
		3rd	00	0:00	3	0	GO	OD
		4th	04	4:46	33	3	GO	OD
	No 0 0	No Yds 0 0 0 0	Fig. 1	Totals: 6 263 Totals: 6 263 Punt	Totals: 6 263 43.8	6 263 43.8 53 53 54 55 55 55 55 55	Totals: 6 263 43.8 52	Totals: 6 263 43.8 52 1

KICKOFFS	No.	Yard	s i	Avg	ТВ	ОВ
Will McManus	4	228	;	57.0	0	0
ALL-PURPOSE	Rush	Rcv	KR	PR	IR	Total
Zach Palmer-Smith	76	7	0	0	0	83
Nick DeGennaro	0	74	0	0	0	74
Jerry Garcia Jr.	0	3	42	0	0	45
Aziz Foster-Powell	39	0	0	0	0	39

FUMBLES

Richmond - Nick DeGennaro 1-1,Kyle Wickersham 1-0

Virginia - None

VIRGINIA

RUSHING			No.	Ga	ain	Los	s	Net	TE) L	g	Avg
Kobe Pace			11	9	93	0		93	1	4	3	8.5
Anthony Colandrea			11	7	79	30)	49	1	3	5	4.5
Xavier Brown			8	4	14	0		44	0	1:	3	5.5
Jack Griese	5	1	2	0		12	0	4	ŀ	2.4		
Grady Brosterhous			2	:	2	0		2	0	2	2	1.0
	Tota	ls:	37	2	30	30)	200	2	4	3	5.4
PASSING		•	C	-A-	ı	Yds	S	TD	Lo	ong	S	ack
Anthony Colandrea			17-	-23	-0	297	7	2		57		2
Tony Muskett			0-	-3- ⁻	1	0		0		0		0
	Tot	als:	17-	-26	-1	297	7	2		57		2
RECEIVING			TAF	R	No.	Ya	rds	Y A	AC	TD	L	.ong
Malachi Fields			6		5	1	00	4	7	0		41
Kobe Pace			2		2	!	51	5	7	0		52
Trell Harris			2		2	(38	4	1	1		35
Dakota Twitty			2		2	1	17	6	3	0		12
Eli Wood			3		2		9	()	0		5
Jack Griese			1		1	!	57	5	3	1		57
Suderian Harrison			2		1	-	13	2	2	0		13
Sackett Wood Jr.			3		1		7	8	3	0		7
Tyler Neville			2		1		5	1	1	0		5
Chris Tyree			3		0		0	()	0		0
	Tot	als:	26		17	2	97	17	78	2		57
PUNTING			No.		Yds	A	vg	Lo	ng	ln2	0	ТВ
Daniel Sparks			2		109	54	4.5	50	6	1		0
	Tot	als:	2		109	54	1.5	5	6	1		0
RETURNS		Pu	nt			Kicl	coff			Inter	се	pt
	No	Yd	s L	g	No	Yo	is	Lg	No	Y	sb	Lg
Antonio Clary	2	12	2 9)	0	C)	0	0	()	0
Xavier Brown	0	0	0)	2	5	8	37	0	()	0
Totals:	2	12	2 9)	2	5	8	37	0	()	0
FIELD GOALS			Qt	r	Ti	ime		Dist		Re	su	lt
Will Bettridge			1s	t	06	6:23		21		G	OC	D
Will Bettridge			2n	d	11	1:44		33		G	OC	D
Will Bettridge			2n	d	00	0:00		36		MIS	SSI	ED
KICKOFFS			No		Ya	ırds		Avg		ТВ		ОВ
Daniel Sparks			7		4	46		63.7	7	5		0
ALL-PURPOSE			Rus	sh	Ro	v	KR	PI	R	IR	Т	otal
Kobe Pace			93	3	5	1	0	0)	0		144
Xavier Brown			44	4	C)	58	0)	0		102
Malachi Fields			0)	10	00	0	0)	0		100
Jack Griese			12	2	5	7	0	0)	0		69



FULL GAME	RIC	UVA
FIRST DOWNS	13	20
Rushing	9	10
Passing	4	10
Penalty	0	0
NET YARDS RUSHING	147	200
Rushing Attempts	38	37
Average Per Rush	3.9	5.4
Rushing Touchdowns	1	2
Yards Gained Rushing	162	230
Yards Lost Rushing	15	30
NET YARDS PASSING	110	297
Completions-Attempts-Int	13-22-0	17-26-1
Average Per Attempt	5.0	11.4
Average Per Completion	8.5	17.5
Passing Touchdowns	0	2
TOTAL OFFENSE YARDS	257	497
Total offense plays	60	63
Average Gain Per Play	4.3	7.9
Fumbles: Number-Lost	2-1	0-0
Penalties: Number-Yards	4-23	3-25
PUNTS-YARDS	6-263	2-109
Average Yards Per Punt	43.8	54.5
Net Yards Per Punt	41.8	54.5
Inside 20	1	1
50+ Yards	1	2
Touchbacks	0	0
Fair catch	2	2
KICKOFF-YARDS	- 4-228	- 7-446
Average Yards Per Kickoff	57.0	63.7
Net Yards Per Kickoff	34.5	39.9
Touchbacks	0	5
Fair Catch Yards	32	0
Punt returns: Number-Yards-TD	0-0-0	2-12-0
Average Per Return	0.0	6.0
Kickoff returns: Number-Yds-TD	2-42-0	2-58-0
Average Per Return	21.0	29.0
nterceptions: Number-Yds-TD	1-6-0	0-0-0
Fumble Returns: Number-Yds-TD	0-0-0	0-0-0
Miscellaneous Yards	0	0-0-0
Possession Time	30:07	29:53
1st Quarter	06:29	29.55 08:31
2nd Quarter	08:05	06:55
3rd Quarter	05:20	09:40
4th Quarter	10:13	04:47
Third-Down Conversions	3-15	3-11
Fourth-Down Conversions	3-3	1-3
Red-Zone Scores-Chances	3-3	4-5
Touchdowns	1	2
Field goals	2	2
Sacks By: Number-Yards	2-29	1-0
PAT Kicks	1-1	4-4
2Pts Conversions	0-0	0-0
Field Goals	2-2	2-3
Points off Turnover	3	3



FULL GAME **RICHMOND**

#	Name	Solo	Ast	Total	Sacks-Yds	TFL-Yds	FF	FR-Yds	Int-Yds	BrUp	Blks	QBH
10	Carter Glassmyer	2	5	7	0.0-0	0.0-0	0	0-0	0-0	1	0	0
21	Jabril Hayes	4	1	5	0.0-0	0.0-0	0	0-0	0-0	0	0	0
4	Bryson Parker	4	1	5	0.0-0	0.0-0	0	0-0	0-0	0	0	0
9	Wayne Galloway	2	3	5	0.0-0	1.0-1	0	0-0	0-0	0	0	0
7	Matthew Traynor	2	3	5	0.0-0	0.0-0	0	0-0	1-6	1	0	0
5	Matei Fitz	2	3	5	1.0-20	1.0-20	0	0-0	0-0	0	0	0
20	Trae Tomlinson	1	3	4	0.0-0	0.0-0	0	0-0	0-0	0	0	0
16	Quantraill Morris-Walker	1	3	4	0.0-0	0.0-0	0	0-0	0-0	0	0	0
25	Peyton Seelmann	3	0	3	0.0-0	0.0-0	0	0-0	0-0	0	0	0
93	TJ Baldwin	2	1	3	0.0-0	0.0-0	0	0-0	0-0	0	0	0
41	Zach Chambers	2	1	3	0.0-0	1.0-1	0	0-0	0-0	0	0	0
44	Carsen Stocklinski	1	2	3	0.0-0	0.0-0	0	0-0	0-0	0	0	0
15	D'Angelo Stocker	1	2	3	0.0-0	0.0-0	0	0-0	0-0	1	0	0
8	Donovan Hoilette	1	2	3	0.0-0	0.0-0	0	0-0	0-0	0	0	0
2	Jeremiah Grant	1	2	3	1.0-9	1.0-9	0	0-0	0-0	0	0	0
29	CJ Fraser	1	0	1	0.0-0	0.0-0	0	0-0	0-0	0	0	0
13	Kyree Richardson	1	0	1	0.0-0	0.0-0	0	0-0	0-0	0	0	0
96	Camden Byrd	1	0	1	0.0-0	0.0-0	0	0-0	0-0	0	0	0
43	Owen Laughlin	0	1	1	0.0-0	0.0-0	0	0-0	0-0	0	0	0
5	Ja'Vion Griffin	0	1	1	0.0-0	0.0-0	0	0-0	0-0	0	0	0
	Tota	ls 32	34	66	2.0-29	4.0-31	0	0-0	1-6	3	0	0

VIRGINIA

#	Name	Sol	lo A	st	Total	Sacks-Yds	TFL-Yds	FF	FR-Yds	Int-Yds	BrUp	Blks	QBH
20	Jonas Sanker	4		4	8	0.0-0	1.5-1	0	0-0	0-0	0	0	0
0	Antonio Clary	3		5	8	0.0-0	0.5-1	0	0-0	0-0	0	0	1
10	Ben Smiley III	3		1	4	0.5-0	1.5-2	0	0-0	0-0	0	0	0
90	Jahmeer Carter	2		2	4	0.0-0	1.0-2	0	0-0	0-0	0	0	0
55	Anthony Britton	2		2	4	0.0-0	0.0-0	0	0-0	0-0	0	0	0
91	Jason Hammond	0		4	4	0.5-0	0.5-0	0	0-0	0-0	0	0	0
16	Trey McDonald	3		0	3	0.0-0	0.0-0	0	0-0	0-0	0	0	0
7	James Jackson	2		1	3	0.0-0	1.0-1	0	0-0	0-0	0	0	1
82	Kameron Butler	2		1	3	0.0-0	0.0-0	1	0-0	0-0	1	0	0
25	Terrell Jones	2		1	3	0.0-0	0.0-0	0	0-0	0-0	0	0	0
9	Jermarian Jackson	2		1	3	0.0-0	0.0-0	0	0-0	0-0	0	0	0
30	Ethan Minter	2		1	3	0.0-0	0.0-0	0	0-0	0-0	0	0	0
5	Kam Robinson	0		3	3	0.0-0	0.0-0	0	1-0	0-0	0	0	0
6	Dre Walker	2		0	2	0.0-0	0.0-0	0	0-0	0-0	0	0	0
3	Corey Thomas, Jr.	1		1	2	0.0-0	0.0-0	1	0-0	0-0	0	0	0
4	Kendren Smith	1		1	2	0.0-0	0.0-0	0	0-0	0-0	0	0	0
44	Dorian Jones	0		2	2	0.0-0	0.0-0	0	0-0	0-0	0	0	0
29	Kempton Shine	1		0	1	0.0-0	0.0-0	0	0-0	0-0	1	0	0
18	Michael Diatta	1		0	1	0.0-0	0.0-0	0	0-0	0-0	0	0	0
1	Suderian Harrison	1		0	1	0.0-0	0.0-0	0	0-0	0-0	0	0	0
26	Caleb Hardy	1		0	1	0.0-0	1.0-8	0	0-0	0-0	0	0	0
15	Chico Bennett Jr.	0		1	1	0.0-0	0.0-0	0	0-0	0-0	0	0	0
93	Billy Koudelka	0		1	1	0.0-0	0.0-0	0	0-0	0-0	0	0	0
	T	otals 35	5 3	32	67	1.0-0	7.0-15	2	1-0	0-0	2	0	2
55													



ы	\sim L	J N	IΩ	NI	П
пı	L .F	711	/1 ()	ıv	IJ

Pos	##	OFFENSE	Pos	##	OFFENSE
WR	11	DeGennaro, Nick	QB	10	Colandrea, Anthony
QB	16	Wickersham, Kyle	WR	11	Harris, Trell
RB	4	Garcia Jr., Jerry	TE	16	Neville, Tyler
WR	5	Griffin, Ja'Vion	TE	44	Wood Jr., Sackett
OL	52	Carbajal, Gabriel	RB	5	Pace, Kobe
OL	56	Elia, Tom	OL	51	Furnish, Ty
TE	6	Robbert, Matt	OL	54	Steen, Blake
OL	66	Gouveia, Keith	OL	55	Stevens, Brian
RB	7	Brown, Jamaal	OL	68	Witmer, Jack
OL	71	Hummel, Scott	OL	77	Josey, Noah
OL	76	Mitchell, Parker	WR	8	Fields, Malachi
Pos	##	DEFENSE	Pos	##	DEFENSE
LB	10	Glassmyer, Carter	S	0	Clary, Antonio
DB	15	Stocker, D'Angelo	DE	15	Bennett Jr., Chico
DB	16	Morris-Walker, Quantraill	S	20	Sanker, Jonas
DL	2	Grant, Jeremiah	CB	29	Shine, Kempton
DB	20	Tomlinson, Trae	S	3	Thomas, Jr., Corey
DB	21	Hayes, Jabril	LB	5	Robinson, Kam
DB	4	Parker, Bryson	LB	7	Jackson, James
DL	4.4	Ctaaldinald Careen	DE	82	Butler, Kameron
	44	Stocklinski, Carsen		02	Batter, Rameron
DL	5	Fitz, Matei	СВ	9	Jackson, Jermarian
DL LB		·			·

Richmond

1-Ellis, Landon, 13-Richardson, Kyree, 18-Snelsire, Ashten, 25-Seelmann, Peyton, 27-Allen, Jordan, 29-Fraser, CJ, 3-Veney, Quanye, 33-Figaro, Thaos, 34-Peskin, Brandon, 35-Trusler, Aaron, 38-Foster-Powell, Aziz, 41-Chambers, Zach, 43-Laughlin, Owen, 45-McManus, Will, 57-Catanzarite, Brian, 59-McDonough, Edward, 7-Traynor, Matthew, 73-Gray, Phillip, 74-Salyers, Cade, 80-Harris, Cassius, 82-Mancuso, Trey, 87-Clarke, Sean, 88-Mack, Aiden, 9-Palmer-Smith, Zach, 91-McMillan, Elijah, 92-Bryson, Zion, 93-Baldwin, TJ, 96-Byrd, Camden

Virginia

0-Ennis, Sage, 1-Harrison, Suderian, 10-Smiley III, Ben, 16-McDonald, Trey, 17-Coleman, TyLyric, 18-Diatta, Michael, 19-Brosterhous, Grady, 2-Greene Jr., Andre, 20-Brown, Xavier, 25-Jones, Terrell, 26-Hardy, Caleb, 30-Minter, Ethan, 31-Gaffney, Micah, 32-Danley, Landon, 34-Griese, Jack, 38-Sparks, Daniel, 4-Tyree, Chris, 4-Smith, Kendren, 41-Bettridge, Will, 44-Jones, Dorian, 50-Christ, Jimmy, 55-Britton, Anthony, 6-Walker, Dre, 60-Patterson, Charlie, 7-Muskett, Tony, 71-Nnanna, Ugonna, 74-Sipe, Ethan, 8-Greene, Malcolm, 81-Bunch, Payton, 82-Wood, Eli, 83-Twitty, Dakota, 85-Courtney, Kameron, 9-Gibson, Jaden, 93-Koudelka, Billy, 98-Purnell, Bryce



RICHMOND

	Drive Started			rted		Drive I	Ended	Consumed	
Team	Qtr	Spot	Time	Obtained	Spot	Time	How lost	PI - Yds	TOP
RIC	1st	RIC25	15:00	Kickoff	RIC34	13:08	Punt	3 - 9	01:52
RIC		RIC25	11:35	Kickoff	UVA46	09:45	Fumble	5 - 29	01:50
RIC		RIC25	06:23	Kickoff	RIC33	04:41	Punt	3 - 8	01:42
RIC		RIC20	02:41	Kickoff	RIC23	01:36	Punt	3 - 3	01:05
RIC	2nd	RIC25	11:44	Kickoff	UVA00	04:48	*TOUCHDOWN	13 - 75	06:56
RIC		RIC25	03:16	Kickoff	RIC32	02:07	Punt	3 - 7	01:09
RIC	3rd	RIC31	08:31	Kickoff	UVA43	05:44	Punt	7 - 26	02:47
RIC		UVA28	02:33	Downs	UVA17	00:00	*FIELD GOAL	5 - 11	02:33
RIC	4th	RIC08	13:16	Punt	RIC10	11:43	Punt	3 - 2	01:33
RIC		RIC32	10:12	Interception	UVA15	04:46	*FIELD GOAL	10 - 53	05:26
RIC		RIC23	03:14	Punt	RIC47	00:00	End of half	7 - 24	03:14

Richmond	Q1	Q2	Q3	Q4	H1	H2	Total
Time of possession	06:29	08:05	05:20	10:13	14:34	15:33	30:07
3rd down conversions	0-4	0-3	1-3	2-5	0-7	3-8	3-15
Average field position	RIC24	RIC25	UVA48	RIC21	RIC24	RIC33	RIC28
4th down conversions	0-0	2-2	0-0	1-1	2-2	1-1	3-3

VIRGINIA

			Drive Start	ed	Drive Ended			Consu	med
Team	Qtr	Spot	Time	Obtained	Spot	Time	How lost	PI - Yds	TOP
UVA	1st	UVA23	13:08	Punt	RIC00	11:35	*TOUCHDOWN	3 - 77	01:33
UVA		UVA46	09:45	Fumble	RIC04	06:23	*FIELD GOAL	8 - 50	03:22
UVA		UVA23	04:41	Punt	RIC00	02:41	*TOUCHDOWN	5 - 77	02:00
UVA		UVA25	01:36	Punt	RIC16	11:44	*FIELD GOAL	9 - 59	04:52
UVA	2nd	UVA46	04:48	Kickoff	RIC00	03:16	*TOUCHDOWN	4 - 54	01:32
UVA		UVA26	02:07	Punt	RIC19	00:00	Missed FG	9 - 55	02:07
UVA	3rd	UVA25	15:00	Kickoff	RIC00	08:31	*TOUCHDOWN	12 - 75	06:29
UVA		UVA05	05:44	Punt	UVA28	02:33	Downs	6 - 23	03:11
UVA	4th	UVA26	15:00	Kickoff	UVA31	13:16	Punt	3 - 5	01:44
UVA		RIC42	11:43	Punt	RIC36	10:12	Interception	4 - 6	01:31
UVA		UVA25	04:46	Kickoff	UVA21	03:14	Punt	34	01:32

Virginia	Q1	Q2	Q3	Q4	H1	H2	Total
Time of possession	08:31	06:55	09:40	04:47	15:26	14:27	29:53
3rd down conversions	1-3	0-2	2-3	0-3	1-5	2-6	3-11
Average field position	UVA29	UVA36	UVA15	UVA36	UVA32	UVA28	UVA30
4th down conversions	0-0	1-1	0-1	0-1	1-1	0-2	1-3





			Drive Sta	rted		Drive E	Ended	Consu	med
Team	Qtr	Spot	Time	Obtained	Spot	Time	How lost	PI - Yds	TOP
RIC	1st	RIC25	15:00	Kickoff	RIC34	13:08	Punt	3 - 9	01:52
UVA		UVA23	13:08	Punt	RIC00	11:35	*TOUCHDOWN	3 - 77	01:33
RIC		RIC25	11:35	Kickoff	UVA46	09:45	Fumble	5 - 29	01:50
UVA		UVA46	09:45	Fumble	RIC04	06:23	*FIELD GOAL	8 - 50	03:22
RIC		RIC25	06:23	Kickoff	RIC33	04:41	Punt	3 - 8	01:42
UVA		UVA23	04:41	Punt	RIC00	02:41	*TOUCHDOWN	5 - 77	02:00
RIC		RIC20	02:41	Kickoff	RIC23	01:36	Punt	3 - 3	01:05
UVA		UVA25	01:36	Punt	RIC16	11:44	*FIELD GOAL	9 - 59	04:52
RIC	2nd	RIC25	11:44	Kickoff	UVA00	04:48	*TOUCHDOWN	13 - 75	06:56
UVA		UVA46	04:48	Kickoff	RIC00	03:16	*TOUCHDOWN	4 - 54	01:32
RIC		RIC25	03:16	Kickoff	RIC32	02:07	Punt	3 - 7	01:09
UVA		UVA26	02:07	Punt	RIC19	00:00	Missed FG	9 - 55	02:07
UVA	3rd	UVA25	15:00	Kickoff	RIC00	08:31	*TOUCHDOWN	12 - 75	06:29
RIC		RIC31	08:31	Kickoff	UVA43	05:44	Punt	7 - 26	02:47
UVA		UVA05	05:44	Punt	UVA28	02:33	Downs	6 - 23	03:11
RIC		UVA28	02:33	Downs	UVA17	00:00	*FIELD GOAL	5 - 11	02:33
UVA	4th	UVA26	15:00	Kickoff	UVA31	13:16	Punt	3 - 5	01:44
RIC		RIC08	13:16	Punt	RIC10	11:43	Punt	3 - 2	01:33
UVA		RIC42	11:43	Punt	RIC36	10:12	Interception	4 - 6	01:31
RIC		RIC32	10:12	Interception	UVA15	04:46	*FIELD GOAL	10 - 53	05:26
UVA		UVA25	04:46	Kickoff	UVA21	03:14	Punt	34	01:32
RIC		RIC23	03:14	Punt	RIC47	00:00	End of half	7 - 24	03:14



R1

R₁

P3

R5

P₆

R8

1st Quarter

Virginia wins toss and defers; RIC will receive; UVA will defend South end-zone.

#38 D.Sparks kickoff 65 yards to the RIC00, Touchback.

Richmond drive starts at 15:00

- 1-10 RIC25 Shotgun #7 J.Brown rush right for 0 yards to the RIC25 (#0 A.Clary)
- 2-10 RIC25 Shotgun #16 K.Wickersham rush left for 1 yard loss to the RIC24 (#7 J.Jackson)
- 3-11 RIC24 Shotgun #16 K.Wickersham pass complete short right to #6 M.Robbert caught at RIC34, for 10 yards to the RIC34 (#0 A.Clary)
- RIC34 #35 A.Trusler punt 43 yards to the UVA23 fair catch by #0 A.Clary at UVA23.

3 plays, 9 yards, 01:52

Virginia drive starts at 13:08

- 1-10 UVA23 Shotgun #10 A.Colandrea rush middle for 35 yards gain to the RIC42, out of bounds at RIC42, 1ST DOWN.
- 1-10 RIC42 Shotgun #5 K.Pace rush middle for 7 yards gain to the RIC35 (#10 C.Glassmyer; #44 C.Stocklinski).
- 2-3 RIC35 Shotgun #10 A.Colandrea pass complete deep left to #11 T.Harris caught at RIC00, for 35 yards to the RIC00 P2 TOUCHDOWN, clock 11:35, 1ST DOWN.
 - RIC03 #41 W.Bettridge kick attempt good (H: #38 D.Sparks, LS: #81 P.Bunch)

Richmond 0, Virginia 7.

3 plays, 77 yards, 01:33

#38 D.Sparks kickoff 65 yards to the RIC00, Touchback. Richmond drive starts at 11:35

- Shotgun #38 A.Foster-Powell rush right for 4 yards gain to the RIC29 (#0 A.Clary; #5 K.Robinson). 1-10 RIC25
- Shotgun #16 K.Wickersham rush left for 9 yards gain to the RIC38 (#82 K.Butler), 1ST DOWN. 2-6 RIC29
- Shotgun #38 A.Foster-Powell rush left for 1 yard gain to the RIC39 (#20 J.Sanker; #91 J.Hammond). 1-10 RIC38
- 2-9 RIC39 Shotgun #16 K.Wickersham pass incomplete short middle to #4 J.Garcia Jr. thrown to RIC49. (09:53) Timeout by RIC.
- 3-9 RIC39 Shotgun #16 K.Wickersham pass complete short right to #11 N.DeGennaro caught at RIC36, for 15 yards to the UVA46 fumbled by #11 N.DeGennaro at UVA50 forced by #3 C.Thomas, Jr. recovered by UVA #5 K.Robinson at UVA46, End Of Play.

5 plays, 29 yards, 01:50

Virginia drive starts at 09:45

- 1-10 UVA46 Shotgun #10 A.Colandrea pass incomplete short right to #4 C.Tyree thrown to UVA46.
- 2-10 UVA46 Shotgun #10 A.Colandrea pass complete short left to #8 M.Fields caught at UVA46, for 32 yards to the RIC22 (#9 W.Galloway; #15 D.Stocker), 1ST DOWN.
- 1-10 RIC22 Shotgun #10 A.Colandrea rush left for 8 yards gain to the RIC14 (#7 M.Traynor)
- Shotgun #10 A.Colandrea pass complete short left to #11 T.Harris caught at RIC15, for 3 yards to the RIC11 (#7 M.Traynor; 2-2 RIC14 P4 #9 W.Galloway), 1ST DOWN.
- 1-10 RIC11 Shotgun #5 K.Pace rush right for 4 yards gain to the RIC07 (#5 M.Fitz; #21 J.Hayes).
- RIC07 Shotgun #5 K.Pace rush middle for 3 yards gain to the RIC04 (#10 C.Glassmyer; #5 M.Fitz). 2-6
- Shotgun #10 A.Colandrea pass incomplete short left to #44 S.Wood Jr. thrown to RIC02. 3-3 RIC04
- #41 W.Bettridge field goal attempt from 21 yards GOOD (H: #38 D.Sparks, LS: #81 P.Bunch), clock 06:23 4-3 RIC04

Richmond 0, Virginia 10.

8 plays, 50 yards, 03:22

#38 D.Sparks kickoff 65 yards to the RIC00, Touchback.

Richmond drive starts at 06:23

- 1-10 RIC25 Shotgun #16 K.Wickersham rush left for 7 yards gain to the RIC32 (#10 B.Smiley III).
- Shotgun #7 J.Brown rush middle for 2 yards gain to the RIC34 (#5 K.Robinson; #90 J.Carter). 2-3 RIC32
- 3-1 RIC34 Shotgun #7 J.Brown rush middle for 1 yard loss to the RIC33 (#0 A.Clary; #20 J.Sanker).
- RIC33 #35 A.Trusler punt 47 yards to the UVÁ20 #0 A.Clary return 3 yards to the UVA23 (#20 T.Tomlinson). 4-2 3 plays, 8 yards, 01:42

Virginia drive starts at 04:41

- 1-10 UVA23 Shotgun #10 A.Colandrea pass complete short right to #82 E.Wood caught at UVA27, for 4 yards to the UVA27 (#29 C.Fraser).
- Shotgun #5 K.Pace rush middle for 10 yards gain to the UVA37 (#16 Q.Morris-Walker; #20 T.Tomlinson), 1ST DOWN. 2-6 UVA27
- 1-10 UVA37 Shotgun #10 A.Colandrea pass complete short right to #82 E.Wood caught at UVA42, for 5 yards to the UVA42 (#10 C.Glassmyer; #4 B.Parker).
- Shotgun #10 A.Colandrea rush right for 1 yard gain to the UVA43 (#8 D.Hoilette) 2-5 UVA42
- 3-4 UVA43 Shotgun #10 A.Colandrea pass complete short right to #34 J.Griese caught at UVA47, for 57 yards to the RIC00 TOUČHDOWN, clock 02:41, 1ST DOWN.
 - RIC03 #41 W.Bettridge kick attempt good (H: #38 D.Sparks, LS: #81 P.Bunch)

Richmond 0, Virginia 17.

5 plays, 77 yards, 02:00 #38 D.Sparks kickoff 65 yards to the RIC00 #4 J.Garcia Jr. return 20 yards to the RIC20 (#16 T.McDonald).

Richmond drive starts at 02:41

- 1-10 RIC20 Shotgun #38 A.Foster-Powell rush left for 3 yards gain to the RIC23 (#0 A.Clary; #25 T.Jones)
- Shotgun #16 K.Wickersham pass incomplete deep left to #5 J.Griffin thrown to RIC45 QB hurried by #7 J.Jackson. RIC23 2-7
- 3-7 RIC23 Shotgun #16 K.Wickersham pass incomplete short middle to #5 J.Griffin thrown to RIC27.
- RIC23 #35 Å.Trusler punt 52 yards to the UVA25, TURNOVER ON DOWNS.

- 1-10 UVA25 Shotgun #10 A.Colandrea sacked for loss of 9 yards to the UVA16 (#2 J.Grant).
- 2-19 UVA16 Shotgun #10 A.Colandrea pass complete short right to #5 K.Pace caught at UVA16, for 52 yards to the RIC32 (#4 B.Parker), 1ST DOWN.

3 plays, 3 yards, 01:05

1-10 RIC32 Shotgun #20 X.Brown rush middle for 12 yards gain to the RIC20 (#10 C.Glassmyer), 1ST DOWN.





		Time		1st D	owns		Conve	ersions			
Summary	Score	Poss	R	Р	X	Т	3rd	4td	Rushing	Passing	Penalties
Richmond	0	06:29	1	0	0	1	0-4	0-0	9-24	2-5-0-25	0-0
Virginia	17	08:31	3	5	0	8	1-2	0-0	9-71	7-9-0-188	0-0





FIRST QUARTER									RIC				UVA	١	
Score									0				17		
FIRST DOWNS									1				8		
RUSHES-YARDS (NE	ET)								9-24				9-71		
PASSING YDS (NET))								25				188		
Passes Cmp-Att-Int									2-5-0				7-9-0)	
TOTAL OFFENSE PL	LAYS-YAI	RDS							14-49				18-25	59	
Fumble Returns-Yards	S								0-0				0-0		
Punt Returns-Yards									0-0				1-3		
Kickoff Returns-Yards	3								1-20				0-0		
Interception Returns-Y	⁄ards								0-0				0-0		
Punts (Number-Avg)									3-47.3				0-0.0)	
Fumbles-Lost									1-1				0-0		
Penalties-Yards									0-0				0-0		
Possession Time									06:29				08:3	1	
Third-Down Conversion	ns								0 of 4				1 of	2	
Fourth-Down Convers	ions								0 of 0				0 of	0	
Red-Zone Scores-Cha	ances								0-0				2-2		
	F	RICHM	OND							VIRG	INIA				
Rushing	No.	Gain	Loss	Net	TD	Lg	Avg	Rushing	No.	Gain	Loss	Net	TD	Lg	Avg
Kyle Wickersham	3	16	1	15	0	9	5.0	Anthony Colandrea	4	44	9	35	0	35	8.8
Aziz Foster-Powell	3	8	0	8	0	4	2.7	Kobe Pace	4	24	0	24	0	10	6.0
Jamaal Brown	3	2	1	1	0	2	0.3	Xavier Brown	1	12	0	12	0	12	12.0
Passing	C-A-I	Y	ds T	D	Long	ı	Sack	Passing	C-A-	I Y	'ds	TD	Lon	9	Sack
Kyle Wickersham	2-5-0) 2	25	0	15		0	Anthony Colandrea	7-9-0) 1	88	2	57		1
Receiving	TAR	No.	Yards	YA	C .	TD	Long	Receiving	TAR	No.	Yard	s \	/AC	TD	Long
Niek DeConners	- 1	- 1	15	- 1	_	Λ	15	Troll Harria	2	2	20		1	1	25

Hoodiving	IAII	110.	iuius	170		Long
Nick DeGennaro	1	1	15	18	0	15
Matt Robbert	1	1	10	0	0	10
Jerry Garcia Jr.	1	0	0	0	0	0
Ja'Vion Griffin	2	0	0	0	0	0
Punting	No.	Yds	Avg	Long	In20	ТВ
Aaron Trusler	3	142	47.3	52	0	0
Punt Returns	No.		Yards	TD	L	.ong
Kick Returns	No.		Yards	TD	L	.ong
Jerry Garcia Jr.	1		20	0		20

Kick Returns	No.	Yards	TD	Long				
Jerry Garcia Jr.	1	20	0	20				
Tackles	UA-A	Total	Sacks	TFL				
Carter Glassmyer	1-3	4	0.0	0.0				
Bryson Parker	1-1	2	0.0	0.0				
Matei Fitz	0-2	2	0.0	0.0				
Matthew Traynor	1-1	2	0.0	0.0				
Qtr Time Scoring Play								

Rushing	No.	Gain	Loss	Net	TD	Lg	Avg
Anthony Colandrea	4	44	9	35	0	35	8.8
Kobe Pace	4	24	0	24	0	10	6.0
Xavier Brown	1	12	0	12	0	12	12.0
Passing	C-A-I	Y	ds	TD	Long	I	Sack
Anthony Colandrea	7-9-0	1	88	2	57		1
Receiving	TAR	No.	Yard	- V		TD	1
neceiving	IAN	NO.	raru	s YA	AC.	TD	Long
Trell Harris	2	2	38	S YA		1	35
					ļ		
Trell Harris	2	2	38		ļ)	1	35
Trell Harris Eli Wood	2	2	38	2) 3	1	35 5
Trell Harris Eli Wood Jack Griese	2 2 1	2 2 1	38 9 57	5) 3 2	1 0 1	35 5 57

Kick Returns	No.	Yards	TD	Long
Tackles	UA-A	Total	Sacks	TFL
Antonio Clary	2-3	5	0.0	0.5
Jonas Sanker	0-2	2	0.0	0.5
Kam Robinson	0-2	2	0.0	0.0
Ben Smiley III	1-0	1	0.0	0.0
				V-H

Yards

3

TD

0

Long

3

No.

1st 11:35 UVA - #11 T.Harris 35 yd pass from #10 A.Colandrea (#41 W.Bettridge kick), 3-77, 01:33	0-7
1st 06:23 UVA - #41 W.Bettridge 21 yd FG, 8-50, 03:22	0-10
1st 02:41 LIVA - #34 J Griese 57 vd pass from #10 A Colandrea (#41 W Bettridge kick) 5-77 02:00	0-17

Punt Returns

Antonio Clary



R3

R6

R10

R11

2nd Quarter

1-10	RIC20	Shotgun #20 X.Brown rush right for 6 yards gain to the RIC14 (#10 C.Glassmyer).					
2-4	RIC14	Shotgun #10 A.Colandrea pass complete short left to #44 S.Wood Jr. caught at RIC15, for 7 yards to the RIC07 (#2 J.Grant;	P9				
		#20 T.Tomlinson), 1ST DOWN.					
1-G	RIC07	Shotgun #10 A.Colandrea sacked for loss of 20 yards to the RIC27 (#5 M.Fitz).					
2-G	RIC27	Shotgun #10 A.Colandrea rush right for 1 yard loss to the RIC28 (#9 W.Galloway).					
3-G	RIC28	Shotgun #10 A.Colandrea pass complete short left to #8 M.Fields caught at RIC16, for 12 yards to the RIC16, out of bounds					
		at RIC16.					
4-G	RIC16	#41 W.Bettridge field goal attempt from 33 yards GOOD (H: #38 D.Sparks, LS: #81 P.Bunch), clock 11:44.					
Richmond 0, Virginia 20.							
	9 plays, 59 yards, 04:52						

#38 D.Sparks kickoff 65 yards to the RIC00, Touchback.

Richmon		

1-10	RIC25	Shotgun #9 Z.Palmer-Smith rush middle for 18 yards gain to the RIC43 (#20 J.Sanker), 1ST DOWN.	R2
1-10	RIC43	Shotgun #16 K.Wickersham rush middle for 7 yards gain to the RIC50 (#82 K.Butler; #91 J.Hammond).	
		Shotgun #9 7 Palmer-Smith rush middle for 1 yard loss to the BIC49 (#20 J.Sanker).	

Shotgun #16 K.Wickersham pass complete short right to #4 J.Garcia Jr. caught at UVA48, for 3 yards to the UVA48, out of RIC49 bounds at UVA48.

UVA48 Shotgun #16 K.Wickersham rush middle for 2 yards gain to the UVA46 (#90 J.Carter), 1ST DOWN.

1-10 RIC25 Shotgun #9.7 Palmer-Smith rush middle for 18 yards gain to the RIC43 (#20. I Sanker), 1ST DOWN

1-10 UVA46 Shotgun #9 Z.Palmer-Smith rush right for 6 yards gain to the UVA40 (#0 A.Clary). Shotgun #9 Z.Palmer-Smith rush middle for 6 yards gain to the UVA34 (#5 K.Robinson; #9 J.Jackson), 1ST DOWN. 2-4 UVA40 R4 Shotgun #16 K.Wickersham pass incomplete short right to #5 J.Griffin thrown to UVA22 broken up by #29 K.Shine.

1-10 UVA34 2-10 UVA34 Shotgun #16 K. Wickersham rush middle for 6 yards gain to the UVA28 (#7 J.Jackson; #20 J.Sanker).

- Shotgun #16 K.Wickersham rush middle for 2 yards gain to the UVA26 fumbled by #16 K.Wickersham at UVA25 forced by #82 K.Butler recovered by RIC #52 G.Carbajal at UVA26, End Of Play. UVA28 3-4
- 4-2 UVA26 Shotgun #16 K.Wickersham pass complete short left to #11 N.DeGennaro caught at UVA20, for 15 yards to the UVA11 (#7 P5 J.Jackson), 1ST DOWN.
- Shotgun #16 K.Wickersham pass complete short left to #7 J.Brown caught at UVA05, for 6 yards to the UVA05, End Of Play. 1-10 UVA11
- UVA05 Shotgun #16 K.Wickersham rush left for 5 yards gain to the UVA00 TOUCHDOWN, clock 04:48, 1ST DOWN. UVA03 #34 B.Peskin kick attempt good (H: #35 A.Trusler, LS: #57 B.Catanzarite)

Richmond 7, Virginia 20.

13 plays, 75 yards, 06:56 #45 W.McManus kickoff 56 yards to the UVA09 #20 X.Brown return 37 yards to the UVA46 (#21 J.Hayes).

Virginia drive starts at 04:48

- 1-10 UVA46 Shotgun #5 K.Pace rush left for 1 yard gain to the UVA47 (#2 J.Grant; #5 M.Fitz)
- Shotgun #5 K.Pace rush middle for 43 yards gain to the RIC10 (#21 J.Hayes), 1ST DOWN. UVA47
- 1-G RIC10 Shotgun #5 K.Pace rush middle for 7 yards gain to the RIC03 (#9 W.Galloway; #16 Q.Morris-Walker).
- Shotgun #5 K.Pace rush right for 3 yards gain to the RIC00 TOUCHDOWN, clock 03:16, 1ST DOWN. 2-G RIC03
- #41 W.Bettridge kick attempt good (H: #38 D.Sparks, LS: #81 P.Bunch). RIC03

Richmond 7, Virginia 27.

4 plays, 54 yards, 01:32

#38 D.Sparks kickoff 65 yards to the RIC00, Touchback.

Richmond drive starts at 03:16

- 1-10 RIC25 Shotgun #7 J.Brown rush right for 2 yards gain to the RIC27 (#0 A.Clary; #3 C.Thomas, Jr.).
- RIC27 Shotgun #16 K.Wickersham pass complete short right to #11 N.DeGennaro caught at RIC32, for 5 yards to the RIC32 (#9 2-8
- 3-3 RIC32 Shotgun #16 K.Wickersham pass incomplete short middle thrown to RIC30 broken up by #82 K.Butler.
- RIC32 #35 A.Trusler punt 42 yards to the UVA26, out of bounds at UVA26. 4-3 3 plays, 7 yards, 01:09

Virginia drive starts at 02:07

Shotgun #10 A.Colandrea pass incomplete short right to #8 M.Fields thrown to UVA30 broken up by #15 D.Stocker.

1-10 UVA26 2-10 UVA26 Shotgun #10 A.Colandrea pass complete short right to #8 M.Fields caught at UVA25, for 9 yards to the UVA35 (#15 D.Stocker; #8 D.Hoilette).

(01:56) Timeout.

UVA35 (01:56) Shotgun #20 X.Brown rush middle for 0 yards to the UVA35 (#9 W.Galloway). 3-1

(01:22) Timeout by RIC.

- 4-1 UVA35 #19 G.Brosterhous rush middle for 2 yards gain to the UVA37 (#93 T.Baldwin), 1ST DOWN.
- R12 Shotgun #10 A.Colandrea pass complete deep left to #8 M.Fields caught at RIC22, for 41 yards to the RIC22, End Of Play, 1-10 UVA37 P13 1ST DOWN.
- 1-10 RIC22 Shotgun #10 A.Colandrea pass incomplete deep left to #16 T.Neville thrown to RIC00 broken up by #10 C.Glassmyer.
- 2-10 RIC22 Shotgun #10 A.Colandrea pass incomplete short right to #4 C.Tyree thrown to RIC24. The previous play is under automatic review - "Incomplete pass". PLAY STANDS.
- PENALTY UVA False Start (#71 U.Nnanna) 5 yards from RIC22 to RIC27. NO PLAY. 3-10 RIC22
- 3-15 RIC27 Shotgun #10 A.Colandrea rush middle for 8 yards gain to the RIC19 (#21 J.Hayes), out of bounds. (00:03) Timeout by UVA.
- 4-7 RIC19 #41 W.Bettridge field goal attempt from 36 yards NO GOOD (H: #38 D.Sparks, LS: #81 P.Bunch), clock 00:00, TURNOVER ON DOWNS.

9 plays, 55 yards, 02:07

		Time		1st Downs			Conve	ersions			
Summary	Score	Poss	R	Р	X	Т	3rd	4td	Rushing	Passing	Penalties
Richmond	7	08:05	4	1	0	5	0-3	2-2	10-53	4-6-0-29	0-0
Virginia	10	06:55	3	2	0	5	0-3	1-1	10-49	4-7-0-69	1-5





SECOND QUARTER	RIC	UVA
Score	7	10
FIRST DOWNS	5	5
RUSHES-YARDS (NET)	10-53	10-49
PASSING YDS (NET)	29	69
Passes Cmp-Att-Int	4-6-0	4-7-0
TOTAL OFFENSE PLAYS-YARDS	16-82	17-118
Fumble Returns-Yards	0-0	0-0
Punt Returns-Yards	0-0	0-0
Kickoff Returns-Yards	0-0	1-37
Interception Returns-Yards	0-0	0-0
Punts (Number-Avg)	1-42.0	0-0.0
Fumbles-Lost	1-0	0-0
Penalties-Yards	0-0	1-5
Possession Time	08:05	06:55
Third-Down Conversions	0 of 3	0 of 3
Fourth-Down Conversions	2 of 2	1 of 1
Red-Zone Scores-Chances	1-1	1-2

RICHMOND							
Rushing	No.	Gain	Loss	Net	TD	Lg	Avg
Zach Palmer-Smith	4	30	1	29	0	18	7.2
Kyle Wickersham	5	22	0	22	1	7	4.4
Jamaal Brown	1	2	0	2	0	2	2.0
Gabriel Carbajal	0	0	0	0	0	0	0.0
Passing	C-A-I	'	Yds	TD	Long	l	Sack
Kyle Wickersham	4-6-0		29	0	15		0
Receiving	TAR	No.	Yards	s YA	C .	TD	Long
Nick DeGennaro	2	2	20	9)	0	15
Jamaal Brown	1	1	6	0		0	6
Jerry Garcia Jr.	1	1	3	0		0	3
Ja'Vion Griffin	1	0	0	0		0	0
Punting	No.	Yds	Avg	Lon	ıg	In20	ТВ
Aaron Trusler	1	42	42.0	42		0	0
Punt Returns	No.		Yards	1	ΓD	L	ong
Kick Returns	No.		Yards	7	ΓD	L	ong

Tackles	UA-A	Total	Sacks	TFL			
Jabril Hayes	3-0	3	0.0	0.0			
Wayne Galloway	2-1	3	0.0	1.0			
Jeremiah Grant	0-2	2	0.0	0.0			
Matei Fitz	1-1	2	1.0	1.0			
Qtr Time Scoring Play							

VIRGINIA							
Rushing	No.	Gain	Loss	Net	TD	Lg	Avg
Kobe Pace	4	54	0	54	1	43	13.5
Xavier Brown	2	6	0	6	0	6	3.0
Grady Brosterhous	1	2	0	2	0	2	2.0
Anthony Colandrea	3 8		21	-13	0	8	-4.3
Passing	C-A-I	•	Yds	TD	Lon	g	Sack
Anthony Colandrea	4-7-0		69	0	41		1
Receiving	TAR	No.	Yard	s Y	AC	TD	Long
Malachi Fields	4	3	62	1	0	0	41
Sackett Wood Jr.	1	1	7	3	3	0	7
Tyler Neville	1	0	0	()	0	0
Chris Tyree	1	0	0	()	0	0
Punting	No.	Yds	Avg	Loi	ng	In20	ТВ

Punt Returns	No.	Yards	TD	Long
Kick Returns	No.	Yards	TD	Long
Xavier Brown	1	37	0	37
Tackles	UA-A	Total	Sacks	TFL
Jonas Sanker	2-1	3	0.0	1.0
Antonio Clary	1-1	2	0.0	0.0
James Jackson	1-1	2	0.0	0.0
Jermarian Jackson	1-1	2	0.0	0.0
				V-H

2nd 11:44 UVA - #41 W.Bettridge 33 yd FG, 9-59, 04:52
 2nd 04:48 RIC - #16 K.Wickersham 5 yd rush (#34 B.Peskin kick), 13-75, 06:56
 2nd 03:16 UVA - #5 K.Pace 3 yd rush (#41 W.Bettridge kick), 4-54, 01:32

7-3 7-10

0-3



3rd Quarter

#45 W.McManus kickoff 50 yards to the UVA15 fair catch by #20 X.Brown at UVA15.

Virgir	nia drive	starts at 15:00	
1-10	UVA25	Shotgun #20 X.Brown rush right for 13 yards gain to the UVA38 (#10 C.Glassmyer; #7 M.Traynor), 1ST DOWN.	R14
1-10	UVA38	Shotgun #20 X.Brown rush right for 3 yards gain to the UVA41 (#10 C.Glassmyer; #7 M.Traynor).	
		Shotgun #20 X.Brown rush middle for 4 yards gain to the UVA45 (#8 D.Hoilette; #44 C.Stocklinski).	
3-3		Shotgun #10 A.Colandrea pass complete short right to #1 S.Harrison caught at RIC44, for 13 yards to the RIC42 (#15	P15
		D.Stocker), 1ST DOWN.	
1-10	RIC42	Shotgun #20 X.Brown rush right for 3 yards gain to the RIC39 (#2 J.Grant; #16 Q.Morris-Walker) PENALTY RIC Offside (#2	
		J.Grant) 5 yards from RIC42 to RIC37. NO PLAY.	
1-5		Shotgun #10 A.Colandrea rush middle for 5 yards gain to the RIC32, End Of Play, 1ST DOWN.	R16
1-10	RIC32	Shotgun #5 K.Pace rush middle for 3 yards gain to the RIC29 (#16 Q.Morris-Walker).	
2-7	RIC29	Shotgun #5 K.Pace rush middle for 10 yards gain to the RIC19 (#4 B.Parker), out of bounds, 1ST DOWN, PENALTY UVA	R17
		Holding (#8 M.Fields) 10 yards from RIC19 to RIC29.	
2-10	RIC29	Shotgun #10 A.Colandrea rush right for 12 yards gain to the RIC17, End Of Play, 1ST DOWN.	R18
1-10	RIC17	Shotgun #5 K.Pace rush left for 2 yards gain to the RIC15 (#41 Z.Chambers; #93 T.Baldwin).	
2-8	RIC15	Shotgun #10 A.Colandrea rush right for 3 yards gain to the RIC12 (#4 B.Parker), out of bounds.	
3-5	RIC12	Shotgun #10 A.Colandrea pass complete short left to #16 T.Neville caught at RIC08, for 5 yards to the RIC07 (#16 Q.Morris-	P19
		Walker; #20 T.Tomlinson), 1ST DOWN.	

#41 W.Bettridge kick attempt good (H: #38 D.Sparks, LS: #81 P.Bunch). Richmond 7, Virginia 34.

12 plays, 75 yards, 06:29

#38 D.Sparks kickoff 56 yards to the RIC09 #4 J.Garcia Jr. return 22 yards to the RIC31 (#20 J.Sanker).

1-G RIC07 Shotgun #10 A.Colandrea rush middle for 7 yards gain to the RIC00 TOUCHDOWN, clock 08:31.

Richmond drive starts at 08:31

RIC03

1-10 RIC31 Shotgun #16 K.Wickersham rush left for 0 yards to the RIC31 (#55 A.Britton).

- 2-10 RIC31 Shotgun #16 K.Wickersham pass complete short right to #11 N.DeGennaro caught at RIC36, for 4 yards to the RIC35 (#29 K.Shine).
- 3-6 RIC35 Shotgun #16 K.Wickersham pass complete short middle to #9 Z.Palmer-Smith caught at RIC36, for 7 yards to the RIC42 (#9 P7 J.Jackson), 1ST DOWN.
- 1-10 RIC42 Shotgun #16 K.Wickersham pass complete short right to #11 N.DeGennaro caught at UVA44, for 20 yards to the UVA38 P8 (#20 J.Sanker), 1ST DOWN.
- 1-10 UVA38 Shotgun #16 K.Wickersham pass incomplete short left to #6 M.Robbert thrown to UVA34.
- 2-10 UVA38 Shotgun #16 K.Wickersham pass incomplete short left to #7 J.Brown thrown to UVA43 QB hurried by #0 A.Clary.

wish left for O words asin to the LIVAO7 (#4 D Doulson)

- 3-10 UVA38 PENALTY RIC Delay Of Game (#16 K.Wickersham) 5 yards from UVA38 to UVA43. NO PLAY.
- 3-15 UVA43 Shotgun #16 K.Wickersham pass incomplete deep right to #1 L.Ellis thrown to UVA00.
- 4-15 UVA43 #35 A.Trusler punt 38 yards to the UVA05 fair catch by #0 A.Clary at UVA05.

Virginia drive starts at 05:44

7 plays, 26 yards, 02:47

1-10	CUAVO	Shotgun #34 J.Griese rush left for 2 yards gain to the OVAO7 (#4 B.Parker).	
2-8	UVA07	Shotgun #10 A.Colandrea pass complete short left to #83 D.Twitty caught at UVA19, for 12 yards to the UVA19 (#21	P20
		J.Haves), 1ST DOWN.	

- 1-10 UVA19 Shotgun #34 J.Griese rush middle for 2 yards gain to the UVA21 (#44 C.Stocklinski).
- 2-8 UVA21 Shotgun #10 A.Colandrea pass complete short left to #83 D.Twitty caught at UVA20, for 5 yards to the UVA26 (#25 P.Seelmann).
- 3-3 UVA26 Shotgun #34 J.Griese rush middle for 2 yards gain to the UVA28 (#5 M.Fitz)
- 4-1 UVA28 #19 Ğ.Brosterhous rush middle for 0 yards to the UVA28 (#93 T.Baldwin), TURNOVER ON DOWNS.

6 plays, 23 yards, 03:11

Richmond drive starts at 02:33 1-10 UVA28 Shotgun #38 A.Foster-Powell rush middle for 11 yards gain to the UVA17 (#20 J.Sanker; #4 K.Smith), 1ST DOWN. 1-10 UVA17 Shotgun #38 A.Foster-Powell rush middle for 4 yards gain to the UVA13 (#91 J.Hammond; #15 C.Bennett Jr.).

- 2-6 UVA13 Shotgun #38 A.Foster-Powell rush middle for 3 yards gain to the UVA10 (#0 A.Clary; #90 J.Carter).
- 3-3 UVA10 PENĂLTY RIC False Start (#56 T.Elia) 5 yards from UVA10 to UVA15. NÒ PLAY.
- 3-8 UVA15 Shotgun #16 K.Wickersham rush middle for 2 yards loss to the UVA17 (#90 J.Carter).
- 4-10 UVA17 #34 B.Peskin field goal attempt from 35 yards GOOD (H: #35 A.Trusler, LS: #57 B.Catanzarite), clock 00:00.

Richmond 10, Virginia 34.

5 plays, 11 yards, 02:33

		Time		1st D	owns		Conve	ersions			
Summary	Score	Poss	R	Р	X	Т	3rd	4td	Rushing	Passing	Penalties
Richmond	3	05:20	1	2	0	3	1-3	0-0	5-16	3-6-0-31	3-15
Virginia	7	09:40	4	3	0	7	2-3	0-1	14-68	4-4-0-35	1-10





THIRD QUARTER										RIC				UVA		
Score										3				7		
FIRST DOWNS										3				7		
RUSHES-YARDS (NE	ET)									5-16						
PASSING YDS (NET)									31				35		
Passes Cmp-Att-Int										3-6-0				4-4-0		
TOTAL OFFENSE PI	LAYS-YA	RDS								11-47				18-103		
Fumble Returns-Yards	S									0-0				0-0		
Punt Returns-Yards										0-0				0-0		
Kickoff Returns-Yards	3									1-22				0-0		
Interception Returns-	Yards									0-0				0-0		
Punts (Number-Avg)										1-38.0				0-0.0		
Fumbles-Lost										0-0				0-0		
Penalties-Yards										3-15				1-10		
Possession Time										05:20				09:40		
Third-Down Conversion	ons									1 of 3				2 of 3		
Fourth-Down Convers	ions									0 of 0				0 of 1		
Red-Zone Scores-Cha	ances									1-1				1-1		
	!	RICHM	IOND								VIRG	INIA				
Rushing	No.	Gain	Loss	Net	TD	Lg	Avg	Ru	ıshing	No.	Gain	Loss	Net	TD	Lg	Avg
Aziz Foster-Powell	3	18	0	18	0	11	6.0	An	thony Colandrea	4	27	0	27	1	12	6.8
Kyle Wickersham	2	0	2	-2	0	0	-1.0	Xa	vier Brown	3	20	0	20	0	13	6.7
								Ko	be Pace	3	15	0	15	0	10	5.0
								Ja	ck Griese	3	6	0	6	0	2	2.0
Passing	C-A-	ı Y	'ds	TD	Long		Sack	Pa	ssing	C-A	-I Y	'ds	TD	Long		Sack

Passing	C-A-I	Y	as i	D L	.ong	Sack	
Kyle Wickersham	3-6-0	3	31	0	20	0	
Receiving	TAR	No.	Yards	YAC	TD	D Long	
Nick DeGennaro	2	2	24	5	0	20	
Zach Palmer-Smith	1	1	7	6	0	7	
Matt Robbert	1	0	0	0	0	0	
Jamaal Brown	1	0	0	0	0	0	
Punting	No.	Yds	Avg	Long	In20	тв	
Aaron Trusler	1	38	38.0	38	1	0	
Punt Returns	No.		Yards	TD)	Long	
Kick Returns	No.		Yards	TD)	Long	
Jerry Garcia Jr.	1		22	0		22	
Tackles	UA-A	١	Total	Sa	cks	TFL	
Bryson Parker	3-0		3	0	.0	0.0	
Carsen Stocklinski	1-1		2	0	.0	0.0	
Carter Glassmyer	0-2		2	0	.0	0.0	
Matthew Traynor	0-2		2	0	.0	0.0	
•			_	·	. •	0.0	

Rushing	No.	Gain	Loss	Net	TD	Lg	Avg
Anthony Colandrea	4	27	0	27	1	12	6.8
Xavier Brown	3	20	0	20	0	13	6.7
Kobe Pace	3	15	0	15	0	10	5.0
Jack Griese	3	6	0	6	0	2	2.0
Passing	C-A-I	Y	ds	TD	Long		Sack
Anthony Colandrea	4-4-0	,	35	0	13		0
Receiving	TAR	No.	Yard	s YA	C .	TD	Long
Dakota Twitty	2	2	17	6	;	0	12
Suderian Harrison	1	1	13	2		0	13
Tyler Neville	1	1	5	1		0	5
Punting	No.	Yds	Avg	Lon	ıg	In20	ТВ
Punt Returns	No.		Yards	٦	ΓD	L	.ong
Kick Returns	No.		Yards	7	ΓD	L	.ong

Kick Returns	No.	Yards	TD	Long
Tackles	UA-A	Total	Sacks	TFL
Jonas Sanker	2-1	3	0.0	0.0
Jahmeer Carter	1-1	2	0.0	1.0
Anthony Britton	1-0	1	0.0	0.0
Antonio Clary	0-1	1	0.0	0.0
				V-H

3rd 08:31 UVA - #10 A.Colandrea 7 yd rush (#41 W.Bettridge kick), 12-75, 06:29 3rd 00:00 RIC - #34 B.Peskin 35 yd FG, 5-11, 02:33

Qtr Time Scoring Play

3-7

0-7



R10

R11

R13

4th Quarter

#45 W.McManus kickoff 60 yards to the UVA05 #20 X.Brown return 21 yards to the UVA26 (#13 K.Richardson).

Virginia drive starts at 15:00

- 1-10 UVA26 Shotgun #10 A.Colandrea pass complete short right to #5 K.Pace caught at UVA20, for 1 yard loss to the UVA25 (#41 Z.Chambers).
- 2-11 UVA25 Shotgun #10 A.Colandrea pass incomplete short left to #4 C.Tyree thrown to UVA24.
- 3-11 UVA25 Shotgun #10 A.Colandrea pass complete short middle to #8 M.Fields caught at UVA26, for 6 yards to the UVA31 (#7 M.Traynor).
- 4-5 UVA31 #38 D.Sparks punt 53 yards to the RIC16 fair catch by #11 N.DeGennaro at RIC16 PENALTY RIC Holding (#1 L.Ellis) 8 yards from RIC16 to RIC08.

3 plays, 5 yards, 01:44

Richmond drive starts at 13:16

- 1-10 RIC08 Shotgun #38 A.Foster-Powell rush middle for 0 yards to the RIC08 (#18 M.Diatta).
- 2-10 RIC08 Shotgun #16 K.Wickersham pass incomplete short left to #1 L.Ellis thrown to RIC15.
- 3-10 RIC08 Shotgun #16 K.Wickersham pass complete short middle to #1 L.Ellis caught at RIC10, for 2 yards to the RIC10 (#16 T.McDonald).
- 4-8 RIC10 #35 A.Trusler punt 41 yards to the UVA49 #0 A.Clary return 9 yards to the RIC42 (#43 O.Laughlin; #5 J.Griffin).

 3 plays, 2 yards, 01:33

Virginia drive starts at 11:43

- 1-10 RIC42 Shotgun #34 J.Griese rush right for 4 yards gain to the RIC38 (#41 Z.Chambers), out of bounds.
- 2-6 RIC38 Shotgun #34 J.Griese rush left for 2 yards gain to the RIC36 (#25 P.Seelmann).
- 3-4 RIC36 Shotgun #7 T.Muskett pass incomplete short right to #44 S.Wood Jr. thrown to RIC35 broken up by #7 M.Traynor.
- 4-4 RIC36 Shotgun #7 T.Muskett pass intercepted by #7 M.Traynor at RIC26 #7 M.Traynor return 6 yards to the RIC32 (#1 S.Harrison), out of bounds.

4 plays, 6 yards, 01:31

Richmond drive starts at 10:12

- 1-10 RIC32 Shotgun #9 Z.Palmer-Smith rush middle for 1 yard gain to the RIC33 (#10 B.Smiley III).
- 2-9 RIC33 Shotgun #16 K.Wickersham pass complete short right to #1 L.Ellis caught at RIC38, for 8 yards to the RIC41 (#6 D.Walker).
- 3-1 RIC41 Shotgun #16 K.Wickersham rush middle for 2 yards gain to the RIC43 (#55 A.Britton), 1ST DOWN.
- 1-10 RIC43 Shotgun #16 K.Wickersham pass complete short left to #11 N.DeGennaro caught at RIC41, for 6 yards to the RIC49 (#25 T.Jones).
- 2-4 RIC49 Shotgun #9 Z.Palmer-Smith rush middle for 3 yards gain to the UVA48 (#55 A.Britton; #44 D.Jones).
- 3-1 UVA48 Shotgun #9 Z.Palmer-Smith rush middle for 43 yards gain to the UVA05 (#6 D.Walker), 1ST DOWN.
- 1-G UVA05 Shotgun #38 A.Foster-Powell rush middle for 2 yards loss to the UVA07 (#10 B.Smiley III).
- 2-G UVA07 Shotgun #16 K.Wickersham sacked for loss of 0 yards to the UVA07 (#91 J.Hammond, #10 B.Smiley III). (05:31) Timeout by RIC.
- 3-G UVA07 Shotgun #3 Q. Veney rush right for 8 yards loss to the UVA15 (#26 C.Hardy).
- 4-G UVA15 #34 B.Peskin field goal attempt from 33 yards GOOD (H: #35 A.Trusler, LŚ: #57 B.Catanzarite), clock 04:46.

Richmond 13, Virginia 34.

10 plays, 53 yards, 05:26 #45 W.McManus kickoff 62 yards to the UVA03 fair catch by #20 X.Brown at UVA03.

Virginia drive starts at 04:46

- 1-10 UVA25 Shotgun #20 X.Brown rush middle for 3 yards gain to the UVA28 (#25 P.Seelmann).
- 2-7 UVA28 Shotgun #20 X.Brown rush middle for 3 yards gain to the UVA31 (#96 C.Byrd).
- 3-4 UVA31 Shotgun #20 X.Brown rush middle for 8 yards gain to the UVA39 (#4 B.Parker) PENALTY UVA Holding (#74 E.Sipe) 10 yards from UVA31 to UVA21. NO PLAY.
- 3-14 UVA21 Shotgun #7 T.Muskett pass incomplete deep left to #82 E.Wood thrown to RIC40.
- 4-14 UVA21 #38 D.Sparks punt 56 yards to the RIC23 fair catch by #11 N.DeGennaro at RIC23.

3 plays, -4 yards, 01:32

Richmond drive starts at 03:14

- 1-10 RIC23 Shotgun #38 A.Foster-Powell rush middle for 1 yard gain to the RIC24 (#30 E.Minter; #55 A.Britton).
- 2-9 RIC24 Shotgun #16 K.Wickersham pass complete short right to #11 N.DeGennaro caught at RIC33, for 9 yards to the RIC33 (#4 P12 K.Smith), 1ST DOWN.
- 1-10 RIC33 Shotgun #38 A.Foster-Powell rush middle for 2 yards gain to the RIC35 (#44 D.Jones; #93 B.Koudelka). (02:00) Timeout.
- 2-8 RIC35 Shotgún #38 A.Foster-Powell rush middle for 5 yards gain to the RIC40 (#25 T.Jones).
- 3-3 RIC40 Shotgun #38 A.Foster-Powell rush middle for 2 yards gain to the RIC42 (#30 E.Minter).
- 4-1 RIC42 Shotgun #38 A.Foster-Powell rush middle for 3 yards gain to the RIC45 (#30 E.Minter), 1ST DOWN.
- 1-10 RIC45 Shotgun #38 A.Foster-Powell rush middle for 2 yards gain to the RIC47 (#16 T.McDonald).

7 plays, 24 yards, 03:14

		Time		1st D	owns		Conve	ersions			
Summary	Score	Poss	R	Р	X	Т	3rd	4td	Rushing	Passing	Penalties
Richmond	3	10:13	3	1	0	4	2-5	1-1	14-54	4-5-0-25	1-8
Virginia	0	04:47	0	0	0	0	0-3	0-1	4-12	2-6-1-5	1-10



FOURTH QUARTER	RIC	UVA
Score	3	0
FIRST DOWNS	4	0
RUSHES-YARDS (NET)	14-54	4-12
PASSING YDS (NET)	25	5
Passes Cmp-Att-Int	4-5-0	2-6-1
TOTAL OFFENSE PLAYS-YARDS	19-79	10-17
Fumble Returns-Yards	0-0	0-0
Punt Returns-Yards	0-0	1-9
Kickoff Returns-Yards	0-0	1-21
Interception Returns-Yards	1-6	0-0
Punts (Number-Avg)	1-41.0	2-54.5
Fumbles-Lost	0-0	0-0
Penalties-Yards	1-8	1-10
Possession Time	10:13	04:47
Third-Down Conversions	2 of 5	0 of 3
Fourth-Down Conversions	1 of 1	0 of 1
Red-Zone Scores-Chances	1-1	0-0
RICHMOND	VIRGINI	Α

RICHMOND											
Rushing	No.	Gain	Loss	Net	TD	Lg	Avg				
Zach Palmer-Smith	3	47	0	47	0	43	15.7				
Aziz Foster-Powell	8	15	2	13	0	5	1.6				
Kyle Wickersham	2	2	0	2	0	2	1.0				
Quanye Veney	1	0	8	-8	0	0	-8.0				
Passing	C-A-I	'	Yds	TD	Long		Sack				
Kyle Wickersham	4-5-0		25	0	9		1				

Receiving	TAR	No.	Yards	YAC	TD	Long
Nick DeGennaro	2	2	15	8	0	9
Landon Ellis	3	2	10	3	0	8

Punting	No.	Yds	Avg	Long	In20	ТВ
Aaron Trusler	1	41	41.0	41	0	0
Punt Returns	No.		Yards	TD	Lo	ng
Kick Returns	No.		Yards	TD	Lo	ng

				9
Tackles	UA-A	Total	Sacks	TFL
Peyton Seelmann	2-0	2	0.0	0.0
Zach Chambers	2-0	2	0.0	1.0
Camden Byrd	1-0	1	0.0	0.0
Ja'Vion Griffin	0-1	1	0.0	0.0
Qtr Time Scoring P	lav			

		VINGI	NIA				
Rushing	No.	Gain	Loss	Net	TD	Lg	Avg
Jack Griese	2	6	0	6	0	4	3.0
Xavier Brown	2	6	0	6	0	3	3.0

Passing	C-A-I	Y	ds '	ΓD	Long		Sack
Anthony Colandrea	2-3-0		5	0	6		0
Tony Muskett	0-3-1	(0	0	0		0
Receiving	TAR	No.	Yards	YA	AC 1	ΓD	Long
Malachi Fields	1	1	6	5	5	0	6
Kobe Pace	1	1	-1	5	5	0	0
Chris Tyree	1	0	0	()	0	0
Sackett Wood Jr.	1	0	0	()	0	0
Punting	No.	Yds	Avg	Lor	ng	In20	ТВ
Daniel Sparks	2	109	54.5	56	6	1	0
Punt Returns	No.		Yards		TD		ong
Antonio Clary	1		9		0		9
Kick Returns	No.		Yards		TD	Long	
Xavier Brown	1		21		0		21
Tackles	UA-A	1	Total	;	Sacks		TFL
Anthony Britton	1-2		3		0.0		0.0
Ben Smiley III	2-1		3		0.5		1.5
Ethan Minter	2-1		3		0.0		0.0
Dorian Jones	0-2		2		0.0		0.0
							V-H

4th 04:46 RIC - #34 B.Peskin 33 yd FG, 10-53, 05:26

3-0



SCORE BY QUARTERS

Team	1st	2nd	3rd	4th	Total
Virginia	3	14	0	14	31
Wake Forest	10	10	10	0	30

SCORING SUMMARY

Qtr	Time	Scoring Play	V-H
1st	11:37	Wake F - #1 D.Claiborne 17 yd rush (#99 M.Dennis kick), 5-71, 01:51	0-7
1st	05:39	U. Va #41 W.Bettridge 19 yd FG, 6-68, 03:06	3-7
1st	02:27	Wake F - #99 M.Dennis 21 yd FG, 9-62, 03:12	3-10
2nd	13:01	Wake F - #1 D.Claiborne 2 yd rush (#99 M.Dennis kick), 2-9, 00:38	3-17
2nd	10:05	U. Va #16 T.Neville 18 yd pass from #10 A.Colandrea (#41 W.Bettridge kick), 8-68, 02:51	10-17
2nd	07:17	Wake F - #99 M.Dennis 38 yd FG, 8-55, 02:48	10-20
2nd	04:26	U. Va #16 T.Neville 24 yd pass from #10 A.Colandrea (#41 W.Bettridge kick), 8-75, 02:44	17-20
3rd	07:40	Wake F - #11 D.Greene 3 yd pass from #9 H.Bachmeier (#99 M.Dennis kick), 14-75, 07:20	17-27
3rd	02:10	Wake F - #99 M.Dennis 26 yd FG, 10-69, 03:43	17-30
4th	10:37	U. Va #11 T.Harris 24 yd pass from #10 A.Colandrea (#41 W.Bettridge kick), 7-66, 02:49	24-30
4th	02:07	U. Va #19 G.Brosterhous 1 yd rush (#41 W.Bettridge kick), 12-56, 05:13	31-30

TIME DETAILS

Kickoff time: 07:10 PM End of Game: 10:46 PM Total elapsed: 03:36

OFFICIALS

Referee: Jerry Magallanes Umpire: Jeremy Epps Linesman: Dan Harrington Line judge: Colin Formulak Back judge: Frederick Dimpfel Field judge: Steve Currie Side judge: Milton Britton Center judge: Art Brown Replay Official: Keith Roden

WEATHER

Weather: Sunny 72 F Wind: North West 8 mph



FULL GAME

VIRGINIA

RUSHING		No.	Gain	Loss	Net	TD	Lg	Avg
Xavier Brown		9	35	0	35	0	7	3.9
Anthony Colandrea		13	28	5	23	0	11	1.8
Kobe Pace		5	16	2	14	0	10	2.8
Grady Brosterhous		1	1	0	1	1	1	1.0
	Totals:	28	80	7	73	1	11	2.6
PASSING		С	-A-I	Yds	TD	Lon	g S	Sack
Anthony Colandrea		33-43-2		357	3	45	i	1
	Totals:	33	-43-2	357	3	45	1	1

DECENTALO			T40		Vand			T D	•
RECEIVING			TAR	No.	Yards	Y/	IC.	TD	Long
Malachi Fields			13	11	148	4	6	0	45
Trell Harris			11	7	91	2	7	1	24
Tyler Neville			4	4	68	2	3	2	24
Chris Tyree			4	4	11	1	8	0	6
Kobe Pace			5	4	8	2	6	0	7
Jaden Gibson			2	1	26	1	3	0	26
Xavier Brown			2	1	3	()	0	3
Sage Ennis			1	1	2	2	2	0	2
Andre Greene Jr.			1	0	0	()	0	0
	Tot	als:	43	33	357	15	55	3	45
PUNTING			No.	Yds	Avg	Lo	ng	In20	ТВ
Daniel Sparks			5	234	46.8	59	9	2	0
TEAM			1	0	0.0	C)	0	0
	Tot	als:	6	234	39.0	5	9	2	0
RETURNS		Pun	t	ŀ	Kickoff		ı	nter	ept
	No	Yds	. Lg	No	Yds	Lg	No	Yd	s Lg
Chris Tyree	1	11	11	2	52	28	0	0	0
Totals:	1	11	11	2	52	28	0	0	0

FIELD GOALS	Qtr	Time	Dist	Result		
Will Bettridge	1st	05:39	19	GOOD		

KICKOFFS	No.	Yards	Avg	ТВ	ОВ
Daniel Sparks	6	388	64.7	4	1

ALL-PURPOSE	Rush	Rcv	KR	PR	IR	Total
Malachi Fields	0	148	0	0	0	148
Trell Harris	0	91	0	0	0	91
Chris Tyree	0	11	52	11	0	74
Tyler Neville	0	68	0	0	0	68

FUMBLES Virginia - None

Wake Forest - Taylor Morin 1-1

WAKE FOREST

RUSHING	No.	Gain	Loss	Net	TD	Lg	Avg
Demond Claiborne	21	86	0	86	2	17	4.1
Tate Carney	6	34	0	34	0	13	5.7
Hank Bachmeier	13	45	24	21	0	16	1.6
Totals:	40	165	24	141	2	17	3.5

PASSING	C-/	4- I	Yds	TD	L	ong	Sack
Hank Bachmeier	27-4	12-0	403	1	42		6
Taylor Morin	0-1	0-1-0		0		0	0
Totals	s: 27-4	27-43-0		1	42		6
RECEIVING	TAR	No.	Yard	ls Y	AC	TD	Long
Donavon Greene	16	11	166	6	15	1	31
Taylor Morin	10	7	91		63	0	26
Horatio Fields	7	4	60		10	0	42
Deuce Alexander	5	3	45		18	0	34
Harry Lodge	2	1	31		20	0	31
Demond Claiborne	1	1	14		18	0	14
Walker Merrill	1	0	0		0	0	0
Hank Bachmeier	0	0	-4		0	0	0
Totals	s: 42	27	403	3	144	1	42

PUNTING	No.	Yds	Avg	Long	In20	ТВ
Ivan Mora	3	126	42.0	53	0	0
Totals:	3	126	42.0	53	0	0

RETURNS		Punt		ŀ	Cickot	f	I	ntercept		ot
	No	Yds	Lg	No	Yds	Lg	No	Yo	ls	Lg
Taylor Morin	1	-1	0	0	0	0	0	0)	0
Deuce Alexander	1	9	9	0	0	0	0	0)	0
Demond Claiborne	0	0	0	1	28	28	0	0)	0
Kevin Pointer	0	0	0	0	0	0	1	3	2	32
Jamare Glasker	0	0	0	0	0	0	1	0)	0
Totals:	2	8	9	1	28	28	2	3	2	32
FIELD GOALS		•	Qtr	Т	ime	Di	st Result		ılt	
Matthew Dennis			1st	0:	2:27	2	1 G		GOOD	
Matthew Dennis			2nd	0	7:17	3	В	G	00	D
Matthew Dennis			3rd	0:	2:10	2	6	G	00	D
KICKOFFS			No.	Ya	rds	Avg		ТВ	(ОВ
Tyler Black			4	2	59	64.8	3	3		0
Caleb Carlson			3	19	91	63.7	7	2		0
ALL-PURPOSE		•	Rush	Rc	v KF	R P	R	IR	To	otal
Donavon Greene			0	160	6 0	()	0	1	66
Demond Claiborne			86	14	28	3 0)	0	1	28
Taylor Morin			0	91	0		1	0	(90
Horatio Fields			0	60	0	C)	0	(60



FULL GAME	U. Va.	Wake F
FIRST DOWNS	23	25
Rushing	3	8
Passing	19	16
Penalty	1	1
NET YARDS RUSHING	73	141
Rushing Attempts	28	40
Average Per Rush	2.6	3.5
Rushing Touchdowns	1	2
Yards Gained Rushing	80	165
Yards Lost Rushing	7	24
NET YARDS PASSING	357	403
Completions-Attempts-Int	33-43-2	27-43-0
Average Per Attempt	8.3	9.4
Average Per Completion	10.8	14.9
Passing Touchdowns	3	1
TOTAL OFFENSE YARDS	430	544
Total offense plays	71	83
Average Gain Per Play	6.1	6.6
Fumbles: Number-Lost	0-0	1-1
Penalties: Number-Yards	5-50	4-35
PUNTS-YARDS	6-234	3-126
Average Yards Per Punt	39.0	42.0
Net Yards Per Punt	39.2	38.3
Inside 20	2	0
50+ Yards	1	1
Touchbacks	0	0
Fair catch	1	0
KICKOFF-YARDS	6-388	7-450
Average Yards Per Kickoff	64.7	64.3
Net Yards Per Kickoff	37.7	39
Touchbacks	4	5
Fair Catch Yards	0	0
Punt returns: Number-Yards-TD	1-11-0	2-8-0
Average Per Return	11.0	4.0
Kickoff returns: Number-Yds-TD	2-52-0	1-28-0
Average Per Return	26.0	28.0
nterceptions: Number-Yds-TD	0-0-0	2-32-0
Fumble Returns: Number-Yds-TD	0-0-0	0-0-0
Miscellaneous Yards	0	0
Possession Time	27:50	32:10
1st Quarter	07:40	07:20
2nd Quarter	08:05	06:55
2nd Quarter 3rd Quarter	08:05	11:24
4th Quarter	03:36	06:31
Fhird-Down Conversions	3-14	5-15
Fourth-Down Conversions Red-Zone Scores-Chances	3-3	2-4
	3-3	6-6
Touchdowns Field goals	2	3
Field goals	1	3
Sacks By: Number-Yards	6-24	1-3
PAT Kicks	4-4	3-3
Pts Conversions	0-0	0-0
Field Goals	1-1	3-3
Points off Turnover	0	10



FULL GAME VIRGINIA

# Name		Solo	Ast	Total	Sacks-Yds	TFL-Yds	FF	FR-Yds	Int-Yds	BrUp	Blks	QBH
0 Antonio Clary		3	8	11	1.0-0	1.0-0	0	1-0	0-0	0	0	0
20 Jonas Sanker		7	3	10	1.0-5	1.0-5	0	0-0	0-0	0	0	1
16 Trey McDonald		4	5	9	1.0-8	1.0-8	0	0-0	0-0	0	0	1
7 James Jackson		4	4	8	1.0-8	1.0-8	0	0-0	0-0	0	0	0
9 Jermarian Jacksor	l	4	2	6	0.0-0	0.0-0	0	0-0	0-0	1	0	0
18 Michael Diatta		4	2	6	0.0-0	0.0-0	0	0-0	0-0	0	0	1
5 Kam Robinson		3	2	5	1.0-2	1.0-2	0	0-0	0-0	0	0	0
3 Corey Thomas, Jr.		3	2	5	0.0-0	0.0-0	0	0-0	0-0	0	0	0
82 Kameron Butler		2	2	4	0.0-0	0.0-0	0	0-0	0-0	0	0	1
6 Dre Walker		3	0	3	0.0-0	0.0-0	0	0-0	0-0	0	0	0
8 Malcolm Greene		2	1	3	0.0-0	0.0-0	1	0-0	0-0	0	0	1
15 Chico Bennett Jr.		1	2	3	1.0-1	1.0-1	0	0-0	0-0	0	0	2
29 Kempton Shine		1	2	3	0.0-0	0.0-0	0	0-0	0-0	0	0	0
91 Jason Hammond		1	2	3	0.0-0	0.0-0	0	0-0	0-0	0	0	0
4 Kendren Smith		1	1	2	0.0-0	0.0-0	0	0-0	0-0	0	0	0
55 Anthony Britton		1	0	1	0.0-0	0.0-0	0	0-0	0-0	0	0	0
10 Anthony Colandrea	ı	1	0	1	0.0-0	0.0-0	0	0-0	0-0	0	0	0
25 Terrell Jones		0	1	1	0.0-0	0.0-0	0	0-0	0-0	0	0	0
20 Xavier Brown		0	1	1	0.0-0	0.0-0	0	0-0	0-0	0	0	0
	Totals	45	40	85	6.0-24	6.0-24	1	1-0	0-0	1	0	7

WAKE FOREST

# Name		Solo	Ast	Total	Sacks-Yds	TFL-Yds	FF	FR-Yds	Int-Yds	BrUp	Blks	QBH
21 Branson Combs		7	7	14	0.0-0	0.0-0	0	0-0	0-0	0	0	0
45 Nick Andersen		6	3	9	0.0-0	0.0-0	0	0-0	0-0	0	0	0
24 Dylan Hazen		2	6	8	0.0-0	0.0-0	0	0-0	0-0	0	0	0
7 Evan Slocum		4	2	6	0.0-0	1.0-2	0	0-0	0-0	0	0	0
25 Jamare Glasker		5	0	5	0.0-0	1.0-2	0	0-0	1-0	2	0	0
6 Rushaun Tongue		4	1	5	0.0-0	1.0-2	0	0-0	0-0	0	0	0
3 Capone Blue		3	2	5	0.0-0	0.0-0	0	0-0	0-0	0	0	0
13 Davaughn Patterso	on	1	3	4	0.0-0	0.5-1	0	0-0	0-0	0	0	0
18 BJ Williams		1	2	3	0.0-0	0.5-0	0	0-0	0-0	0	0	1
91 Kevin Pointer		2	0	2	1.0-3	1.0-3	0	0-0	1-32	0	0	0
5 Kendron Wayman		1	1	2	0.0-0	0.0-0	0	0-0	0-0	0	0	0
17 Zamari Stevenson		0	2	2	0.0-0	0.0-0	0	0-0	0-0	0	0	0
9 Quincy Bryant		1	0	1	0.0-0	0.0-0	0	0-0	0-0	0	0	1
18 Micah Mays Jr.		1	0	1	0.0-0	0.0-0	0	0-0	0-0	0	0	0
94 Zach Lohavichan		1	0	1	0.0-0	0.0-0	0	0-0	0-0	0	0	0
11 Justin Cody		0	1	1	0.0-0	0.0-0	0	0-0	0-0	0	0	0
42 Tyler Walton		0	1	1	0.0-0	0.0-0	0	0-0	0-0	0	0	0
30 Tate Carney		0	1	1	0.0-0	0.0-0	0	0-0	0-0	0	0	0
90 Camden Hardy		0	1	1	0.0-0	0.0-0	0	0-0	0-0	0	0	0
98 Wyatt Crespi		0	1	1	0.0-0	0.0-0	0	0-0	0-0	0	0	0
55 Bryce Ganious		0	1	1	0.0-0	0.0-0	0	0-0	0-0	0	0	1
8 Eldrick Robinson I	1	0	1	1	0.0-0	0.0-0	0	0-0	0-0	0	0	0
81 Deuce Alexander		0	0	0	0.0-0	0.0-0	0	0-0	0-0	0	1	0
	Totals	39	36	75	1.0-3	5.0-10	0	0-0	2-32	2	1	3



VIRGINIA

WAKE FOREST

Pos	##	OFFENSE	Pos	##	OFFENSE
QB	10	Colandrea, Anthony	RB	1	Claiborne, Demond
WR	11	Harris, Trell	WR	11	Greene, Donavon
TE	16	Neville, Tyler	WR	2	Morin, Taylor
WR	4	Tyree, Chris	WR	5	Fields, Horatio
RB	5	Pace, Kobe	OL	54	Gulbin, Matt
OL	51	Furnish, Ty	OL	62	Gordon, DeVonte
OL	54	Steen, Blake	OL	71	Trost, Keagen
OL	55	Stevens, Brian	OL	74	Petitbon, Luke
OL	68	Witmer, Jack	OL	77	Sell, George
OL	77	Josey, Noah	TE	89	Lodge, Harry
WR	8	Fields, Malachi	QB	9	Bachmeier, Hank
Pos	##	DEFENSE	Pos	##	DEFENSE
Pos	## 0	DEFENSE Clary, Antonio	Pos DB	## 13	DEFENSE Patterson, Davaughn
	0	Clary, Antonio	DB	13	Patterson, Davaughn
S		Clary, Antonio Bennett Jr., Chico			
S DE	0 15	Clary, Antonio	DB DL	13 18	Patterson, Davaughn Williams, BJ
S DE S	0 15 20	Clary, Antonio Bennett Jr., Chico Sanker, Jonas	DB DL LB	13 18 21	Patterson, Davaughn Williams, BJ Combs, Branson
S DE S CB	0 15 20 29	Clary, Antonio Bennett Jr., Chico Sanker, Jonas Shine, Kempton	DB DL LB LB	13 18 21 24	Patterson, Davaughn Williams, BJ Combs, Branson Hazen, Dylan
S DE S CB S	0 15 20 29 3	Clary, Antonio Bennett Jr., Chico Sanker, Jonas Shine, Kempton Thomas, Jr., Corey	DB DL LB LB DB	13 18 21 24 25	Patterson, Davaughn Williams, BJ Combs, Branson Hazen, Dylan Glasker, Jamare
S DE S CB S LB	0 15 20 29 3 5	Clary, Antonio Bennett Jr., Chico Sanker, Jonas Shine, Kempton Thomas, Jr., Corey Robinson, Kam Jackson, James	DB DL LB LB DB	13 18 21 24 25 3	Patterson, Davaughn Williams, BJ Combs, Branson Hazen, Dylan Glasker, Jamare Blue, Capone
S DE S CB S LB	0 15 20 29 3 5	Clary, Antonio Bennett Jr., Chico Sanker, Jonas Shine, Kempton Thomas, Jr., Corey Robinson, Kam	DB DL LB LB DB DB DB	13 18 21 24 25 3 45	Patterson, Davaughn Williams, BJ Combs, Branson Hazen, Dylan Glasker, Jamare Blue, Capone Andersen, Nick
S DE S CB S LB LB DE	0 15 20 29 3 5 7	Clary, Antonio Bennett Jr., Chico Sanker, Jonas Shine, Kempton Thomas, Jr., Corey Robinson, Kam Jackson, James Butler, Kameron	DB DL LB LB DB DB DB DB DC	13 18 21 24 25 3 45	Patterson, Davaughn Williams, BJ Combs, Branson Hazen, Dylan Glasker, Jamare Blue, Capone Andersen, Nick Wayman, Kendron

Virginia

0-Ennis, Sage, 1-Harrison, Suderian, 10-Smiley III, Ben, 16-McDonald, Trey, 18-Diatta, Michael, 19-Brosterhous, Grady, 2-Greene Jr., Andre, 20-Brown, Xavier, 22-Gaines, Elijah, 25-Jones, Terrell, 26-Hardy, Caleb, 30-Minter, Ethan, 31-Gaffney, Micah, 32-Danley, Landon, 34-Griese, Jack, 38-Sparks, Daniel, 4-Smith, Kendren, 41-Bettridge, Will, 44-Wood Jr., Sackett, 44-Jones, Dorian, 55-Britton, Anthony, 6-Walker, Dre, 60-Patterson, Charlie, 71-Nnanna, Ugonna, 8-Greene, Malcolm, 81-Bunch, Payton, 82-Wood, Eli, 83-Twitty, Dakota, 9-Gibson, Jaden

Wake Forest

10-Kelley, C'Darius, 11-Cody, Justin, 12-Mull, Jaxon, 17-Stevenson, Zamari, 18-Mays Jr., Micah, 20-Hite, Cameron, 21-Igwebe, Zach, 30-Carney, Tate, 32-Cobb, Will, 36-Mora, Ivan, 37-Tackie Jr., William, 38-Borriello, Anthony, 4-Merrill, Walker, 42-Walton, Tyler, 6-Tongue, Rushaun, 70-Sharpe, Nick, 72-Russell, Erik, 76-Collins, Jaydon, 79-Steih, George, 8-Robinson II, Eldrick, 81-Alexander, Deuce, 9-Bryant, Quincy, 90-Hardy, Camden, 91-Pointer, Kevin, 97-Carlson, Caleb, 98-Crespi, Wyatt, 98-Black, Tyler, 99-Dennis, Matthew



VIRGINIA

			Drive Started			Drive Ended			med
Team	Qtr	Spot	Time	Obtained	Spot	Time	How lost	PI - Yds	TOP
U. Va.	1st	U. Va.25	15:00	Kickoff	U. Va.28	13:28	Punt	3 - 3	01:32
U. Va.		U. Va.25	11:37	Kickoff	U. Va.47	09:52	Punt	5 - 22	01:45
U. Va.		U. Va.31	08:45	Punt	Wake F01	05:39	*FIELD GOAL	6 - 68	03:06
U. Va.		U. Va.25	02:27	Kickoff	U. Va.27	01:10	Punt	3 - 2	01:17
U. Va.	2nd	U. Va.37	14:53	Punt	U. Va.40	13:39	Interception	3 - 3	01:14
U. Va.		U. Va.32	12:56	Kickoff	Wake F00	10:05	*TOUCHDOWN	8 - 68	02:51
U. Va.		U. Va.25	07:10	Kickoff	Wake F00	04:26	*TOUCHDOWN	8 - 75	02:44
U. Va.		U. Va.30	01:08	Downs	U. Va.48	00:04	Punt	6 - 18	01:04
U. Va.	3rd	U. Va.25	07:40	Kickoff	U. Va.48	05:53	Interception	5 - 23	01:47
U. Va.		U. Va.25	02:10	Kickoff	U. Va.24	00:21	Punt	31	01:49
U. Va.	4th	U. Va.34	13:26	Punt	Wake F00	10:37	*TOUCHDOWN	7 - 66	02:49
U. Va.		U. Va.44	07:20	Downs	Wake F00	02:07	*TOUCHDOWN	12 - 56	05:13
U. Va.		U. Va.29	01:24	Fumble	U. Va.36	00:57	Punt	3 - 7	00:27

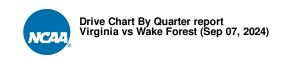
Virginia	Q1	Q2	Q3	Q4	H1	H2	Total
Time of possession	07:40	08:05	03:36	08:29	15:45	12:05	27:50
3rd down conversions	0-4	1-4	1-2	1-4	1-8	2-6	3-14
Average field position	U. Va.27	U. Va.31	U. Va.25	U. Va.36	U. Va.29	U. Va.31	U. Va.30
4th down conversions	0-0	1-1	0-0	2-2	1-1	2-2	3-3

WAKE FOREST

			Drive Starte	ed		Drive En	ded	Consumed		
Team	Qtr	Spot	Time	Obtained	Spot	Time	How lost	PI - Yds	TOP	
Wake F	1st	Wake F29	13:28	Punt	U. Va.00	11:37	*TOUCHDOWN	5 - 71	01:51	
Wake F		Wake F14	09:52	Punt	Wake F16	08:45	Punt	3 - 2	01:07	
Wake F		Wake F35	05:39	Kickoff	U. Va.03	02:27	*FIELD GOAL	9 - 62	03:12	
Wake F		Wake F28	01:10	Punt	Wake F27	14:53	Punt	31	01:17	
Wake F	2nd	U. Va.09	13:39	Interception	U. Va.00	13:01	*TOUCHDOWN	2 - 9	00:38	
Wake F		Wake F25	10:05	Kickoff	U. Va.20	07:17	*FIELD GOAL	8 - 55	02:48	
Wake F		Wake F29	04:17	Kickoff	U. Va.30	01:08	Downs	9 - 41	03:09	
Wake F		U. Va.39	00:04	Punt	U. Va.13	00:00	End of half	1 - 26	00:04	
Wake F	3rd	Wake F25	15:00	Kickoff	U. Va.00	07:40	*TOUCHDOWN	14 - 75	07:20	
Wake F		Wake F23	05:53	Interception	U. Va.08	02:10	*FIELD GOAL	10 - 69	03:43	
Wake F		Wake F27	00:21	Punt	Wake F40	13:26	Punt	6 - 13	01:55	
Wake F	4th	Wake F25	10:37	Kickoff	U. Va.44	07:20	Downs	7 - 31	03:17	
Wake F		Wake F25	02:07	Kickoff	U. Va.29	01:24	Fumble	4 - 46	00:43	
Wake F		Wake F05	00:57	Punt				5 - 40	00:00	

Wake Forest	Q1	Q2	Q3	Q4	H1	H2	Total
Time of possession	07:20	06:55	11:24	06:31	14:15	17:55	32:10
3rd down conversions	1-4	0-2	2-6	2-3	1-6	4-9	5-15
Average field position	Wake F27	U. Va.48	Wake F25	Wake F18	Wake F39	Wake F22	Wake F32
4th down conversions	0-0	0-1	2-2	0-1	0-1	2-3	2-4





			Drive Starte	ed		Drive En	ded	Consu	med
Team	Qtr	Spot	Time	Obtained	Spot	Time	How lost	PI - Yds	TOP
U. Va.	1st	U. Va.25	15:00	Kickoff	U. Va.28	13:28	Punt	3 - 3	01:32
Wake F		Wake F29	13:28	Punt	U. Va.00	11:37	*TOUCHDOWN	5 - 71	01:51
U. Va.		U. Va.25	11:37	Kickoff	U. Va.47	09:52	Punt	5 - 22	01:45
Wake F		Wake F14	09:52	Punt	Wake F16	08:45	Punt	3 - 2	01:07
U. Va.		U. Va.31	08:45	Punt	Wake F01	05:39	*FIELD GOAL	6 - 68	03:06
Wake F		Wake F35	05:39	Kickoff	U. Va.03	02:27	*FIELD GOAL	9 - 62	03:12
U. Va.		U. Va.25	02:27	Kickoff	U. Va.27	01:10	Punt	3 - 2	01:17
Wake F		Wake F28	01:10	Punt	Wake F27	14:53	Punt	31	01:17
U. Va.	2nd	U. Va.37	14:53	Punt	U. Va.40	13:39	Interception	3 - 3	01:14
Wake F		U. Va.09	13:39	Interception	U. Va.00	13:01	*TOUCHDOWN	2 - 9	00:38
U. Va.		U. Va.32	12:56	Kickoff	Wake F00	10:05	*TOUCHDOWN	8 - 68	02:51
Wake F		Wake F25	10:05	Kickoff	U. Va.20	07:17	*FIELD GOAL	8 - 55	02:48
U. Va.		U. Va.25	07:10	Kickoff	Wake F00	04:26	*TOUCHDOWN	8 - 75	02:44
Wake F		Wake F29	04:17	Kickoff	U. Va.30	01:08	Downs	9 - 41	03:09
U. Va.		U. Va.30	01:08	Downs	U. Va.48	00:04	Punt	6 - 18	01:04
Wake F		U. Va.39	00:04	Punt	U. Va.13	00:00	End of half	1 - 26	00:04
Wake F	3rd	Wake F25	15:00	Kickoff	U. Va.00	07:40	*TOUCHDOWN	14 - 75	07:20
U. Va.		U. Va.25	07:40	Kickoff	U. Va.48	05:53	Interception	5 - 23	01:47
Wake F		Wake F23	05:53	Interception	U. Va.08	02:10	*FIELD GOAL	10 - 69	03:43
U. Va.		U. Va.25	02:10	Kickoff	U. Va.24	00:21	Punt	31	01:49
Wake F		Wake F27	00:21	Punt	Wake F40	13:26	Punt	6 - 13	01:55
U. Va.	4th	U. Va.34	13:26	Punt	Wake F00	10:37	*TOUCHDOWN	7 - 66	02:49
Wake F		Wake F25	10:37	Kickoff	U. Va.44	07:20	Downs	7 - 31	03:17
U. Va.		U. Va.44	07:20	Downs	Wake F00	02:07	*TOUCHDOWN	12 - 56	05:13
Wake F		Wake F25	02:07	Kickoff	U. Va.29	01:24	Fumble	4 - 46	00:43
U. Va.		U. Va.29	01:24	Fumble	U. Va.36	00:57	Punt	3 - 7	00:27
Wake F		Wake F05	00:57	Punt				5 - 40	00:00



P2

R3

P3

1st Quarter

Wake Forest wins toss and defers; UVA will receive; WFU will defend North end-zone.

#98 T.Black kickoff 65 yards to the U. Va.00, Touchback.

Virginia drive starts at 15:00

- 1-10 U. Va.25 No Huddle-Shotgun #10 A.Colandrea pass complete short middle to #4 C.Tyree caught at U. Va.23, for 6 yards to the U. Va.31 (#21 B.Combs).
- 2-4 U. Va.31 PENALTY U. Va. False Start (#11 T.Harris) 5 yards from U. Va.31 to U. Va.26. NO PLAY.
- 2-9 U. Va.26 No Huddle-Shotgun #10 A.Colandrea pass incomplete short right to #11 T.Harris thrown to U. Va.36 broken up by #25 J.Glasker.
- 3-9 U. Va.26 No Huddle-Shotgun #10 A.Colandrea rush left for 2 yards gain to the U. Va.28 (#91 K.Pointer).
- 4-7 U. Va.28 #38 D.Sparks punt 43 yards to the Wake F29, TURNOVER ON DOWNS.

Wake Forest drive starts at 13:28

- 1-10 Wake F29 No Huddle-Shotgun #1 D.Claiborne rush middle for 1 yard gain to the Wake F30 (#5 K.Robinson; #15 C.Bennett Jr.).
- 2-9 Wake F30 No Huddle-Shotgun #9 H.Bachmeier pass complete short left to #1 D.Claiborne caught at Wake F26, for 14 yards to the P1 Wake F44 (#0 A.Clary), 1ST DOWN.

3 plays, 3 yards, 01:32

- 1-10 Wake F44 No Huddle-Shotgun #9 H.Bachmeier pass complete short left to #89 H.Lodge caught at U. Va.45, for 31 yards to the U. Va.25 (#5 K.Robinson), 1ST DOWN.
- 1-10 U. Va.25 No Huddle-Shotgun #9 H.Bachmeier pass complete short middle to #11 D.Greene caught at U. Va.17, for 8 yards to the U. Va.17 (#9 J.Jackson).
- 2-2 U. Va.17 No Huddle-Shotgun #1 D.Claiborne rush middle for 17 yards gain to the U. Va.00 TOUCHDOWN, clock 11:37, 1ST
 - U. Va.03 #99 M.Dennis kick attempt good (H: #36 I.Mora, LS: #32 W.Cobb).

Virginia 0, Wake Forest 7.

5 plays, 71 yards, 01:51

#97 C.Carlson kickoff 65 yards to the U. Va.00, Touchback. Virginia drive starts at 11:37

- 1-10 U. Va.25 No Huddle-Shotgun #10 A.Colandrea pass complete short left to #8 M.Fields caught at U. Va.25, for 1 yard to the U. Va.26 (#25 J.Glasker).
- 2-9 U. Va.26 No Huddle-Shotgun #10 A.Colandrea pass complete short right to #8 M.Fields caught at U. Va.45, for 19 yards to the U. P1 Va.45 (#25 J.Glasker), 1ST DOWN.

5 plays, 22 yards, 01:45

- 1-10 U. Va.45 No Huddle-Shotgun #10 A.Colandrea pass incomplete deep middle to #11 T.Harris thrown to Wake F05.
- 2-10 U. Va.45 No Huddle-Shotgun #10 A.Colandrea rush middle for 2 yards gain to the U. Va.47 (#21 B.Combs).
- 3-8 U. Va.47 No Huddle-Shotgun #10 A.Colandrea pass incomplete short left to #2 A.Greene Jr. thrown to Wake F40.
- 4-8 U. Va.47 #38 D.Sparks punt 39 yards to the Wake F14 fair catch by #2 T.Morin at Wake F14.

Wake Forest drive starts at 09:52

- 1-10 Wake F14 No Huddle-Shotgun #1 D.Claiborne rush middle for 4 yards gain to the Wake F18 (#18 M.Diatta).
- 2-6 Wake F18 No Huddle-Shotgun #9 H.Bachmeier sacked for loss of 2 yards to the Wake F16 (#5 K.Robinson).
- 3-8 Wake F16 No Huddle-Shotgun #9 H.Bachmeier pass incomplete deep right to #11 D.Greene thrown to Wake F37.
- 4-8 Wake F16 #36 I.Mora punt 53 yards to the U. Va.31, TURNOVER ON DOWNS. 3 plays, 2 yards, 01:07

Virginia drive starts at 08:45

- 1-10 U. Va.31 No Huddle-Shotgun #10 A.Colandrea pass complete deep left to #8 M.Fields caught at Wake F48, for 21 yards to the Wake F48, End Of Play, 1ST DOWN.
- 1-10 Wake F48 No Huddle-Shotgun #10 A.Colandrea pass complete short left to #8 M.Fields caught at Wake F40, for 45 yards to the Wake F03 (#45 N.Andersen), 1ST DOWN.
- 1-G Wake F03 Shotgun #10 A Colandrea rush right for 2 yards gain to the Wake F01 (#24 D.Hazen; #45 N.Andersen).
- 2-G Wake F01 Shotgun #10 A.Colandrea rush right for 0 yards to the Wake F01 (#21 B.Combs).
- 3-G Wake F01 No Huddle-Shotgun #5 K.Pace rush right for 0 yards to the Wake F01 (#7 E.Slocum; #11 J.Cody).
- 4-G Wake F01 #41 W.Bettridge field goal attempt from 19 yards GOOD (H: #38 D.Sparks, LS: #81 P.Bunch), clock 05:39.

Virginia 3, Wake Forest 7.

6 plays, 68 yards, 03:06 #38 D.Sparks kickoff 64 yards to the Wake F01, out of bounds at Wake F01.

Wake Forest drive starts at 05:39

- 1-10 Wake F35 No Huddle-Shotgun #1 D.Claiborne rush middle for 0 yards to the Wake F35 (#0 A.Clary; #25 T.Jones).
- 2-10 Wake F35 PENALTY Wake F False Start (#89 H.Lodge) 5 yards from Wake F35 to Wake F30. NO PLAY.
- 2-15 Wake F30 No Huddle-Shotgun #9 H.Bachmeier pass complete short left to #5 H.Fields caught at Wake F37, for 10 yards to the Wake F40 (#5 K.Robinson).
- 3-5 Wake F40 No Huddle-Shotgun #9 H.Bachmeier pass complete deep left to #5 H.Fields caught at U. Va.31, for 42 yards to the U. Va.18 (#9 J.Jackson), 1ST DOWN.
- 1-10 U. Va.18 No Huddle-Shotgun #1 D.Claiborne rush middle for 9 yards gain to the U. Va.09 (#55 A.Britton).
- 2-1 U. Va.09 No Huddle-Shotgun #1 D.Claiborne rush middle for 4 yards gain to the U. Va.05 (#9 J.Jackson), 1ST DOWN. R5
 1-G U. Va.05 No Huddle-Shotgun #1 D.Claiborne rush middle for 2 yards gain to the U. Va.03 (#0 A.Clary; #7 J.Jackson).
- 2-G U. Va.03 No Huddle-Shotgun #9 H.Bachmeier pass incomplete short left to #89 H.Lodge thrown to U. Va.03 QB hurried by #20 J.Sanker.
- 3-G U. Va.03 No Huddle-Shotgun #9 H.Bachmeier pass incomplete short right to #2 T.Morin thrown to U. Va.00.
- 4-G U. Va.03 #99 M.Dennis field goal attempt from 21 yards GOOD (H: #36 I.Mora, LS: #32 W.Cobb), clock 02:27.

Virginia 3, Wake Forest 10. 9 plays, 62 yards, 03:12

#98 T.Black kickoff 65 yards to the U. Va.00, Touchback.

Virginia drive starts at 02:27

1-10 U. Va.25 No Huddle-Shotgun #10 A.Colandrea pass complete short right to #4 C.Tyree caught at U. Va.23, for 2 yards loss to the U. Va.23 (#7 E.Slocum).



2-12 U. Va.23 No Huddle-Shotgun #5 K.Pace rush left for 4 yards gain to the U. Va.27 (#24 D.Hazen; #17 Z.Stevenson).

3-8 U. Va.27 No Huddle-Shotgun #10 A.Colandrea pass incomplete short right to #9 J.Gibson thrown to U. Va.40 QB hurried by #9

Q.Bryant and #55 B.Ganious.

4-8 U. Va.27 #38 D.Sparks punt 44 yards to the Wake F29 #2 T.Morin return for loss of 1 yard to the Wake F28 (#4 K.Smith; #20 J.Sanker).

3 plays, 2 yards, 01:17

Wake Forest drive starts at 01:10

1-10 Wake F28 No Huddle-Shotgun #9 H.Bachmeier pass incomplete deep right to #5 H.Fields thrown to U. Va.41. The previous play is under automatic review - "Incomplete pass". PLAY OVERTURNED. (Original Play: No Huddle-Shotgun #9 H.Bachmeier pass complete deep right to #5 H.Fields caught at U. Va.41, for 31 yards to the U. Va.41 (#9 J.Jackson), 1ST DOWN).

2-10 Wake F28 No Huddle-Shotgun #9 H.Bachmeier sacked for loss of 8 yards to the Wake F20 (#7 J.Jackson).

3-18 Wake F20 No Huddle-Shotgun #9 H.Bachmeier rush right for 12 yards gain to the Wake F32 (#5 K.Robinśon; #7 J.Jackson).

4-6 Wake F32 PENALTY Wake F False Start (#30 T.Carney) 5 yards from Wake F32 to Wake F27. NO PLAY.

		Time		1st D	owns		Conve	rsions			
Summary	Score	Poss	R	Р	X	Т	3rd	4td	Rushing	Passing	Penalties
Virginia	3	07:40	0	3	0	3	0-4	0-0	6-10	6-10-0-90	1-5
Wake Forest	10	07:20	2	3	0	5	1-4	0-0	10-39	5-9-0-105	2-10





FIRST QUARTER								ı	J. Va.				Wake	F	
Score									3				10		
FIRST DOWNS									3				5		
RUSHES-YARDS (NE	ET)								6-10				10-39	9	
PASSING YDS (NET)								90				105		
Passes Cmp-Att-Int								(6-10-0				5-9-0)	
TOTAL OFFENSE PI	LAYS-YA	RDS						1	6-100				19-14	4	
Fumble Returns-Yards	S								0-0				0-0		
Punt Returns-Yards									0-0				11		
Kickoff Returns-Yards	3								0-0				0-0		
Interception Returns-	⁄ards								0-0				0-0		
Punts (Number-Avg)								(3-42.0				1-53.	0	
Fumbles-Lost									0-0				0-0		
Penalties-Yards									1-5				2-10)	
Possession Time									07:40				07:20)	
Third-Down Conversion	ns								0 of 4				1 of 4	4	
Fourth-Down Convers	ions								0 of 0				0 of (0	
Red-Zone Scores-Cha	ances								1-1				2-2		
		VIRG	INIA						WAKE FOREST						
Rushing	No.	Gain	Loss	Net	TD	Lg	Avg	Rushing	No.	Gain	Loss	Net	TD	Lg	Avg
Anthony Colandrea	4	6	0	6	0	2	1.5	Demond Claiborne	7	37	0	37	1	17	5.3
Kobe Pace	2	4	0	4	0	4	2.0	Hank Bachmeier	3	12	10	2	0	12	0.7
Passing	C-A	I	Yds	TD	Lon	g	Sack	Passing	C-A-	·I Y	ds 1	ΓD	Long	3	Sack
Anthony Colandrea	6-10	-0	90	0	45		0	Hank Bachmeier	5-9-0	0 1	05	0	42		2
Receiving	TAR	No.	Yards	YA	AC.	TD	Long	Receiving	TAR	No.	Yards	Y	C	TD	Long
Malachi Fields	4	4	86	3	8	0	45	Horatio Fields	3	2	52	1	6	0	42
Chris Tyree	2	2	4	8	3	0	6	Harry Lodge	2	1	31	2	0	0	31
Trell Harris	2	0	0	C)	0	0	Demond Claiborne	1	1	14	1	8	0	14
Andre Greene Jr.	1	0	0	C)	0	0	Donavon Greene	2	1	8	()	0	8
Punting	No.	Yds	Avg	Lor	ng	In20	ТВ	Punting	No.	Yds	Avg	Loi	ng	In20	ТВ
Daniel Sparks	3	126	42.0	44	1	1	0	Ivan Mora	1	53	53.0	50	3	0	0
Punt Returns	No.		Yards		TD	L	ong	Punt Returns	No.		Yards		TD	L	.ong
								Taulan Manin					_		

					Taylor Morin	1	-1	0	0
Kick Returns	No.	Yards	TD	Long	Kick Returns	No.	Yards	TD	Long
Tackles	UA-A	Total	Sacks	TFL	Tackles	UA-A	Total	Sacks	TFL
Kam Robinson	3-2	5	1.0	1.0	Branson Combs	3-0	3	0.0	0.0
Antonio Clary	1-2	3	0.0	0.0	Dylan Hazen	0-2	2	0.0	0.0
James Jackson	1-2	3	1.0	1.0	Evan Slocum	1-1	2	0.0	1.0
Jermarian Jackson	3-0	3	0.0	0.0	Jamare Glasker	2-0	2	0.0	0.0
Qtr Time Scoring P	lay								V-H
1st 11:37 Wake F - #	f D.Claiborn	e 17 yd rush (#99 M.Dennis	s kick), 5-71,	01:51				0-7
1st 05:39 U. Va #4	1 W.Bettridg	e 19 yd FG, 6	-68, 03:06						3-7
1st 02:27 Wake F - #	#99 M.Dennis	21 yd FG, 9-	62, 03:12						3-10



R7

P8

R7

P11

R8

P9

2nd Quarter

4-11 Wake F27 #36 I.Mora punt 36 yards to the U. Va.37, out of bounds at U. Va.37.

3 plays, -1 yards, 01:17

Virginia drive starts at 14:53

No Huddle-Shotgun #20 X.Brown rush left for 2 yards gain to the U. Va.39 (#21 B.Combs). 1-10 U. Va.37

U. Va.39 No Huddle-Shotgun #10 A.Colandrea rush middle for 1 yard gain to the U. Va.40 (#13 D.Patterson; #42 T.Walton).

No Huddle-Shotgun #10 A.Colandrea pass intercepted by #91 K.Pointer at U. Va.41 #91 K.Pointer return 32 yards to the U. Va.40 3-7 U. Va.09 (#10 A.Colandrea).

3 plays, 3 yards, 01:14

Wake Forest drive starts at 13:39

No Huddle-Shotgun #1 D.Claiborne rush middle for 7 yards gain to the U. Va.02 (#4 K.Smith). 1-G U. Va.09

No Huddle-Shotgun #1 D.Claiborne rush middle for 2 yards gain to the U. Va.00 TOUCHDOWN, clock 13:01. 2-G U. Va.02

U. Va.03 #99 M.Dennis kick attempt good (H: #36 I.Mora, LS: #32 W.Cobb).

Virginia 3, Wake Forest 17.

2 plays, 9 yards, 00:38

#97 C.Carlson kickoff 61 yards to the U. Va.04 #4 C.Tyree return 28 yards to the U. Va.32 (#6 R.Tongue).

Virginia drive starts at 12:56

1-10 U. Va.32 No Huddle-Shotgun #10 A.Colandrea pass complete short left to #5 K.Pace caught at U. Va.25, for 1 yard loss to the U. Va.31 (#13 D.Patterson; #18 B.Williams).

2-11 U. Va.31 No Huddle-Shotgun #10 A.Colandrea pass incomplete short left to #8 M.Fields thrown to U. Va.47.

3-11 U. Va.31 No Huddle-Shotgun #10 A.Colandrea pass complete short left to #11 T.Harris caught at U. Va.45, for 14 yards to the U. P4 Va.45 (#6 R.Tongue), 1ST DOWN.

1-10 U. Va.45 No Huddle-Shotgun #10 A.Colandrea pass complete short middle to #8 M.Fields caught at Wake F46, for 12 yards to the P5 Wake F43 (#6 R.Tongue), 1ST DOWN.

1-10 Wake F43 No Huddle-Shotgun #5 K.Pace rush middle for 2 yards loss to the Wake F45 (#6 R.Tongue).

2-12 Wake F45 No Huddle-Shotgun #10 A.Colandrea pass complete short left to #11 T.Harris caught at Wake F29, for 16 yards to the P6 Wake F29 (#24 D.Hazen), 1ST DOWN.

1-10 Wake F29 No Huddle-Shotgun #10 A.Colandrea rush middle for 11 yards gain to the Wake F18, End Of Play, 1ST DOWN.

1-10 Wake F18 No Huddle-Shotgun #10 A.Colandrea pass complete short left to #16 T.Neville caught at Wake F00, for 18 yards to the Wake F00 TOUCHDOWN, clock 10:05, 1ST DOWN.

Wake F03 #41 W.Bettridge kick attempt good (H: #38 D.Sparks, LS: #81 P.Bunch)
Virginia 10, Wake Forest 17.

8 plays, 68 yards, 02:51

#38 D.Sparks kickoff 65 yards to the Wake F00, Touchback. Wake Forest drive starts at 10:05

1-10 Wake F25 No Huddle-Shotgun #9 H.Bachmeier pass incomplete short right to #81 D.Alexander thrown to Wake F29 QB hurried by #82 K.Butler.

2-10 Wake F25 No Huddle-Shotgun #9 H.Bachmeier pass complete deep middle to #11 D.Greene caught at U. Va.49, for 31 yards to the P6 U. Va.44 (#6 D.Walker), 1ST DOWN.

No Huddle-Shotgun #30 T.Carney rush right for 5 yards gain to the U. Va.39 (#0 A.Clary; #7 J.Jackson) 1-10 U. Va.44

2-5 U. Va.39 No Huddle-Shotgun #30 T.Carney rush middle for 13 yards gain to the U. Va.26 (#20 J.Sanker), 1ST DOWN.

No Huddle-Shotgun #9 H.Bachmeier pass incomplete short right thrown to U. Va.26 QB hurried by #15 C.Bennett Jr.. 1-10 U. Va.26

2-10 U. Va.26 No Huddle-Shotgun #9 H.Bachmeier sacked for loss of 5 yards to the U. Va.31 (#20 J.Sanker)

3-15 U. Va.31 No Huddle-Shotgun #9 H.Bachmeier pass complete short left to #11 D.Greene caught at U. Va.20, for 11 yards to the U. Va.20 (#3 C.Thomas, Jr.).

U. Va.20 #99 M.Dennis field goal attempt from 38 yards GOOD (H: #36 I.Mora, LS: #32 W.Cobb), clock 07:17.

Virginia 10, Wake Forest 20.

8 plays, 55 yards, 02:48

#98 T.Black kickoff 64 yards to the U. Va.01 #4 C.Tyree return 24 yards to the U. Va.25 (#30 T.Carney; #90 C.Hardy).

Virginia drive starts at 07:10

1-10 U. Va.25 No Huddle-Shotgun #20 X.Brown rush middle for 4 yards gain to the U. Va.29 (#13 D.Patterson).

U. Va.29 No Huddle-Shotgun #20 X.Brown rush left for 7 yards gain to the U. Va.36 (#6 R.Tongue; #24 D.Hazen), 1ST DOWN. 2-6 R9 1-10 U. Va.36 No Huddle-Shotgun #10 A.Colandrea pass complete short middle to #9 J.Gibson caught at U. Va.49, for 26 yards to the P10 Wake F38 (#45 N.Andersen), 1ST DOWN.

1-10 Wake F38 No Huddle-Shotgun #20 X.Brown rush middle for 3 yards gain to the Wake F35 (#21 B.Combs).

2-7 Wake F35 No Huddle-Shotgun #20 X.Brown rush middle for 4 yards gain to the Wake F31 (#21 B.Combs; #13 D.Patterson).

3-3 Wake F31 No Huddle-Shotgun #10 A.Colandrea pass complete short left to #0 S.Ennis caught at Wake F31, for 2 yards to the Wake F29 (#9 Q.Bryant).

(04:48) Timeout by UVA. (04:48) Timeout by WFU.

No Huddle-Shotgun #10 A.Colandrea pass complete short right to #11 T.Harris caught at Wake F24, for 5 yards to the Wake F29 Wake F24, out of bounds at Wake F24, 1ST DOWN.

1-10 Wake F24 No Huddle-Shotgun #10 A.Colandrea pass complete short middle to #16 T.Neville caught at Wake F05, for 24 yards to P12 the Wake F00 TOUCHDOWN, clock 04:26, 1ST DOWN.

Wake F03 #41 W.Bettridge kick attempt good (H: #38 D.Sparks, LS: #81 P.Bunch)

Virginia 17, Wake Forest 20.

8 plays, 75 yards, 02:44
#38 D.Sparks kickoff 64 yards to the Wake F01 #1 D.Claiborne return 28 yards to the Wake F29 (#20 X.Brown; #0 A.Clary).

Wake Forest drive starts at 04:17

1-10 Wake F29 No Huddle-Shotgun #1 D.Claiborne rush middle for 1 yard gain to the Wake F30 (#7 J.Jackson).

Wake F30 No Huddle-Shotgun #9 H.Bachmeier rush middle for 16 yards gain to the Wake F46 (#3 C.Thomas, Jr.), 1ST DOWN.

1-10 Wake F46 No Huddle-Shotgun #9 H.Bachmeier pass complete short right to #2 T.Morin caught at U. Va.46, for 14 yards to the U.



V 40 / 110 O TI	1 "00 1/ 01 :)	AOT DOMAI
Va 40 (#3 C Thomas	.ir : #29 K Snine)	151 DOWN

		3 yards gain to the U.	

(02:00) Timeout.

2-7 U. Va.37 No Huddle-Shotgun #9 H.Bachmeier pass complete short right to #11 D.Greene caught at U. Va.30, for 7 yards to the U. P10 Va.30 (#20 J.Sanker; #9 J.Jackson), 1ST DOWN.

1-10 U. Va.30 No Huddle-Shotgun #9 H.Bachmeier pass incomplete short right to #11 D.Greene thrown to U. Va.23 broken up by #9 J.Jackson.

2-10 U. Va.30 No Huddle-Shotgun #9 H.Bachmeier pass incomplete deep left to #2 T.Morin thrown to U. Va.00.

3-10 U. Va.30 No Huddle-Shotgun #9 H.Bachmeier rush middle for 0 yards to the U. Va.30 (#82 K.Butler; #91 J.Hammond). (01:13) Timeout by UVA.

4-10 U. Va.30 No Huddle-Shotgun #9 H.Bachmeier pass incomplete deep right to #11 D.Greene thrown to U. Va.10 PENALTY Wake F Pass Interference declined, TURNOVER ON DOWNS.

9 plays, 41 yards, 03:09

Virginia drive starts at 01:08

- 1-10 U. Va.30 No Huddle-Shotgun #10 A.Colandrea pass complete short left to #5 K.Pace caught at U. Va.25, for 7 yards to the U. Va.37 (#5 K.Wayman).
- 2-3 U. Va.37 No Huddle-Shotgun #10 A.Colandrea pass complete short right to #11 T.Harris caught at U. Va.42, for 9 yards to the U. P13 Va.46 (#7 E.Slocum; #21 B.Combs), 1ST DOWN.

1-10 U. Va.46 No Huddle-Shotgun #10 A.Colandrea pass incomplete deep right to #11 T.Harris thrown to Wake F20.

- 2-10 U. Va.46 No Huddle-Shotgun #10 A.Colandrea pass complete short middle to #16 T.Neville caught at Wake F49, for 16 yards to the Wake F38 (#21 B.Combs; #24 D.Hazen) PENALTY U. Va. Personal Foul (#8 M.Fields) 15 yards from Wake F38 to U. Va.47
- 2-9 U. Va.47 No Huddle-Shotgun #10 A.Colandrea pass complete short left to #5 K.Pace caught at U. Va.43, for 1 yard to the U. Va.48 (#21 B.Combs; #17 Z.Stevenson).
- 3-8 U. Va.48 No Huddle-Shotgun #10 A.Colandrea pass incomplete short right to #8 M.Fields thrown to Wake F39 broken up by #25 J.Glasker.
- 4-8 U. Va.48 #38 D.Sparks punt 0 yards to the U. Va.48 blocked by #81 D.Alexander recovered by Wake F #5 H.Fields at U. Va.39, End Of Play.

6 plays, 18 yards, 01:04

Wake Forest drive starts at 00:04

(00:04) Timeout by WFU.

(00:04) Timeout by UVA.

1-10 U. Va.39 (00:04) No Huddle-Shotgun #9 H.Bachmeier pass complete short left to #2 T.Morin caught at U. Va.38, for 26 yards to P11 the U. Va.13 (#82 K.Butler; #0 A.Clary), 1ST DOWN.

1 plays, 26 yards, 00:04

		Time		1st D	owns		Conve	rsions			
Summary	Score	Poss	R	Р	X	Т	3rd	4td	Rushing	Passing	Penalties
Virginia	14	08:05	2	8	0	10	1-4	1-1	8-30	13-17-1-149	1-15
Wake Forest	10	06:55	2	4	0	6	0-2	0-1	9-42	5-10-0-89	0-0



14-10

RIJSHES-YARDS (NET) PASSING YDS (NET) PASSING Y	SECOND QUARTER								U	. Va.				Wake	F	
RASCHES-YARDS (NET) PASSING VIS (NET) PASSIS MOS (NET) PASSIS MOS (NET) PASSIS MOS (NET) PASSIS MOS (NET) FOR AL PASSIS MOS (NET) FOR AL PASSIS MOS (NET) PASSIS MOS (NET) FOR AL PASSIS MOS (NET) PASSIS MOS (NET) PASSIS MOS (NET) PASSIS MOS (NET) PER ASSIS MOS (NET) PER AS	Score									14				10		
Pages Cmp Aft - Inf 1970	FIRST DOWNS									10				6		
Passes Cmp-Alt-Int TOTAL OFFENSE PLAYS-YARDS 25:79 19:131 25:70 26:70 26:70 27:70 26:70 27:	RUSHES-YARDS (NE	ET)							8	3-30				9-42		
Purple Returns-Yards	PASSING YDS (NET))								149				89		
Funthle Returns-Yards Funt Returns-Yards Interception Returns Interception	Passes Cmp-Att-Int								13	3-17-1				5-10-	0	
Punt Returns-Yards	TOTAL OFFENSE PL	AYS-YA	RDS						25	5-179				19-13	1	
Circle C	Fumble Returns-Yards	3								0-0				0-0		
Partic (Number-Avg)	Punt Returns-Yards									0-0				1-9		
Purtis (Number-Avg)	Kickoff Returns-Yards	;							2	2-52				1-28		
Paralles	Interception Returns-\	ards								0-0				1-32		
Penalties Yards Possession Time Possession Tim	Punts (Number-Avg)								1	-0.0				1-36.)	
Project Proj	Fumbles-Lost									0-0				0-0		
Third-Down Conversions	Penalties-Yards									I-15				0-0		
Part	Possession Time								0	8:05				06:55	5	
Section Sect	Third-Down Conversion	ns														
Rushing No. Gain Loss Net TD Log Avg Authory Colandrea 2 12 0 0 2 0 0 0 0 0 0	Fourth-Down Convers	ions							1	of 1				0 of		
Rushing No Qain Los No Rushing No Qain Los No Qain Los No No Qain Los No No No No No No No	Red-Zone Scores-Cha	inces														
Rushing No. Gain Loss Net TD Lg Avg Avg Arthony Colandrea 2 12 0 11 6.0 6.0 6.0 6.0 18 0 13 9. Anathony Colandrea 13-17-1 149 2 26 0 0 16 0 16 0 16 0 16 0 0 0 0 0 0 0 0 0			VIRG	ΙΝΙΔ							∆KF F	OREST				
Navier Brown 5 20 0 20 0 7 4.0	Rushing	No.			Net	TD	Lq	Avq	Rushing				Net	TD	La	Αv
Anthony Colandrea 2 12 0 12 0 11 6.0 Colandrea 2 12 0 12 0 11 6.0 Colandrea 1 0 2 22 0 0 0 2.0 Easing C-A-I Vds TD Long Sack Easing C-A-I Vds TD Long Colandrea Taylor Morin Tak No. Vards	Kavier Brown	5	20	0	20	0			Tate Carney	2	18	0	18	0		
Mark Bachmeier 1	Anthony Colandrea	2	12	0	12	0	11	6.0	·	4	13	0	13	1	7	3.
Anthony Colandrea 13-17-1 149 2 26 0 0 Receiving TAR No. Yards YAC TD Long Trell Harris 5 4 444 4 0 16 16 Tyler Neville 3 3 3 58 16 2 24 Taylor Morin 3 2 40 31 0 26 Kobe Pace 3 3 7 23 0 7 Daden Gibson 1 1 26 13 0 26 Punting No. Yds Avg Long In20 TB TEAM 1 0 0.0 0 0 0 0 0 1 Vards TD Long Wick Returns No. Yards TD Long Chris Tyree 2 52 0 28 Tackles UA-A Total Sacks TFL Anthonio Clary 0-3 3 0.0 0.0 0.0 Corey Thomas, Jr. 2-1 3 0.0 0.0 0.0 Dames Sanker 2-1 3 1.0 1.0 0.0 0.0 0.0 0.0 Dames Sanker 2-1 3 0.0 0.0 0.0 0.0 0.0 0.0 0.0 0.0 0.0 0	•	1	0	2	-2	0	0	-2.0	Hank Bachmeier	3	16	5	11	0	16	3.
Anthony Colandrea 13-17-1 149 2 26 0 0 Receiving TAR No. Yards YAC TD Long Trell Harris 5 4 4 44 4 0 16 16 Kobe Pace 3 3 3 58 16 2 24 Taylor Morin 3 2 40 31 0 26 Kobe Pace 3 3 3 7 23 0 7 Punting No. Yds Avg Long In20 TB FEAM 1 0 0.0 0 0 0 0 0 0 0 0 0 0 0 0 0 0 0 0	Passing	C-A	\-I	Yds	TD	Lon	ıa	Sack	Passing	C-A-	-1	Yds	TD	Lon	a	Sack
Table Mark	Anthony Colandrea	13-1	7-1	149	2	26		0	Hank Bachmeier	5-10-	-0	89	0			1
Tyler Neville		TAR	No.	Yards	YA	C	TD	Long	Receiving	TAR	No.	Yards	YΑ	C	TD	Long
No. Yards To Long Free Punting No. Yards To Long Punt Returns No. Yards To No. Punt Returns No. Yards To No. Yards To Punt Returns No. Yards No. Yards To Punt Returns No. Yards No. Yards To Punt Returns No. Yards N	Trell Harris	5	4	44	4		0	16	Donavon Greene	5	3	49	5		0	31
Punting No. Yds Avg Long In20 TB Punting No. Yards TD Long Punt Returns No. Yards TD Punt Returns No. Yards	Tyler Neville	3	3	58	16	6	2	24	Taylor Morin	3	2	40	3	1	0	26
Punting No. Yds Avg Long In20 TB Ivan Mora 1 36 36.0 36 0 0 0	Kobe Pace	3	3	7	23	3	0	7	Deuce Alexander	1	0	0	O	1	0	0
TEAM 1	Jaden Gibson	1	1	26	13	3	0	26								
TEAM 1	Punting	No.	Yds	Avg	Lon	ıq	In20	ТВ	Punting	No.	Yds	Avg	Lon	a	In20	TE
Deuce Alexander 1 9 0 9 9 1 1 1 1 1 1 1 1		1	0	0.0	0		0	0		1	36				0	0
Deuce Alexander 1 9 0 9 9 1 1 1 1 1 1 1 1	Punt Returns	No.		Yards	1	ΓD	L	ona	Punt Returns	No.		Yards	-	ΓD	L	ona
Kick Returns No. Yards TD Long Chris Tyree 2 52 0 28 Tackles UA-A Total Sacks TFL Antonio Clary 0-3 3 0.0 0.0 Corey Thomas, Jr. 2-1 3 0.0 0.0 Branson Combs 2-4 6 0.0 0.0 Jonas Sanker 2-1 3 1.0 1.0 Davaughn Patterson 1-3 4 0.0 0.5 James Jackson 1-1 2 0.0 0.0 Dylan Hazen 1-2 3 0.0 0.0 Qtr Time Scoring Play V-I 2nd 10:05 U. Va #16 T.Neville 18 yd pass from #10 A.Colandrea (#41 W.Bettridge kick), 8-68, 02:51 Total TD Long 2nd 10:05 U. Va #16 T.Neville 18 yd pass from #10 A.Colandrea (#41 W.Bettridge kick), 8-68, 02:51 Total									Deuce Alexander	1		9		0		
Chris Tyree 2 52 0 28 Demond Claiborne 1 28 0 28	Kick Returns	No.		Yards	1	ΓD	L	ona				-		_	L	-
Tackles UA-A Total Sacks TFL Antonio Clary 0-3 3 0.0 0.0 Branson Combs 2-4 6 0.0 0.0 Corey Thomas, Jr. 2-1 3 0.0 0.0 Rushaun Tongue 4-1 5 0.0 1.0 Jonas Sanker 2-1 3 1.0 1.0 Davaughn Patterson 1-3 4 0.0 0.5 James Jackson 1-1 2 0.0 0.0 Dylan Hazen 1-2 3 0.0 0.0 Qtr Time Scoring Play V-I V-I <t< td=""><td>Chris Tyree</td><td></td><td></td><td>52</td><td></td><td></td><td></td><td></td><td>Demond Claiborne</td><td>1</td><td></td><td>28</td><td></td><td></td><td></td><td></td></t<>	Chris Tyree			52					Demond Claiborne	1		28				
Antonio Clary 0-3 3 0.0 0.0 Branson Combs 2-4 6 0.0 0.0 Corey Thomas, Jr. 2-1 3 0.0 0.0 Rushaun Tongue 4-1 5 0.0 1.0 Jonas Sanker 2-1 3 1.0 1.0 Davaughn Patterson 1-3 4 0.0 0.5 James Jackson 1-1 2 0.0 0.0 Dylan Hazen 1-2 3 0.0 0.0 Ctr Time Scoring Play 2nd 13:01 Wake F - #1 D.Claiborne 2 yd rush (#99 M.Dennis kick), 2-9, 00:38	•	UA-	Α		5	Sacks		TFL	Tackles	UA-	Α	Total	9	Sacks		TFL
Corey Thomas, Jr. 2-1 3 0.0 0.0 Rushaun Tongue 4-1 5 0.0 1.0 Jonas Sanker 2-1 3 1.0 1.0 Davaughn Patterson 1-3 4 0.0 0.5 James Jackson 1-1 2 0.0 0.0 Dylan Hazen 1-2 3 0.0 0.0 Qtr Time Scoring Play V-I 2nd 13:01 Wake F - #1 D.Claiborne 2 yd rush (#99 M.Dennis kick), 2-9, 00:38 O-T 2nd 10:05 U. Va #16 T.Neville 18 yd pass from #10 A.Colandrea (#41 W.Bettridge kick), 8-68, 02:51 7-T	Antonio Clary			3		0.0			Branson Combs			6				0.0
Jonas Sanker 2-1 3 1.0 1.0 Davaughn Patterson 1-3 4 0.0 0.5 James Jackson 1-1 2 0.0 0.0 Dylan Hazen 1-2 3 0.0 0.0 Qtr Time Scoring Play V-I	•															
Quarter Time Scoring Play V-I 2nd 13:01 Wake F - #1 D.Claiborne 2 yd rush (#99 M.Dennis kick), 2-9, 00:38 0-7 2nd 10:05 U. Va #16 T.Neville 18 yd pass from #10 A.Colandrea (#41 W.Bettridge kick), 8-68, 02:51 7-7	•								_							
Qtr Time Scoring Play V-I 2nd 13:01 Wake F - #1 D.Claiborne 2 yd rush (#99 M.Dennis kick), 2-9, 00:38 0-1 2nd 10:05 U. Va #16 T.Neville 18 yd pass from #10 A.Colandrea (#41 W.Bettridge kick), 8-68, 02:51 7-1									-							
2nd 13:01 Wake F - #1 D.Claiborne 2 yd rush (#99 M.Dennis kick), 2-9, 00:38 0- 2nd 10:05 U. Va #16 T.Neville 18 yd pass from #10 A.Colandrea (#41 W.Bettridge kick), 8-68, 02:51 7-				_					- j	_						
2nd 10:05 U. Va #16 T.Neville 18 yd pass from #10 A.Colandrea (#41 W.Bettridge kick), 8-68, 02:51			ihorne	2 vd ruch	(#QQ N/I	Denn	ie kiek) 2-0 00.20	2							
		πι υ.Ula	ישוויטעוי	_ yu iuoii	(ガング 171.	. UCITI	เอ เกเบไ	., ∠-⊎. UU.J0	,							0-
			10 ماان	vd page fr	om #10			,								7 .



2nd 04:26 U. Va. - #16 T.Neville 24 yd pass from #10 A.Colandrea (#41 W.Bettridge kick), 8-75, 02:44

3rd Quarter

		0.4.4.4.10.	
		#38 D.Sparks kickoff 65 yards to the Wake F00, Touchback.	
		ve starts at 15:00	
		No Huddle-Shotgun #1 D.Claiborne rush middle for 7 yards gain to the Wake F32 (#0 A.Clary; #16 T.McDonald).	
2-3	Wake F32	No Huddle-Shotgun #9 H.Bachmeier pass complete short right to #2 T.Morin caught at Wake F29, for 2 yards to the	
		Wake F34 (#29 K.Shine).	
3-1	Wake F34	Shotgun #1 D.Claiborne rush middle for 1 yard gain to the Wake F35 (#15 C.Bennett Jr.; #91 J.Hammond), 1ST DOWN.	R12
1-10	Wake F35	No Huddle-Shotgun #9 H.Bachmeier pass complete short middle to #11 D.Greene caught at Wake F45, for 17 yards to	P13
		the U. Va.48 (#3 C.Thomas, Jr.; #9 J.Jackson), 1ST DOWN.	
		(13:05) Timeout.	
1-10	U. Va.48	No Huddle-Shotgun #1 D.Claiborne rush middle for 6 yards gain to the U. Va.42 (#18 M.Diatta).	
2-4	U. Va.42	No Huddle-Shotgun #1 D.Claiborne rush middle for 3 yards gain to the U. Va.39 (#8 M.Greene).	
3-1	U. Va.39	No Huddle #9 H.Bachmeier rush middle for 0 yards to the U. Va.39 (#16 T.McDonald).	
4-1	U. Va.39	Shotgun #1 D.Claiborne rush middle for 5 yards gain to the U. Va.34 (#16 T.McDonald; #8 M.Greene), 1ST DOWN.	R14
1-10	U. Va.34	No Huddle-Shotgun #9 H.Bachmeier pass incomplete deep right to #5 H.Fields thrown to U. Va.14 PENALTY U. Va.	X15
		Personal Foul (#55 A.Britton) 15 yards from U. Va.34 to U. Va.19, 1ST DOWN. NO PLAY.	
1-10	U. Va.19	No Huddle-Shotgun #9 H.Bachmeier sacked for loss of 0 yards to the U. Va.19 (#0 A.Clary).	
2-10	U. Va.19	No Huddle-Shotgun #9 H.Bachmeier pass complete short right to #11 D.Greene caught at U. Va.14, for 5 yards to the U.	
_		Va.14 (#20 J.Sanker).	
3-5	U. Va.14	No Huddle-Shotgun #9 H.Bachmeier pass complete short middle to #2 T.Morin caught at U. Va.10, for 4 yards to the U.	
		Va.10. End Of Play.	
4-1	U. Va.10	Shotgun #1 D.Claiborne rush middle for 5 yards gain to the U. Va.05 (#0 A.Clary; #18 M.Diatta), 1ST DOWN.	R16
1-G	U. Va.05	Shotgun #1 D.Claiborne rush middle for 2 yards gain to the U. Va.03 (#82 K.Butler).	
2-G	U. Va.03	Shotgun #9 H.Bachmeier pass complete short right to #11 D.Greene caught at U. Va.03, for 3 yards to the U. Va.00	
		TOUCHDOWN, clock 07:40.	
	U. Va.03	#99 M.Dennis kick attempt good (H: #36 I.Mora, LS: #32 W.Cobb).	
		Virginia 17, Wake Forest 27.	
		14 plays, 75 yards, 07:20	
		#97 C.Carlson kickoff 65 yards to the U. Va.00, Touchback.	
Virgir	nia drive st	arts at 07:40	
1-10	U. Va.25	No Huddle-Shotgun #10 A.Colandrea rush right for 0 yards to the U. Va.25 (#18 B.Williams).	
2-10	U. Va.25	No Huddle-Shotgun #20 X.Brown rush middle for 7 yards gain to the U. Va.32 (#24 D.Hazen; #5 K.Wayman).	
3-3	U. Va.32	No Huddle-Shotgun #10 A.Colandrea pass complete short left to #20 X.Brown caught at U. Va.35, for 3 yards to the U.	P14
		V- 05 (#04 D 0) 40T DOWN	

P14
P15
b

5 plays, 23 yards, 01:47

		o piayo, zo yarao, orr	
Wake	Forest dri	ve starts at 05:53	
1-10	Wake F23	No Huddle-Shotgun #30 T.Carney rush middle for 4 yards gain to the Wake F27 (#91 J.Hammond).	
2-6	Wake F27	No Huddle-Shotgun #9 H.Bachmeier rush middle for 9 yards gain to the Wake F36 (#7 J.Jackson), 1ST DOWN.	R17
1-10	Wake F36	No Huddle-Shotgun #9 H.Bachmeier pass complete short right to #81 D.Alexander caught at Wake F34, for 4 yards to	
		the Wake F40 (#0 A.Clary; #16 T.McDonald).	
2-6	Wake F40	No Huddle-Shotgun #9 H.Bachmeier pass complete short right to #11 D.Greene caught at Wake F47, for 7 yards to the	P18
		Wake F47 (#9 J.Jackson), 1ST DOWN.	
1-10	Wake F47	No Huddle-Shotgun #9 H.Bachmeier pass complete short left to #81 D.Alexander caught at U. Va.46, for 7 yards to the	
		U. Va.46 (#3 C.Thomas, Jr.).	
		(03:51) Timeout.	
2-3	U. Va.46	No Huddle-Shotgun #9 H.Bachmeier pass complete deep middle to #81 D.Alexander caught at U. Va.24, for 34 yards to	P19
		the U. Va.12 (#0 A.Clary), 1ST DOWN.	
		(03:09) Timeout.	
1-10	U. Va.12	No Huddle-Shotgun #2 T.Morin pass incomplete short right to #11 D.Greene thrown to U. Va.02 QB hurried by #8	
		M.Greene.	
2-10	U. Va.12	Shotgun #30 T.Carney rush middle for 4 yards gain to the U. Va.08 (#18 M.Diatta; #16 T.McDonald).	
3-6	U. Va.08	No Huddle-Shotgun #9 H.Bachmeier pass incomplete short middle to #81 D.Alexander thrown to U. Va.00.	

Virginia 17, Wake Forest 30. 10 plays, 69 yards, 03:43

#98 T.Black kickoff 65 yards to the U. Va.00, Touchback.

#99 M.Dennis field goal attempt from 26 yards GOOD (H: #36 I.Mora, LS: #32 W.Cobb), clock 02:10.

Virginia drive starts at 02:10

- 1-10 U. Va.25 No Huddle-Shotgun #10 A.Colandrea pass complete short left to #4 C.Tyree caught at U. Va.23, for 4 yards to the U. Va.29 (#7 E.Slocum).
- PENALTY U. Va. False Start (#51 T.Furnish) 5 yards from U. Va.29 to U. Va.24. NO PLAY. U. Va.29
- 2-11 U. Va.24 No Huddle-Shotgun #10 A.Colandrea pass complete short right to #4 C.Tyree caught at U. Va.23, for 3 yards to the U. Va.27 (#7 E.Slocum).
- 3-8 U. Va.27 No Huddle-Shotgun #10 A.Colandrea sacked for loss of 3 yards to the U. Va.24 (#91 K.Pointer).
- 4-11 U. Va.24 #38 D.Sparks punt 49 yards to the Wake F27, TURNOVER ON DOWNS. 3 plays, -1 yards, 01:49

Wake Forest drive starts at 00:21

U. Va.08

4-6

1-10 Wake F27 No Huddle-Shotgun #1 D.Claiborne rush middle for 4 yards gain to the Wake F31 (#16 T.McDonald; #7 J.Jackson). (14:50) Timeout.

> Time 1st Downs Conversions





Date: Sep 07, 2024 Site: Winston-Salem, North Carolina Stadium: Allegacy Stadium

•											ttendance: 30012
Summary	Score	Poss	R	Р	Х	Т	3rd	4td	Rushing	Passing	Penalties
Virginia	0	03:36	0	2	0	2	1-2	0-0	3-4	4-5-1-23	2-20
Wake Forest	10	11:24	4	3	1	8	1-4	2-2	13-50	9-11-0-83	0-0



0-7

0-10

THIRD QUARTER								U. Va.			٧	Vake	F	
Score								0				10		
FIRST DOWNS								2				8		
RUSHES-YARDS (NE	ET)							3-4				13-50)	
PASSING YDS (NET)							23				83		
Passes Cmp-Att-Int								4-5-1			9	9-11-0)	
TOTAL OFFENSE PI	AYS-YA	RDS						8-27			2	24-133	3	
Fumble Returns-Yards	3							0-0				0-0		
Punt Returns-Yards								0-0				0-0		
Kickoff Returns-Yards	5							0-0				0-0		
Interception Returns-	⁄ards							0-0				1-0		
Punts (Number-Avg)								1-49.0				0-0.0		
Fumbles-Lost								0-0				0-0		
Penalties-Yards								2-20				0-0		
Possession Time								03:36				11:24	ļ	
Third-Down Conversion	ns							1 of 2				1 of 4	ļ.	
Fourth-Down Convers	ions							0 of 0				2 of 2	2	
Red-Zone Scores-Cha	ances							0-0				2-2		
		VIRGI	NIA					W	AKE F	OREST				
Rushing	No.	Gain	Loss	Net 1	ΓD Lg	Avg	Rushing	No.	Gain	Loss	Net	TD	Lg	A۱
Xavier Brown	1	7	0	7	0 7	7.0	Demond Claiborne	8	33	0	33	0	7	4.
Anthony Colandrea	2	0	3	-3	0 0	-1.5	Hank Bachmeier	3	9	0	9	0	9	3.
							Tate Carney	2	8	0	8	0	4	4.
Passing	C-A-I	Y	ds Ti	D L	ong	Sack	Passing	C-A	-I	Yds	TD	Long	3	Sack
Anthony Colandrea	4-5-1	2	23 0)	13	1	Hank Bachmeier	9-10	-0	83	1	34		1
							Taylor Morin	0-1-	0	0	0	0		0
Receiving	TAR	No.	Yards	YAC	TD	Long	Receiving	TAR	No.	Yards	YAC	•	TD	Long
Chris Tyree	2	2	7	10	0	4	Donavon Greene	5	4	32	10		1	17
Malachi Fields	1	1	13	0	0	13	Deuce Alexander	4	3	45	18		0	34
Xavier Brown	1	1	3	0	0	3	Taylor Morin	2	2	6	5		0	4
Trell Harris	1	0	0	0	0	0								
Punting	No.	Yds	Avg	Long	In20	ТВ	Punting	No.	Yds	Avg	Long	3	In20	TI
Daniel Sparks	1	49	49.0	49	0	0								
Punt Returns	No.		Yards	TD	I	ong	Punt Returns	No.		Yards	T	D	L	.ong
Kick Returns	No.		Yards	TD	ı	ong	Kick Returns	No.		Yards	T	D	L	.ong
Tackles	UA-	A	Total	Sac	cks	TFL	Tackles	UA-	-A	Total	S	acks		TFL
Trey McDonald	1-5		6	0.	.0	0.0	Evan Slocum	2-0)	2		0.0		0.0
Antonio Clary	2-3		5	1.	.0	1.0	BJ Williams	1-0)	1		0.0		0.0
Michael Diatta	1-2		3	0.	.0	0.0	Branson Combs	1-0)	1		0.0		0.0
Corey Thomas, Jr.	1-1		2	0.	.0	0.0	Capone Blue	1-0)	1		0.0		0.0
Qtr Time Scoring	Play													V-I



3rd 07:40 Wake F - #11 D.Greene 3 yd pass from #9 H.Bachmeier (#99 M.Dennis kick), 14-75, 07:20

3rd 02:10 Wake F - #99 M.Dennis 26 yd FG, 10-69, 03:43

X21

R22

4th Quarter

- Wake F31 No Huddle-Shotgun #1 D.Claiborne rush left for 3 yards gain to the Wake F34 (#20 J.Sanker). 2-6 (14:50) Timeout. 3-3 Wake F34 No Huddle-Shotgun #9 H.Bachmeier pass complete short middle to #2 T.Morin caught at Wake F40, for 6 yards to the P20 Wake F40 (#16 T.McDonald), 1ST DOWN. 1-10 Wake F40 No Huddle-Shotgun #1 D.Claiborne rush right for 0 yards to the Wake F40 (#20 J.Sanker). 2-10 Wake F40 No Huddle-Shotgun #9 H.Bachmeier pass incomplete short middle to #4 W.Merrill thrown to Wake F44. 3-10 Wake F40 No Huddle-Shotgun #9 H.Bachmeier pass incomplete short left to #2 T.Morin thrown to U. Va.50. 4-10 Wake F40 #36 I.Mora punt 37 yards to the U. Va.23 #4 C.Tyree return 11 yards to the U. Va.34 (#18 M.Mays Jr.). 6 plays, 13 yards, 01:55 Virginia drive starts at 13:26 1-10 U. Va.34 No Huddle-Shotgun #10 A.Colandrea rush middle for 7 yards gain to the U. Va.41 (#3 C.Blue).
- 2-3 U. Va.41 No Huddle-Shotgun #10 A.Colandrea rush middle for 1 yard gain to the U. Va.42 (#21 B.Combs; #98 W.Crespi).
- 3-2 U. Va.42 No Huddle-Shotgun #10 A.Colandrea pass complete short middle to #16 T.Neville caught at U. Va.45, for 10 yards to the P16 Wake F48 (#45 N.Andersen; #3 C.Blue), 1ST DOWN.
- 1-10 Wake F48 No Huddle-Shotgun #10 A.Colandrea pass complete short left to #8 M.Fields caught at Wake F40, for 11 yards to the P17 Wake F37 (#3 C.Blue), 1ST DOWN.
- 1-10 Wake F37 No Huddle-Shotgun #10 A.Colandrea pass complete short left to #8 M.Fields caught at Wake F31, for 6 yards to the Wake F31 (#3 C.Blue) PENALTY U. Va. Holding (#55 B.Stevens) 10 yards from Wake F37 to Wake F47. NO PLAY.
- 1-20 Wake F47 No Huddle-Shotgun #10 A.Colandrea pass complete short left to #11 T.Harris caught at Wake F45, for 8 yards to the Wake F39 (#55 B.Ganious; #3 C.Blue).
- 2-12 Wake F39 No Huddle-Shotgun #10 A.Colandrea pass complete short left to #11 T.Harris caught at Wake F41, for 15 yards to the P18 Wake F24 (#21 B.Combs; #8 E.Robinson II), 1ST DOWN.
- 1-10 Wake F24 No Huddle-Shotgun #10 A.Colandrea pass complete deep left to #11 T.Harris caught at Wake F00, for 24 yards to the P19 Wake F00 TOUCHDOWN, clock 10:37, 1ST DOWN.
 - Wake F03 #41 W.Bettridge kick attempt good (H: #38 D.Sparks, LS: #81 P.Bunch)

Virginia 24, Wake Forest 30.

7 plays, 66 yards, 02:49

#38 D.Sparks kickoff 65 yards to the Wake F00, Touchback. Wake Forest drive starts at 10:37

- 1-10 Wake F25 No Huddle-Shotgun #30 T.Carney rush left for 6 yards gain to the Wake F31 (#20 J.Sanker).
- (10:24) Timeout. Wake F31 No Huddle-Shotgun #9 H.Bachmeier pass complete short right to #11 D.Greene caught at Wake F44, for 13 yards to the P21 Wake F44 (#6 D.Walker), 1ST DOWN.
- 1-10 Wake F44 No Huddle-Shotgun #9 H.Bachmeier pass complete short middle to #11 D.Greene caught at U. Va.37, for 19 yards to the P22 U. Va.37 (#6 D.Walker), 1ST DOWN.
- No Huddle-Shotgun #30 T.Carney rush middle for 2 yards gain to the U. Va.35 (#18 M.Diatta). 1-10 U. Va.37
- No Huddle-Shotgun #9 H.Bachmeier sacked for loss of 1 yard to the U. Va.36 (#15 C.Bennett Jr.) 2-8 U. Va.35
- No Huddle-Shotgun #9 H.Bachmeier pass incomplete deep right to #5 H.Fields thrown to U. Va.15 QB hurried by #16 3-9 U. Va.36 T.McDonald and #18 M.Diatta.
- U. Va.36 No Huddle-Shotgun #9 H.Bachmeier pass complete short right to #5 H.Fields caught at U. Va.17, for 20 yards to the U. Va. 16 (#6 D.Walker) PENALTY U. Va. Holding offsetting U. Va. Roughing The Passer offsetting Wake F Holding offsetting. NO PLAY.
- 4-9 U. Va.36 No Huddle-Shotgun #9 H.Bachmeier sacked for loss of 8 yards to the U. Va.44 (#16 T.McDonald), TURNOVER ON DOWNS. 7 plays, 31 yards, 03:17

Virginia drive starts at 07:20

- No Huddle-Shotgun #20 X.Brown rush middle for 5 yards gain to the U. Va.49 (#21 B.Combs). 1-10 U. Va.44
- No Huddle-Shotgun #20 X.Brown rush middle for 1 yard gain to the U. Va.50 (#18 B.Williams; #24 D.Hazen). 2-5 U. Va.49
- 3-4 U. Va.50 No Huddle-Shotgun #20 X.Brown rush middle for 2 yards gain to the Wake F48 (#94 Z.Lohavichan).
- Wake F48 No Huddle-Shotgun #10 A.Colandrea pass complete short middle to #8 M.Fields caught at Wake F43, for 5 yards to the P20 Wake F43 (#7 E.Slocum), 1ST DOWN.
- 1-10 Wake F43 No Huddle-Shotgun #10 A.Colandrea pass incomplete deep left to #8 M.Fields thrown to Wake F10 PENALTY Wake F Pass Interference (#25 J.Glasker) 15 yards from Wake F43 to Wake F28, 1ST DOWN. NO PLAY.
- 1-10 Wake F28 No Huddle-Shotgun #10 A.Colandrea pass complete short left to #5 K.Pace caught at Wake F30, for 1 yard to the Wake F27 (#24 D.Hazen).
- Wake F27 No Huddle-Shotgun #5 K.Pace rush left for 10 yards gain to the Wake F17 (#45 N.Andersen), 1ST DOWN. 2-9
- 1-10 Wake F17 No Huddle-Shotgun #10 A.Colandrea pass incomplete short left to #5 K.Pace thrown to Wake F00.
- 2-10 Wake F17 No Huddle-Shotgun #10 A.Colandrea pass complete short left to #8 M.Fields caught at Wake F11, for 6 yards to the Wake F11 (#25 J.Glasker)
- Wake F11 No Huddle-Shotgun #5 K.Pace rush middle for 2 yards gain to the Wake F09 (#45 N.Andersen).
- 4-2 Wake F09 No Huddle-Shotgun #10 A.Colandrea pass complete short left to #8 M.Fields caught at Wake F02, for 7 yards to the P23 Wake F02 (#25 J.Glasker), 1ST DOWN.
- 1-G Wake F02 No Huddle-Shotgun #10 A.Colandrea rush middle for 1 yard gain to the Wake F01 (#45 N.Andersen).
- Wake F01 #19 G.Brosterhous rush middle for 1 yard gain to the Wake F00 TOUCHDOWN, clock 02:07. 2-G
- Wake F03 #41 W.Bettridge kick attempt good (H: #38 D.Sparks, LS: #81 P.Bunch).

 Virginia 31, Wake Forest 30.

12 plays, 56 yards, 05:13

#38 D.Sparks kickoff 65 yards to the Wake F00, Touchback.

Wake Forest drive starts at 02:07

- 1-10 Wake F25 No Huddle-Shotgun #9 H.Bachmeier rush left for 7 yards gain to the Wake F32 (#7 J.Jackson). (02:00) Timeout.
- 2-3 Wake F32 No Huddle-Shotgun #9 H.Bachmeier pass incomplete short right to #5 H.Fields thrown to Wake F37 QB hurried by #15 C.Bennett Jr.
- Wake F32 No Huddle-Shotgun #9 H.Bachmeier pass complete short right to #2 T.Morin caught at Wake F34, for 19 yards to the U. P23



P25

Va.49 (#16 T.McDonald), 1ST DOWN.

1-10 U. Va.49 No Huddle-Shotgun #9 H.Bachmeier pass complete short left to #2 T.Morin caught at U. Va.39, for 20 yards to the U. Va.29 fumbled by #2 T.Morin at U. Va.33 forced by #8 M.Greene recovered by U. Va. #0 A.Clary at U. Va.29, End Of

Play. The previous play is under automatic review - "Fumble". PLAY STANDS.

4 plays, 46 yards, 00:43

Virginia drive starts at 01:24

1-10 U. Va.29 No Huddle-Shotgun #10 A.Colandrea rush left for 2 yards loss to the U. Va.27 (#25 J.Glasker).

(01:19) Timeout by WFU.

2-12 U. Va.27 No Huddle-Shotgun #10 A.Colandrea rush middle for 1 yard gain to the U. Va.28 (#45 N.Andersen).

(01:13) Timeout by WFU.

3-11 U. Va.28 No Huddle-Shotgun #10 A.Colandrea pass complete short left to #8 M.Fields caught at U. Va.34, for 8 yards to the U. Va.36 (#45 N.Andersen; #21 B.Combs).

(01:08) Timeout by WFU.

4-3 U. Va.36 #38 D.Sparks punt 59 yards to the Wake F05, TURNOVER ON DOWNS.

(#20 J.Sanker; #29 K.Shine), 1ST DOWN.

3 plays, 7 yards, 00:27

Wake Forest drive starts at 00:57

1-10 Wake F05 No Huddle-Shotgun #9 H.Bachmeier rush middle for 1 yard gain to the Wake F06 (#82 K.Butler).

2-9 Wake F06 No Huddle-Shotgun #9 H.Bachmeier pass complete deep left to #11 D.Greene caught at Wake F30, for 24 yards to the P24 Wake F30 (#20 J.Sanker), 1ST DOWN.

1-10 Wake F30 No Huddle-Shotgun #9 H.Bachmeier pass incomplete short left to #11 D.Greene thrown to Wake F45.

2-10 Wake F30 No Huddle-Shotgun #9 H.Bachmeier pass complete short right to #5 H.Fields caught at Wake F43, for 13 yards to the Wake F43 (#0 A.Clary) PENALTY Wake F Holding (#72 E.Russell) 10 yards from Wake F30 to Wake F20. NO PLAY.

2-20 Wake F20 No Huddle-Shotgun #9 H.Bachmeier pass complete short right to #5 H.Fields caught at Wake F28, for 8 yards to the Wake F28, out of bounds at Wake F28.

3-12 Wake F28 No Huddle-Shotgun #9 H.Bachmeier pass complete short right to #5 H.Fields caught at Wake F40, for 17 yards to the Wake F45 lateral to #2 T.Morin for 0 yards to the Wake F34 lateral to #5 H.Fields for 6 yards loss to the Wake F28 lateral to #9 H.Bachmeier for 4 yards loss to the Wake F24 lateral to #11 D.Greene for 21 yards gain to the Wake F45

5 plays, 40 yards, 00:57

	Time		1st D	owns		Conve	rsions				
Summary	Score	Poss	R	Р	X	Т	3rd	4td	Rushing	Passing	Penalties
Virginia	14	08:29	1	6	1	8	1-4	2-2	11-29	10-11-0-95	1-10
Wake Forest	0	06:31	0	6	0	6	3-5	0-1	8-10	8-13-0-126	2-25





Tackles

Jonas Sanker

Trey McDonald

Chico Bennett Jr.

Qtr Time Scoring Play

Dre Walker

UA-A

4-1

3-0

2-0

1-0

Total

5

3

2

1

4th 02:07 U. Va. - #19 G.Brosterhous 1 yd rush (#41 W.Bettridge kick), 12-56, 05:13

Date: Sep 07, 2024 Site: Winston-Salem, North Carolina Stadium: Allegacy Stadium Attendance: 30012

FOURTH QUARTER								U. Va. Wake	• F	
Score								14 0		
FIRST DOWNS								8 6		
RUSHES-YARDS (NE	T)							11-29 8-1	0	
PASSING YDS (NET))							95 126	3	
Passes Cmp-Att-Int								10-11-0 8-13	-0	
TOTAL OFFENSE PL	_AYS-YA	RDS						22-124 21-1	36	
Fumble Returns-Yards	3							0-0 0-0)	
Punt Returns-Yards								1-11 0-0	ı	
Kickoff Returns-Yards	;							0-0 0-0)	
Interception Returns-\	ards							0-0 0-0)	
Punts (Number-Avg)								1-59.0 1-37	.0	
Fumbles-Lost								0-0 1-1		
Penalties-Yards								1-10 2-2	5	
Possession Time								08:29 06:3	31	
Third-Down Conversion	ns							1 of 4 3 of	5	
Fourth-Down Convers	ions							2 of 2 0 of	1	
Red-Zone Scores-Cha	inces							1-1 0-0)	
		VIRG	INIA					WAKE FOREST		
Rushing	No.	Gain	Loss	Net	TD	Lg	Avg	Rushing No. Gain Loss Net TD	Lg /	Α١
Kobe Pace	2	12	0	12	0	10	6.0	Tate Carney 2 8 0 8 0	6	4
Anthony Colandrea	5	10	2	8	0	7	1.6	Demond Claiborne 2 3 0 3 0	3	1.
Xavier Brown	3	8	0	8	0	5	2.7	Hank Bachmeier 4 8 9 -1 0	7 -	-0
Grady Brosterhous	1	1	0	1	1	1	1.0			
Passing	C-A	\-l	Yds	TD	Lon	g	Sack	Passing C-A-I Yds TD Lor	ng Sa	ac
Anthony Colandrea	10-1	1-0	95	1	24		0	Hank Bachmeier 8-13-0 126 0 24	1 2	2
Receiving	TAR	No.	Yards	YA	C .	TD	Long	Receiving TAR No. Yards YAC	TD Lo	on
Malachi Fields	5	5	37	5		0	11	Donavon Greene 4 3 77 0	0 2	24
Trell Harris	3	3	47	23	1	1	24	Taylor Morin 4 3 45 27	0 2	20
Tyler Neville	1	1	10	7		0	10	Horatio Fields 4 2 8 -6	0	8
Kobe Pace	2	1	1	3		0	1	Walker Merrill 1 0 0 0	0	0
Punting	No.	Yds	Avg	Lon	g	In20	ТВ	Punting No. Yds Avg Long	In20	Т
Daniel Sparks	1	59	59.0	59		1	0	Ivan Mora 1 37 37.0 37	0	(
Punt Returns	No.		Yards	Т	D	L	ong	Punt Returns No. Yards TD	Long	g
Chris Tyree	1		11		0		11			
			Yards		D		ong	Kick Returns No. Yards TD		

Tackles

Nick Andersen

Branson Combs

Jamare Glasker

Capone Blue

UA-A

4-2

1-3

2-2

3-0

Total

6

4

4

3

Sacks

0.0

0.0

0.0

0.0

TFL

0.0

0.0

0.0

1.0

V-H 7-0

14-0

TFL

0.0

1.0

0.0

1.0

Sacks

0.0

1.0

0.0

1.0

10:37 U. Va. - #11 T.Harris 24 yd pass from #10 A.Colandrea (#41 W.Bettridge kick), 7-66, 02:49



SCORE BY QUARTERS

Team	1st	2nd	3rd	4th	Total
Maryland	0	7	10	10	27
Virginia	3	10	0	0	13

SCORING SUMMARY

Qtr	Time	Scoring Play	V-H
1st	00:50	UVA - #41 W.Bettridge 19 yd FG, 5-64, 01:09	0-3
2nd	08:27	UVA - #41 W.Bettridge 29 yd FG, 13-77, 05:07	0-6
2nd	00:54	UMD - #10 T.Felton 19 yd pass from #9 B.Edwards Jr. (#91 J.Howes kick), 7-47, 01:23	7-6
2nd	00:01	UVA - #10 A.Colandrea 10 yd rush (#41 W.Bettridge kick), 5-71, 00:49	7-13
3rd	10:55	UMD - #1 K.Prather 26 yd pass from #9 B.Edwards Jr. (#91 J.Howes kick), 8-68, 03:34	14-13
3rd	02:49	UMD - #91 J.Howes 37 yd FG, 8-45, 03:14	17-13
4th	12:31	UMD - #91 J.Howes 33 yd FG, 11-43, 03:47	20-13
4th	07:10	UMD - #9 B.Edwards Jr. 1 yd rush (#91 J.Howes kick), 8-52, 04:09	27-13

TIME DETAILS

Kickoff time: 08:06 PM End of Game: 11:26 PM Total elapsed: 03:20

OFFICIALS

Referee: Larry Smith Umpire: Matthew Richards Linesman: William McKoy Line judge: Nicholas Brigati Back judge: Kevin Schwarzel Field judge: Timothy Maguire Side judge: Todd Ransom Center judge: Thomas Riepenhoff Replay Official: Brian Brown

WEATHER

Weather: Sunny 74 F Wind: North East 5 mph



FULL GAME

MARYLAND

RUSHING	No.	Gain	Loss	Net	TD	Lg	Avg
Nolan Ray	10	53	0	53	0	10	5.3
Roman Hemby	10	34	1	33	0	17	3.3
Colby McDonald	6	33	0	33	0	11	5.5
Billy Edwards Jr.	9	25	13	12	1	13	1.3
TEAM	2	0	3	-3	0	0	-1.5
Totals:	37	145	17	128	1	17	3.5

PASSING			C-A	-l	Yds	1	D	Lo	ong	Sa	ck
Billy Edwards Jr.			28-43	3-0	263		2	,	37	1	
	Tot	als:	28-43	3-0	263		2	;	37	1	
RECEIVING		,	TAR	No.	Yard	sk	YA	C	TD	Lo	ng
Tai Felton			16	9	11	7	5	1	1	3	7
Kaden Prather			8	4	48	}	8	3	1	2	6
Octavian Smith Jr.			6	4	23	3	2	3	0	6	;
Roman Hemby			4	4	12	2	1	5	0	8	3
Preston Howard			3	3	9		3	3	0	5	;
Dylan Wade			4	2	44		6	6	0	3	6
Josiah McLaurin			1	1	5		1	l	0	5	;
Ryan Manning			1	1	5		()	0	5	;
	Tot	als:	43	28	26	3	10)7	2	3	7
PUNTING			No.	Yds	Αv)	Loi	ng	In20	T (ГВ
Bryce McFerson			6	284	47.	3	5	7	3		0
	Tot	als:	6	284	47.	3	5	7	3		0
RETURNS		Pun	t		Kickoff				Inter	cept	
	No	Yds	Lg	No	Yds	L	-g	No	Yo	is i	Lg
Braeden Wisloski	2	15	11	0	0		0	0	C)	0
Octavian Smith Jr.	0	0	0	2	19	-	19	0	C)	0
Roman Hemby	0	0	0	1	-5		0	0	C)	0
Dante Trader Jr.	0	0	0	0	0		0	1	1	7	17
Jalen Huskey	0	0	0	0	0		0	1	C)	0
Totals:	2	15	11	3	14	-	19	2	1	7	17
FIELD GOALS			Qtr	Ti	me	[Dist		Re	sult	
Jack Howes			1st	01	1:59		52		MIS	SEE)
Jack Howes			3rd	02	2:49		37		GC	OOD	
Jack Howes			4th	12	2:31		33		GC	OOD	
KICKOFFS			No.	Ya	ırds	-	Avg		ТВ	0	В
Jack Howes			6	3	84	6	64.0)	4	()
ALL-PURPOSE			Rush	Ro	v K	R	PI	R	IR	Tot	al
Tai Felton			0	11	7)	0	ıŢ	0	11	7
Nolan Ray			53	C) ()	0)	0	53	3
Kaden Prather			0	4	8 ()	0	1	0	48	3
Dylan Wade			0	4	4 ()	0)	0	44	4

FUMBLES

Maryland - Octavian Smith Jr. 1-0,Roman Hemby 1-0 Virginia - Anthony Colandrea 1-1,Malachi Fields 1-1

VIRGINIA

RUSHING	No.	G	ain	Loss	Net	TD	Lģ	g Avg
Kobe Pace	11		47	1	46	0	13	3 4.2
Xavier Brown	7		43	0	43	0	14	6.1
Anthony Colandrea	8		33	16	17	1	10	2.1
Chris Tyree	1		8	0	8	0	8	8.0
Jack Griese	1		5	0	5	0	5	5.0
Noah Vaughn	2		4	0	4	0	2	2.0
Totals	: 30	1	40	17	123	1	14	4.1
PASSING	(C-A	-I	Yds	TD	Lo	ng	Sack
Anthony Colandrea	2	1-37	7-2	247	0	4	5	1
Total	s: 2	1-37	7-2	247	0	4	5	1
RECEIVING	T/	١R	No.	Yard	s Y	AC	TD	Long
Chris Tyree	į	5	5	33	1	17	0	10
Trell Harris		5	4	72	2	21	0	45
Malachi Fields	1	3	4	36	1	14	0	15
Tyler Neville	7	7	3	57	1	16	0	39
Kobe Pace	4	1	3	13	1	12	0	7
Kameron Courtney	2	2	2	36		6	0	33
Dakota Twitty	-	1	0	0		0	0	0
Total	s: 3	7	21	247	٤ (36	0	45

PUNTING		No.	Yds	Avg	Lo	ng	In20	ТВ		
Daniel Sparks			5	228	45.6	5	3	1	0	
	Tot	als:	5	228	45.6	5	3	1	0	
RETURNS		Punt	t	ı	Kickof	f	I	Interce		
	No	Yds	Lg	No	Yds	Lg	No	Yds	Lg	
Chris Tyree	0	0	0	2	46	26	0	0	0	
Totals:	0	0	0	2	46	26	0	0	0	

FIELD GOALS	Qtr	Time	Dist	Result
Will Bettridge	1st	00:50	19	GOOD
Will Bettridge	2nd	08:27	29	GOOD

KICKOFFS	No.	Yard	S	Avg	ТВ	ОВ
Daniel Sparks	4	220		55.0	1	0
ALL-PURPOSE	Rush	Rcv	KR	PR	IR	Total
Chris Tyree	8	33	46	0	0	87
Trell Harris	0	72	0	0	0	72
Kobe Pace	46	13	0	0	0	59
Tyler Neville	0	57	0	0	0	57



FULL GAME	UMD	UVA
FIRST DOWNS	21	18
Rushing	11	8
Passing	10	8
Penalty	0	2
NET YARDS RUSHING	128	123
Rushing Attempts	37	30
Average Per Rush	3.5	4.1
Rushing Touchdowns	1	1
Yards Gained Rushing	145	140
Yards Lost Rushing	17	17
NET YARDS PASSING	263	247
Completions-Attempts-Int	28-43-0	21-37-2
Average Per Attempt	6.1	6.7
Average Per Completion	9.4	11.8
Passing Touchdowns	2	0
TOTAL OFFENSE YARDS	391	370
Total offense plays	80	67
Average Gain Per Play	4.9	5.5
Fumbles: Number-Lost	2-0	2-2
Penalties: Number-Yards	8-66	2-14
PUNTS-YARDS	6-284	5-228
Average Yards Per Punt	47.3	45.6
Net Yards Per Punt	47.3	42.6
Inside 20	3	1
50+ Yards	2	1
Touchbacks	0	0
Fair catch	4	2
KICKOFF-YARDS	6-384	4-220
Average Yards Per Kickoff	64.0	55.0
Net Yards Per Kickoff	39.7	45.2
Touchbacks	4	1
Fair Catch Yards	0	0
Punt returns: Number-Yards-TD	2-15-0	0-0-0
Average Per Return	7.5	0.0
Kickoff returns: Number-Yds-TD	3-14-0	2-46-0
Average Per Return	4.7	23.0
nterceptions: Number-Yds-TD	2-17-0	0-0-0
Fumble Returns: Number-Yds-TD	0-0-0	0-0-0
Miscellaneous Yards	0	0
Possession Time	35:35	24:24
1st Quarter	07:17	07:42
2nd Quarter	06:39	08:21
3rd Quarter	09:52	05:08
4th Quarter Third-Down Conversions	11:47	03:13
	8-19	3-15
Fourth-Down Conversions	2-2	0-1
Red-Zone Scores-Chances	4-4	3-4
Touchdowns	2	1
Field goals	2	2
Sacks By: Number-Yards	1-7	1-10
PAT Kicks	3-3	1-1
2Pts Conversions	0-0	0-0
Field Goals	2-3	2-2
Points off Turnover	7	0



FULL GAME

MARYLAND

#	Name		Solo	Ast	Total	Sacks-Yds	TFL-Yds	FF	FR-Yds	Int-Yds	BrUp	Blks	QBH
12	Dante Trader Jr.		5	6	11	0.0-0	0.0-0	0	0-0	1-17	1	0	0
7	Tommy Akingbesote		4	5	9	0.0-0	0.0-0	0	0-0	0-0	0	0	1
5	Quashon Fuller		1	4	5	1.0-7	1.0-7	0	1-0	0-0	0	0	0
44	Caleb Wheatland		1	4	5	0.0-0	0.5-1	0	0-0	0-0	0	0	1
6	Brandon Jacob		3	1	4	0.0-0	0.0-0	0	0-0	0-0	0	0	0
31	Michael Harris		2	2	4	0.0-0	0.0-0	0	0-0	0-0	0	0	0
13	Lavain Scruggs		1	3	4	0.0-0	0.5-0	1	0-0	0-0	0	0	0
45	Kellan Wyatt		1	2	3	0.0-0	0.0-0	0	0-0	0-0	0	0	1
24	Chantz Harley		1	2	3	0.0-0	0.0-0	0	0-0	0-0	1	0	0
16	Daniel Wingate		2	0	2	0.0-0	0.0-0	0	0-0	0-0	0	0	0
42	DJ Samuels		1	1	2	0.0-0	1.0-2	0	0-0	0-0	0	0	0
40	Taizse Johnson		1	1	2	0.0-0	0.0-0	0	0-0	0-0	0	0	0
8	Jordan Phillips		0	2	2	0.0-0	0.0-0	0	0-0	0-0	0	0	1
22	Jalen Huskey		0	2	2	0.0-0	0.0-0	0	0-0	1-0	0	0	0
4	Ruben Hyppolite II		0	2	2	0.0-0	0.0-0	0	0-0	0-0	0	0	1
39	Daniel Owens		1	0	1	0.0-0	0.0-0	0	0-0	0-0	0	0	0
19	Donnell Brown		1	0	1	0.0-0	0.0-0	0	1-0	0-0	0	0	2
14	Jonathan Akins		1	0	1	0.0-0	0.0-0	0	0-0	0-0	0	0	0
1	Glendon Miller		1	0	1	0.0-0	0.0-0	0	0-0	0-0	0	0	0
10	Trey Reddick		0	1	1	0.0-0	0.0-0	0	0-0	0-0	0	0	0
	To	otals	27	38	65	1.0-7	3.0-10	1	2-0	2-17	2	0	7

VIRGINIA

• • • •													
#	Name		Solo	Ast	Total	Sacks-Yds	TFL-Yds	FF	FR-Yds	Int-Yds	BrUp	Blks	QBH
0	Antonio Clary		6	8	14	0.0-0	1.0-1	0	0-0	0-0	2	0	0
7	James Jackson		3	9	12	0.0-0	0.5-2	0	0-0	0-0	0	0	0
20	Jonas Sanker		5	6	11	0.0-0	0.0-0	0	0-0	0-0	1	0	0
9	Jermarian Jackson		6	3	9	0.0-0	0.0-0	0	0-0	0-0	2	0	0
16	Trey McDonald		5	3	8	0.0-0	0.0-0	0	0-0	0-0	1	0	0
15	Chico Bennett Jr.		4	4	8	0.0-0	1.5-2	0	0-0	0-0	0	0	0
82	Kameron Butler		3	1	4	0.0-0	0.0-0	0	0-0	0-0	0	0	2
29	Kempton Shine		1	2	3	0.0-0	0.0-0	0	0-0	0-0	1	0	0
90	Jahmeer Carter		1	2	3	1.0-10	1.0-10	0	0-0	0-0	0	0	0
91	Jason Hammond		0	3	3	0.0-0	0.0-0	0	0-0	0-0	0	0	0
3	Corey Thomas, Jr.		1	1	2	0.0-0	0.0-0	0	0-0	0-0	1	0	0
32	Landon Danley		1	0	1	0.0-0	0.0-0	0	0-0	0-0	0	0	0
77	Noah Josey		1	0	1	0.0-0	0.0-0	0	0-0	0-0	0	0	0
81	Payton Bunch		1	0	1	0.0-0	0.0-0	0	0-0	0-0	0	0	0
55	Anthony Britton		1	0	1	0.0-0	0.0-0	0	0-0	0-0	0	0	0
26	Caleb Hardy		0	1	1	0.0-0	0.0-0	0	0-0	0-0	0	0	0
10	Ben Smiley III		0	1	1	0.0-0	0.0-0	0	0-0	0-0	0	0	1
25	Terrell Jones		0	1	1	0.0-0	0.0-0	0	0-0	0-0	0	0	0
18	Michael Diatta		0	1	1	0.0-0	0.0-0	0	0-0	0-0	0	0	0
30	Ethan Minter		0	0	0	0.0-0	0.0-0	0	0-0	0-0	0	0	1
	٦	Totals	39	46	85	1.0-10	4.0-15	0	0-0	0-0	8	0	4



MARYLAND

VIRGINIA

Pos	##	OFFENSE	Pos	##	OFFENSE
WR	1	Prather, Kaden	QB	10	Colandrea, Anthony
WR	10	Felton, Tai	WR	11	Harris, Trell
RB	24	Hemby, Roman	TE	16	Neville, Tyler
WR	5	Smith Jr., Octavian	WR	4	Tyree, Chris
OL	55	Roye Jr., Andre	RB	5	Pace, Kobe
OL	57	Bunyun, Isaac	OL	51	Furnish, Ty
OL	66	Bah, Aliou	OL	54	Steen, Blake
OL	70	Kaltenberger, Josh	OL	55	Stevens, Brian
OL	71	Herron, Alan	OL	68	Witmer, Jack
TE	85	Howard, Preston	OL	77	Josey, Noah
QB	9	Edwards Jr., Billy	WR	8	Fields, Malachi
Pos	##	DEFENSE	Pos	##	DEFENSE
Pos DB	## 1	DEFENSE Miller Glendon	Pos S	## 0	DEFENSE Clary, Antonio
DB	1	Miller, Glendon	S	0	Clary, Antonio
DB DB	1 12	Miller, Glendon Trader Jr., Dante	S DE	0 15	Clary, Antonio Bennett Jr., Chico
DB	1	Miller, Glendon Trader Jr., Dante Scruggs, Lavain	S	0	Clary, Antonio Bennett Jr., Chico McDonald, Trey
DB DB DB	1 12 13	Miller, Glendon Trader Jr., Dante Scruggs, Lavain Fisher, Perry	S DE LB	0 15 16	Clary, Antonio Bennett Jr., Chico McDonald, Trey Sanker, Jonas
DB DB DB	1 12 13 20	Miller, Glendon Trader Jr., Dante Scruggs, Lavain Fisher, Perry Huskey, Jalen	S DE LB S	0 15 16 20	Clary, Antonio Bennett Jr., Chico McDonald, Trey
DB DB DB CB	1 12 13 20 22	Miller, Glendon Trader Jr., Dante Scruggs, Lavain Fisher, Perry	S DE LB S CB	0 15 16 20 29	Clary, Antonio Bennett Jr., Chico McDonald, Trey Sanker, Jonas Shine, Kempton Thomas, Jr., Corey
DB DB DB CB LB	1 12 13 20 22 4	Miller, Glendon Trader Jr., Dante Scruggs, Lavain Fisher, Perry Huskey, Jalen Hyppolite II, Ruben Wheatland, Caleb	S DE LB S CB	0 15 16 20 29	Clary, Antonio Bennett Jr., Chico McDonald, Trey Sanker, Jonas Shine, Kempton
DB DB DB CB LB	1 12 13 20 22 4 44	Miller, Glendon Trader Jr., Dante Scruggs, Lavain Fisher, Perry Huskey, Jalen Hyppolite II, Ruben	S DE LB S CB S LB	0 15 16 20 29 3 7	Clary, Antonio Bennett Jr., Chico McDonald, Trey Sanker, Jonas Shine, Kempton Thomas, Jr., Corey Jackson, James
DB DB DB CB LB LB	1 12 13 20 22 4 44 45	Miller, Glendon Trader Jr., Dante Scruggs, Lavain Fisher, Perry Huskey, Jalen Hyppolite II, Ruben Wheatland, Caleb Wyatt, Kellan	S DE LB S CB S LB DE	0 15 16 20 29 3 7 82	Clary, Antonio Bennett Jr., Chico McDonald, Trey Sanker, Jonas Shine, Kempton Thomas, Jr., Corey Jackson, James Butler, Kameron

Maryland

0-Wade, Dylan, 10-Reddick, Trey, 11-Manning, Ryan, 11-Humes, Kevyn, 14-Akins, Jonathan, 16-Wingate, Daniel, 17-McLaurin, Josiah, 19-Wisloski, Braeden, 19-Brown, Donnell, 21-Jenkins, Judah, 23-McDonald, Colby, 23-Flowers, Keyshawn, 24-Harley, Chantz, 25-Ray, Nolan, 26-Cooper Jr., Ricardo, 31-Harris, Michael, 34-McFerson, Bryce, 39-Owens, Daniel, 4-Knotts, Shaleak, 40-Johnson, Taizse, 41-Fleming, Rex, 42-Samuels, DJ, 46-Fontus, Dillan, 58-Dumervil, Marcus, 59-Gough, Ethan, 6-Jacob, Brandon, 72-Davis, Terez, 76-Long, Kyle, 90-Johnson, Lavon, 91-Howes, Jack

Virginia

0-Ennis, Sage, 10-Smiley III, Ben, 17-Coleman, TyLyric, 18-Diatta, Michael, 2-Greene Jr., Andre, 20-Brown, Xavier, 22-Gaines, Elijah, 25-Jones, Terrell, 26-Hardy, Caleb, 28-Vaughn, Noah, 30-Minter, Ethan, 31-Gaffney, Micah, 32-Danley, Landon, 34-Griese, Jack, 38-Sparks, Daniel, 4-Smith, Kendren, 40-Keys, Rob, 41-Bettridge, Will, 44-Wood Jr., Sackett, 44-Jones, Dorian, 50-Christ, Jimmy, 55-Britton, Anthony, 6-Walker, Dre, 71-Nnanna, Ugonna, 8-Greene, Malcolm, 81-Bunch, Payton, 82-Wood, Eli, 83-Twitty, Dakota, 85-Courtney, Kameron, 9-Gibson, Jaden



MARYLAND

			Drive Star	rted		Drive E	Inded	Consu	ned
Team	Qtr	Spot	Time	Obtained	Spot	Time	How lost	PI - Yds	TOP
UMD	1st	UMD26	15:00	Kickoff	UMD31	12:16	Punt	6 - 5	02:44
UMD		UMD09	10:07	Punt	UMD06	08:33	Punt	33	01:34
UMD		UMD12	05:30	Fumble	UMD11	04:09	Punt	31	01:21
UMD		UVA35	02:48	Interception	UVA34	01:59	Missed FG	4 - 1	00:49
UMD		UMD15	00:49	Kickoff	UMD42	13:34	Punt	5 - 27	02:15
UMD	2nd	UMD25	08:27	Kickoff	UVA46	04:38	Punt	7 - 29	03:49
UMD		UVA47	02:17	Punt	UVA00	00:54	*TOUCHDOWN	7 - 47	01:23
UMD	3rd	UMD32	14:29	Punt	UVA00	10:55	*TOUCHDOWN	8 - 68	03:34
UMD		UMD42	09:11	Interception	UVA50	07:25	Punt	3 - 8	01:46
UMD		UMD36	06:03	Punt	UVA19	02:49	*FIELD GOAL	8 - 45	03:14
UMD		UMD42	01:18	Punt	UVA15	12:31	*FIELD GOAL	11 - 43	03:47
UMD	4th	UMD48	11:19	Fumble	UVA00	07:10	*TOUCHDOWN	8 - 52	04:09
UMD		UMD28	05:09	Downs	UVA38	00:00	End of half	10 - 34	05:09

Maryland	Q1	Q2	Q3	Q4	H1	H2	Total
Time of possession	07:17	06:39	09:52	11:47	13:56	21:39	35:35
3rd down conversions	1-6	2-3	2-6	3-4	3-9	5-10	8-19
Average field position	UMD25	UMD39	UMD38	UMD38	UMD29	UMD38	UMD33
4th down conversions	0-0	0-0	1-1	1-1	0-0	2-2	2-2

VIRGINIA

		Drive Started				Drive E	Consu	Consumed	
Team	Qtr	Spot	Time	Obtained	Spot	Time	How lost	PI - Yds	TOP
UVA	1st	UVA20	12:16	Punt	UVA38	10:07	Punt	6 - 18	02:09
UVA		UVA38	08:33	Punt	UMD12	05:30	Fumble	7 - 50	03:03
UVA		UVA32	04:09	Punt	UVA35	02:48	Interception	3 - 3	01:21
UVA		UVA34	01:59	FieldGoalMissed	UMD02	00:50	*FIELD GOAL	5 - 64	01:09
UVA	2nd	UVA11	13:34	Punt	UMD12	08:27	*FIELD GOAL	13 - 77	05:07
UVA		UVA07	04:38	Punt	UVA13	02:17	Punt	3 - 6	02:21
UVA		UVA29	00:50	Kickoff	UMD00	00:01	*TOUCHDOWN	5 - 71	00:49
UVA	3rd	UVA25	15:00	Kickoff	UVA24	14:29	Punt	31	00:31
UVA		UVA25	10:55	Kickoff	UVA46	09:11	Interception	5 - 21	01:44
UVA		UVA14	07:25	Punt	UVA20	06:03	Punt	3 - 6	01:22
UVA		UVA23	02:43	Kickoff	UVA20	01:18	Punt	33	01:25
UVA	4th	UVA25	12:31	Kickoff	UMD48	11:19	Fumble	4 - 27	01:12
UVA		UVA25	07:10	Kickoff	UMD28	05:09	Downs	9 - 47	02:01

Virginia	Q1	Q2	Q3	Q4	H1	H2	Total
Time of possession	07:42	08:21	05:08	03:13	16:03	08:21	24:24
3rd down conversions	0-4	2-4	0-4	1-3	2-8	1-7	3-15
Average field position	UVA31	UVA16	UVA22	UVA25	UVA24	UVA23	UVA24
4th down conversions	0-0	0-0	0-0	0-1	0-0	0-1	0-1



		Drive Started				Drive E	Consu	Consumed	
Team	Qtr	Spot	Time	Obtained	Spot	Time	How lost	PI - Yds	TOP
UMD	1st	UMD26	15:00	Kickoff	UMD31	12:16	Punt	6 - 5	02:44
UVA		UVA20	12:16	Punt	UVA38	10:07	Punt	6 - 18	02:09
UMD		UMD09	10:07	Punt	UMD06	08:33	Punt	33	01:34
UVA		UVA38	08:33	Punt	UMD12	05:30	Fumble	7 - 50	03:03
UMD		UMD12	05:30	Fumble	UMD11	04:09	Punt	31	01:21
UVA		UVA32	04:09	Punt	UVA35	02:48	Interception	3 - 3	01:21
UMD		UVA35	02:48	Interception	UVA34	01:59	Missed FG	4 - 1	00:49
UVA		UVA34	01:59	FieldGoalMissed	UMD02	00:50	*FIELD GOAL	5 - 64	01:09
UMD		UMD15	00:49	Kickoff	UMD42	13:34	Punt	5 - 27	02:15
UVA	2nd	UVA11	13:34	Punt	UMD12	08:27	*FIELD GOAL	13 - 77	05:07
UMD		UMD25	08:27	Kickoff	UVA46	04:38	Punt	7 - 29	03:49
UVA		UVA07	04:38	Punt	UVA13	02:17	Punt	3 - 6	02:21
UMD		UVA47	02:17	Punt	UVA00	00:54	*TOUCHDOWN	7 - 47	01:23
UVA		UVA29	00:50	Kickoff	UMD00	00:01	*TOUCHDOWN	5 - 71	00:49
UVA	3rd	UVA25	15:00	Kickoff	UVA24	14:29	Punt	31	00:31
UMD		UMD32	14:29	Punt	UVA00	10:55	*TOUCHDOWN	8 - 68	03:34
UVA		UVA25	10:55	Kickoff	UVA46	09:11	Interception	5 - 21	01:44
UMD		UMD42	09:11	Interception	UVA50	07:25	Punt	3 - 8	01:46
UVA		UVA14	07:25	Punt	UVA20	06:03	Punt	3 - 6	01:22
UMD		UMD36	06:03	Punt	UVA19	02:49	*FIELD GOAL	8 - 45	03:14
UVA		UVA23	02:43	Kickoff	UVA20	01:18	Punt	33	01:25
UMD		UMD42	01:18	Punt	UVA15	12:31	*FIELD GOAL	11 - 43	03:47
UVA	4th	UVA25	12:31	Kickoff	UMD48	11:19	Fumble	4 - 27	01:12
UMD		UMD48	11:19	Fumble	UVA00	07:10	*TOUCHDOWN	8 - 52	04:09
UVA		UVA25	07:10	Kickoff	UMD28	05:09	Downs	9 - 47	02:01
UMD		UMD28	05:09	Downs	UVA38	00:00	End of half	10 - 34	05:09



R1

R3

1st Quarter

Virginia wins toss and defers; UMD will receive; UVA will defend North end-zone.

#38 D.Sparks kickoff 58 yards to the UMD07 #5 O.Smith Jr. return 19 yards to the UMD26 (#32 L.Danley).

Maryland drive starts at 15:00

- 1-10 UMD26 (14:55) Shotgun #9 B.Edwards Jr. pass complete short right to #10 T.Felton caught at UMD30, for 6 yards to the UMD32 (#9 J.Jackson; #20 J.Sanker).
- 2-4 UMD32 (14:30) Shotgun #9 B.Edwards Jr. pass complete short left to #24 R.Hemby caught at UMD26, for 1 yard loss to the UMD31 (#0 A.Clary).
- 3-5 UMD31 (13:51) Shotgun #9 B.Edwards Jr. pass complete short left to #17 J.McLaurin caught at UMD35, for 5 yards to the UMD36 (#9 J.Jackson), 1ST DOWN.
- 1-10 UMD36 (13:23) Shotgun #9 B.Edwards Jr. pass complete short left to #1 K.Prather caught at UMD41, for 5 yards to the UMD41 (#9 J.Jackson).
- 2-5 UMD41 (12:56) Shotgun #9 B.Edwards Jr. pass incomplete deep right to #1 K.Prather thrown to UVA19 QB hurried by #82 K.Butler.
- 3-5 UMD41 (12:50) Shotgun #9 B.Edwards Jr. pass complete short right to #10 T.Felton caught at UMD37, for 7 yards to the UMD48 (#16 T.McDonald; #82 K.Butler) PENALTY UMD Holding (#4 S.Knotts) 10 yards from UMD41 to UMD31. NO PLAY.
- 3-15 UMD31 (12:26) Shotgun #9 B.Edwards Jr. pass incomplete short middle to #10 T.Felton thrown to UMD46 broken up by #0 A.Clary.

6 plays, 5 yards, 02:44

4-15 UMD31 (12:22) #34 B.McFerson punt 49 yards to the UVA20 fair catch by #4 C.Tyree at UVA20.

Virginia drive starts at 12:16

- 1-10 UVA20 (12:13) Shotgun #10 A.Colandrea pass complete short middle to #4 C.Tyree caught at UVA25, for 6 yards to the UVA26 (#12 D.Trader Jr.).
- 2-4 UVA26 (11:50) Shotgun #5 K.Pace rush middle for 9 yards gain to the UVA35 (#12 D.Trader Jr.; #7 T.Akingbesote), 1ST DOWN.
- 1-10 UVA35 (11:30) Shotgun #10 A.Colandrea pass complete short left to #4 C.Tyree caught at UVA32, for 65 yards to the UMD00 TOUCHDOWN nullified by penalty, clock 11:22 PENALTY UVA Holding (#90 J.Carter) 10 yards from UVA43 to UVA33.
- 1-12 UVA33 (11:20) Shotgun #10 A.Colandrea rush left for 5 yards gain to the UVA38, End Of Play.
- 2-7 UVA38 (10:54) Shotgun #5 K.Pace rush middle for 0 yards to the UVA38 (#45 K.Wyatt; #8 J.Phillips).
- 3-7 UVA38 (10:17) Shotgun #10 A.Colandrea pass incomplete short right to #8 M.Fields thrown to UVA47 QB hurried by #19 D.Brown.
- 4-7 UVA38 (10:12) #38 D.Sparks punt 53 yards to the UMD09 fair catch by #19 B.Wisloski at UMD09.

6 plays, 18 yards, 02:09

Maryland drive starts at 10:07

- (10:07) Timeout.

 1-10 UMD09 (10:05) Shotgun #9 B.Edwards Jr. rush middle for 3 yards loss to the UMD06 (#7 J.Jackson; #15 C.Bennett Jr.).
- 2-13 UMD06 (09:32) Shotgun #9 B.Edwards Jr. pass complete short middle to #5 O.Smith Jr. caught at UMD10, for 5 yards to the UMD11 (#20 J.Sanker).
- 3-8 UMD11 PENALTY UMD False Start (#55 A.Roye Jr.) 5 yards from UMD11 to UMD06. NO PLAY.
- 3-13 UMD06 (08:45) Shotgun #9 B.Edwards Jr. pass incomplete deep left to #5 O.Smith Jr. thrown to UMD28.
- 4-13 UMD06 (08:39) #34 B.McFerson punt 56 yards to the UVA38 fair catch by #4 C.Tyree at UVA38.

3 plays, -3 yards, 01:34

Virginia drive starts at 08:33

- (08:32) Timeout.
- 1-10 UVA38 Shotgun #4 C.Tyree rush left for 8 yards gain to the UVA46 (#5 Q.Fuller; #22 J.Huskey). (08:19) Timeout.
- 2-2 UVA46 Shotgun #10 A.Colandrea pass complete deep right to #85 K.Courtney caught at UMD22, for 33 yards to the UMD21 (#12 P2 D.Trader Jr.), 1ST DOWN, PENALTY UMD Pass Interference declined. (07:37) Timeout by UVA.
- 1-10 UMD21 Shotgun #5 K.Pace rush middle for 6 yards gain to the UMD15 (#12 D.Trader Jr.; #7 T.Akingbesote).
- 2-4 UMD15 Shotgun #5 K.Pace rush left for 6 yards gain to the UMD09 (#4 R.Hyppolite II; #24 C.Harley), 1ST DOWN.
- 1-G UMD09 Shotgun #5 K.Pace rush middle for 1 yard gain to the UMD08 (#44 C.Wheatland; #5 Q.Fuller).
- 2-G UMD08 Shotgun #20 X.Brown rush left for 3 yards gain to the UMD05 (#45 K.Wyatt).
- 3-G UMD05 Shotgun #10 A.Colandrea rush right for 7 yards loss to the UMD12 fumbled by #10 A.Colandrea at UMD12 recovered by UMD #19 D.Brown at UMD12, End Of Play.

 7 plays, 50 yards, 03:03

Maryland drive starts at 05:30

- 1-10 UMD12 Shotgun #25 N.Ray rush middle for 3 yards gain to the UMD15 (#16 T.McDonald) PENALTY UMD Holding (#66 A.Bah) 6 yards from UMD12 to UMD06. NO PLAY.
- 1-16 UMD06 (05:14) Shotgun #9 B.Edwards Jr. pass incomplete short middle to #0 D.Wade thrown to UMD20 broken up by #20 J.Sanker.
- 2-16 UMD06 (05:08) Shotgun #9 B.Edwards Jr. pass complete short right to #1 K.Prather caught at UMD10, for 10 yards to the UMD16 (#7 J.Jackson; #9 J.Jackson).
- 3-6 UMD16 PENALTY UMD False Start (#70 J.Kaltenberger) 5 yards from UMD16 to UMD11. NO PLAY.
- 3-11 UMD11 (04:22) Shotgun #9 B.Edwards Jr. pass incomplete deep left to #10 T.Felton thrown to UVA43 QB hurried by #82 K.Butler.
- 4-11 UMD11 (04:13) #34 B.McFerson punt 57 yards to the UVA32 fair catch by #4 C.Tyree at UVA32.

3 plays, -1 yards, 01:21

Virginia drive starts at 04:09

- 1-10 UVA32 Shotgun #10 A.Colandrea pass complete short left to #4 C.Tyree caught at UVA35, for 5 yards to the UVA37 (#24 C.Harley), out of bounds.
- 2-5 UVA37 Shotgun #10 A.Colandrea rush left for 2 yards loss to the UVA35 (#42 D.Samuels).
- 3-7 UVA35 (02:57) Shotgun #10 A.Colandrea pass intercepted by #12 D.Trader Jr. at UMD48 #12 D.Trader Jr. return 17 yards to the UVA35 (#77 N.Josey).

3 plays, 3 yards, 01:21

Maryland drive starts at 02:48

- 1-10 UVA35 (02:48) Shotgun #24 R.Hemby rush right for 1 yard gain to the UVA34 (#20 J.Sanker; #26 C.Hardy).
- 2-9 UVA34 (02:18) Shotgun #9 B.Edwards Jr. pass incomplete deep left to #0 D.Wade thrown to UVA12.
- 3-9 UVA34 (02:12) Shotgun #9 B.Edwards Jr. pass incomplete short left to #10 T.Felton thrown to UVA26 broken up by #29 K.Shine.
- 4-9 UVA34 (01:59) #91 J.Howes field goal attempt from 52 yards NO GOOD (H: #34 B.McFerson, LS: #59 E.Gough), clock 01:59,



TURNOVER ON DOWNS.

4 plays, 1 yards, 00:49

١	/irgir	nia	drive	start	s at	01:59	

(01:59) Shotgun #10 A.Colandrea pass incomplete deep left to #8 M.Fields thrown to UMD30 PENALTY UMD Pass X4 1-10 UVA34 Interference (#24 C.Harley) 15 yards from UVA34 to UVA49, 1ST DOWN. NO PLAY. 1-10 UVA49 (01:52) Shotgun #10 A Colandrea pass complete deep right to #11 T.Harris caught at UMD06, for 45 yards to the UMD06, P5

End Of Play, 1ST DOWN.

1-G UMD06 (01:44) Shotgun #5 K.Pace rush right for 4 yards gain to the UMD02 (#31 M.Harris; #7 T.Akingbesote).

2-G UMD02 (01:01) Shotgun #10 A.Colandrea pass incomplete short left to #8 M.Fields thrown to UMD00 broken up by #24 C.Harley. (00:56) Shotgun #10 A.Colandrea pass incomplete short right to #16 T.Neville thrown to UMD05 QB hurried by #44 3-G UMD02

C.Wheatland and #7 T.Akingbesote.

UMD02 (00:50) #41 W.Bettridge field goal attempt from 19 yards GOOD (H: #38 D.Sparks, LS: #81 P.Bunch), clock 00:50.

Maryland 0, Virginia 3. 4-G

5 plays, 64 yards, 01:09

(00:50) #38 D.Sparks kickoff 50 yards to the UMD15 muffed by #5 O.Smith Jr. at UMD15 recovered by UMD #5 O.Smith Jr. at UMD15 #5 O.Smith Jr. return 0 yards to the UMD15, End Of Play.

Maryland drive starts at 00:49

1-10 UMD15 (00:48) Shotgun #24 R.Hemby rush middle for 2 yards gain to the UMD17 (#15 C.Bennett Jr.; #10 B.Smiley III).

2-8 UMD17 (00:13) Shotgun #24 R.Hemby rush left for 17 yards gain to the UMD34 (#20 J.Sanker; #0 A.Clary), 1ST DOWN.

R2

		Time		1st D	owns		Conve	rsions			
Summary	Score	Poss	R	Р	X	Т	3rd	4td	Rushing	Passing	Penalties
Maryland	0	07:17	1	1	0	2	1-5	0-0	4-17	6-13-0-30	5-41
Virginia	3	07:42	2	2	1	5	0-4	0-0	11-33	5-9-1-97	1-10



FIRST QUARTER	UMD	UVA
Score	0	3
FIRST DOWNS	2	5
RUSHES-YARDS (NET)	4-17	11-33
PASSING YDS (NET)	30	97
Passes Cmp-Att-Int	6-13-0	5-9-1
TOTAL OFFENSE PLAYS-YARDS	17-47	20-130
Fumble Returns-Yards	0-0	0-0
Punt Returns-Yards	0-0	0-0
Kickoff Returns-Yards	2-19	0-0
Interception Returns-Yards	1-17	0-0
Punts (Number-Avg)	3-54.0	1-53.0
Fumbles-Lost	1-0	1-1
Penalties-Yards	5-41	1-10
Possession Time	07:17	07:42
Third-Down Conversions	1 of 5	0 of 4
Fourth-Down Conversions	0 of 0	0 of 0
Red-Zone Scores-Chances	0-0	1-2
MARYLAND	VIRGINIA	

MARYLAND									
Rushing	No.	Gain	Loss	Net	TD	Lg	Avg		
Roman Hemby	3	20	0	20	0	17	6.7		
Billy Edwards Jr.	1	0	3	-3	0	0	-3.0		

Passing	C-A-	I	Yds	TD	Long	Sack
Billy Edwards Jr.	6-13-	0	30	0	10	0
Receiving	TAR	No.	Yards	YA(C TD	Long
Kaden Prather	3	2	15	6	0	10
Tai Felton	4	1	6	2	0	6
Josiah McLaurin	1	1	5	1	0	5
Octavian Smith Jr.	2	1	5	1	0	5
Punting	No.	Yds	Avg	Long	g In20	ТВ
Bryce McFerson	3	162	54.0	57	0	0
Punt Returns	No.		Yards	Т	D	Long
Kick Returns	No.		Yards	Т	D	Long
Octavian Smith Jr.	2		19	()	19
Tackles	UA-	A	Total	S	acks	TFL
Dante Trader Jr.	2-2		4		0.0	0.0
Tommy Akingbesote	0-3		3		0.0	0.0
Chantz Harley	1-1		2		0.0	0.0
Kellan Wyatt	1-1		2		0.0	0.0
Qtr Time Scoring Pl	ay					

Rushing	No.	Gain	Loss	Net	TD	Lg	Avg	
Kobe Pace	6	26	0	26	0	9	4.3	
Chris Tyree	1	8	0	8	0	8	8.0	
Xavier Brown	1	3	0	3	0	3	3.0	
Anthony Colandrea	3	5	9	-4	0	5	-1.3	
Passing	C-A-I)	/ds	TD	Long	ı	Sack	
Anthony Colandrea	5-9-1		97	0	45		0	
Receiving	TAR	No.	Yard	ls YA	C .	TD	Long	
Chris Tyree	3	3	19	14	4	0	8	
Trell Harris	1	1	45	0)	0	45	
Kameron Courtney	1	1	33	1		0	33	
Malachi Fields	3	0	0	0)	0	0	
Punting	No.	Yds	Avg	Lon	ıg	In20	ТВ	
Daniel Sparks	1	53	53.0	53	3	1	0	
Punt Returns	No.		Yards	7	ΓD	L	ong	
Kick Returns	No.		Yards		TD		Long	

Tackles	UA-A	Total	Sacks	TFL
Jermarian Jackson	2-2	4	0.0	0.0
Jonas Sanker	1-3	4	0.0	0.0
Antonio Clary	1-1	2	0.0	1.0
Chico Bennett Jr.	0-2	2	0.0	0.5
				V-H

1st 00:50 UVA - #41 W.Bettridge 19 yd FG, 5-64, 01:09

0-3



R3

R4

R5

P6

2nd Quarter

1-10	UMD34	15:00) Shotgun #9 B.Edwards Jr. pass complete short right to #24 R.Hemby caught at UMD29, for 0 yards to the UMD34	
		t7.J.Jackson: #25.T.Jones).	

- 2-10 UMD34 (14:28) Shotgun #9 B.Edwards Jr. pass incomplete deep left to #1 K.Prather thrown to UVA35 QB hurried by #10 B.Smiley Ш.
- 3-10 UMD34 (14:22) Shotgun #9 B.Edwards Jr. pass complete short left to #10 T.Felton caught at UMD40, for 8 yards to the UMD42 (#3 C.Thomas, Jr.; #29 K.Shine).
- UMD42 (13:44) #34 B.McFerson punt 47 yards to the UVA11, TURNOVER ON DOWNS.

Virginia drive starts at 13:34

- (13:33) Shotgun #5 K.Pace rush middle for 5 yards gain to the UVA16 (#40 T.Johnson; #45 K.Wyatt). 1-10 UVA11
- UVA16 (13:06) Shotgun #5 K.Pace rush middle for 1 yard gain to the UVA17 (#39 D.Owens). 2-5
- UVA17 (12:29) Shotgun #10 A.Colandrea pass complete short left to #16 T.Neville caught at UVA20, for 9 yards to the UVA26 (#12 P6 3-4 D.Trader Jr.), 1ST DOWN.

5 plays, 27 yards, 02:15

- 1-10 UVA26 (12:09) Shotgun #10 A.Colandrea pass complete short middle to #5 K.Pace caught at UVA30, for 4 yards to the UVA30 (#44 C.Wheatland).
- UVA30 (11:48) Shotgun #10 A.Colandrea pass complete short left to #16 T.Neville caught at UVA36, for 9 yards to the UVA39 (#12 P7 2-6 D.Trader Jr.; #24 C.Harley), 1ST DOWN.
- 1-10 UVA39 (11:26) Shotgun #10 A.Colandrea pass complete short right to #11 T.Harris caught at UVA42, for 19 yards to the UMD42 P8 (#10 T.Reddick; #4 R.Hyppolite II), 1ST DOWN.
- 1-10 UMD42 (10:51) Shotgun #10 A.Colandrea pass complete short left to #85 K.Courtney caught at UMD44, for 3 yards to the UMD39 (#6 B.Jacob), out of bounds.
- 2-7 UMD39 (10:16) Shotgun #20 X.Brown rush right for 8 yards gain to the UMD31 (#31 M.Harris; #6 B.Jacob), 1ST DOWN. R9 R10
- 1-10 UMD31 (09:53) Shotgun #20 X.Brown rush left for 12 yards gain to the UMD19 (#12 D.Trader Jr.), 1ST DOWN. 1-10 UMD19
- (09:28) Shotgun #20 X.Brown rush right for 5 yards gain to the UMD14 (#16 D.Wingate). 2-5 UMD14 (08:57) Shotgun #28 N. Vaughn rush middle for 2 yards gain to the UMD12 (#19 D.Brown). (08:44) Timeout.
- UMD12 (08:35) Shotgun #10 A.Colandrea pass incomplete short right to #8 M.Fields thrown to UMD00 QB hurried by #45 K.Wyatt. 3 - 3
- UMD12 (08:30) #41 W.Bettridge field goal attempt from 29 yards GOOD (H: #38 D.Sparks, LS: #81 P.Bunch), clock 08:27 4-3

Maryland 0, Virginia 6. 13 plays, 77 yards, 05:07

(08:27) Timeout.

(08:27) #38 D.Sparks kickoff 65 yards to the UMD00, Touchback.

Maryland drive starts at 08:27

- 1-10 UMD25 (08:26) Shotgun #23 C.McDonald rush right for 11 yards gain to the UMD36 (#7 J.Jackson; #20 J.Sanker), 1ST DOWN.
- 1-10 UMD36 (08:04) Shotgun #23 C.McDonald rush right for 0 yards to the UMD36 (#15 C.Bennett Jr.; #16 T.McDonald).
- 2-10 UMD36 (07:36) Shotgun #23 C.McDonald rush middle for 7 yards gain to the UMD43 (#20 J.Sanker).
- (07:06) Shotgun #23 C.McDonald rush middle for 7 yards gain to the UMD50 (#0 A.Clary), 1ST DOWN. 3-3 UMD43
- (06:30) Shotgun #9 B.Edwards Jr. pass incomplete deep middle to #1 K.Prather thrown to UVA01 broken up by #9 1-10 UMD50 J.Jackson.
- 2-10 UMD50 (06:23) Shotgun #9 B.Edwards Jr. pass complete short right to #10 T.Felton caught at UVA45, for 6 yards to the UVA44 (#29 K.Shine)
- UVA44 (05:40) PENALTY UMD False Start (#55 A.Roye Jr.) 5 yards from UVA44 to UVA49. NO PLAY. 3-4
- UVA49 (05:22) Shotgun #9 B.Edwards Jr. pass complete short middle to #0 D.Wade caught at UVA47, for 8 yards to the UVA41 3-9 (#7 J.Jackson; #0 A.Clary). (04:46) Timeout by UMD.
- (04:46) PENALTY UMD Encroachment (#55 A.Roye Jr.) 5 yards from UVA41 to UVA46. NO PLAY. UVA41 4-1
- 4-6 UVA46 (04:39) #34 B.McFerson punt 39 yards to the UVA07, TURNOVER ON DOWNS.

Virginia drive starts at 04:38

- 1-10 UVA07 (04:36) Shotgun #20 X.Brown rush middle for 1 yard gain to the UVA08 (#16 D.Wingate).
- UVA08 (04:04) PENALTY UVA False Start (#54 B.Steen) 4 yards from UVA08 to UVA04. NO PLAY. 2-9
- 2-13 UVA04 (03:45) Shotgun #10 A.Colandrea pass complete short right to #5 K.Pace caught at UVA00, for 2 yards to the UVA06 (#5 Q.Fuller: #7 T.Akingbesote).

7 plays, 29 yards, 03:49

- 3-11 UVA06 (02:58) Shotgun #10 A.Colandrea pass complete short right to #5 K.Pace caught at UVA07, for 7 yards to the UVA13 (#12 D.Trader Jr.; #44 C.Wheatland).
- UVA13 (02:25) #38 D.Sparks punt 45 yards to the UMD42 #19 B.Wisloski return 11 yards to the UVA47 (#20 J.Sanker). 3 plays, 6 yards, 02:21

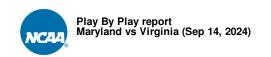
Maryland drive starts at 02:17

- (02:16) Shotgun #9 B.Edwards Jr. pass complete short left to #5 O.Smith Jr. caught at UVA47, for 6 yards to the UVA41 (#7 1-10 UVA47 J.Jackson; #0 A.Clary).
 - (02:00) Timeout.
- 2-4 UVA41 (02:00) Shotgun #24 R.Hemby rush middle for 3 yards gain to the UVA38 (#16 T.McDonald)
- UVA38 (01:40) Shotgun #24 R.Hemby rush middle for 1 yard gain to the UVA37 (#82 K.Butler), 1ST DOWN. 3-1
- 1-10 UVA37 (01:31) Shotgun #9 B.Edwards Jr. pass complete short right to #85 P.Howard caught at UVA34, for 3 yards to the UVA34 (#0 A.Clary).
- UVA34 (01:12) Shotgun #9 B.Edwards Jr. pass complete short right to #10 T.Felton caught at UVA19, for 15 yards to the UVA19 (#9 J.Jackson), 1ST DOWN.
- 1-10 UVA19 (01:02) Shotgun #9 B.Edwards Jr. pass incomplete short right to #10 T.Felton thrown to UVA00. The previous play is under automatic review - "Incomplete pass". PLAY STANDS.
- (00:58) Shotgun #9 B.Edwards Jr. pass complete short middle to #10 T.Felton caught at UVA00, for 19 yards to the UVA00 2-10 UVA19 TOUCHDOWN, clock 00:54, 1ST DOWN.
 - UVA03 #91 J.Howes kick attempt good (H: #34 B.McFerson, LS: #59 E.Gough)

Maryland 7, Virginia 6. 7 plays, 47 yards, 01:23







(00:54) #91 J.Howes kickoff 62 yards to the UVA03 #4 C.Tyree return 26 yards to the UVA29 (#14 J.Akins).

1-10	UVA29	(00:49) Shotgun #10 A.Colandrea rush middle for 9 yards gain to the UVA38, End Of Play.	
2-1	UVA38	(00:29) Shotgun #10 A.Colandrea pass incomplete short left to #16 T.Neville thrown to UVA44.	
3-1	UVA38	(00:26) Shotgun #5 K.Pace rush left for 13 yards gain to the UMD49 (#1 G.Miller), 1ST DOWN.	R11
1-10	UMD49	(00:16) Shotgun #10 A.Colandrea pass complete deep middle to #16 T.Neville caught at UMD17, for 39 yards to the	P12
		ÙMD10 (#12 D.Trader Jr.; #13 L.Scruggs), 1ST DOWN.	
		(00:09) Timeout by UVA.	
1-G	UMD10	(00:08) Shotgun #10 A.Colandrea rush middle for 10 yards gain to the UMD00 TOUCHDOWN, clock 00:01, 1ST DOWN.	R13
	2-1 3-1 1-10	2-1 UVA38 3-1 UVA38 1-10 UMD49	 UVA38 (00:29) Shotgun #10 A.Colandrea pass incomplete short left to #16 T.Neville thrown to UVA44. UVA38 (00:26) Shotgun #5 K.Pace rush left for 13 yards gain to the UMD49 (#1 G.Miller), 1ST DOWN. UMD49 (00:16) Shotgun #10 A.Colandrea pass complete deep middle to #16 T.Neville caught at UMD17, for 39 yards to the UMD10 (#12 D.Trader Jr.; #13 L.Scruggs), 1ST DOWN. (00:09) Timeout by UVA.

1-G UMD10 (00:08) Shotgun #10 A.Colandrea rush middle for 10 yards gain to the UMD00 TOUCHDOWN, clock 00:01, 1ST DOWN. UMD03 #41 W.Bettridge kick attempt good (H: #38 D.Sparks, LS: #81 P.Bunch).

Maryland 7, Virginia 13.

5 plays, 71 yards, 00:49

(00:01) #38 D.Sparks kickoff 47 yards to the UMD18 muffed by #24 R.Hemby at UMD18, out of bounds at UMD13.

		Time		1st D	owns		Conve	ersions			
Summary	Score	Poss	R	Р	X	Т	3rd	4td	Rushing	Passing	Penalties
Maryland	7	06:39	3	2	0	5	2-4	0-0	6-29	8-11-0-65	2-10
Virginia	10	08:21	4	4	0	8	2-4	0-0	10-66	8-10-0-92	1-4





SECOND QUARTER	UMD	UVA
Score	7	10
FIRST DOWNS	5	8
RUSHES-YARDS (NET)	6-29	10-66
PASSING YDS (NET)	65	92
Passes Cmp-Att-Int	8-11-0	8-10-0
TOTAL OFFENSE PLAYS-YARDS	17-94	20-158
Fumble Returns-Yards	0-0	0-0
Punt Returns-Yards	1-11	0-0
Kickoff Returns-Yards	15	1-26
Interception Returns-Yards	0-0	0-0
Punts (Number-Avg)	2-43.0	1-45.0
Fumbles-Lost	1-0	0-0
Penalties-Yards	2-10	1-4
Possession Time	06:39	08:21
Third-Down Conversions	2 of 4	2 of 4
Fourth-Down Conversions	0 of 0	0 of 0
Red-Zone Scores-Chances	1-1	2-2

MARYLAND											
Rushing No. Gain Loss Net TD Lg Avg											
Colby McDonald	4	25	0	25	0	11	6.2				
Roman Hemby	2	4	0	4	0	3	2.0				

Passing	C-A-I		Yds	TD	Lon	g	Sack	
Billy Edwards Jr.	8-11-0)	65	1	19		0	
Receiving	TAR	No.	Yards	s Y	AC	TD	Long	
Tai Felton	5	4	48		3	1	19	
Dylan Wade	1	1	8		6	0	8	
Octavian Smith Jr.	1	1	6		6	0	6	
Preston Howard	1	1	3		0	0	3	
Punting	No.	Yds	Avg	Lo	ng	In20	ТВ	
Bryce McFerson	2	86	43.0	4	7	2	0	
Punt Returns	No.		Yards		TD	L	ong	
Braeden Wisloski	1		11		0		11	
Kick Returns	No.		Yards		TD	L	ong	
Roman Hemby	1		-5		0		0	
Tackles	UA-A	١	Total		Sacks		TFL	
Dante Trader Jr.	2-3		5		0.0		0.0	
Brandon Jacob	1-1		2		0.0		0.0	
Caleb Wheatland	1-1	1-1			0.0		0.0	
Daniel Wingate	2-0	2-0			0.0		0.0	
Qtr Time Scoring	Play							
2nd 00:07 11\/A #4	11 M/ Dottric	Jan 20) vd EC	10 77	05:07			

	VIRGINIA										
Rushing	No.	Gain	Loss	Net	TD	Lg	Avg				
Xavier Brown	4	26	0	26	0	12	6.5				
Kobe Pace	3	19	0	19	0	13	6.3				
Anthony Colandrea	2	19	0	19	1	10	9.5				
Noah Vaughn	1	2	0	2	0	2	2.0				
Passing	C-A-	I	Yds	TD	Long	ı	Sack				
Anthony Colandrea	8-10-	0	92	0	39		0				
Receiving	TAR	No.	Yards	YA	C 1	ΓD	Long				
Tyler Neville	4	3	57	16	j	0	39				
Kobe Pace	3	3	13	12	?	0	7				
Trell Harris	1	1	19	16	i	0	19				
Kameron Courtney	1	1	3	5		0	3				
Punting	No.	Yds	Avg	Lon	g	In20	ТВ				
Daniel Sparks	1	45	45.0	45		0	0				
Punt Returns	No.		Yards	T	D	L	ong				

Kick Returns	No.	Yards	TD	Long	
Chris Tyree	1	26	0	26	
Tackles	UA-A	Total	Sacks	TFL	
Antonio Clary	2-2	4	0.0	0.0	
James Jackson	0-4	4	0.0	0.0	
Jonas Sanker	2-1	3	0.0	0.0	
Kempton Shine	1-1	2	0.0	0.0	
				V-H	

2nd	08:27	UVA - #41	W.Bettridge 29 yd i	FG, 13-77, 05:07

 $\,$ 2nd $\,$ 00:54 $\,$ UMD - #10 T.Felton 19 yd pass from #9 B.Edwards Jr. (#91 J.Howes kick), 7-47, 01:23 $\,$

2nd 00:01 UVA - #10 A.Colandrea 10 yd rush (#41 W.Bettridge kick), 5-71, 00:49

7-10

0-3

7-3



R14

3rd Quarter

(15:00) #91 J.Howes kickoff 65 yards to the UVA00, Touchback.

Virginia drive starts at 15:00

- 1-10 UVA25 (14:59) Shotgun #10 A.Colandrea pass incomplete deep right to #8 M.Fields thrown to UMD28.
- 2-10 UVA25 (14:52) Shotgun #5 K.Pace rush right for 1 yard loss to the UVA24 (#44 C.Wheatland; #13 L.Scruggs).
- 3-11 UVA24 (14:42) Shotgun #10 A.Colandrea pass incomplete short right to #5 K.Pace thrown to UVA40.
- 4-11 UVA24 (14:32) #38 Ď.Sparks punt 44 yards to the UMD32 fair catch by #19 B.Wisloski at UMD32.

Maryland drive starts at 14:29

- 1-10 UMD32 (14:27) Shotgun #25 N.Ray rush middle for 2 yards gain to the UMD34 (#91 J.Hammond; #15 C.Bennett Jr.).
- 2-8 UMD34 (13:58) Shotgun #25 N.Ray rush middle for 5 yards gain to the UMD39 (#82 K.Butler).
- 3-3 UMD39 (13:17) Shotgun #9 B.Edwards Jr. pass complete short right to #85 P.Howard caught at UMD44, for 5 yards to the UMD44 P8 (#9 J.Jackson), 1ST DOWN.

3 plays, -1 yards, 00:31

- 1-10 UMD44 (12:46) Shotgun #9 B.Edwards Jr. pass complete short middle to #24 R.Hemby caught at UMD47, for 8 yards to the UVA48 (#20 J.Sanker).
- 2-2 UVA48 (12:23) Shotgun #9 B.Edwards Jr. pass complete short left to #1 K.Prather caught at UVA43, for 7 yards to the UVA41 (#29 P9 K.Shine; #0 A.Clary), 1ST DOWN.

 (12:11) Timeout.
- 1-10 UVA41 (12:05) Shotgun #25 N.Ray rush right for 7 yards gain to the UVA34 (#16 T.McDonald), out of bounds.
- 2-3 UVA34 (11:34) Shotgun #25 N.Ray rush middle for 8 yards gain to the UVA26 (#9 J.Jackson; #7 J.Jackson), 1ST DOWN.
- 1-10 UVA26 (11:02) Shotgun #9 B.Edwards Jr. pass complete deep left to #1 K.Prather caught at UVA00, for 26 yards to the UVA00 P11 TOUCHDOWN, clock 10:55, 1ST DOWN.
 - UVA03 #91 J.Howes kick attempt good (H: #34 B.McFerson, LS: #59 E.Gough).

Maryland 14, Virginia 13.

8 plays, 68 yards, 03:34

(10:55) #91 J.Howes kickoff 65 yards to the UVA00, Touchback.

Virginia drive starts at 10:55

- 1-10 UVA25 (10:54) Shotgun #10 A.Colandrea pass complete short middle to #8 M.Fields caught at UVA29, for 7 yards to the UVA32 (#44 C.Wheatland; #12 D.Trader Jr.).
- 2-3 UVA32 (10:35) Shotgun #20 X.Brown rush right for 14 yards gain to the UVA46 (#7 T.Akingbesote), 1ST DOWN.
- 1-10 UVA46 (10:14) Shotgun #20 X.Brown rush left for 0 yards to the UVA46 (#7 T.Akingbesote).
- (10:03) Timeout.
- 2-10 UVA46 (09:56) Shotgun #10 A.Colandrea rush left for 0 yards to the UVA46 (#7 T.Akingbesote), out of bounds.
- 3-10 UVA46 (09:21) Shotgun #10 A.Colandrea pass intercepted by #22 J.Huskey at UMD42, End Of Play.

5 plays, 21 yards, 01:44

Maryland drive starts at 09:11

- 1-10 UMD42 (09:11) Shotgun #9 B.Edwards Jr. pass complete short left to #24 R.Hemby caught at UMD47, for 5 yards to the UMD47, End Of Play.
- 2-5 UMD47 (08:41) Shotgun #24 R.Hemby rush middle for 4 yards gain to the UVA49 (#15 C.Bennett Jr.).
- 3-1 UVA49 (08:09) Shotgun #24 R.Hemby rush middle for 1 yard loss to the UVA50 (#15 C.Bennett Jr.).
- 4-2 UVA50 (07:31) #34 B.McFerson punt 36 yards to the UVA14 fair catch by #4 C.Tyree at UVA14.

 3 plays, 8 yards, 01:46

Virginia drive starts at 07:25

- 1-10 UVA14 (07:23) Shotgun #28 N.Vaughn rush middle for 2 yards gain to the UVA16 (#40 T.Johnson).
- 2-8 UVA16 (06:52) Shotgun #10 A.Colandrea pass complete short left to #8 M.Fields caught at UVA19, for 4 yards to the UVA20 (#22 J.Huskey; #13 L.Scruggs).
- 3-4 UVA20 (06:17) Shotgun #10 A.Colandrea pass incomplete deep left to #8 M.Fields thrown to UVA48.
- 4-4 UVA20 (06:12) #38 D.Sparks punt 48 yards to the UMD32 #19 B.Wisloski return 4 yards to the UMD36 (#81 P.Bunch). 3 plays, 6 yards, 01:22

Maryland drive starts at 06:03

- 1-10 UMD36 (06:01) Shotgun #9 B.Edwards Jr. pass complete short right to #10 T.Felton caught at UMD40, for 37 yards to the UVA27 P12 (#0 A.Clary; #20 J.Sanker), 1ST DOWN.
- 1-10 UVA27 (05:25) Shotgun #9 B.Edwards Jr. pass incomplete deep right to #10 T.Felton thrown to UVA06 broken up by #9 J.Jackson.
- 2-10 UVA27 (05:21) Shotgun #25 N.Ray rush middle for 2 yards gain to the UVA25 (#15 C.Bennett Jr.)
- 3-8 UVA25 (04:42) Shotgun #9 B.Edwards Jr. pass complete short middle to #10 T.Felton caught at UVA10, for 15 yards to the UVA10 P13 (#0 A.Clary; #20 J.Sanker), 1ST DOWN.
- 1-G UVA10 (04:10) Shotgun #24 R.Hemby rush right for 1 yard gain to the UVA09 (#9 J.Jackson).
- 2-G UVA09 (03:40) Shotgun #9 B.Edwards Jr. pass incomplete short middle to #10 T.Felton thrown to UVA00 broken up by #16 T.McDonald.
- 3-G UVA09 (03:34) Shotgun #9 B.Edwards Jr. sacked for loss of 10 yards to the UVA19 (#90 J.Carter)
- 4-G UVA19 (02:53) #91 J.Howes field goal attempt from 37 yards GOOD (H: #34 B.McFerson, LS: #59 E.Gough), clock 02:49.

Maryland 17, Virginia 13.

8 plays, 45 yards, 03:14

(02:49) #91 J.Howes kickoff 62 yards to the UVA03 #4 C.Tyree return 20 yards to the UVA23 (#31 M.Harris).

Virginia drive starts at 02:43

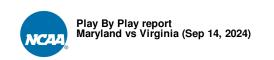
- 1-10 UVA23 (02:43) Shotgun #10 A.Colandrea sacked for loss of 7 yards to the UVA16 (#5 Q.Fuller).
- 2-17 UVA16 (02:06) Shotgun #10 A.Colandrea pass complete short right to #4 C.Tyree caught at UVA18, for 4 yards to the UVA20 (#31 M.Harris), out of bounds.
- 3-13 UVA20 (01:33) Shotgun #10 A.Colandrea pass incomplete deep right to #8 M.Fields thrown to UVA40.
- 4-13 UVA20 (01:28) #38 D.Sparks punt 38 yards to the UMD42, TURNOVER ON DOWNS.

Maryland drive starts at 01:18

- 1-10 UMD42 (01:18) Shotgun #23 C.McDonald rush middle for 2 yards gain to the UMD44 (#55 A.Britton).
- 2-8 UMD44 (00:46) Shotgun #23 C.McDonald rush middle for 6 yards gain to the UMD50 (#9 J.Jackson).
- 3-2 UMD50 (00:12) Shotgun #9 B.Edwards Jr. pass incomplete short right to #1 K.Prather thrown to UVA38 broken up by #0 A.Clary.



3 plays, -3 yards, 01:25



4-2 UMD50 (00:07) Shotgun #24 R.Hemby rush middle for 3 yards gain to the UVA47 (#18 M.Diatta; #16 T.McDonald), 1ST DOWN.

		Time		1st D	owns		Conve	ersions			
Summary	Score	Poss	R	Р	X	Т	3rd	4td	Rushing	Passing	Penalties
Maryland	10	09:52	2	5	0	7	2-5	1-1	12-29	7-10-0-103	0-0
Virginia	0	05:08	1	0	0	1	0-4	0-0	6-8	3-8-1-15	0-0



TD

0

0 0

0

Long

Lg

14 2

0

0

TD

0

0

0

In20

0

Avg 7.0

2.0

-1.0

-3.5

Sack

Long

7

4

0

TB

0

Long



THIRD QUARTER	UMD	UVA
Score	10	0
FIRST DOWNS	7	1
RUSHES-YARDS (NET)	12-29	6-8
PASSING YDS (NET)	103	15
Passes Cmp-Att-Int	7-10-0	3-8-1
TOTAL OFFENSE PLAYS-YARDS	22-132	14-23
Fumble Returns-Yards	0-0	0-0
Punt Returns-Yards	1-4	0-0
Kickoff Returns-Yards	0-0	1-20
Interception Returns-Yards	1-0	0-0
Punts (Number-Avg)	1-36.0	3-43.3
Fumbles-Lost	0-0	0-0
Penalties-Yards	0-0	0-0
Possession Time	09:52	05:08
Third-Down Conversions	2 of 5	0 of 4
Fourth-Down Conversions	1 of 1	0 of 0
Red-Zone Scores-Chances	2-2	0-0

ieu-Zurie Scures-Oria	11003	1000										
	ı	MARY	LAND									
Rushing	No.	Gain	Loss	Net	TD	Lg	Avg					
Nolan Ray	5	24	0	24	0	8	4.8					
Colby McDonald	2	8	0	8	0	6	4.0					
Roman Hemby	4	8	1	7	0	4	1.8					
Billy Edwards Jr.	1	0	10	-10	0	0	-10.0					
Passing	C-A	\-l	Yds	TD	Loi	ng	Sack					
Billy Edwards Jr.	7-10)-0	103	1	37	7	1					
Receiving	TAR	No.	Yard	ls Y	'AC	TD	Long					
Tai Felton	4	2	52		33	0	37					
Kaden Prather	3	2	33		2	1	26					
Roman Hemby	2	2	13		5	0	8					
Preston Howard	1	1	5		0	0	5					
Punting	No.	Yds	Avg	Lo	ng	In20	ТВ					
Bryce McFerson	1	36	36.0) 3	36	1	0					
Punt Returns	No.	1	Yards		TD	l	ong_					
Braeden Wisloski	1		4		0		4					
Kick Returns	No.		Yards		TD	l	ong.					
Tackles	UA	-A	Total		Sack	s	TFL					
Tommy Akingbesote	3-	0	3		0.0		0.0					

0.5

0.5

0.0

2

2

2

0.0

0.0

0.0

0-2

0-2

2-0

Caleb Wheatland

Lavain Scruggs

Michael Harris

Qtr Time Scoring Play

Kick Returns	No.	Yards	TD	Long
Chris Tyree	1	20	0	20
Tackles	UA-A	Total	Sacks	TFL
Chico Bennett Jr.	3-1	4	0.0	1.0
Jermarian Jackson	3-1	4	0.0	0.0
Antonio Clary	0-3	3	0.0	0.0
Jonas Sanker	1-2	3	0.0	0.0
				V-H
1.:-1.\ 0.00.00.04				7.0

10:55 UMD - #1 K.Prather 26 yd pass from #9 B.Edwards Jr. (#91 J.Howes kick), 8-68, 03:34 7-0 3rd 02:49 UMD - #91 J.Howes 37 yd FG, 8-45, 03:14 10-0



Date: Sep 14, 2024 Site: Charlottesville, Virginia

R20

Maryland y	vš Virginia (Sep 14, 2024) Site: Charlottesville, V Stadium: Scott Si	taďium
	Attendance:	41352
	4th Quarter	
	s) Shotgun #9 B.Edwards Jr. pass complete short left to #10 T.Felton caught at UVA48, for 5 yards to the UVA42 .Sanker).	
	') Shotgun #25 N.Ray rush middle for 9 yards gain to the UVA33 (#7 J.Jackson), 1ST DOWN.	R15
1-10 UVA20 (13:21	Shotgun #9 B.Edwards Jr. rush middle for 13 yards gain to the UVA20 (#0 A.Clary; #7 J.Jackson), 1ST DOWN. Shotgun #9 B.Edwards Jr. pass incomplete deep right to #5 O.Smith Jr. thrown to UVA00 broken up by #3	R16
2-10 UVA20 (13:13	mas, Jr Shotgun #9 B.Edwards Jr. pass complete short right to #11 R.Manning caught at UVA15, for 5 yards to the UVA15 Clary).	
) Shotgun #9 B.Edwards Jr. pass incomplete short right to #10 T.Felton thrown to UVA07 QB hurried by #30	
) #91 J.Howes field goal attempt from 33 yards GOOD (H: #34 B.McFerson, LS: #59 E.Gough), clock 12:31. Maryland 20, Virginia 13.	
	11 plays, 43 yards, 03:47	
(12:31	Timeout.	
) #91 J.Howes kickoff 65 yards to the UVA00, Touchback.	
1-10 UVA25 (12:29) Shotgun #10 A.Colandrea pass complete short middle to #8 M.Fields caught at UVA40, for 15 yards to the UVA40, f Play, 1ST DOWN.	P15
	') Shotgun #5 K.Pace rush right for 2 yards gain to the UVA42 (#42 D.Samuels; #7 T.Akingbesote).	
	ý Shotgun #10 A.Colandrea pass incomplete deep left to #11 T.Harris thrown to UMD24 QB hurried by #4 polite II.	
3-8 UVA42 (11:29 fumble	Shotgun #10 A.Colandrea pass complete short right to #8 M.Fields caught at UVA42, for 10 yards to the UMD48 by #8 M.Fields at UVA45 forced by #13 L.Scruggs recovered by UMD #5 Q.Fuller at UMD48, End Of Play. 4 plays, 27 yards, 01:12	
Maryland drive start		
Ènd O	') Shotgun #9 B.Edwards Jr. pass complete deep left to #0 D.Wade caught at UVA16, for 36 yards to the UVA16, f Play, 1ST DOWN.	P17
2-8 UVA14 (10:01	i) Shotgun #24 R.Hemby rush middle for 2 yards gain to the UVA14 (#82 K.Butler).) Shotgun #9 B.Edwards Jr. pass complete short right to #5 O.Smith Jr. caught at UVA15, for 6 yards to the UVA08	
3-2 UVA08 (09:30	Clary), out of bounds. 1) Shotgun #9 B.Edwards Jr. rush middle for 1 yard gain to the UVA07 (#90 J.Carter; #91 J.Hammond). 1) Shotgun #9 B.Edwards Jr. rush middle for 2 yard gain to the UVA07 (#90 J.Carter; #91 J.Hammond).	D40
ÌOW		R18
	i) Timeout.) Shotgun #9 B.Edwards Jr. rush middle for 2 yards gain to the UVA03 (#16 T.McDonald).	
2-G UVA03 (07:54	Shotgun #9 B.Edwards Jr. rush middle for 2 yards gain to the UVA01 (#82 K.Butler; #7 J.Jackson).	
	Shotgun #9 B.Edwards Jr. rush middle for 1 yard gain to the UVA00 TOUCHDOWN, clock 07:10.	
UVA03 #91 J.	Howes kick attempt good (H: #34 B.McFerson, LS: #59 E.Gough). Maryland 27, Virginia 13.	
	8 plays, 52 yards, 04:09	
(07:10)) #91 J.Howes kickoff 65 vards to the UVA00. Touchback.	
Virginia drive starts 1-10 UVA25 (07:09	at 07:10 1) Shotgun #10 A.Colandrea pass incomplete short left to #16 T.Neville thrown to UVA30.	
2-10 UVA25 (07:05 (#12 E) Shotgun #10 A.Colandrea pass complete short middle to #4 C.Tyree caught at UVA34, for 10 yards to the UVA35 D.Trader Jr.), 1ST DOWN, PENALTY UMD Roughing The Passer (#31 M.Harris) 15 yards from UVA35 to UVA50,	PX17
	OWN. Shotgun #10 A.Colandrea pass complete short right to #11 T.Harris caught at UVA50, for 5 yards to the UMD45 Jacob), out of bounds.	
2-5 UMD45 (06:15 (#6 B.	bacob), our of bounds. b) Shotgun #10 A.Colandrea pass complete short middle to #11 T.Harris caught at UMD42, for 3 yards to the UMD42 Jacob). c) Timeout.	
3-2 UMD42 (05:59 1-10 UMD37 (05:40	o) Shotgun #34 J.Griese rush middle for 5 yards gain to the UMD37 (#8 J.Phillips; #5 Q.Fuller), 1ST DOWN. Shotgun #10 A.Colandrea pass incomplete deep middle to #16 T.Neville thrown to UMD12 broken up by #12 der Jr	R18
2-10 UMD37 (05:29	Shotgun #10 A.Colandrea pass incomplete short middle to #83 D.Twitty thrown to UMD33. Shotgun #10 A.Colandrea pass incomplete short left to #8 M.Fields thrown to UMD20 QB hurried by #19 D.Brown	
	3 J.Phillips. 2) Shotgun #10 A.Colandrea rush left for 9 yards gain to the UMD28 (#7 T.Akingbesote), TURNOVER ON DOWNS. 9 plays 47 yards 02:01	

Maryland drive starts at 05:09

- 1-10 UMD28 (05:08) Shotgun #9 B.Edwards Jr. pass complete short left to #85 P.Howard caught at UMD26, for 1 yard to the UMD29 (#16 T.McDonald).
- 2-9 UMD29 (04:29) Shotgun #9 B.Edwards Jr. pass complete short right to #5 O.Smith Jr. caught at UMD26, for 6 yards to the UMD35 (#0 A.Clary).
- (04:21) Timeout by UVA.
- 3-3 UMD35 (04:21) Shotgun #9 B.Edwards Jr. pass complete short left to #10 T.Felton caught at UMD34, for 6 yards to the UMD41 P19 (#16 T.McDonald; #0 A.Clary), 1ST DOWN. (04:12) Timeout by UVA.

9 plays, 47 yards, 02:01

- 1-10 UMD41 Shotgun #25 N.Ray rush middle for 1 yard gain to the UMD42 (#3 C.Thomas, Jr.).
- UMD42 (03:26) Shotgun #25 N.Ray rush left for 10 yards gain to the UVA48 (#16 T.McDonald), out of bounds, 1ST DOWN. 2-9
- 1-10 UVA48 (02:41) Shotgun #25 N.Ray rush middle for 3 yards gain to the UVA45 (#15 C.Bennett Jr.). (02:35) Timeout by UVA.
- UVA45 (02:33) Shotgun #9 B.Edwards Jr. rush left for 4 yards gain to the UVA41 (#7 J.Jackson). (02:00) Timeout.





R21

3-3 UVA41 (02:00) Shotgun #25 N.Ray rush middle for 6 yards gain to the UVA35 (#7 J.Jackson), 1ST DOWN.
1-10 UVA35 Kneel down by #9 B.Edwards Jr. at UVA37 for loss of 2 yards.
2-12 UVA37 Kneel down by #9 B.Edwards Jr. at UVA38 for loss of 1 yard.

10 plays, 34 yards, 05:09

		Time		1st D	owns		Conve	ersions			
Summary	Score	Poss	R	Р	X	Т	3rd	4td	Rushing	Passing	Penalties
Maryland	10	11:47	5	2	0	7	3-5	1-1	15-53	7-9-0-65	1-15
Virginia	0	03:13	1	2	1	4	1-3	0-1	3-16	5-10-0-43	0-0





FOURTH QUARTER								UMD	UVA				
Score								10	0				
FIRST DOWNS								7	4				
RUSHES-YARDS (NE	ET)							15-53	3-16				
PASSING YDS (NET))							65	43				
Passes Cmp-Att-Int								7-9-0	5-10-0				
TOTAL OFFENSE PL	LAYS-YA	RDS						24-118	13-59				
Fumble Returns-Yards	s							0-0	0-0				
Punt Returns-Yards								0-0	0-0				
Kickoff Returns-Yards	3							0-0	0-0				
Interception Returns-Y	Yards							0-0	0-0				
Punts (Number-Avg)								0-0.0	0-0.0				
Fumbles-Lost								0-0	1-1				
Penalties-Yards								1-15	0-0				
Possession Time								11:47	03:13				
Third-Down Conversion	ons							3 of 5	1 of 3				
Fourth-Down Convers	ions							1 of 1	0 of 1				
Red-Zone Scores-Cha	ances							1-1	0-0				
	N	IARY	LAND					VIRGINIA					
Rushing	No.	Gain	Loss	Net	TD	Lg	Avg	Rushing No. Gain Loss	Net TD	Lg	Avg		
Nolan Ray	5	29	0	29	0	10	5.8	Anthony Colandrea 1 9 0	9 0	9	9.0		
Billy Edwards Jr.	7	25	0	25	1	13	3.6	Jack Griese 1 5 0	5 0	5	5.0		
Roman Hemby	1	2	0	2	0	2	2.0	Kobe Pace 1 2 0	2 0	2	2.0		
TEAM	2	0	3	-3	0	0	-1.5						
Passing	C-A-I	Y	/ds	TD	Long		Sack	Passing C-A-I Yds 1	ΓD Long		Sack		
Billy Edwards Jr.	7-9-0		65	0	36		0	Anthony Colandrea 5-10-0 43	0 15		0		

nusining	NO.	Gaiii	LUSS	Met	ייי	Ly	Avy		nusining	NO.	Gaiii	LUSS	IACI	ייי	Ly	Avy
Nolan Ray	5	29	0	29	0	10	5.8		Anthony Colandrea	1	9	0	9	0	9	9.0
Billy Edwards Jr.	7	25	0	25	1	13	3.6		Jack Griese	1	5	0	5	0	5	5.0
Roman Hemby	1	2	0	2	0	2	2.0		Kobe Pace	1	2	0	2	0	2	2.0
TEAM	2	0	3	-3	0	0	-1.5									
Passing	C-A-	I Y	ds	ΓD	Long	g	Sack		Passing	C-A	-l	Yds	TD	Lon	g	Sack
Billy Edwards Jr.	7-9-0) (35	0	36		0		Anthony Colandrea	5-10-	-0	43	0	15		0
Receiving	TAR	No.	Yards	Y	AC	TD	Long		Receiving	TAR	No.	Yards	Y	AC	TD	Long
Octavian Smith Jr.	3	2	12	1	6	0	6		Malachi Fields	3	2	25	1	0	0	15
Tai Felton	3	2	11	1	3	0	6		Trell Harris	3	2	8	5	5	0	5
Dylan Wade	1	1	36	()	0	36		Chris Tyree	1	1	10	1	l	0	10
Ryan Manning	1	1	5	()	0	5		Tyler Neville	2	0	0	()	0	0
Punting	No.	Yds	Avg	Lor	ng	In20	ТВ		Punting	No.	Yds	Avg	Lor	ng	In20	ТВ
Punt Returns	No.		Yards		TD	L	ong		Punt Returns	No.		Yards		TD	L	.ong
Kick Returns	No.		Yards		TD	L	ong_		Kick Returns	No.		Yards		TD	L	.ong
Tackles	UA-	A	Total	;	Sacks		TFL		Tackles	UA-	Α	Total	;	Sacks		TFL
Brandon Jacob	2-0)	2		0.0		0.0		Antonio Clary	3-2	2	5		0.0		0.0
Tommy Akingbesote	1-1		2		0.0		0.0		James Jackson	3-2	2	5		0.0		0.0
Dante Trader Jr.	1-0)	1		0.0		0.0		Trey McDonald	3-1		4		0.0		0.0
DJ Samuels	0-1		1		0.0		0.0		Jahmeer Carter	0-2	2	2		0.0		0.0
Qtr Time Scoring P	lay															V-H
4th 12:31 UMD - #91	J.Howe	s 33 yd	FG, 11-	43, 03:4	47											3-0
4th 07:10 UMD - #9	B.Edwar	ds Jr. 1	yd rush	(#91 J.	Howes	s kick), 8-52, 04	:09								10-0



SCORE BY QUARTERS

Team	1st	2nd	3rd	4th	Total
Virginia	14	13	10	6	43
Coastal Carolina	3	7	7	7	24

SCORING SUMMARY

Qtr	Time	Scoring Play	V-H
1st	13:36	UVA - #8 M.Fields 7 yd pass from #10 A.Colandrea (#41 W.Bettridge kick), 3-13, 01:20	7-0
1st	10:11	CCU - #25 K.Hensley 30 yd FG, 9-52, 03:25	7-3
1st	04:47	UVA - #19 G.Brosterhous 5 yd rush (#41 W.Bettridge kick), 3-35, 01:22	14-3
2nd	11:14	UVA - #41 W.Bettridge 22 yd FG, 14-64, 07:45	17-3
2nd	07:26	CCU - #8 J.Tucker 29 yd pass from #15 E.Vasko (#25 K.Hensley kick), 8-90, 03:34	17-10
2nd	02:59	UVA - #19 G.Brosterhous 1 yd rush (#41 W.Bettridge kick), 10-75, 04:27	24-10
2nd	00:00	UVA - #41 W.Bettridge 47 yd FG, 10-28, 01:46	27-10
3rd	12:27	UVA - #41 W.Bettridge 45 yd FG, 6-47, 02:33	30-10
3rd	06:26	UVA - #5 K.Pace 1 yd rush (#41 W.Bettridge kick), 5-92, 02:50	37-10
3rd	04:21	CCU - #15 E.Vasko 3 yd rush (#25 K.Hensley kick), 4-75, 02:05	37-17
4th	12:12	UVA - #8 M.Fields 37 yd pass from #10 A.Colandrea (#16 T.Neville pass from #10 A.Colandrea failed), 6-65, 02:36	43-17
4th	09:06	CCU - #4 B.Graves 15 yd pass from #10 N.Kim (#25 K.Hensley kick), 8-75, 03:06	43-24

TIME DETAILS

Kickoff time: 02:03 PM End of Game: 05:20 PM Total elapsed: 03:17

OFFICIALS

Referee: Nate Black Umpire: Tom Laverty Linesman: Anthony Maynor Line judge: Jim Slayton Back judge: Pat Ryan Field judge: Jake Dishaw Side judge: Jamal Shears Center judge: Larry Hayes Replay Official: Paul Verna

WEATHER

Weather: Sunny



FULL GAME

VIRGINIA

RUSHING		No.	Gai	n	Loss	Ne	et	TD	L	g	Avg
Xavier Brown		9	17	1	0	17	′ 1	0	7	5	19.0
Kobe Pace		15	58	3	1	5	7	1	1	3	3.8
Anthony Colandrea		9	59)	13	4	6	0	2	5	5.1
Jack Griese		9	38	;	0	3	8	0	1	2	4.2
Noah Vaughn		9	32	:	0	3	2	0	1	3	3.6
Tony Muskett		2	23	;	0	2	3	0	1	4	11.5
Donte Hawthorne		1	12	:	0	13	2	0	1	2	12.0
Grady Brosterhous		3	7		0	7	7	2	5	5	2.3
TEAM		1	0		2	-2	2	0	()	-2.0
	Totals:	58	400	0	16	38	34	3	7	5	6.6
PASSING		C	-A-I		Yds	Т	D	Lo	ng	;	Sack
Anthony Colandrea		13	3-20-0	0	131	2	2	3	37		2
Tony Muskett		2	2-2-0		10	()		6		0
TEAM		0	-1-0		0	()		0		0
	Totals:	: 15	-23-0	0	141	2	2	•	37		2
RECEIVING		TA	R N	Ю.	Yard	s	YA	AC.	TD	-	Long
Malachi Fields		6		4	65		5	5	2		37
Chris Tyree		4		3	4		Ś	9	0		2
Tyler Neville		3		2	31		3	0	0		19
Kobe Pace		1		1	13		1	7	0		13
Kameron Courtney		1		1	7		4	1	0		7
Jaden Gibson		2		1	6		4	1	0		6
Noah Vaughn		2		1	6		5	5	0		6
Dakota Twitty		1		1	5		()	0		5
Xavier Brown		1		1	4		1	1	0		4
	Totals	21	ı [·	15	141		8	5	2		37

PUNTING			No.	Yds	Avg	Lo	ng	In20	ТВ	
Daniel Sparks			3	140	46.7	6	0	1	1	
	Tot	als:	3	140	46.7	6	0	1	1	
RETURNS		Pun	t	ŀ	Cickof	f		Intercept		
	No	Yds	Lg	No	Yds	Lg	No	Yd	s Lg	
Chris Tyree	0	0	0	1	16	16	0	0	0	
Antonio Clary	0	0	0	0	0	0	1	0	0	
Totals:	0	0	0	1	16	16	1	0	0	
FIELD GOALS			Qtr	Т	ime	Di	st	Re	sult	
Will Bettridge			2nd	1	1:14	2	2	GC	DOD	
Will Bettridge			2nd	0	0:00	4	7	GC	OOD	
Will Bettridge			3rd	12	2:27	45		GC	DOD	
KICKOFFS			No.	Ya	rds	Avg		ТВ	ОВ	
Daniel Sparks			8	44	45	55.6	3	5	1	
ALL-PURPOSE		,	Rush	Rc	v KF	P	R	IR	Total	
Xavier Brown			171	4	0	C)	0	175	
Kobe Pace			57	13	0	C)	0	70	
Malachi Fields			0	65	0	C)	0	65	
Anthony Colandrea			46	0	0	C)	0	46	
FLIMBLES										

FUMBLES Virginia - None

Coastal Carolina - Tray Taylor 1-1

COASTAL CAROLINA

RUSHING		No.	Gain	Loss	Net	TD	Lg	Avg
Ethan Vasko		8	29	5	24	1	13	3.0
Tray Taylor		1	22	0	22	0	22	22.0
Christian Washington		8	20	2	18	0	8	2.2
Simeon Price		4	11	0	11	0	5	2.8
Darren Lloyd		2	7	0	7	0	7	3.5
Bryson Graves		1	0	0	0	0	0	0.0
Т	otals:	24	89	7	82	1	22	3.4

PASSING	C-A-I	Yds	TD	Long	Sack
Ethan Vasko	10-21-1	222	1	65	1
Noah Kim	6-12-0	80	1	41	0
Totals:	16-33-1	302	2	65	1

DECENTING			TAD	Na	Vauda			TD	
RECEIVING			TAR	NO.	Yards	Y /	/C	TD	Long
Bryson Graves			6	4	40	2	8	1	20
Tray Taylor			5	3	70	8	6	0	58
Jameson Tucker			4	3	63	(3	1	31
Cameron Wright			5	2	15	(3	0	9
Kendall Karr			2	1	65	4	5	0	65
Senika McKie			2	1	41	1	6	0	41
Malick Meiga			2	1	12	4	1	0	12
Christian Washington			1	1	-4	()	0	0
Cane Berrong			1	0	0	()	0	0
Darren Lloyd			1	0	0	()	0	0
Kade Hensley			1	0	0	()	0	0
	Tot	als:	30	16	302	18	38	2	65
PUNTING			No.	Yds	Avg	Lo	ng	In20	ТВ
Emile Sebafundi			3	121	40.3	4	4	0	0
	Tot	als:	3	121	40.3	4	4	0	0
RETURNS	Pun		t	ı	Kickoff		İ	Inter	cept
	No	Yds	s Lg	No	Yds	Lg	No	Yd	ls Lg
Tray Taylor	0	0	0	2	23	20	0	0	0
Totals:	0	0	0	2	23	20	0	0	0

FIELD GOALS	Qtr	Time	Dist	Result
Kade Hensley	1st	10:11	30	GOOD

KICKOFFS	No.	Yard	s .	Avg	ТВ	ОВ
Liam Gray	5	323		64.6	4	0
ALL-PURPOSE	Rush	Rcv	KR	PR	IR	Total
Tray Taylor	22	70	23	0	0	115
Kendall Karr	0	65	0	0	0	65
Jameson Tucker	0	63	0	0	0	63
Senika McKie	0	41	0	0	0	41



FULL GAME	UVA	CCU
FIRST DOWNS	26	14
Rushing	16	3
Passing	8	9
Penalty	2	2
NET YARDS RUSHING	384	82
Rushing Attempts	58	24
Average Per Rush	6.6	3.4
Rushing Touchdowns	3	1
Yards Gained Rushing	400	89
Yards Lost Rushing	16	7
NET YARDS PASSING	141	302
Completions-Attempts-Int	15-23-0	16-33-1
Average Per Attempt	6.1	9.2
Average Per Completion	9.4	18.9
Passing Touchdowns	2	2
TOTAL OFFENSE YARDS	525	384
Total offense plays	81	57
Average Gain Per Play	6.5	6.7
Fumbles: Number-Lost	0-0	1-1
Penalties: Number-Yards	7-75	7-52
PUNTS-YARDS	3-140	3-121
Average Yards Per Punt	46.7	40.3
Net Yards Per Punt	40	40.3
Inside 20	1	0
50+ Yards	2	0
Touchbacks	1	0
Fair catch	0	3
KICKOFF-YARDS	8-445	5-323
Average Yards Per Kickoff	55.6	64.6
Net Yards Per Kickoff	34	41.4
Touchbacks	5	4
Fair Catch Yards	0	0
Punt returns: Number-Yards-TD	0-0-0	0-0-0
Average Per Return	0.0	0.0
Kickoff returns: Number-Yds-TD	1-16-0	2-23-0
Average Per Return	16.0	11.5
Interceptions: Number-Yds-TD	1-0-0	0-0-0
Fumble Returns: Number-Yds-TD	0-0-0	0-0-0
Miscellaneous Yards	0	0
Possession Time	37:05	22:55
1st Quarter	08:29	06:31
2nd Quarter	09:59	05:01
3rd Quarter	07:56	07:04
4th Quarter	10:41	04:19
Third-Down Conversions	9-18	4-13
Fourth-Down Conversions	2-3	1-4
Red-Zone Scores-Chances	5-6	3-4
Touchdowns	4	2
Field goals	1	1
Sacks By: Number-Yards	1-1	2-13
PAT Kicks	4-4	3-3
2Pts Conversions	4-4 0-1	3-3 0-0
Field Goals	3-3	1-1
FUILLS OIL LUTTIOVET	14	U
Points off Turnover	14	0



FULL GAME **VIRGINIA**

#	Name		Solo	Ast	Total	Sacks-Yds	TFL-Yds	FF	FR-Yds	Int-Yds	BrUp	Blks	QBH
0	Antonio Clary		1	7	8	0.0-0	0.0-0	0	0-0	1-0	1	0	0
5	Kam Robinson		3	4	7	0.0-0	0.0-0	0	0-0	0-0	0	0	0
7	James Jackson		3	4	7	0.0-0	0.0-0	0	0-0	0-0	0	0	1
90	Jahmeer Carter		1	4	5	0.0-0	0.0-0	0	0-0	0-0	1	0	0
15	Chico Bennett Jr.		2	2	4	0.0-0	1.0-4	0	0-0	0-0	0	0	0
82	Kameron Butler		2	2	4	1.0-1	1.0-1	0	0-0	0-0	0	0	1
20	Jonas Sanker		2	1	3	0.0-0	1.0-4	0	0-0	0-0	1	0	0
29	Kempton Shine		2	1	3	0.0-0	1.0-2	0	0-0	0-0	0	0	0
9	Jermarian Jackson		2	0	2	0.0-0	0.0-0	0	0-0	0-0	0	0	0
3	Corey Thomas, Jr.		0	2	2	0.0-0	0.0-0	0	0-0	0-0	0	0	0
16	Trey McDonald		0	2	2	0.0-0	0.0-0	0	0-0	0-0	0	0	0
32	Landon Danley		1	0	1	0.0-0	0.0-0	1	0-0	0-0	0	0	0
4	Kendren Smith		1	0	1	0.0-0	0.0-0	0	0-0	0-0	0	0	0
25	Terrell Jones		1	0	1	0.0-0	0.0-0	0	0-0	0-0	0	0	1
91	Jason Hammond		0	1	1	0.0-0	0.0-0	0	0-0	0-0	0	0	0
10	Ben Smiley III		0	1	1	0.0-0	0.0-0	0	0-0	0-0	0	0	1
55	Anthony Britton		0	1	1	0.0-0	0.0-0	0	0-0	0-0	0	0	0
82	Eli Wood		0	0	0	0.0-0	0.0-0	0	1-0	0-0	0	0	0
	Т	otals	21	32	53	1.0-1	4.0-11	1	1-0	1-0	3	0	4

COASTAL CAROLINA

# Name	Solo	Ast	Total	Sacks-Yds	TFL-Yds	FF	FR-Yds	Int-Yds	BrUp	Blks	QBH
1 Shane Bruce	1	10	11	0.0-0	0.5-0	0	0-0	0-0	1	0	0
91 Emmanuel Johnson	3	4	7	0.0-0	0.0-0	0	0-0	0-0	0	0	0
34 Wyatt Gedeon	3	4	7	0.0-0	0.0-0	0	0-0	0-0	0	0	0
7 AJ Williams	4	2	6	0.0-0	0.0-0	0	0-0	0-0	1	0	0
35 Barry Brown	0	6	6	0.0-0	0.0-0	0	0-0	0-0	0	0	0
42 Braylon Ryan	1	4	5	0.0-0	0.0-0	0	0-0	0-0	0	0	0
2 Courtney Eubanks	3	1	4	0.0-0	0.0-0	0	0-0	0-0	0	0	0
13 Deamontae Diggs	1	3	4	0.0-0	0.5-1	0	0-0	0-0	0	0	0
93 Gavin Ransaw	1	3	4	0.0-0	0.0-0	0	0-0	0-0	0	0	0
4 Tobias Fletcher	2	1	3	0.0-0	0.0-0	0	0-0	0-0	0	0	0
11 Matthew McDoom	2	1	3	0.0-0	0.0-0	0	0-0	0-0	1	0	0
36 Joah Cash	2	1	3	1.0-7	1.0-7	0	0-0	0-0	0	0	0
12 Avyonne Jones	1	2	3	0.0-0	0.0-0	0	0-0	0-0	0	0	0
49 Farradj Titikpina	0	3	3	0.0-0	0.0-0	0	0-0	0-0	0	0	0
10 Cristian Conyer	1	1	2	0.0-0	0.0-0	0	0-0	0-0	0	0	0
47 Clinton Anokwuru	1	1	2	0.0-0	0.0-0	0	0-0	0-0	0	0	0
50 Clev Lubin	1	1	2	1.0-6	1.0-6	0	0-0	0-0	1	0	1
5 Abraham Temoney	1	1	2	0.0-0	0.0-0	0	0-0	0-0	0	0	0
6 Xamarion Gordon	1	1	2	0.0-0	0.0-0	0	0-0	0-0	0	0	0
14 Myles Woods	1	1	2	0.0-0	0.0-0	0	0-0	0-0	0	0	0
55 Tray Brown	1	1	2	0.0-0	0.0-0	0	0-0	0-0	0	0	0
0 Juan Powell	0	2	2	0.0-0	0.0-0	0	0-0	0-0	0	0	0
99 Sawyer Goram-Welch	1	0	1	0.0-0	0.0-0	0	0-0	0-0	0	0	0
6 Kyre Duplessis	1	0	1	0.0-0	0.0-0	0	0-0	0-0	0	0	0
95 Naejaun Barber	0	1	1	0.0-0	0.0-0	0	0-0	0-0	0	0	0
98 Travis Nesbitt	0	1	1	0.0-0	0.0-0	0	0-0	0-0	0	0	0
52 Ibrahim Diawara	0	1	1	0.0-0	0.0-0	0	0-0	0-0	0	0	0
15 Zach Cody	0	1	1	0.0-0	0.0-0	0	0-0	0-0	0	0	0
Total	ls 33	58	91	2.0-13	3.0-14	0	0-0	0-0	4	0	1



VIRGINIA

COASTAL CAROLINA

Pos	##	OFFENSE	Pos	##	OFFENSE	
QB	10	Colandrea, Anthony	QB	15	Vasko, Ethan	
TE	16	Neville, Tyler	WR	17	Wright, Cameron	
WR	2	Greene Jr., Andre	WR	2	Taylor, Tray	
WR	4	Tyree, Chris	RB	20	Washington, Christian	
RB	5	Pace, Kobe	OL	51	Edwards, Heston	
OL	54	Steen, Blake	OL	58	Johnson, Thomas	
OL	55	Stevens, Brian	OL	62	Del Grande, Nick	
OL	68	Witmer, Jack	OL	64	Lindsay, Zovon	
OL	71	Nnanna, Ugonna	OL	67	Manson, Donavan	
OL	77	Josey, Noah	WR	8	Tucker, Jameson	
WR	8	Fields, Malachi	TE	85	Karr, Kendall	
Pos	##	DEFENSE	Pos	##	DEFENSE	
Pos S	## 0	DEFENSE Clary, Antonio	Pos S	## 0	DEFENSE Powell, Juan	
S	0	Clary, Antonio	S	0	Powell, Juan	
S DE	0 15	Clary, Antonio Bennett Jr., Chico	S LB	0 1	Powell, Juan Bruce, Shane	
S DE S	0 15 20	Clary, Antonio Bennett Jr., Chico Sanker, Jonas	S LB CB	0 1 11	Powell, Juan Bruce, Shane McDoom, Matthew	
S DE S CB	0 15 20 29	Clary, Antonio Bennett Jr., Chico Sanker, Jonas Shine, Kempton	S LB CB DL	0 1 11 13	Powell, Juan Bruce, Shane McDoom, Matthew Diggs, Deamontae	
S DE S CB S	0 15 20 29 3	Clary, Antonio Bennett Jr., Chico Sanker, Jonas Shine, Kempton Thomas, Jr., Corey	S LB CB DL CB	0 1 11 13 2	Powell, Juan Bruce, Shane McDoom, Matthew Diggs, Deamontae Eubanks, Courtney	
S DE S CB S LB	0 15 20 29 3 5	Clary, Antonio Bennett Jr., Chico Sanker, Jonas Shine, Kempton Thomas, Jr., Corey Robinson, Kam	S LB CB DL CB	0 1 11 13 2 34	Powell, Juan Bruce, Shane McDoom, Matthew Diggs, Deamontae Eubanks, Courtney Gedeon, Wyatt	
S DE S CB S LB	0 15 20 29 3 5 7	Clary, Antonio Bennett Jr., Chico Sanker, Jonas Shine, Kempton Thomas, Jr., Corey Robinson, Kam Jackson, James	S LB CB DL CB LB	0 1 11 13 2 34 4	Powell, Juan Bruce, Shane McDoom, Matthew Diggs, Deamontae Eubanks, Courtney Gedeon, Wyatt Fletcher, Tobias	
S DE S CB S LB LB DE	0 15 20 29 3 5 7	Clary, Antonio Bennett Jr., Chico Sanker, Jonas Shine, Kempton Thomas, Jr., Corey Robinson, Kam Jackson, James Butler, Kameron	S LB CB DL CB LB S	0 1 11 13 2 34 4 42	Powell, Juan Bruce, Shane McDoom, Matthew Diggs, Deamontae Eubanks, Courtney Gedeon, Wyatt Fletcher, Tobias Ryan, Braylon	

Virginia

0-Ennis, Sage, 10-Smiley III, Ben, 16-McDonald, Trey, 17-Coleman, TyLyric, 19-Brosterhous, Grady, 20-Brown, Xavier, 25-Jones, Terrell, 26-Hardy, Caleb, 27-Baker-Booker, Trent, 28-Vaughn, Noah, 3-Hawthorne, Donte, 30-Minter, Ethan, 31-Gaffney, Micah, 32-Danley, Landon, 34-Griese, Jack, 38-Sparks, Daniel, 4-Smith, Kendren, 40-Keys, Rob, 41-Bettridge, Will, 44-Wood Jr., Sackett, 44-Jones, Dorian, 50-Christ, Jimmy, 55-Britton, Anthony, 61-Steele, Dane, 63-Kagel, Joey, 64-Surber, Cole, 65-Ellinger, Grant, 7-Muskett, Tony, 70-Wlekinski, Dane, 72-York, Ben, 8-Greene, Malcolm, 81-Bunch, Payton, 82-Wood, Eli, 83-Twitty, Dakota, 84-Tennyson, Dillon, 85-Courtney, Kameron, 9-Gibson, Jaden, 93-Koudelka, Billy, 94-Rollison, Hayden, 96-Carter, Bryce

Coastal Carolina

0-McKie, Senika, 10-Kim, Noah, 10-Conyer, Cristian, 11-Johnson, Brooks, 12-Jones, Avyonne, 14-Woods, Myles, 15-Cody, Zach, 18-Berrong, Cane, 21-Price, Simeon, 22-Peterson, Quan, 23-McIntyre, Xavier, 25-Lloyd, Darren, 25-Hensley, Kade, 26-Gillespie, Javon, 27-Kishbaugh, Spencer, 3-Hampton, Jaitlin, 31-Gray, Liam, 33-Saddler, Joshua, 33-Courtney, Zach, 35-Brown, Barry, 36-Cash, Joah, 37-Avery, Cameron, 39-Akpaloo, Geajorm, 4-Graves, Bryson, 47-Anokwuru, Clinton, 48-Arnoult, Blake, 49-Titikpina, Farradj, 5-Temoney, Abraham, 50-Thompson, Nathan, 50-Lubin, Clev, 52-Diawara, Ibrahim, 55-Brown, Tray, 6-Gordon, Xamarion, 6-Duplessis, Kyre, 76-Corey II, Marlon, 9-Meiga, Malick, 93-Ransaw, Gavin, 95-West, Mack, 95-Barber, Naejaun, 97-Sebafundi, Emile, 98-Nesbitt, Travis



VIRGINIA

			Drive Sta	rted	Drive Ended		Consu	ned	
Team	Qtr	Spot	Time	Obtained	Spot	Time	How lost	PI - Yds	TOP
UVA	1st	CCU13	14:56	Kickoff	CCU00	13:36	*TOUCHDOWN	3 - 13	01:20
UVA		UVA25	10:11	Kickoff	UVA29	08:50	Punt	3 - 10	01:21
UVA		CCU48	07:27	Punt	CCU48	07:00	Punt	3 - 0	00:27
UVA		CCU35	06:09	Interception	CCU00	04:47	*TOUCHDOWN	3 - 35	01:22
UVA		UVA30	03:59	Punt	CCU06	11:14	*FIELD GOAL	14 - 64	07:45
UVA	2nd	UVA25	07:26	Kickoff	CCU00	02:59	*TOUCHDOWN	10 - 75	04:27
UVA		UVA42	01:46	Punt	CCU30	00:00	*FIELD GOAL	10 - 28	01:46
UVA	3rd	UVA25	15:00	Kickoff	CCU28	12:27	*FIELD GOAL	6 - 47	02:33
UVA		80AVU	09:16	Downs	CCU00	06:26	*TOUCHDOWN	5 - 92	02:50
UVA		UVA25	04:21	Kickoff	CCU40	01:48	Downs	7 - 35	02:33
UVA	4th	UVA35	14:48	Downs	CCU00	12:12	*TOUCHDOWN	6 - 65	02:36
UVA		UVA18	09:00	Kickoff	UVA48	03:06	Punt	9 - 30	05:54
UVA		CCU48	02:05	Downs	CCU09	00:00	End of half	5 - 39	02:05

Virginia	Q1	Q2	Q3	Q4	H1	H2	Total
Time of possession	08:29	09:59	07:56	10:41	18:28	18:37	37:05
3rd down conversions	3-7	2-4	1-3	3-4	5-11	4-7	9-18
Average field position	CCU48	UVA34	UVA19	UVA35	UVA47	UVA27	UVA38
4th down conversions	1-1	1-1	0-1	0-0	2-2	0-1	2-3

COASTAL CAROLINA

			Drive Start	ed		Drive I	Ended	Consu	med
Team	Qtr	Spot	Time	Obtained	Spot	Time	How lost	PI - Yds	TOP
CCU	1st	CCU35	13:36	Kickoff	UVA13	10:11	*FIELD GOAL	9 - 52	03:25
CCU		CCU05	08:50	Punt	CCU04	07:27	Punt	31	01:23
CCU		CCU20	07:00	Punt	CCU18	06:09	Interception	32	00:51
CCU		CCU25	04:47	Kickoff	CCU30	03:59	Punt	3 - 5	00:48
CCU	2nd	CCU10	11:00	Kickoff	UVA00	07:26	*TOUCHDOWN	8 - 90	03:34
CCU		CCU25	02:59	Kickoff	CCU21	01:46	Punt	34	01:13
CCU	3rd	CCU25	12:27	Kickoff	UVA08	09:16	Downs	6 - 67	03:11
CCU		CCU25	06:26	Kickoff	UVA00	04:21	*TOUCHDOWN	4 - 75	02:05
CCU		CCU40	01:48	Downs	UVA35	14:48	Downs	5 - 25	02:00
CCU	4th	CCU25	12:12	Kickoff	UVA00	09:06	*TOUCHDOWN	8 - 75	03:06
CCU		CCU20	03:06	Punt	CCU48	02:05	Downs	6 - 28	01:01

Coastal Carolina	Q1	Q2	Q3	Q4	H1	H2	Total
Time of possession	06:31	05:01	07:04	04:19	11:32	11:23	22:55
3rd down conversions	1-5	0-2	1-3	2-3	1-7	3-6	4-13
Average field position	CCU21	CCU18	CCU30	CCU23	CCU20	CCU27	CCU23
4th down conversions	0-0	1-1	0-2	0-1	1-1	0-3	1-4





			Drive Sta	rted		Drive I	Ended	Consur	med
Team	Qtr	Spot	Time	Obtained	Spot	Time	How lost	PI - Yds	TOP
UVA	1st	CCU13	14:56	Kickoff	CCU00	13:36	*TOUCHDOWN	3 - 13	01:20
CCU		CCU35	13:36	Kickoff	UVA13	10:11	*FIELD GOAL	9 - 52	03:25
UVA		UVA25	10:11	Kickoff	UVA29	08:50	Punt	3 - 10	01:21
CCU		CCU05	08:50	Punt	CCU04	07:27	Punt	31	01:23
UVA		CCU48	07:27	Punt	CCU48	07:00	Punt	3 - 0	00:27
CCU		CCU20	07:00	Punt	CCU18	06:09	Interception	32	00:51
UVA		CCU35	06:09	Interception	CCU00	04:47	*TOUCHDOWN	3 - 35	01:22
CCU		CCU25	04:47	Kickoff	CCU30	03:59	Punt	3 - 5	00:48
UVA		UVA30	03:59	Punt	CCU06	11:14	*FIELD GOAL	14 - 64	07:45
CCU	2nd	CCU10	11:00	Kickoff	UVA00	07:26	*TOUCHDOWN	8 - 90	03:34
UVA		UVA25	07:26	Kickoff	CCU00	02:59	*TOUCHDOWN	10 - 75	04:27
CCU		CCU25	02:59	Kickoff	CCU21	01:46	Punt	34	01:13
UVA		UVA42	01:46	Punt	CCU30	00:00	*FIELD GOAL	10 - 28	01:46
UVA	3rd	UVA25	15:00	Kickoff	CCU28	12:27	*FIELD GOAL	6 - 47	02:33
CCU		CCU25	12:27	Kickoff	UVA08	09:16	Downs	6 - 67	03:11
UVA		UVA08	09:16	Downs	CCU00	06:26	*TOUCHDOWN	5 - 92	02:50
CCU		CCU25	06:26	Kickoff	UVA00	04:21	*TOUCHDOWN	4 - 75	02:05
UVA		UVA25	04:21	Kickoff	CCU40	01:48	Downs	7 - 35	02:33
CCU		CCU40	01:48	Downs	UVA35	14:48	Downs	5 - 25	02:00
UVA	4th	UVA35	14:48	Downs	CCU00	12:12	*TOUCHDOWN	6 - 65	02:36
CCU		CCU25	12:12	Kickoff	UVA00	09:06	*TOUCHDOWN	8 - 75	03:06
UVA		UVA18	09:00	Kickoff	UVA48	03:06	Punt	9 - 30	05:54
CCU		CCU20	03:06	Punt	CCU48	02:05	Downs	6 - 28	01:01
UVA		CCU48	02:05	Downs	CCU09	00:00	End of half	5 - 39	02:05



R2

1st Quarter

Virginia wins toss and defers; CCU will receive; UVA will defend East end-zone.

#38 D.Sparks kickoff 0 yards to the CCU10 #2 T.Taylor return 3 yards to the CCU13 fumbled by #2 T.Taylor at CCU13 forced by #32 L.Danley recovered by UVA #82 E.Wood at CCU13, End Of Play.

Virginia drive starts at 14:56

- 1-10 CCU13 No Huddle-Shotgun #5 K.Pace rush left for 1 yard loss to the CCU14 (#13 D.Diggs; #1 S.Bruce).
- 2-11 CCU14 No Huddle-Shotgun #10 A.Colandrea pass complete short left to #8 M.Fields caught at CCU07, for 7 yards to the CCU07 (#2 C.Eubanks).
- 3-4 CCU07 No Huddle-Shotgun #10 A.Colandrea pass complete short left to #8 M.Fields caught at CCU00, for 7 yards to the CCU00 P1 TOUCHDOWN, clock 13:36, 1ST DOWN.
 - CCU03 #41 W.Bettridge kick attempt good (H: #38 D.Sparks, LS: #81 P.Bunch).

Virginia 7, Coastal Carolina 0.

3 plays, 13 yards, 01:20

#38 D.Sparks kickoff 55 yards to the CCU10, out of bounds at CCU10.

Coastal Carolina drive starts at 13:36

- 1-10 CCU35 No Huddle-Shotgun #15 E.Vasko pass complete short left to #2 T.Taylor caught at CCU28, for 8 yards to the CCU43 (#20 J.Sanker; #5 K.Robinson).
- 2-2 CCU43 No Huddle-Shotgun #15 É.Vasko pass complete short left to #17 C.Wright caught at CCU49, for 9 yards to the UVA48 (#9 P1 J.Jackson), out of bounds, 1ST DOWN.
- 1-10 UVA48 No Huddle-Shotgun #15 E. Vasko pass incomplete short right to #2 T. Taylor thrown to UVA36.
- 2-10 UVA48 No Huddle-Shotgun #15 E.Vasko rush left for 0 yards to the UVA48 (#5 K.Robinson; #7 J.Jackson).
- 3-10 UVA48 No Huddle-Shotgun #15 E.Vasko pass complete deep right to #8 J.Tucker caught at UVA18, for 31 yards to the UVA17 (#29 P2 K.Shine), 1ST DOWN, PENALTY UVA Offside declined.
- 1-10 UVA17 No Huddle-Shotgun #20 C.Washington rush right for 1 yard gain to the UVA16 (#0 A.Clary; #90 J.Carter).
- 2-9 UVA16 No Huddle-Shotgun #15 E.Vasko pass incomplete short middle to #17 C.Wright thrown to UVA02 broken up by #0 A.Clary.
- 3-9 UVA16 No Huddle-Shotgun #15 E.Vasko pass complete short left to #8 J.Tucker caught at UVA18, for 3 yards to the ÚVA13 (#0 A.Clary; #91 J.Hammond).
- 4-6 UVA13 #25 K.Hensley field goal attempt from 30 yards GOOD (H: #95 M.West, LS: #48 B.Arnoult), clock 10:11.

Virginia 7, Coastal Carolina 3.

9 plays, 52 yards, 03:25

#31 L.Gray kickoff 65 yards to the UVA00, Touchback.

Virginia drive starts at 10:11

- 1-10 UVA25 No Huddle-Shotgun #10 A.Colandrea pass complete short left to #4 C.Tyree caught at UVA21, for 2 yards to the UVA27 (#1 S.Bruce).
- 2-8 UVA27 No Huddle-Shotgun #10 A.Colandrea rush right for 2 yards gain to the UVA29 (#10 C.Conyer), out of bounds.
- 3-6 UVA29 No Huddle-Shotgun #10 A.Colandrea pass incomplete deep left to #8 M.Fields thrown to UVA50.
- 4-6 UVA29 #38 D.Sparks punt 60 yards to the CCU11 PENALTY CCU Holding 6 yards from CCU11 to CCU05, TURNOVER ON

Coastal Carolina drive starts at 08:50

- 1-10 CCU05 No Huddle-Shotgun #21 S.Price rush middle for 3 yards gain to the CCU08 (#3 C.Thomas, Jr.; #5 K.Robinson).
- 2-7 CCU08 No Huddle-Shotgun #4 B.Graves rush left for 0 yards to the CCU08 (#15 C.Bennett Jr.)
- 3-7 CCU08 No Huddle-Shotgun #15 E.Vasko pass incomplete short left to #4 B.Graves thrown to CCU22.
- 4-7 CCU08 PENALTY CCU Delay Of Game 4 yards from CCU08 to CCU04. NO PLAY
- 4-11 CCU04 #97 E.Sebafundi punt 44 yards to the CCU48 fair catch by #4 C.Tyree at CCU48. 3 plays, -1 yards, 01:23

Virginia drive starts at 07:27

- 1-10 CCU48 No Huddle-Shotgun #10 A.Colandrea pass incomplete short middle thrown to UVA45 broken up by #50 C.Lubin QB hurried by #50 C.Lubin.
- 2-10 CCU48 No Huddle-Shotgun #10 A.Colandrea pass incomplete short middle to #16 T.Neville thrown to CCU43 broken up by #7 A.Williams.
- 3-10 CCU48 No Huddle-Shotgun #10 A.Colandrea pass incomplete deep left to #9 J.Gibson thrown to CCU15 broken up by #11 M.McDoom.
- 4-10 CCU48 #38 D.Sparks punt 28 yards to the CCU20, out of bounds at CCU20.

Coastal Carolina drive starts at 07:00

- 3 plays, 0 yards, 00:27
- 1-10 CCU20 No Huddle-Shotgun #20 C.Washington rush right for 2 yards loss to the CCU18 (#29 K.Shine).
 2-12 CCU18 No Huddle-Shotgun #15 E.Vasko pass incomplete short right to #17 C.Wright thrown to CCU37.
- 3-12 CCU18 No Huddle-Shotgun #15 E.Vasko pass intercepted by #0 A.Clary at CCU35, End Of Play.

 3 plays. -2 yards. 00:51

Virginia drive starts at 06:09

- 1-10 CCU35 No Huddle-Shotgun #20 X.Brown rush middle for 29 yards gain to the CCU06 (#4 T.Fletcher), out of bounds, 1ST DOWN.
- 1-G CCU06 No Huddle-Shotgun #20 X.Brown rush middle for 1 yard gain to the CCU05 (#13 D.Diggs).
- 2-G CCU05 No Huddle-Shotgun #19 G.Brosterhous rush middle for 5 yards gain to the CCU00 TOUCHDOWN, clock 04:47.
 - CCU03 #41 W.Bettridge kick attempt good (H: #38 D.Sparks, LS: #81 P.Bunch)

Virginia 14, Coastal Carolina 3.

3 plays, 35 yards, 01:22

#38 D.Sparks kickoff 65 yards to the CCU00, Touchback.

Coastal Carolina drive starts at 04:47

- 1-10 CCU25 No Huddle-Shotgun #15 E.Vasko pass incomplete short left to #4 B.Graves thrown to CCU30.
- 2-10 CCU25 No Huddle-Shotgun #21 S.Price rush middle for 5 yards gain to the CCU30 (#5 K.Robinson).
- 3-5 CCU30 No Huddle-Shotgun #15 E.Vasko pass incomplete short middle to #18 C.Berrong thrown to CCU40 broken up by #20 J.Sanker.
- 4-5 CCU30 #97 E.Sebafundi punt 40 yards to the UVA30 fair catch by #4 C.Tyree at UVA30.





R3

3 plays, 5 yards, 00:48

Virginia drive starts at 03:59

1-10	UVA30	No Huddle-Shotgun #5 K.Pace rush middle for 5 yards gain to the UVA35 (#95 N.Barber; #47 C.Anokwuru).
2-5	UVA35	No Huddle-Shotgun #5 K.Pace rush middle for 4 yards gain to the UVA39 (#1 S.Bruce; #98 T.Nesbitt).
3-1	UVA39	No Huddle-Shotgun #5 K.Pace rush middle for 4 yards gain to the UVA43 (#7 A.Williams), 1ST DOWN.

1-10 UVA43 PENALTY UVA False Start (#55 B.Stevens) 5 yards from UVA43 to UVA38. NO PLAY.

1-15 UVA38 No Huddle-Shotgun #10 A.Colandrea rush middle for 1 yard gain to the UVA39 (#1 S.Bruce; #0 J.Powell).

2-14 UVA39 No Huddle-Shotgun #5 K.Pace rush left for 13 yards gain to the CCU48 (#7 A.Williams).
3-1 CCU48 No Huddle-Shotgun #20 X.Brown rush middle for 24 yards gain to the CCU24 (#91 E.Johnson), 1ST DOWN. R4

		Time		1st D	owns		Conve	rsions			
Summary	Score	Poss	R	Р	X	Т	3rd	4td	Rushing	Passing	Penalties
Virginia	14	08:29	3	1	0	4	3-5	0-0	11-87	3-7-0-16	1-5
Coastal Carolina	3	06:31	0	2	0	2	1-5	0-0	6-7	4-11-1-51	2-10



V-H

Qtr Time Scoring Play

FIRST QUARTER	UVA	CCU
Score	14	3
FIRST DOWNS	4	2
RUSHES-YARDS (NET)	11-87	6-7
PASSING YDS (NET)	16	51
Passes Cmp-Att-Int	3-7-0	4-11-1
TOTAL OFFENSE PLAYS-YARDS	18-103	17-58
Fumble Returns-Yards	0-0	0-0
Punt Returns-Yards	0-0	0-0
Kickoff Returns-Yards	0-0	1-3
Interception Returns-Yards	1-0	0-0
Punts (Number-Avg)	2-44.0	2-42.0
Fumbles-Lost	0-0	1-1
Penalties-Yards	1-5	2-10
Possession Time	08:29	06:31
Third-Down Conversions	3 of 5	1 of 5
Fourth-Down Conversions	0 of 0	0 of 0
Red-Zone Scores-Chances	3-3	1-1
VIRGINIA	COASTAL CARC	LINA

		VIRG	INIA					COAS	STAL	CAROLI	NA		
Rushing	No.	Gain	Loss	Net	TD	Lg Av	Rushing	No.	Gain	Loss	Net	TD	Lg
Xavier Brown	3	54	0	54	0	29 18	Simeon Price	2	8	0	8	0	5
Kobe Pace	5	26	1	25	0	13 5.	Ethan Vasko	1	0	0	0	0	0
Grady Brosterhous	1	5	0	5	1	5 5.	Bryson Graves	1	0	0	0	0	0
Anthony Colandrea	2	3	0	3	0	2 1.	Christian Washington	2	1	2	-1	0	1
Passing	C-A-I	Υ	'ds T	ΓD	Long	Sack	Passing	C-A	-l	Yds	TD	Long	g
Anthony Colandrea	3-7-0	,	16	1	7	0	Ethan Vasko	4-11	-1	51	0	31	
Receiving	TAR	No.	Yards	YA	AC TE	Lon	Receiving	TAR	No.	Yards	s YA	C .	TD
Malachi Fields	3	2	14	C) 1	7	Jameson Tucker	3	2	34	6	3	0
Chris Tyree	1	1	2	6	0	2	Cameron Wright	3	1	9	3	3	0
Tyler Neville	1	0	0	C	0	0	Tray Taylor	2	1	8	1	5	0
Jaden Gibson	1	0	0	C	0	0	Bryson Graves	2	0	0	()	0
Punting	No.	Yds	Avg	Lor	ng In	20 T	Punting	No.	Yds	Avg	Lor	ng	In20
Daniel Sparks	2	88	44.0	60)	1 0	Emile Sebafundi	2	84	42.0	44	1	0
Punt Returns	No.		Yards	•	TD	Long	Punt Returns	No.		Yards		TD	
Kick Returns	No.		Yards	•	TD	Long	Kick Returns	No.		Yards		TD	
							Tray Taylor	1		3		0	
Tackles	UA-A	4	Total	,	Sacks	TFL	Tackles	UA-	·A	Total	;	Sacks	
Kam Robinson	1-3		4		0.0	0.0	Shane Bruce	1-3	3	4		0.0	
Antonio Clary	0-2		2		0.0	0.0	AJ Williams	2-0)	2		0.0	
Kempton Shine	2-0		2		0.0	1.0	Deamontae Diggs	1-1	1	2		0.0	
Chico Bennett Jr.	1-0		1		0.0	0.0	Clinton Anokwuru	0-1	1	1		0.0	

 1st
 13:36
 UVA - #8 M.Fields 7 yd pass from #10 A.Colandrea (#41 W.Bettridge kick), 3-13, 01:20
 7-0

 1st
 10:11
 CCU - #25 K.Hensley 30 yd FG, 9-52, 03:25
 7-3

 1st
 04:47
 UVA - #19 G.Brosterhous 5 yd rush (#41 W.Bettridge kick), 3-35, 01:22
 14-3





4 40	001104	2nd Quarter	
1-10	CCU24	No Huddle-Shotgun #10 A.Colandrea pass complete short left to #4 C.Tyree caught at CCU23, for 1 yard to the CCU23 (#1 S.Bruce; #5 A.Temoney).	
2-9		PENALTY UVA False Start (#71 U.Nnanna) 5 yards from CCU23 to CCU28. NO PLAY.	
		No Huddle-Shotgun #10 A.Colandrea pass incomplete short left to #4 C.Tyree thrown to CCU25 broken up by #1 S.Bruce. No Huddle-Shotgun #10 A.Colandrea pass complete short right to #5 K.Pace caught at CCU32, for 13 yards to the CCU15	
		(#2 C.Eubanks; #50 C.Lubin).	D.F.
4-1 1-10		No Huddle-Shotgun #19 G.Brosterhous rush middle for 1 yard gain to the CCU14 (#99 S.Goram-Welch), 1ST DOWN. No Huddle-Shotgun #34 J.Griese rush right for 4 yards gain to the CCU10 (#42 B.Ryan), out of bounds.	R5
2-6	CCU10	No Huddle-Shotgun #34 J.Griese rush left for 3 yards gain to the CCU07 (#1 S.Bruce; #42 B.Ryan).	
3-3 4-2	CCU07	No Huddle-Shotgun #34 J.Griese rush left for 1 yard gain to the CCU06 (#34 W.Gedeon). #41 W.Bettridge field goal attempt from 22 yards GOOD (H: #38 D.Sparks, LS: #81 P.Bunch), clock 11:14.	
		Virginia 17, Coastal Carolina 3.	
		14 plays, 64 yards, 07:45 #38 D.Sparks kickoff 65 yards to the CCU00 #2 T.Taylor return 24 yards to the CCU24 (#30 E.Minter) PENALTY CCU	
_		Holding (#33 J.Saddler) 10 yards from CCU20 to CCU10.	
		lina drive starts at 11:00 No Huddle-Shotgun #15 E.Vasko rush right for 13 yards gain to the CCU23 (#7 J.Jackson), 1ST DOWN.	R3
1-10	CCU23	No Huddle-Shotgun #25 D.Lloyd rush middle for 0 yards to the CCU23 (#7 J.Jackson).	110
2-10	CCU23	No Huddle-Shotgun #15 E.Vasko pass complete short left to #4 B.Graves caught at CCU18, for 3 yards to the CCU26 (#0 A.Clary; #29 K.Shine).	
3-7	CCU26	No Huddle-Shotgun #15 E.Vasko pass incomplete deep left to #17 C.Wright thrown to CCU48 PENALTY UVA Pass	X4
1 10		Interference (#9 J.Jackson) 15 yards from CCU26 to CCU41, 1ST DOWN. NO PLAY.	DE
1-10	UVA37	No Huddle-Shotgun #2 T.Taylor rush left for 22 yards gain to the UVA37 (#0 A.Clary), 1ST DOWN. No Huddle-Shotgun #15 E.Vasko pass incomplete short left thrown to UVA25 QB hurried by #82 K.Butler.	R5
		No Huddle-Shotgun #15 E.Vasko pass incomplete short right to #85 K.Karr thrown to UVA34.	
3-10 4-2	UVA37 UVA29	No Huddle-Shotgun #20 C.Washington rush middle for 8 yards gain to the UVA29 (#82 K.Butler). No Huddle-Shotgun #15 E.Vasko pass complete deep right to #8 J.Tucker caught at UVA00, for 29 yards to the UVA00	P6
		TOUCHDOWN, clock 07:26, 1ST DOWN.	
	UVA03	#25 K.Hensley kick attempt good (H: #95 M.West, LS: #48 B.Arnoult). Virginia 17, Coastal Carolina 10.	
		8 plays, 90 yards, 03:34	
Virai	nia drive	#31 L.Gray kickoff 65 yards to the UVA00, Touchback. • starts at 07:26	
		No Huddle-Shotgun #10 A.Colandrea pass complete short right to #28 N.Vaughn caught at UVA26, for 6 yards to the	
2-4	I IVA31	UVA31 (#10 C.Conyer; #35 B.Brown). No Huddle-Shotgun #28 N.Vaughn rush middle for 3 yards gain to the UVA34 (#35 B.Brown; #13 D.Diggs).	
3-1	UVA34	No Huddle-Shotgun #5 K.Pace rush middle for 4 yards gain to the UVA38 (#91 E.Johnson), 1ST DOWN.	R6
1-10 2-6	UVA38	No Huddle-Shotgun #5 K.Pace rush right for 4 yards gain to the UVA42 (#13 D.Diggs; #35 B.Brown). No Huddle-Shotgun #20 X.Brown rush middle for 16 yards gain to the CCU42 (#4 T.Fletcher; #1 S.Bruce), 1ST DOWN.	R7
1-10	CCU42	No Huddle-Shotgun #10 A.Colandrea rush right for 25 yards gain to the CCU17, End Of Play, 1ST DOWN.	R8
1-10	CCU17	No Huddle-Shotgun #10 A.Colandrea pass complete short left to #16 T.Neville caught at CCU21, for 12 yards to the CCU05 (#6 K.Duplessis), 1ST DOWN.	P9
1-G	CCU05	No Huddle-Shotgun #28 N.Vaughn rush left for 1 yard gain to the CCU04 (#91 E.Johnson) PENALTY UVA Holding (#55	
1-G	CCLI15	B.Stevens) 10 yards from CCU05 to CCU15. NO PLAY. No Huddle-Shotgun #28 N.Vaughn rush right for 13 yards gain to the CCU02 (#6 X.Gordon).	
	CCU02	No Huddle-Shotgun #28 N.Vaughn rush middle for 1 yard gain to the CCU01 (#42 B.Ryan; #91 E.Johnson).	
3-G	CCU01	No Huddle-Shotgun #19 G.Brosterhous rush middle for 1 yard gain to the CCU00 TOUCHDOWN, clock 02:59. #41 W.Bettridge kick attempt good (H: #38 D.Sparks, LS: #81 P.Bunch).	
	<u>CC003</u>	Virginia 24, Coastal Carolina 10.	
		10 plays, 75 yards, 04:27	
Coas	stal Caro	#38 D.Sparks kickoff 65 yards to the CCU00, Touchback. lina drive starts at 02:59	
		No Huddle-Shotgun #15 E.Vasko sacked for loss of 1 yard to the CCU24 (#82 K.Butler).	
2-11 3-10	CCU24	No Huddle-Shotgun #21 S.Price rush middle for 1 yard gain to the CCU25 (#7 J.Jackson; #90 J.Carter). No Huddle-Shotgun #15 E.Vasko pass complete short left to #20 C.Washington caught at CCU21, for 4 yards loss to the	
		CCU21 (#20 J.Sanker).	
4-14	CCU21	#97 E.Sebafundi punt 37 yards to the UVA42 fair catch by #4 C.Tyree at UVA42. 3 plays, -4 yards, 01:13	
		starts at 01:46	
1-10 2-1		No Huddle-Shotgun #10 A.Colandrea rush left for 9 yards gain to the CCU49, End Of Play. No Huddle-Shotgun #10 A.Colandrea pass complete short right to #4 C.Tyree caught at UVA49, for 1 yard to the CCU48 (#7 A.Williams), 1ST DOWN.	P10
		No Huddle-Shotgun #10 A.Colandrea pass incomplete short middle to #8 M.Fields thrown to CCU44.	
∠-10	UUU48	No Huddle-Shotgun #10 A.Colandrea pass complete short middle to #83 D.Twitty caught at CCU43, for 5 yards to the CCU43 (#34 W.Gedeon).	
3-5		No Huddle-Shotgun #10 A.Colandrea rush right for 4 yards gain to the CCU39 (#34 W.Gedeon).	D4.4
4-1	CCU39	No Huddle-Shotgun #10 A.Colandrea pass complete short left to #85 K.Courtney caught at CCU36, for 7 yards to the CCU32 (#14 M.Woods), 1ST DOWN.	P11
1-10	CCU32	No Huddle-Shotgun #10 A.Colandrea rush left for 8 yards gain to the CCU24, out of bounds at CCU24 PENALTY UVA Holding 10 yards from CCU32 to CCU42, NO PLAY.	



Holding 10 yards from CCU32 to CCU42. NO PLAY.

1-20 CCU42 No Huddle-Shotgun #34 J.Griese rush middle for 7 yards gain to the CCU35 (#34 W.Gedeon; #91 E.Johnson).

2-13 CCU35 No Huddle-Shotgun #34 J.Griese rush middle for 5 yards gain to the CCU30 (#91 E.Johnson; #1 S.Bruce).

3-8 CCU30 No Huddle-Shotgun #10 A.Colandrea pass incomplete, Spike.

CCU30 #41 W.Bettridge field goal attempt from 47 yards GOOD (H: #38 D.Sparks, LS: #81 P.Bunch), clock 00:00.

Virginia 27, Coastal Carolina 10.

10 plays, 28 yards, 01:46

		Time		1st D	owns		Conve	rsions			
Summary	Score	Poss	R	Р	Χ	Т	3rd	4td	Rushing	Passing	Penalties
Virginia	13	09:59	4	3	0	7	2-6	2-2	16-101	7-10-0-45	4-40
Coastal Carolina	7	05:01	2	1	1	4	0-2	1-1	6-43	3-5-0-28	1-10



Long

29

3

0



Receiving

Chris Tyree

Kobe Pace

Tyler Neville

TAR

3

1

No.

2

1

1

Yards

2

13

12

YAC

3

17

16

TD

0

0

0

SECOND QUARTER								UVA CCU	
Score								13 7	
FIRST DOWNS								7 4	
RUSHES-YARDS (NE	T)							16-101 6-43	
PASSING YDS (NET)								45 28	
Passes Cmp-Att-Int								7-10-0 3-5-0	
TOTAL OFFENSE PL	AYS-YA	RDS						26-146 11-71	
Fumble Returns-Yards	;							0-0 0-0	
Punt Returns-Yards								0-0 0-0	
Kickoff Returns-Yards								0-0 1-20	
Interception Returns-Y	'ards							0-0 0-0	
Punts (Number-Avg)								0-0.0 1-37.0	
Fumbles-Lost								0-0 0-0	
Penalties-Yards								4-40 1-10	
Possession Time								09:59 05:01	
Third-Down Conversio	ns							2 of 6 0 of 2	
Fourth-Down Conversi	ons							2 of 2 1 of 1	
Red-Zone Scores-Cha	nces							1-1 0-0	
		VIRG	INIA					COASTAL CAROLINA	
Rushing	No.	Gain	Loss	Net	TD	Lg	Avg	Rushing No. Gain Loss Net TD Lg A	٩vg
Anthony Colandrea	3	38	0	38	0	25	12.7	Tray Taylor 1 22 0 22 0 22 2	2.0
Jack Griese	5	20	0	20	0	7	4.0	Ethan Vasko 2 13 1 12 0 13 6	6.0
Noah Vaughn	3	17	0	17	0	13	5.7	Christian Washington 1 8 0 8 0 8	8.0
Xavier Brown	1	16	0	16	0	16	16.0	Simeon Price 1 1 0 1 0 1	1.0
Passing	C-A-	١ ،	Yds	TD	Long		Sack	Passing C-A-I Yds TD Long Sad	ck
Anthony Colandrea	7-9-0)	45	0	13		0	Ethan Vasko 3-5-0 28 1 29 1	
TEAM	0-1-0)	0	0	0		0		

,								•						
Kameron Courtney	1	1	7	4	0	7		Kendall Karr	1	0	0	0	0	0
Punting	No.	Yds	Avg	Long	In20	TB		Punting	No.	Yds	Avg	Long	In20	ТВ
							='	Emile Sebafundi	1	37	37.0	37	0	0
Punt Returns	No.		Yards	TD	L	ong		Punt Returns	No.		Yards	TD	Lo	ong
Kick Returns	No.		Yards	TD	L	ong		Kick Returns	No.		Yards	TD	Lo	ong
								Tray Taylor	1		20	0	:	20
Tackles	UA-A		Total	Sacks	;	TFL		Tackles	UA-	A	Total	Sacks	}	TFL
James Jackson	2-1		3	0.0		0.0		Emmanuel Johnson	1-3		4	0.0		0.0
Antonio Clary	1-1		2	0.0		0.0		Shane Bruce	0-4		4	0.0		0.0
Kameron Butler	2-0		2	1.0		1.0		Wyatt Gedeon	3-1		4	0.0		0.0
Jahmeer Carter	0-1		1	0.0		0.0		Barry Brown	0-3		3	0.0		0.0
Qtr Time Scoring F	Play													V-H
2nd 11:14 UVA - #41	W.Bettrid	lge 22	yd FG, 14	4-64, 07:45										3-0
2nd 07:26 CCU - #8	J.Tucker 2	29 yd p	ass from	#15 E.Vask	o (#25	K.Hensl	ey kic	k), 8-90, 03:34						3-7
2nd 02:59 UVA - #19	G.Broste	rhous	1 yd rush	(#41 W.Bet	tridge k	ick), 10-	75, 04	:27						10-7
2nd 00:00 UVA - #41	W.Bettrid	lge 47	yd FG, 10	0-28, 01:46										13-7

Long

1

13

12

Receiving

Jameson Tucker

Christian Washington

Bryson Graves

TAR

1

No.

1

1

Yards

29

3

YAC

0

8

0

TD

0

0



P7

R14

R9

R16

P17

X18

3rd Quarter

#31 L.Gray kickoff 65 yards to the UVA00, Touchback.

Virginia d	drive	starts	at	15:00
------------	-------	--------	----	-------

1-10 UVA25 No Huddle-Shotgun #10 A.Colandrea pass complete short right to #16 T.Neville caught at UVA30, for 19 yards to the UVA44 (#11 M.McDoom; #42 B.Ryan), 1ST DOWN.

1-10 UVA44 No Huddle-Shotgun #5 K.Pace rush middle for 4 yards gain to the UVA48 (#1 S.Bruce; #34 W.Gedeon) PENALTY CCU X13 Personal Foul (#95 N.Barber) 15 yards from UVA48 to CCU37, 1ST DOWN.

1-10 CCU37 No Huddle-Shotgun #5 K.Pace rush middle for 5 yards gain to the CCU32 (#2 C.Eubanks).

2-5 CCU32 No Huddle-Shotgun #10 A.Colandrea sacked for loss of 6 yards to the CCU38 (#50 C.Lubin).

3-11 CCU38 No Huddle-Shotgun #10 A.Colandrea rush middle for 10 yards gain to the CCU28 (#36 J.Cash).

4-1 CCU28 #41 W.Bettridge field goal attempt from 45 yards GOOD (H: #38 D.Sparks, LS: #81 P.Bunch), clock 12:27

Virginia 30, Coastal Carolina 10.

6 plays, 47 yards, 02:33

#38 D.Sparks kickoff 65 yards to the CCU00, Touchback.

Coastal Carolina drive starts at 12:27

1-10 CCU25 No Huddle-Shotgun #15 E.Vasko pass incomplete short middle to #2 T.Taylor thrown to CCU35 broken up by #90 J.Carter.

2-10 CCU25 No Huddle-Shotgun #15 E.Vasko pass complete short right to #2 T.Taylor caught at CCU20, for 58 yards to the UVA17 (#5 K.Robinson), 1ST DOWN.

1-10 UVA17 No Huddle-Shotgun #15 E.Vasko rush middle for 1 yard gain to the UVA16 (#82 K.Butler; #15 C.Bennett Jr.).

2-9 UVA16 No Huddle-Shotgun #20 C.Washington rush middle for 1 yard gain to the UVA15 (#15 C.Bennett Jr.; #90 J.Carter).

3-8 UVA15 No Huddle-Shotgun #15 E.Vasko rush middle for 7 yards gain to the UVA08 (#7 J.Jackson; #3 C.Thomas, Jr.).

4-1 UVA08 No Huddle-Shotgun #20 C.Washington rush middle for 0 yards to the UVA08 (#0 A.Clary; #5 K.Robinson), TURNOVER ON DOWNS.

6 plays, 67 yards, 03:11

Virginia drive starts at 09:16

1-10 UVA08 No Huddle-Shotgun #20 X.Brown rush middle for 7 yards gain to the UVA15 (#91 E.Johnson).

2-3 UVA15 No Huddle-Shotgun #20 X.Brown rush middle for 75 yards gain to the CCU10 (#5 A.Temoney), 1ST DOWN.

1-G CCU10 No Huddle-Shotgun #20 X.Brown rush left for 0 yards to the CCU10 (#34 W.Gedeon; #1 S.Bruce) PENALTY CCU Offside 5 yards from CCU10 to CCU05. NO PLAY.

1-G CCU05 No Huddle-Shotgun #5 K.Pace rush middle for 1 yard gain to the CCU04 (#1 S.Bruce; #52 I.Diawara).

2-G CCU04 No Huddle-Shotgun #10 A.Colandrea pass incomplete short left to #82 E.Wood thrown to CCU00 PENALTY CCU Illegal Substitution 2 yards from CCU04 to CCU02, NO PLAY.

2-G CCU02 No Huddle-Shotgun #5 K.Pace rush middle for 1 yard gain to the CCU01 (#34 W.Gedeon; #93 G.Ransaw).

3-G CCU01 No Huddle-Shotgun #5 K.Pace rush middle for 1 yard gain to the CCU00 TOUCHDOWN, clock 06:26, 1ST DOWN.

R15
CCU03 #10 A.Colandrea pass attempt failed PENALTY UVA Pass Interference (#8 M.Fields) 15 yards from CCU03 to CCU18. NO

CCU03 #10 A.Colandrea pass attempt failed PENALTY UVA Pass Interference (#8 M.Fields) 15 yards from CCU03 to CCU18. NC PLAY.

CCU18 #41 W.Bettridge kick attempt good (H: #38 D.Sparks, LS: #81 P.Bunch)

Virginia 37, Coastal Carolina 10. 5 plays, 92 yards, 02:50

#38 D.Sparks kickoff 65 yards to the CCU00, Touchback.

Coastal Carolina drive starts at 06:26

1-10 CCU25 No Huddle-Shotgun #15 E.Vasko pass complete deep right to #85 K.Karr caught at CCU45, for 65 yards to the UVA10 (#20 P8 J.Sanker), 1ST DOWN.

-G UVA10 No Huddle-Shotgun #15 E.Vasko rush left for 5 yards gain to the UVA05 (#90 J.Carter; #10 B.Smiley III). (05:04) Timeout by CCU.

2-G UVA05 No Huddle-Shotgun #21 S.Price rush middle for 2 yards gain to the UVA03 (#55 A.Britton; #82 K.Butler).

3-G UVA03 No Huddle-Shotgun #15 E.Vasko rush left for 3 yards gain to the UVA00 TOUCHDOWN, clock 04:21, 1ST DOWN.

UVA03 #25 K.Hensley kick attempt good (H: #95 M.West, LS: #48 B.Arnoult).

Virginia 37, Coastal Carolina 17.

4 plays, 75 yards, 02:05

#31 L.Gray kickoff 65 yards to the UVA00, Touchback.

Virginia drive starts at 04:21

1-10 UVA25 No Huddle-Shotgun #10 A.Colandrea rush right for 8 yards gain to the UVA33, out of bounds at UVA33.

2-2 UVA33 No Huddle-Shotgun #28 N. Vaughn rush middle for 5 yards gain to the UVA38 (#93 G.Ransaw), 1ST DOWN.

1-10 UVA38 No Huddle-Shotgun #10 A.Colandrea pass complete short left to #8 M.Fields caught at UVA47, for 14 yards to the CCU48 (#11 M.McDoom), 1ST DOWN.

1-10 CCU48 No Huddle-Shotgun #10 A.Colandrea pass incomplete short left to #8 M.Fields thrown to CCU40 PENALTY CCU Holding (#10 C.Conyer) 10 yards from CCU48 to CCU38, 1ST DOWN. NO PLAY.

1-10 CCU38 No Huddle-Shotgun #10 A.Colandrea pass incomplete short left to #28 N.Vaughn thrown to CCU32.

2-10 CCU38 No Huddle-Shotgun #28 N. Vaughn rush middle for 3 yards gain to the CCU35 (#7 A. Williams; #14 M. Woods).

3-7 CCU35 No Huddle-Shotgun #34 J.Griese rush middle for 2 yards gain to the CCU33 (#55 T.Brown).

4-5 CCU33 No Huddle-Shotgun #10 A.Colandrea sacked for loss of 7 yards to the CCU40 (#36 J.Cash), TURNOVER ON DOWNS. 7 plays, 35 yards, 02:33

Coastal Carolina drive starts at 01:48

1-10 CCU40 No Huddle-Shotgun #15 E.Vasko pass complete short left to #4 B.Graves caught at CCU44, for 20 yards to the UVA40 (#7 P10 J.Jackson), 1ST DOWN.

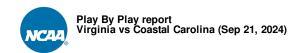
1-10 UVA40 No Huddle-Shotgun #20 C.Washington rush middle for 5 yards gain to the UVA35 (#5 K.Robinson).

2-5 UVA35 No Huddle-Shotgun #15 E.Vasko pass incomplete short right thrown to UVA30 QB hurried by #10 B.Smiley III.

3-5 UVA35 No Huddle-Shotgun #20 C.Washington rush middle for 4 yards gain to the UVA31 (#0 A.Clary; #7 J.Jacksón).

		Time		1st D	owns		Conve	ersions			
Summary	Score	Poss	R	Р	X	Т	3rd	4td	Rushing	Passing	Penalties
Virginia	10	07:56	3	2	2	7	1-3	0-1	14-109	2-3-0-33	1-15
Coastal Carolina	7	07:04	1	3	Ω	4	1-3	0-1	9-28	3-5-0-143	4-32







Antonio Clary

3rd

Chico Bennett Jr.

Qtr Time Scoring Play

0-2

0-2

12:27 UVA - #41 W.Bettridge 45 yd FG, 6-47, 02:33

3rd 06:26 UVA - #5 K.Pace 1 yd rush (#41 W.Bettridge kick), 5-92, 02:50

3rd 04:21 CCU - #15 E. Vasko 3 yd rush (#25 K. Hensley kick), 4-75, 02:05

2

2

0.0

0.0

0.0

0.0

THIRD QUARTER									U	VA				CCI	J	
Score										10				7		
FIRST DOWNS										7				4		
RUSHES-YARDS (NE	ET)								14	-109				9-28	3	
PASSING YDS (NET)								;	33				143	}	
Passes Cmp-Att-Int									2-	-3-0				3-5-	0	
TOTAL OFFENSE PI	LAYS-YAI	RDS							17	-142				14-17	71	
Fumble Returns-Yards	S								()-0				0-0	ŧ	
Punt Returns-Yards									()-0				0-0	,	
Kickoff Returns-Yards	3								()-0				0-0	ŧ	
Interception Returns-	⁄ards								()-0				0-0	,	
Punts (Number-Avg)									0-	0.0				0-0.	0	
Fumbles-Lost									()-0				0-0	,	
Penalties-Yards									1	-15				4-32	2	
Possession Time									07	7:56				07:0	4	
Third-Down Conversion	ns								1	of 3				1 of	3	
Fourth-Down Convers	ions								0	of 1				0 of	1	
Red-Zone Scores-Cha	ances								•	I-1				1-2		
		VIRG	INIA							COAS	TAL C	CAROLI	NA			
Rushing	No.	Gain	Loss	Net	TD	Lg	Avg		Rushing	No.	Gain	Loss	Net	TD	Lg	Avg
Xavier Brown	2	82	0	82	0	75	41.0		Ethan Vasko	4	16	0	16	1	7	4.0
Kobe Pace	5	12	0	12	1	5	2.4		Christian Washington	4	10	0	10	0	5	2.5
Noah Vaughn	2	8	0	8	0	5	4.0		Simeon Price	1	2	0	2	0	2	2.0
Anthony Colandrea	4	18	13	5	0	10	1.2									
Passing	C-A-I	١	/ds T	TD	Long	l	Sack		Passing	C-A-	Y	′ds ¯	TD	Lon	g	Sack
Anthony Colandrea	2-3-0		33	0	19		2	_	Ethan Vasko	3-5-0	1	43	0	65		0
Receiving	TAR	No.	Yards	Y	AC .	TD	Long		Receiving	TAR	No.	Yards	S YA	/C	TD	Long
Tyler Neville	1	1	19	1	4	0	19	_	Kendall Karr	1	1	65	4	5	0	65
Malachi Fields	1	1	14	į	5	0	14		Tray Taylor	2	1	58	6	3	0	58
Noah Vaughn	1	0	0	()	0	0		Bryson Graves	1	1	20	1	6	0	20
Punting	No.	Yds	Avg	Loi	ng	In20	ТВ		Punting	No.	Yds	Avg	Lor	ng	In20	ТВ
Punt Returns	No.		Yards	,	TD	L	_ong		Punt Returns	No.		Yards	•	TD	L	Long
Kick Returns	No.		Yards		TD	L	_ong		Kick Returns	No.		Yards	•	TD	L	Long
Tackles	UA-	A	Total		Sacks		TFL		Tackles	UA-	A	Total	:	Sacks	3	TFL
James Jackson	1-2		3		0.0		0.0	-	Gavin Ransaw	1-1		2		0.0		0.0
Kam Robinson	2-1		3		0.0		0.0		Joah Cash	2-0		2		1.0		1.0
4									14 14 5							

Matthew McDoom

Shane Bruce

1-1

0-2

2

2

0.0

0.0

0.0

0.0 **V-H**

3-0

10-0

10-7



R22

R24

4th Quarter

4-1 UVA31 No Huddle-Shotgun #15 E.Vasko rush right for 4 yards loss to the UVA35 (#15 C.Bennett Jr.), TURNOVER ON DOWNS. 5 plays, 25 yards, 02:00

Virginia d	rive starts	at 14:48
------------	-------------	----------

1-10 UVA35 No Huddle-Shotgun #20 X.Brown rush left for 6 yards gain to the UVA41, End Of Play.

2-4 UVA41 No Huddle-Shotgun #20 X.Brown rush left for 10 yards gain to the CCU49 (#35 B.Brown; #15 Z.Cody), 1ST DOWN. R19

1-10 CCU49 No Huddle-Shotgun #5 K.Pace rush middle for 3 yards gain to the CCU46 (#42 B.Ryan; #49 F.Titikpina).

2-7 CCU46 No Huddle-Shotgun #5 K.Pace rush middle for 6 yards gain to the CCU40 (#35 B.Brown; #49 F.Titikpina)

3-1 CCU40 No Huddle-Shotgun #5 K.Pace rush middle for 3 yards gain to the CCU37 (#6 X.Gordon; #1 S.Bruce), 1ST DOWN.

1-10 CCU37 No Huddle-Shotgun #10 A.Colandrea pass complete deep right to #8 M.Fields caught at CCU00, for 37 yards to the CCU00 P21 TOUCHDOWN, clock 12:12, 1ST DOWN.

CCU03 #10 A.Colandrea pass attempt failed.

Virginia 43, Coastal Carolina 17.

6 plays, 65 yards, 02:36

#38 D.Sparks kickoff 65 yards to the CCU00, Touchback.

Coastal Carolina drive starts at 12:12

- 1-10 CCU25 No Huddle-Shotgun #10 N.Kim pass complete short right to #2 T.Taylor caught at CCU21, for 4 yards to the CCU29 (#4 K.Smith).
- 2-6 CCU29 No Huddle-Shotgun #10 N.Kim pass complete deep left to #0 S.McKie caught at UVA46, for 41 yards to the UVA30 (#0 P11 A.Clary; #16 T.McDonald), 1ST DOWN.
- 1-10 UVA30 No Huddle-Shotgun #10 N.Kim pass incomplete deep left to #0 S.McKie thrown to UVA10.
- 2-10 UVA30 No Huddle-Shotgun #10 N.Kim pass incomplete short right to #25 D.Lloyd thrown to UVA27.
- 3-10 UVA30 No Huddle-Shotgun #10 N.Kim pass complete short right to #9 M.Meiga caught at UVA22, for 12 yards to the UVA18, out of P12 bounds at UVA18, 1ST DOWN.
- 1-10 UVA18 No Huddle-Shotgun #10 N.Kim pass complete short left to #4 B.Graves caught at UVA20, for 2 yards to the UVA16 (#0 A.Clary; #16 T.McDonald).
- 2-8 UVA16 No Huddle-Shotgun #20 C.Washington rush middle for 1 yard gain to the UVA15 (#90 J.Carter).
- 3-7 UVA15 No Huddle-Shotgun #10 N.Kim pass complete short left to #4 B.Graves caught at UVA00, for 15 yards to the UVA00 P13 TOUCHDOWN, clock 09:06, 1ST DOWN.

UVA03 #25 K.Hensley kick attempt good (H: #95 M.West, LS: #48 B.Arnoult).

Virginia 43, Coastal Carolina 24.

8 plays, 75 yards, 03:06

#31 L.Gray kickoff 63 yards to the UVA02 #4 C.Tyree return 16 yards to the UVA18, End Of Play.

Virginia drive starts at 09:00

- 1-10 UVA18 No Huddle-Shotgun #28 N. Vaughn rush middle for 1 yard gain to the UVA19 (#7 A. Williams).
- 2-9 UVA19 No Huddle-Shotgun #28 N.Vaughn rush middle for 2 yards gain to the UVA21 (#36 J.Cash; #34 W.Gedeon).
- 3-7 UVA21 No Huddle-Shotgun #7 T.Muskett rush middle for 9 yards gain to the UVA30, End Of Play, 1ST DOWN.
- 1-10 UVA30 No Huddle-Shotgun #28 N. Vaughn rush middle for 1 yard gain to the UVA31 (#91 E. Johnson; #7 A. Williams).
- 2-9 UVA31 No Huddle-Shotgun #28 N.Vaughn rush left for 3 yards gain to the UVA34 (#47 C.Anokwuru).
- 3-6 UVA34 No Huddle-Shotgun #7 T.Muskett pass complete short left to #9 J.Gibson caught at UVA36, for 6 yards to the UVA40 (#11 P23 M.McDoom), 1ST DOWN.
- 1-10 UVA40 No Huddle-Shotgun #34 J.Griese rush right for 1 yard gain to the UVA41 (#93 G.Ransaw; #49 F.Titikpina).
- 2-9 UVA41 No Huddle-Shotgun #20 X.Brown rush left for 3 yards gain to the UVA44 (#0 J.Powell; #55 T.Brown).
- 3-6 UVA44 No Huddle-Shotgun #7 T.Muskett pass complete short right to #20 X.Brown caught at UVA37, for 4 yards to the UVA48 (#2 C.Eubanks).
- 4-2 UVA48 #38 D.Sparks punt 52 yards to the CCU00, Touchback, TURNOVER ON DOWNS.

9 plays, 30 yards, 05:54 Coastal Carolina drive starts at 03:06

- 1-10 CCU20 No Huddle-Shotgun #10 N.Kim pass incomplete deep right to #17 C.Wright thrown to CCU42.
- 2-10 CCU20 No Huddle-Shotgun #10 N.Kim pass complete short left to #17 C.Wright caught at CCU26, for 6 yards to the CCU26 (#9 J.Jackson) PENALTY UVA Personal Foul (#9 J.Jackson) 15 yards from CCU26 to CCU41, 1ST DOWN.
- 1-10 CCU41 No Huddle-Shotgun #10 N.Kim pass incomplete short right thrown to UVA46 QB hurried by #25 T.Jones.
- 2-10 CCU41 No Huddle-Shotgun #25 D.Lloyd rush middle for 7 yards gain to the CCU48 (#25 T.Jones).
- 3-3 CCU48 No Huddle-Shotgun #10 N.Kim pass incomplete short right to #9 M.Meiga thrown to UVA48.
- 4-3 CCU48 No Huddle-Shotgun #10 N.Kim pass incomplete short right to #25 K.Hensley thrown to CCU50 QB hurried by #7 J.Jackson, TURNOVER ON DOWNS.

6 plays, 28 yards, 01:01

Virginia drive starts at 02:05

- 1-10 CCU48 No Huddle-Shotgun #34 J.Griese rush middle for 3 yards gain to the CCU45 (#12 A.Jones; #93 G.Ransaw).
- 2-7 CCU45 No Huddle-Shotgun #7 T.Muskett rush right for 14 yards gain to the CCU31 (#4 T.Fletcher), 1ST DOWN.
- 1-10 CCU31 No Huddle-Shotgun #34 J.Griese rush left for 12 yards gain to the CCU19 (#12 A.Jones), out of bounds, 1ST DOWN.
- 1-10 CCU19 No Huddle-Shotgun #3 D.Hawthorne rush middle for 12 yards gain to the CCU07 (#35 B.Brown; #12 A.Jones), 1ST DOWN. R26
- 1-G CCU07 Kneel down by Virginia at CCU09 for loss of 2 yards.

5 plays, 39 yards, 02:05

		Time		1st D	owns		Conve	ersions			
Summary	Score	Poss	R	Р	X	Т	3rd	4td	Rushing	Passing	Penalties
Virginia	6	10:41	6	2	0	8	3-4	0-0	17-87	3-3-0-47	1-15
Coastal Carolina	7	04:19	0	3	1	4	2-3	0-2	3-4	6-12-0-80	0-0





FOURTH QUARTE	R							ι	JVA				CCU		
Score									6				7		
FIRST DOWNS									8				4		
RUSHES-YARDS	(NET)							1	7-87				3-4		
PASSING YDS (N	ET)								47				80		
Passes Cmp-Att-Ir	nt							3	-3-0				6-12-0		
TOTAL OFFENSE	PLAYS-YA	RDS						20)-134				15-84		
Fumble Returns-Ya	ards								0-0				0-0		
Punt Returns-Yard	s							(0-0				0-0		
Kickoff Returns-Ya	ards							1	-16				0-0		
Interception Return	s-Yards							(0-0				0-0		
Punts (Number-Av	g)							1-	52.0				0-0.0		
Fumbles-Lost									0-0				0-0		
Penalties-Yards								1	-15				0-0		
Possession Time								10	0:41				04:19		
Third-Down Conver	rsions							3	of 4				2 of 3		
Fourth-Down Conv	ersions							0	of 0				0 of 2		
Red-Zone Scores-0	Chances								0-1				1-1		
		VIRG	INIA						COA	STAL	CAROL	.INA			
Rushing	No.	Gain	Loss	Net	TD	Lg	Avg	Rushing	No.	Gain	Loss	Net	TD	Lg	Avg
Tony Muskett	2	23	0	23	0	14	11.5	Darren Lloyd	1	7	0	7	0	7	7.0
Xavier Brown	3	19	0	19	0	10	6.3	Christian Washington	1	1	0	1	0	1	1.0
Jack Griese	3	16	0	16	0	12	5.3	Ethan Vasko	1	0	4	-4	0	0	-4.0
Kobe Pace	3	12	0	12	0	6	4.0								
									_						

Tony Muskett	2	23	0	23	0	14	11.5
Xavier Brown	3	19	0	19	0	10	6.3
Jack Griese	3	16	0	16	0	12	5.3
Kobe Pace	3	12	0	12	0	6	4.0
Passing	C-A-I	Y	/ds	TD	Lor	ng	Sack
Anthony Colandrea	1-1-0		37	1	37	,	0
Tony Muskett	2-2-0		10	0	6		0
Receiving	TAR	No.	Yard	s Y	AC	TD	Long
Malachi Fields	1	1	37		0	1	37
Jaden Gibson	1	1	6		4	0	6
Xavier Brown	1	1	4		11	0	4
Punting	No.	Yds	Avg	Lo	ng	In20	ТВ
Punting Daniel Sparks	No.	Yds 52	Avg 52.0		ong	In20	TB
						0	
Daniel Sparks	1		52.0		52	0 L	1
Daniel Sparks Punt Returns	1 No.		52.0 Yards		52 TD	0 L	1 .ong
Daniel Sparks Punt Returns Kick Returns	1 No.	52	52.0 Yards Yards		TD	0 L	1 .ong .ong
Daniel Sparks Punt Returns Kick Returns Chris Tyree	1 No. No.	52	52.0 Yards Yards		52 TD TD	0 L	1 .ong .ong
Daniel Sparks Punt Returns Kick Returns Chris Tyree Tackles	No. No. 1 UA-A	52	52.0 Yards Yards 16 Total		TD TD 0 Sack	0 L	ong ong 16 TFL
Daniel Sparks Punt Returns Kick Returns Chris Tyree Tackles Antonio Clary	1 No. No. 1 UA-A 0-2	52	52.0 Yards Yards 16 Total		52 TD TD 0 Sack	0 L	1ongong
Daniel Sparks Punt Returns Kick Returns Chris Tyree Tackles Antonio Clary Trey McDonald	1 No. No. 1 UA-A 0-2 0-2	52	52.0 Yards Yards 16 Total 2 2		52 TD 0 Sack 0.0 0.0	0 L	1ongong

Ethan Vasko	1	0	4	-4	0	0	-4.0
Passing	C-A-	I	Yds	TD	Lo	ng	Sack
Noah Kim	6-12-	0	80	1	4	1	0
Receiving	TAR	No.	Yards	s Y	AC	TD	Long
Bryson Graves	2	2	17		4	1	15
Senika McKie	2	1	41		16	0	41
Malick Meiga	2	1	12		4	0	12
Cameron Wright	2	1	6		0	0	6
Punting	No.	Yds	Avg	Lo	ng	In20	ТВ

Punt Returns	No.	Yards	TD	Long
Kick Returns	No.	Yards	TD	Long
Tackles	UA-A	Total	Sacks	TFL
Avyonne Jones	1-2	3	0.0	0.0
Barry Brown	0-3	3	0.0	0.0
Farradj Titikpina	0-3	3	0.0	0.0
AJ Williams	1-1	2	0.0	0.0
				V-H
and from #10 A Colond	(E 00.00		6.0

Qtr Time Scoring Play 12:12 UVA - #8 M.Fields 37 yd pass from #10 A.Colandrea (#16 T.Neville pass from #10 A.Colandrea failed), 6-65, 02:36 6-0 4th 09:06 CCU - #4 B.Graves 15 yd pass from #10 N.Kim (#25 K.Hensley kick), 8-75, 03:06 6-7



SCORE BY QUARTERS

Team	1st	2nd	3rd	4th	Total
Boston College	7	7	0	0	14
Virginia	0	6	0	18	24

SCORING SUMMARY

Qtr	Time	Scoring Play	V-H
1st	07:38	BCE - #6 J.Skeete 9 yd pass from #1 T.Castellanos (#95 L.Connor kick), 9-78, 05:28	7-0
2nd	13:08	BCE - #88 K.Morales 29 yd pass from #1 T.Castellanos (#95 L.Connor kick), 9-80, 04:31	14-0
2nd	04:46	UVA - #41 W.Bettridge 35 yd FG, 14-39, 08:15	14-3
2nd	00:00	UVA - #41 W.Bettridge 33 yd FG, 11-81, 01:44	14-6
4th	13:29	UVA - #41 W.Bettridge 27 yd FG, 8-51, 02:21	14-9
4th	10:39	UVA - #8 M.Fields 30 yd pass from #10 A.Colandrea (#2 A.Greene Jr. pass from #10 A.Colandrea), 2-50, 00:32	14-17
4th	06:02	UVA - #20 J.Sanker 40 yd fumble return (#41 W.Bettridge kick), 04:37	14-24

TIME DETAILS

Kickoff time: 12:03 PM End of Game: 03:08 PM Total elapsed: 03:04

OFFICIALS

Referee: Riley Johnson Umpire: Troy Riley Linesman: Josiah Ford Line judge: Kirk Lewis Back judge: Michael Defee Field judge: Michael McCarthy Side judge: Aaron Hochuli Center judge: Josh Fath Replay Official: Rimas Kozica

WEATHER

Weather: Sunny 74 F Wind: North 5 mph



FULL GAME

BOSTON COLLEGE

RUSHING		No.	Gain	Loss	Net	TD	Lg	Avg
Turbo Richard		9	53	2	51	0	20	5.7
Jayden McGowan		2	13	0	13	0	7	6.5
Treshaun Ward		4	8	0	8	0	3	2.0
Kye Robichaux		4	4	2	2	0	3	0.5
Thomas Castellanos		10	19	28	-9	0	6	-0.9
	Totals:	29	97	32	65	0	20	2.2

PASSING	C-A-I	Yds	TD	Long	Sack
Thomas Castellanos	22-30-2	254	2	34	3
Totals:	22-30-2	254	2	34	3

RECEIVING	TAR	No.	Yards	YAC	TD	Long
Lewis Bond	8	7	79	27	0	31
Jaedn Skeete	8	6	59	12	1	14
Kamari Morales	5	5	77	50	1	34
Jeremiah Franklin	3	2	11	4	0	7
Reed Harris	3	1	27	0	0	27
John Montague	1	1	1	3	0	1
Jerand Bradley	1	0	0	0	0	0
Totals:	29	22	254	96	2	34

PUNTING	No.	Yds	Avg	Lo	ng	In20	ТВ		
Ivan Zivenko			4	161	40.2	4	4	2	0
	Tot	als:	4	161	40.2	4	4	2	0
RETURNS		Puni	nt Kicke			f	I	nterce	pt
	No	Yds	Lg	No	Yds	Lg	No	Yds	Lg
Cameron Martinez	1	13	13	0	0	0	0	0	0
Totals:	1	13	13	0	0	0	0	0	0

FIELD GOAL	LS Qtr	Time	Dist	Result

KICKOFFS	No.	Yard	s .	Avg	ТВ	ОВ
Liam Connor	3	133		44.3	0	0
ALL-PURPOSE	Rush	Rcv	KR	PR	IR	Total
Lewis Bond	0	79	0	0	0	79
Kamari Morales	0	77	0	0	0	77
Jaedn Skeete	0	59	0	0	0	59
Turbo Richard	51	0	0	0	0	51

FUMBLES

Boston College - Thomas Castellanos 2-1

Virginia - None

RUSHING			No.	Gain	Lo	oss	Net	TD	Lç	3	Avg
Kobe Pace			19	86		3	83	0	22	2	4.4
Anthony Colandrea			8	28		5	23	0	11	1	2.9
Xavier Brown			5	22		0	22	0	7		4.4
Grady Brosterhous			1	1		0	1	0	1		1.0
TEAM			2	0		2	-2	0	0		-1.0
Kameron Courtney			2	0		6	-6	0	0		-3.0
	Tota	ls:	37	137	-	16	121	0	22	2	3.3
PASSING			C-	A-I	Υ	ds	TD	Lo	ng	S	ack
Anthony Colandrea			15-	26-0	1	79	1	3	80		2
Tony Muskett			1-	1-0	1	10	0	1	0		0
Malachi Fields			1-	1-0	2	29	0	2	29		0
	Tot	als:	17-	28-0	2	18	1	3	80		2
RECEIVING			TAF	No.	. ١	Yard	s Y/	AC	TD	L	ong
Malachi Fields			7	4		63	9	9	1		30
JR Wilson			6	4		44	-	1	0		18
Andre Greene Jr.			6	4		25	Ę	5	0		10
Tyler Neville			3	2		36	2	5	0		19
Kobe Pace			2	1		29	()	0		29
Xavier Brown			1	1		16	1	1	0		16
Kameron Courtney			2	1		5	7	7	0		5
Jaden Gibson			1	0		0	()	0		0
	Tot	als:	28	17	'	218	5	8	1		30
PUNTING			No.	Yd	S.	Avg	Lo	ng	In20)	ТВ
PUNTING Daniel Sparks			No.	Yd :		Avg 52.0	Lo i		In20) 	TB
	Tota	als:	3	1	3		6	2)	
	Tota	als:	3 3	150	6 6	52.0	6: 6 :	2 2	0	+	0 0
Daniel Sparks	Tota		3 3 nt	150 150	6 Ki	52.0 52.0	6: 6 :	2 2	0 0 Inter	cel	0 0
Daniel Sparks		Pu	3 3 nt s Lg	150 150 No	6 Ki	52.0 52.0 ickof	6: 6:	2 2	0 0 Inter	cep	0 0 pt
Daniel Sparks RETURNS	No	Pu Yd	3 nt s Lg	150 150 No	6 Ki	52.0 52.0 ickof Yds	6: 6: f Lg	2 2 No	0 0 Inter	cep ls	0 0 pt Lg
Daniel Sparks RETURNS Ethan Davies	No	Pu Yd	3 3 nt s Lg 3 0	150 150 No	6 Ki	52.0 52.0 ickof Yds	6: 6: f Lg	2 2 2 No	0 0 Inter	cep ls	0 0 pt Lg
Daniel Sparks RETURNS Ethan Davies Antonio Clary	No 1 0	Pu Yd 13	3 3 nnt s Lg 0 0	150 150 No.	6 Ki	52.0 52.0 ickof Yds 0 5	65 6 5 Lg 0 5	2 2 No 0 0	0 0 Inter	cep is	0 0 pt Lg 0 0
Daniel Sparks RETURNS Ethan Davies Antonio Clary Tyler Neville	No 1 0 0	Pu Yd 13 0 0	3 3 nt s Lg 3 0 0	150 150 No. 3 0 1 1	6 Ki	52.0 52.0 ickof Yds 0 5 6	65 f Lg 0 5 6	2 2 No 0 0 0	0 0 nter 0 0 0 0 0 0 0 0 0 0 0 0 0 0 0 0 0 0 0	cepls	0 0 pt Lg 0 0 0
Daniel Sparks RETURNS Ethan Davies Antonio Clary Tyler Neville Chico Bennett Jr.	No 1 0 0 0	13 0 0	3 3 nt s Lg 0 0 0 0 0	150 150 No 3 0 1 1 0 0	6 Ki	52.0 52.0 ickof Yds 0 5 6 0	65 f Lg 0 5 6	2 No 0 0 1	0 0 1 0 0 0 1	cepls	0 0 pt Lg 0 0 0
Daniel Sparks RETURNS Ethan Davies Antonio Clary Tyler Neville Chico Bennett Jr. Kendren Smith	No 1 0 0 0 0 0 0	13 0 0 0	3 3 nt s Lg 0 0 0 0 0	150 150 No 3 0 1 1 0 0	6 Ki	52.0 52.0 ickof Yds 0 5 6 0 0 11	65 f Lg 0 5 6 0 0	2 No 0 0 0 1 1 2	0 0 nter 0 0 0 0 0 1 20 2 2	cepls	0 0 pt Lg 0 0 0 1 26 26
Daniel Sparks RETURNS Ethan Davies Antonio Clary Tyler Neville Chico Bennett Jr. Kendren Smith Totals:	No 1 0 0 0 0 0 0	13 0 0 0	3 3 nt s Lg 0 0 0 0 0 13 13	150 150 Nd 1 1 0 0 0 3 2	6 Ki	52.0 52.0 ickof Yds 0 5 6 0 0 11 ne	65 f Lg 0 5 6 0 0 6	2 No 0 0 0 1 1 2	0 0 Inter-	cells)) 6	0 0 pt Lg 0 0 0 1 26 26 It
Daniel Sparks RETURNS Ethan Davies Antonio Clary Tyler Neville Chico Bennett Jr. Kendren Smith Totals: FIELD GOALS	No 1 0 0 0 0 0 0	13 0 0 0	3 3 nnt s Lg 3 0 0 0 0 0 0 0 0 0 0 0 0 0 0 0 0 0 0 0	150 150 Nd 1 1 1 0 0 0 0 0 0 0 0 0 0 0 0 0 0 0 0	S Ki	52.0 52.0 ickof Yds 0 5 6 0 0 11 ne	65 f Lg 0 5 6 0 0 Characteristics 6 Dist	2 No 0 0 0 1 1 2	0 0 0 0 0 0 0 0 0 0 0 0 0 0 0 0 0 0 0	cepls)) 6 7	0 0 pt Lg 0 0 0 1 26 26 It D
Daniel Sparks RETURNS Ethan Davies Antonio Clary Tyler Neville Chico Bennett Jr. Kendren Smith Totals: FIELD GOALS Will Bettridge	No 1 0 0 0 0 0 0	13 0 0 0	3 3 3 nnt s Lg s Lg 0 0 0 0 0 0 0 0 0 0 0 0 0 0 0 0 0 0 0	150 No. 1 1 1 1 1 1 1 1 1 1 1 1 1 1 1 1 1 1 1	6 Ki Ki Ki Tim	52.0 52.0 52.0 50 60 00 11 ne 46	65 f Lg 0 5 6 0 0 6 Dist	2 No 0 0 0 1 1 2	0 0 0 0 0 0 0 0 0 0 0 0 0 0 0 0 0 0 0	cep is)) 6 7	0
Daniel Sparks RETURNS Ethan Davies Antonio Clary Tyler Neville Chico Bennett Jr. Kendren Smith Totals: FIELD GOALS Will Bettridge Will Bettridge	No 1 0 0 0 0 0 0	13 0 0 0	3 3 3 nnt s Lg 3 0 0 0 0 0 0 0 0 0 0 0 0 0 0 0 0 0 0 0	150 150 150 150 150 150 150 150 150 150	6 Ki Ki O N Tim 04:4	52.0 52.0 52.0 ickof 7/ds 0 5 6 0 0 11 ne 46 000 29	66 66 67 6 6 6 6 6 6 6 6 6 6 6 6 6 6 6	2 No 0 0 0 1 1 2	0 0 0 CCCCCCCCCCCCCCCCCCCCCCCCCCCCCCCC		0
Daniel Sparks RETURNS Ethan Davies Antonio Clary Tyler Neville Chico Bennett Jr. Kendren Smith Totals: FIELD GOALS Will Bettridge Will Bettridge Will Bettridge	No 1 0 0 0 0 0 0	13 0 0 0	3 3 3 13 0 0 0 0 0 0 2 0 2 10 4th	150 150 150 150 150 150 150 150 150 150	6 Ki Ki Ki V V	52.0 52.0 52.0 ickof Yds 0 5 6 0 0 11 ne 46 00 29 54	66 6 6 6 6 6 6 6 6 6 6 6 6 6 6 6 6 6 6	2 No 0 0 0 1 1 2 :	0 0 0 0 0 0 0 0 0 0 0 0 0 0 0 0 0 0 0		0
Daniel Sparks RETURNS Ethan Davies Antonio Clary Tyler Neville Chico Bennett Jr. Kendren Smith Totals: FIELD GOALS Will Bettridge Will Bettridge Will Bettridge Will Bettridge Will Bettridge	No 1 0 0 0 0 0 0	13 0 0 0	3 3 3 3 13 13 10 0 0 0 0 0 0 0 0	150 150 150 150 150 150 150 150 150 150	Film 04:4	52.0 52.0 52.0 5 6 0 0 11 ne 46 00 229 54	66 67 68 69 69 69 69 69 69 69 69 69 69 69 69 69	22 No No 0 0 0 1 1 2 :	0 0 0 0 0 0 0 0 0 0 0 0 0 0 0 0 0 0 0		0 0 0 0 0 0 0 1 26 26 1t D D D D D ED
RETURNS Ethan Davies Antonio Clary Tyler Neville Chico Bennett Jr. Kendren Smith Totals: FIELD GOALS Will Bettridge Will Bettridge Will Bettridge Will Bettridge KICKOFFS	No 1 0 0 0 0 0 0	13 0 0 0	3 3 3 13 0 0 0 0 0 0 2 0 2 12 2 12 14 14 14 No.	150 No. 3 0 0 1 1 1 1 0 0 0 0 0 0 0 0 0 0 0 0 0	Fim 04:4 00:0 13:2 7 7 7	52.0 52.0 52.0 5 6 0 0 11 ne 46 00 29 54 ds	66 66 66 66 66 66 66 66 66 66 66 66 66	2 No	0 0 0 0 0 0 0 0 0 0 0 0 0 0 0 0 0 0 0	Cept Sept Composition	0 0 0 0 0 0 0 0 1 26 1t D D D D D D D D D D D D D D D D D D
RETURNS Ethan Davies Antonio Clary Tyler Neville Chico Bennett Jr. Kendren Smith Totals: FIELD GOALS Will Bettridge Will Bettridge Will Bettridge Will Bettridge Will Bettridge KICKOFFS Daniel Sparks	No 1 0 0 0 0 0 0	13 0 0 0	3 3 3 13 0 0 0 0 0 0 0 0 2 10 2 10 10	150 No. 3 0 0 0 0 0 0 0 0 0 0 0 0 0 0 0 0 0 0	6 Ki K	52.0 52.0 52.0 5 6 0 0 11 ne 46 00 29 54 ds	66 66 66 66 66 66 66 66 66 66 66 66 66	22 No 0 0 0 1 1 2 ::	0 0 ntern Y 0 0 0 0 0 0 0 0 0	cepiss in the control of the contro	0 0 0 0 0 0 0 0 1 26 1 D D D D D D D D D D D D D D D D D D
RETURNS Ethan Davies Antonio Clary Tyler Neville Chico Bennett Jr. Kendren Smith Totals: FIELD GOALS Will Bettridge Will Bettridge Will Bettridge Will Bettridge Will Bettridge KICKOFFS Daniel Sparks ALL-PURPOSE	No 1 0 0 0 0 0 0	13 0 0 0	3 3 3 13 3 0 0 0 0 0 0 2 12 12 12 14 14 14 14 15 15 15 16 17 18 18 18 18 18 18 18 18 18 18 18 18 18	150 150 150 150 150 150 150 150 150 150	Fim 04:4 00:0 13:2 03:5 7 ard 308	52.0 52.0 ickof Yds 0 5 6 0 0 11 ne 46 00 29 54 ds KF	66 67 68 60 60 60 60 60 60 61.66 61.66	No No O O O O O O O O O O	0 0 0 0 0 0 0 0 0 0 0 0 0 0 0 0 0 0 0	Cep SEE T Cep T	0 0 0 pt Lg 0 0 1 26 26 lt D D D O D O D 1 1 0 0 1 1 0 0 1 1 0 0 0 1
RETURNS Ethan Davies Antonio Clary Tyler Neville Chico Bennett Jr. Kendren Smith Totals: FIELD GOALS Will Bettridge Will Bettridge Will Bettridge Will Bettridge Will Bettridge KICKOFFS Daniel Sparks ALL-PURPOSE Kobe Pace	No 1 0 0 0 0 0 0	13 0 0 0	3 3 3 3 13 3 0 0 0 0 0 0 0 0	150 1 150 1 1 1 1 1 1 1 1 1 1 1 1 1 1 1	Film 04:44 00:00 13:25 308 8cv 29	52.0 52.0 ickof Yds 0 5 6 0 0 11 ne 46 000 29 554 ds KF	66 66 66 66 66 66 66 66 66 66 66 66 66	22 No 0 0 0 1 1 2 2	0 0 0 0 0 0 0 0 0 0 0 0 0 0 0 0 0 0 0	Cells (Cells	0 0 0 0 0 0 1 26 26 lt D D D D D D D D D D D D D D D D D D



FULL GAME	BCE	UVA
FIRST DOWNS	17	21
Rushing	6	8
Passing	11	10
Penalty	0	3
NET YARDS RUSHING	65	121
Rushing Attempts	29	37
Average Per Rush	2.2	3.3
Rushing Touchdowns	0	0
Yards Gained Rushing	97	137
Yards Lost Rushing	32	16
NET YARDS PASSING	254	218
Completions-Attempts-Int	22-30-2	17-28-0
Average Per Attempt	8.5	7.8
Average Per Completion	11.5	12.8
Passing Touchdowns	2	1
TOTAL OFFENSE YARDS	319	339
Total offense plays	59	65
Average Gain Per Play	5.4	5.2
Fumbles: Number-Lost	2-1	0-0
Penalties: Number-Yards	8-85	5-28
PUNTS-YARDS	4-161	3-156
Average Yards Per Punt	40.2	52.0
Net Yards Per Punt	37	47.7
Inside 20	2	0
50+ Yards	0	1
Touchbacks	0	0
Fair catch	2	2
KICKOFF-YARDS	3-133	5-308
Average Yards Per Kickoff	44.3	61.6
Net Yards Per Kickoff	40.7	38
Touchbacks	0	4
Fair Catch Yards	0	0
Punt returns: Number-Yards-TD	1-13-0	1-13-0
Average Per Return	13.0	13.0
Kickoff returns: Number-Yds-TD	0-0-0	2-11-0
Average Per Return	0.0	5.5
nterceptions: Number-Yds-TD	0-0-0	2-27-0
Fumble Returns: Number-Yds-TD	0-0-0	1-40-1
Miscellaneous Yards	0	0
Possession Time	30:28	29:32
1st Quarter	10:10	04:50
2nd Quarter	04:54	10:06
3rd Quarter	06:28	08:32
4th Quarter	08:56	06:04
Third-Down Conversions	6-13	7-16
Fourth-Down Conversions	1-2	1-2
Red-Zone Scores-Chances	1-1	3-5
Touchdowns	1	0
Field goals	0	3
Sacks By: Number-Yards	2-5	3-14
Sacks by: Number-Yards PAT Kicks	2-5 2-2	1-1
PH'S Conversions	0-0	1-1
Field Goals	0-0	3-4
Points off Turnover	0	15



FULL GAME

BOSTON COLLEGE

#	Name	Solo	Ast	Total	Sacks-Yds	TFL-Yds	FF	FR-Yds	Int-Yds	BrUp	Blks	QBH
6	Donovan Ezeiruaku	7	3	10	1.0-3	2.0-5	0	0-0	0-0	0	0	0
20	KP Price	4	6	10	0.0-0	0.5-1	0	0-0	0-0	1	0	0
96	Cam Horsley	1	7	8	0.0-0	0.5-1	0	0-0	0-0	0	0	0
4	Neto Okpala	4	2	6	0.0-0	1.0-4	0	0-0	0-0	0	0	0
13	Max Tucker	3	1	4	0.0-0	0.0-0	0	0-0	0-0	0	0	0
15	Quintavious Hutchins	2	2	4	1.0-2	1.5-2	0	0-0	0-0	0	0	1
91	George Rooks	1	3	4	0.0-0	0.0-0	0	0-0	0-0	0	0	0
5	Kam Arnold	1	3	4	0.0-0	0.0-0	0	0-0	0-0	0	0	0
24	Amari Jackson	2	1	3	0.0-0	0.0-0	0	0-0	0-0	0	0	0
93	Owen Stoudmire	0	3	3	0.0-0	0.0-0	0	0-0	0-0	0	0	1
28	Carter Davis	1	1	2	0.0-0	0.0-0	0	0-0	0-0	2	0	0
88	Sed McConnell	1	1	2	0.0-0	0.5-1	0	0-0	0-0	0	0	0
33	Owen McGowan	1	1	2	0.0-0	0.0-0	0	0-0	0-0	0	0	0
1	Daveon Crouch	0	2	2	0.0-0	0.0-0	0	0-0	0-0	1	0	0
7	Sione Hala	1	0	1	0.0-0	0.0-0	0	0-0	0-0	0	0	0
46	Bryant Worrell	1	0	1	0.0-0	0.0-0	0	0-0	0-0	0	0	0
70	Ozzy Trapilo	1	0	1	0.0-0	0.0-0	0	0-0	0-0	0	0	0
1	Thomas Castellanos	1	0	1	0.0-0	0.0-0	0	0-0	0-0	0	0	0
25	Jamareeh Jones	0	1	1	0.0-0	0.0-0	0	0-0	0-0	0	0	0
30	Omar Thornton	0	1	1	0.0-0	0.0-0	0	0-0	0-0	0	0	0
29	Cameron Martinez	0	1	1	0.0-0	0.0-0	0	0-0	0-0	0	0	0
14	Jalon Williams	0	1	1	0.0-0	0.0-0	0	0-0	0-0	0	0	0
	Totals	32	40	72	2.0-5	6.0-14	0	0-0	0-0	4	0	2

# Name		Solo	Ast	Total	Sacks-Yds	TFL-Yds	FF	FR-Yds	Int-Yds	BrUp	Blks	QBH
5 Kam Robinson		6	2	8	1.0-2	1.0-2	0	0-0	0-0	0	0	0
0 Antonio Clary		4	3	7	0.0-0	0.0-0	0	0-0	0-0	0	0	0
7 James Jackson		3	4	7	1.0-4	1.0-4	0	0-0	0-0	0	0	0
20 Jonas Sanker		4	2	6	0.0-0	0.0-0	0	1-40	0-0	0	0	0
3 Corey Thomas, Jr.		2	4	6	0.0-0	0.0-0	0	0-0	0-0	0	0	0
82 Kameron Butler		3	2	5	1.0-8	1.0-8	1	0-0	0-0	0	0	0
4 Kendren Smith		2	3	5	0.0-0	0.5-1	0	0-0	1-26	1	0	0
9 Jermarian Jackson	1	2	2	4	0.0-0	0.0-0	0	0-0	0-0	1	0	0
55 Anthony Britton		1	3	4	0.0-0	0.5-1	0	0-0	0-0	1	0	0
90 Jahmeer Carter		2	0	2	0.0-0	0.0-0	0	0-0	0-0	0	0	1
15 Chico Bennett Jr.		1	1	2	0.0-0	0.0-0	0	0-0	1-1	0	0	0
25 Terrell Jones		0	2	2	0.0-0	0.5-1	0	0-0	0-0	0	0	1
10 Ben Smiley III		1	0	1	0.0-0	0.0-0	0	0-0	0-0	0	0	0
96 Bryce Carter		1	0	1	0.0-0	0.0-0	0	0-0	0-0	0	0	0
16 Trey McDonald		0	1	1	0.0-0	0.5-1	0	0-0	0-0	0	0	0
18 Michael Diatta		0	1	1	0.0-0	0.0-0	0	0-0	0-0	0	0	0
	Totals	32	30	62	3.0-14	5.0-18	1	1-40	2-27	3	0	2



BOSTON COLLEGE

VIRGINIA

Pos	##	OFFENSE	Pos	##	OFFENSE
QB	1	Castellanos, Thomas	QB	10	Colandrea, Anthony
WR	11	Bond, Lewis	TE	16	Neville, Tyler
TE	17	Franklin, Jeremiah	WR	2	Greene Jr., Andre
RB	27	Richard, Turbo	RB	5	Pace, Kobe
WR	4	Harris, Reed	OL	51	Furnish, Ty
OL	65	Taylor, Logan	OL	52	Boley, McKale
OL	66	Kendall, Drew	OL	54	Steen, Blake
OL	67	Conley, Jack	OL	55	Stevens, Brian
OL	70	Trapilo, Ozzy	OL	77	Josey, Noah
OL	71	Bowry, Jude	WR	8	Fields, Malachi
TE	88	Morales, Kamari	WR	85	Courtney, Kameron
Pos	##	DEFENCE	Pos	##	DECENCE
Pos	##	DEFENSE Crough Dayloon	Pos	##	DEFENSE Clary Antonio
LB	1	Crouch, Daveon	S	0	Clary, Antonio
LB DB	1 13	Crouch, Daveon Tucker, Max	S DE	0 15	Clary, Antonio Bennett Jr., Chico
LB DB DB	1 13 20	Crouch, Daveon Tucker, Max Price, KP	S DE S	0 15 20	Clary, Antonio Bennett Jr., Chico Sanker, Jonas
LB DB DB	1 13 20 24	Crouch, Daveon Tucker, Max Price, KP Jackson, Amari	S DE S CB	0 15 20 29	Clary, Antonio Bennett Jr., Chico Sanker, Jonas Shine, Kempton
LB DB DB	1 13 20	Crouch, Daveon Tucker, Max Price, KP	S DE S	0 15 20	Clary, Antonio Bennett Jr., Chico Sanker, Jonas
LB DB DB	1 13 20 24	Crouch, Daveon Tucker, Max Price, KP Jackson, Amari	S DE S CB	0 15 20 29	Clary, Antonio Bennett Jr., Chico Sanker, Jonas Shine, Kempton
LB DB DB DB DB	1 13 20 24 28	Crouch, Daveon Tucker, Max Price, KP Jackson, Amari Davis, Carter	S DE S CB S	0 15 20 29 3	Clary, Antonio Bennett Jr., Chico Sanker, Jonas Shine, Kempton Thomas, Jr., Corey
LB DB DB DB DB DB	1 13 20 24 28 3	Crouch, Daveon Tucker, Max Price, KP Jackson, Amari Davis, Carter Johnson, Khari	S DE S CB S LB	0 15 20 29 3 5	Clary, Antonio Bennett Jr., Chico Sanker, Jonas Shine, Kempton Thomas, Jr., Corey Robinson, Kam
LB DB DB DB DB DB DB DB	1 13 20 24 28 3 4	Crouch, Daveon Tucker, Max Price, KP Jackson, Amari Davis, Carter Johnson, Khari Okpala, Neto	S DE S CB S LB	0 15 20 29 3 5	Clary, Antonio Bennett Jr., Chico Sanker, Jonas Shine, Kempton Thomas, Jr., Corey Robinson, Kam Britton, Anthony
LB DB DB DB DB DB DB LB	1 13 20 24 28 3 4 5	Crouch, Daveon Tucker, Max Price, KP Jackson, Amari Davis, Carter Johnson, Khari Okpala, Neto Arnold, Kam	S DE S CB S LB DT LB	0 15 20 29 3 5 55 7	Clary, Antonio Bennett Jr., Chico Sanker, Jonas Shine, Kempton Thomas, Jr., Corey Robinson, Kam Britton, Anthony Jackson, James

Boston College

0-Ward, Treshaun, 14-Williams, Jalon, 15-Hutchins, Quintavious, 17-Kolenge, Edwin, 18-Turner, Ryan, 2-McGowan, Jayden, 25-McDonald, Jordan, 25-Jones, Jamareeh, 26-Torrence, Syair, 29-Martinez, Cameron, 30-Thornton, Omar, 33-McGowan, Owen, 35-Zivenko, Ivan, 35-McShane, Ashton, 44-Faoa, Palaie, 45-Marinaro, Joe, 46-Worrell, Bryant, 5-Robichaux, Kye, 53-Allick, Dwayne, 54-Zabal, Juan, 55-Williams, Kwan, 58-Mickow, Ryan, 6-Skeete, Jaedn, 62-Hess, Otto, 7-Hala, Sione, 72-Funke, Jack, 79-Cline, Kevin, 8-Montague, John, 83-McLaughlin, Luke, 85-Brunelle, Jay, 88-McConnell, Sed, 9-Griffin, Josiah, 9-Bradley, Jerand, 93-Stoudmire, Owen, 95-Connor, Liam

Virginia

10-Smiley III, Ben, 16-McDonald, Trey, 17-Coleman, TyLyric, 18-Diatta, Michael, 19-Brosterhous, Grady, 20-Brown, Xavier, 25-Jones, Terrell, 26-Hardy, Caleb, 26-Davies, Ethan, 27-Baker-Booker, Trent, 29-Lane Jr., Davis, 3-Hawthorne, Donte, 30-Minter, Ethan, 31-Gaffney, Micah, 32-Danley, Landon, 38-Sparks, Daniel, 4-Smith, Kendren, 41-Bettridge, Will, 44-Wood Jr., Sackett, 44-Jones, Dorian, 6-Wilson, JR, 60-Patterson, Charlie, 68-Witmer, Jack, 7-Muskett, Tony, 71-Nnanna, Ugonna, 81-Bunch, Payton, 83-Twitty, Dakota, 9-Gibson, Jaden, 96-Carter, Bryce



BOSTON COLLEGE

			Drive	Started		Drive	Consu	med	
Team	Qtr	Spot	Time	Obtained	Spot	Time	How lost	PI - Yds	TOP
BCE	1st	BCE22	13:06	Punt	UVA00	07:38	*TOUCHDOWN	9 - 78	05:28
BCE		BCE27	06:11	Punt	BCE30	04:08	Punt	3 - 3	02:03
BCE		BCE20	02:39	Punt	UVA00	13:08	*TOUCHDOWN	9 - 80	04:31
BCE	2nd	BCE35	04:46	Kickoff	UVA38	01:44	Punt	7 - 30	03:02
BCE	3rd	BCE25	15:00	Kickoff	BCE39	11:22	Punt	6 - 14	03:38
BCE		BCE02	03:40	Downs	BCE31	00:50	Punt	5 - 29	02:50
BCE	4th	BCE25	13:29	Kickoff	BCE49	11:11	Interception	5 - 24	02:18
BCE		BCE25	10:39	Kickoff	BCE40	06:02	Fumble	8 - 15	04:37
BCE		BCE25	06:02	Kickoff	BCE34	04:51	Downs	4 - 9	01:11
BCE		BCE29	03:54	FieldGoalMissed	BCE49	03:04	Interception	3 - 20	00:50

Boston College	Q1	Q2	Q3	Q4	H1	H2	Total
Time of possession	10:10	04:54	06:28	08:56	15:04	15:24	30:28
3rd down conversions	3-5	1-2	1-3	1-3	4-7	2-6	6-13
Average field position	BCE23	BCE35	BCE14	BCE26	BCE26	BCE22	BCE24
4th down conversions	1-1	0-0	0-0	0-1	1-1	0-1	1-2

		Drive Started				Drive I	Consu	med	
Team	Qtr	Spot	Time	Obtained	Spot	Time	How lost	PI - Yds	TOP
UVA	1st	UVA20	14:55	Kickoff	UVA29	13:06	Punt	4 - 9	01:49
UVA		UVA25	07:38	Kickoff	UVA24	06:11	Punt	31	01:27
UVA		UVA27	04:08	Punt	UVA35	02:39	Punt	3 - 8	01:29
UVA	2nd	UVA43	13:01	Kickoff	BCE18	04:46	*FIELD GOAL	14 - 39	08:15
UVA		UVA03	01:44	Punt	BCE16	00:00	*FIELD GOAL	11 - 81	01:44
UVA	3rd	UVA17	11:22	Punt	BCE02	03:40	Downs	15 - 81	07:42
UVA		UVA40	00:50	Punt	BCE09	13:29	*FIELD GOAL	8 - 51	02:21
UVA	4th	UVA50	11:11	Interception	BCE00	10:39	*TOUCHDOWN	2 - 50	00:32
UVA		BCE34	04:51	Downs	BCE29	03:54	Missed FG	4 - 5	00:57
UVA		BCE37	03:04	Interception	BCE11	00:00	End of half	5 - 26	03:04

Virginia	Q1	Q2	Q3	Q4	H1	H2	Total
Time of possession	04:50	10:06	08:32	06:04	14:56	14:36	29:32
3rd down conversions	0-3	4-6	3-5	0-2	4-9	3-7	7-16
Average field position	UVA24	UVA23	UVA29	BCE40	UVA24	UVA47	UVA35
4th down conversions	0-0	1-1	0-1	0-0	1-1	0-1	1-2





			Drive	Started		Drive	Consumed		
Team	Qtr	Spot	Time	Obtained	Spot	Time	How lost	PI - Yds	TOP
UVA	1st	UVA20	14:55	Kickoff	UVA29	13:06	Punt	4 - 9	01:49
BCE		BCE22	13:06	Punt	UVA00	07:38	*TOUCHDOWN	9 - 78	05:28
UVA		UVA25	07:38	Kickoff	UVA24	06:11	Punt	31	01:27
BCE		BCE27	06:11	Punt	BCE30	04:08	Punt	3 - 3	02:03
UVA		UVA27	04:08	Punt	UVA35	02:39	Punt	3 - 8	01:29
BCE		BCE20	02:39	Punt	UVA00	13:08	*TOUCHDOWN	9 - 80	04:31
UVA	2nd	UVA43	13:01	Kickoff	BCE18	04:46	*FIELD GOAL	14 - 39	08:15
BCE		BCE35	04:46	Kickoff	UVA38	01:44	Punt	7 - 30	03:02
UVA		UVA03	01:44	Punt	BCE16	00:00	*FIELD GOAL	11 - 81	01:44
BCE	3rd	BCE25	15:00	Kickoff	BCE39	11:22	Punt	6 - 14	03:38
UVA		UVA17	11:22	Punt	BCE02	03:40	Downs	15 - 81	07:42
BCE		BCE02	03:40	Downs	BCE31	00:50	Punt	5 - 29	02:50
UVA		UVA40	00:50	Punt	BCE09	13:29	*FIELD GOAL	8 - 51	02:21
BCE	4th	BCE25	13:29	Kickoff	BCE49	11:11	Interception	5 - 24	02:18
UVA		UVA50	11:11	Interception	BCE00	10:39	*TOUCHDOWN	2 - 50	00:32
BCE		BCE25	10:39	Kickoff	BCE40	06:02	Fumble	8 - 15	04:37
BCE		BCE25	06:02	Kickoff	BCE34	04:51	Downs	4 - 9	01:11
UVA		BCE34	04:51	Downs	BCE29	03:54	Missed FG	4 - 5	00:57
BCE		BCE29	03:54	FieldGoalMissed	BCE49	03:04	Interception	3 - 20	00:50
UVA		BCE37	03:04	Interception	BCE11	00:00	End of half	5 - 26	03:04



R6

1st Quarter

Boston College wins toss and defers; UVA will receive; BCE will defend South end-zone.

(15:00) #95 L.Connor kickoff 50 yards to the UVA15 #0 A.Clary return 5 yards to the UVA20 (#25 J.Jones; #30 O.Thornton).

Virginia drive starts at 14:55

1-10 UVA20 (14:55) No Huddle-Shotgun #10 A.Colandrea pass complete short left to #8 M.Fields caught at UVA25, for 10 yards to the UVA30 (#1 D.Crouch; #91 G.Rooks), 1ST DOWN.

1-10 UVA30 (14:27) No Huddle-Shotgun #10 A.Colandrea sacked for loss of 3 yards to the UVA27 (#6 D.Ezeiruaku).

- 2-13 UVA27 (13:50) No Huddle-Shotgun #5 K.Pace rush middle for 2 yards gain to the UVA29 (#96 C.Horsley; #4 N.Okpala).
 3-11 UVA29 (13:16) No Huddle-Shotgun #10 A.Colandrea pass incomplete short right to #8 M.Fields thrown to UVA38 broken up by #28 C.Davis.
- 4-11 UVA29 (13:11) #38 D.Sparks punt 49 yards to the BCE22 fair catch by #29 C.Martinez at BCE22.

4 plays, 9 yards, 01:49

Boston College drive starts at 13:06

- 1-10 BCE22 (13:03) Shotgun #27 T.Richard rush right for 4 yards gain to the BCE26 (#55 A.Britton).
- 2-6 BCE26 (12:21) Shotgun #1 T.Castellanos rush middle for 5 yards gain to the BCE31 (#90 J.Carter).
- 3-1 BCE31 (11:35) Shotgun #1 T.Castellanos pass complete short right to #11 L.Bond caught at BCE35, for 5 yards to the BCE36 (#20 P1 J.Sanker), 1ST DOWN.
- 1-10 BCE36 (11:03) Snotgun #1 T.Castellanos pass complete short left to #88 K.Morales caught at BCE34, for 1 yard to the BCE37 (#5 K.Robinson).
- 2-9 BCE37 (10:22) Shotgun #1 T.Castellanos pass complete short left to #6 J.Skeete caught at BCE42, for 6 yards to the BCE43 (#9 J.Jackson), out of bounds.
- 3-3 BCE43 (09:43) Shotgun #1 T.Castellanos pass complete short middle to #6 J.Skeete caught at UVA45, for 12 yards to the UVA45 P2 (#7 J.Jackson), 1ST DOWN.
- 1-10 UVA45 (09:05) Shotgun #1 T.Castellanos pass complete short middle to #88 K.Morales caught at UVA30, for 34 yards to the UVA11 P3 (#0 A.Clary), 1ST DOWN.
- 1-10 UVA11 (08:25) Shotgun #0 T.Ward rush middle for 2 yards gain to the UVA09 (#5 K.Robinson; #0 A.Clary).
- 2-8 UVA09 (07:44) Shotgun #1 T.Castellanos pass complete short right to #6 J.Skeete caught at UVA07, for 9 yards to the UVA00 P4 TOUCHDOWN, clock 07:38, 1ST DOWN.
 - UVA03 #95 L.Connor kick attempt good (H: #83 L.McLaughlin, LS: #46 B.Worrell).

Boston College 7, Virginia 0.

9 plays, 78 yards, 05:28

(07:38) Timeout.

(07:38) #95 L.Connor kickoff 40 yards to the UVA25 fair catch by #16 T.Neville at UVA25.

Virginia drive starts at 07:38

- 1-10 UVA25 (07:37) No Huddle-Shotgun #10 A.Colandrea sacked for loss of 2 yards to the UVA23 (#15 Q.Hutchins).
- 2-12 UVA23 (07:05) No Huddle-Shotgun #5 K.Pace rush left for 1 yard gain to the UVA24 (#6 D.Ezeiruaku; #96 C.Horsley).
- 3-11 UVA24 (06:28) No Huddle-Shotgun #10 A.Colandrea pass incomplete deep left to #8 M.Fields thrown to UVA48 broken up by #28 C.Davis.
- 4-11 UVA24 (06:22) #38 D.Sparks punt 62 yards to the BCE14 #29 C.Martinez return 13 yards to the BCE27 (#4 K.Smith).

3 plays, -1 yards, 01:27

3 plays, 3 yards, 02:03

Boston College drive starts at 06:11

(06:11) Timeout.

- 1-10 BCE27 (06:11) Shotgun #1 T.Castellanos pass complete short right to #6 J.Skeete caught at BCE30, for 4 yards to the BCE31 (#4 K.Smith).
- 2-6 BCE31 (05:34) Shotgun #0 T.Ward rush right for 1 yard gain to the BCE32 (#7 J.Jackson; #20 J.Sanker), out of bounds.
- 3-5 BCE32 (04:54) Shotgun #1 T.Castellanos sacked for loss of 2 yards to the BCE30 (#5 K.Robinson).
- 4-7 BCE30 (04:13) #35 l.Zivenko punt 43 yards to the UVA27 fair catch by #0 A.Clary at UVA27.

Virginia drive starts at 04:08

(04:06) Timeout.

- 1-10 UVA27 (04:05) No Huddle-Shotgun #20 X.Brown rush middle for 2 yards gain to the UVA29 (#1 D.Crouch; #93 O.Stoudmire).
- 2-8 UVA29 (03:33) No Huddle-Shotgun #10 A.Colandrea pass incomplete short left to #6 J.Wilson thrown to UVA42 broken up by #1
- 3-8 UVA29 (03:24) No Huddle-Shotgun #10 A.Colandrea rush middle for 6 yards gain to the UVA35 (#28 C.Davis; #93 O.Stoudmire).
- 4-2 UVA35 (02:44) #38 D.Sparks punt 45 yards to the BCE20 fair catch by #29 C.Martinez at BCE20.

 3 plays, 8 yards, 01:29

Boston College drive starts at 02:39

- 1-10 BCE20 (02:38) Shotgun #1 T.Castellanos pass complete deep left to #4 R.Harris caught at BCE47, for 27 yards to the BCE47 (#3 P5 C.Thomas, Jr.), 1ST DOWN.
- 1-10 BCE47 (02:05) Shotgun #1 T.Castellanos pass complete short left to #11 L.Bond caught at UVA48, for 7 yards to the UVA46 (#7 J.Jackson).
- 2-3 UVA46 (01:33) Shotgun #5 K.Robichaux rush middle for 2 yards loss to the UVA48 (#55 A.Britton; #25 T.Jones).
- 3-5 UVA48 (00:58) Shotgun #2 J.McGowan rush right for 7 yards gain to the UVA41 (#0 A.Clary), out of bounds, 1ST DOWN.
- 1-10 UVA41 (00:22) Shotgun #0 T.Ward rush middle for 2 yards gain to the UVA39 (#55 A.Britton; #3 C.Thomas, Jr.).

(13:52) Timeout by BCE.

		Time		1st D	owns		Conve	ersions			
Summary	Score	Poss	R	Р	X	Т	3rd	4td	Rushing	Passing	Penalties
Boston College	7	10:10	1	5	0	6	3-4	0-0	8-17	9-9-0-105	0-0
Virginia	0	04:50	0	1	0	1	0-3	0-0	6-6	1-4-0-10	0-0



FIRST QUARTER								BCE UVA
Score								7 0
FIRST DOWNS								6 1
RUSHES-YARDS (NE	Τ)							8-17 6-6
PASSING YDS (NET)								105 10
Passes Cmp-Att-Int								9-9-0 1-4-0
TOTAL OFFENSE PL	AYS-Y	ARDS						17-122 10-16
Fumble Returns-Yards								0-0 0-0
Punt Returns-Yards								1-13 0-0
Kickoff Returns-Yards								0-0 1-5
Interception Returns-Y	ards							0-0 0-0
Punts (Number-Avg)								1-43.0 3-52.0
Fumbles-Lost								0-0 0-0
Penalties-Yards								0-0 0-0
Possession Time								10:10 04:50
Third-Down Conversion	ns							3 of 4 0 of 3
Fourth-Down Conversion	ons							0 of 0 0 of 0
Red-Zone Scores-Char	nces							1-1 0-0
	BOS	STON C	OLLEG	iΕ				VIRGINIA
Rushing	No.	Gain	Loss	Net	TD	Lg	Avg	Rushing No. Gain Loss Net TD Lg Av
Jayden McGowan	1	7	0	7	0	7	7.0	Kobe Pace 2 3 0 3 0 2 1.5
Treshaun Ward	3	5	0	5	0	2	1.7	Xavier Brown 1 2 0 2 0.0 2 2.0
Turbo Richard	1	4	0	4	0	4	4.0	Anthony Colandrea 3 6 5 1 0 6 0.3
Thomas Costellanes	0	_	2	2	Λ	_	1 5	

Rushing	No.	Gain	Loss	Net	TD	Lg	Avg
Jayden McGowan	1	7	0	7	0	7	7.0
Treshaun Ward	3	5	0	5	0	2	1.7
Turbo Richard	1	4	0	4	0	4	4.0
Thomas Castellanos	2	5	2	3	0	5	1.5
Passing	C-A-I	,	Yds	TD	Long	j	Sack
Thomas Castellanos	9-9-0	,	105	1	34		1
Receiving	TAR	No.	Yard	s YA	C	TD	Long
Jaedn Skeete	4	4	31	9)	1	12
Kamari Morales	2	2	35	2:	2	0	34
Lewis Bond	2	2	12	3	}	0	7
Reed Harris	1	1	27	C)	0	27
Punting	No.	Yds	Avg	Lor	ıg	In20	ТВ
Ivan Zivenko	1	43	43.0	43	3	0	0
Punt Returns	No.		Yards	•	ΓD	L	ong
Cameron Martinez	1	•	13		0	•	13
Kick Returns	No.		Yards	•	ΓD	L	ong

Tackles	UA-A	Total	Sacks	TFL
Cam Horsley	0-2	2	0.0	0.0
Daveon Crouch	0-2	2	0.0	0.0
Donovan Ezeiruaku	1-1	2	1.0	1.0
Owen Stoudmire	0-2	2	0.0	0.0
Qtr Time Scoring Pla	ıy			

Passing	C-A-I	Y	ds TD	Lo	ng	Sack
Anthony Colandrea	1-4-0	1-4-0 10		1	0	2
Receiving	TAR	No.	Yards	YAC	TD	Long
Malachi Fields	3	1	10	5	0	10
JR Wilson	1	0	0	0	0	0

Punting	No.	Yds	Avg	Long	In20	ТВ
Daniel Sparks	3	156	52.0	62	0	0
Punt Returns	No		Yards	TD	Lo	na

Kick Returns	No.	Yards	TD	Long
Antonio Clary	1	5	0	5
Tackles	UA-A	Total	Sacks	TFL
Anthony Britton	1-2	3	0.0	0.5
Antonio Clary	2-1	3	0.0	0.0
James Jackson	2-1	3	0.0	0.0
Kam Robinson	2-1	3	1.0	1.0
				V-H

1st 07:38 BCE - #6 J.Skeete 9 yd pass from #1 T.Castellanos (#95 L.Connor kick), 9-78, 05:28

7-0



R9

R10

R6

R7

2nd Quarter

2-8	UVA39	(15:00) Shotgun #1	T.Castellanos pass complete short left to #8 J.Montague caught at UVA41, for 1 yard to the UVA38 (#82	2
		K.Butler).		

3-7 UVA38 (14:22) Shotgun #1 T.Castellanos rush middle for 6 yards gain to the UVA32 (#0 A.Clary).

(13:52) Timeout by BCE.

4-1 UVA32 (13:52) Shotgun #5 K.Robichaux rush middle for 3 yards gain to the UVA29 (#90 J.Carter), 1ST DOWN. R7
1-10 UVA29 (13:15) Shotgun #1 T.Castellanos pass complete short left to #88 K.Morales caught at UVA23, for 29 yards to the UVA00 P8

TOUCHDOWN, clock 13:08, 1ST DOWN.
UVA03 #95 L.Connor kick attempt good (H: #83 L.McLaughlin, LS: #46 B.Worrell)

Boston College 14, Virginia 0.

9 plays, 80 yards, 04:31

(13:08) #95 L.Connor kickoff 43 yards to the UVA22 #16 T.Neville return 6 yards to the UVA28 (#7 S.Hala) PENALTY BCE Face Mask (#28 C.Davis) 15 yards from UVA28 to UVA43.

Virginia drive starts at 13:01

- 1-10 UVA43 (12:59) No Huddle-Shotgun #10 A.Colandrea rush middle for 6 yards gain to the UVA49 (#88 S.McConnell).
- 2-4 UVA49 (12:41) No Huddle-Shotgun #5 K.Pace rush left for 2 yards gain to the BCE49 (#15 Q.Hutchins).
- 3-2 BCE49 (12:06) No Huddle-Shotgun #5 K.Pace rush middle for 4 yards gain to the BCE45 (#20 K.Price; #6 D.Ezeiruaku), 1ST R2 DOWN.
- 1-10 BCE45 (11:27) No Huddle-Shotgun #5 K.Pace rush right for 0 yards to the BCE45 (#5 K.Arnold; #96 C.Horsley).
- 2-10 BCE45 (10:51) No Huddle-Shotgun #5 K.Pace rush left for 2 yards gain to the BCE43 (#96 C.Horsley; #15 Q.Hutchins).
- 3-8 BCE43 PENALTY BCE Delay Of Game 5 yards from BCE43 to BCE38. NO PLAY.
- 3-3 BCE38 (10:16) No Huddle-Śnotgun #5 K.Pace rush middle for 3 yards gain to the BCE35 (#6 D.Ezeiruaku) PENALTY UVA Holding 10 yards from BCE38 to BCE48. NO PLAY.
- 3-13 BCE48 (09:51) No Huddle-Shotgun #10 A.Colandrea pass complete short left to #20 X.Brown caught at BCE43, for 16 yards to the P3 BCE32 (#20 K.Price), 1ST DOWN.
- 1-10 BCE32 PENALTY UVA False Start (#54 B.Steen) 5 yards from BCE32 to BCE37. NO PLAY.
- 1-15 BCE37 (09:16) No Huddle-Shotgun #10 A.Colandrea rush left for 3 yards gain to the BCE34 (#4 N.Okpala).
- 2-12 BCE34 (08:39) No Huddle-Shotgun #5 K.Pace rush left for 4 yards gain to the BCE30 (#91 G.Rooks).
- 3-8 BCE30 (07:58) No Huddle-Shotgun #10 A.Colandrea pass complete short middle to #2 A.Greene Jr. caught at BCE27, for 7 yards to the BCE23 (#20 K.Price; #24 A.Jackson).
- 4-1 BCE23 (07:17) No Huddle-Shotgun #19 G.Brosterhous rush middle for 1 yard gain to the BCE22 (#4 N.Okpala), 1ST DOWN. R4 (06:45) Timeout.
- 1-10 BCE22 (06:38) No Huddle-Shotgun #85 K.Courtney rush left for 4 yards loss to the BCE26 (#4 N.Okpala).
- 2-14 BCE26 (05:58) No Huddle-Shotgun #10 A.Colandrea pass complete short middle to #2 A.Greene Jr. caught at BCE16, for 10 yards to the BCE16, End Of Play.
- 3-4 BCE16 (05:26) No Huddle-Shotgun #5 K.Pace rush middle for 2 yards loss to the BCE18 (#20 K.Price; #88 S.McConnell).
- 4-6 BCE18 (04:46) #41 W.Bettridge field goal attempt from 35 yards GOOD (H: #38 D.Sparks, LS: #81 P.Bunch), clock 04:46.

Boston College 14, Virginia 3.

14 plays, 39 yards, 08:15 (04:46) #38 D.Sparks kickoff 48 yards to the BCE17, out of bounds at BCE17.

Boston College drive starts at 04:46

- 1-10 BCE35 (04:46) Shotgun #27 T.Richard rush right for 20 yards gain to the UVA45 (#5 K.Robinson), 1ST DOWN.
- 1-10 UVA45 (04:06) Shotgun #27 T.Richard rush middle for 9 yards gain to the UVA36 (#0 A.Clary).
- UVA36 (03:31) Shotgun #1 T.Castellanos rush left for 0 yards to the UVA36 (#5 K.Robinson).
 UVA36 (02:52) Shotgun #27 T.Richard rush middle for 2 yards gain to the UVA34 (#10 B.Smiley III), 1ST DOWN.
- 1-10 UVA34 (02:14) Shotgun #1 T.Castellanos pass incomplete short left to #17 J.Franklin thrown to UVA17.
- 2-10 UVA34 (02:09) Shotgun #1 T.Castellanos rush middle for 1 yard gain to the UVA33 (#82 K.Butler).
- (02:00) Timeout.
- 3-9 UVA33 (01:59) Shotgun #1 T.Castellanos pass incomplete short left to #6 J.Skeete thrown to UVA20 broken up by #4 K.Smith.
- 4-9 UVA33 PENALTY BČE Delay Of Game 5 yards from UVA33 to UVA38. NO PLAY.
- 4-14 UVA38 (01:52) #35 I.Zivenko punt 32 yards to the UVA06 PENALTY UVA Holding (#7 J.Jackson) 3 yards from UVA06 to UVA03, TURNOVER ON DOWNS.

Virginia drive starts at 01:44

1-10 UVA03 (01:43) No Huddle-Shotgun #5 K.Pace rush middle for 1 yard gain to the UVA04 (#6 D.Ezeiruaku).

(01:40) Timeout by BCE.

2-9 UVA04 (01:40) No Huddlé-Shotgun #10 A.Colandrea pass incomplete short left to #83 D.Twitty thrown to UVA07 broken up by #24 X5 A.Jackson PENALTY BCE Targeting (#3 K.Johnson) 15 yards from UVA04 to UVA19, 1ST DOWN. NO PLAY.

7 plays, 30 yards, 03:02

Boston College #3 K.Johnson has been disqualified.

- 1-10 UVA19 (01:31) No Huddle-Shotgun #10 A.Colandrea pass complete short left to #6 J.Wilson caught at UVA23, for 5 yards to the UVA24 (#24 A.Jackson).
- 2-5 UVA24 (01:11) No Huddle-Shotgun #10 A.Colandrea pass complete short right to #8 M.Fields caught at UVA28, for 4 yards to the UVA28 (#13 M.Tucker).
- (01:06) Timeout by UVA.
 3-1 UVA28 (01:05) No Huddle-Shotgun #5 K.Pace rush middle for 2 yards gain to the UVA30 (#20 K.Price; #91 G.Rooks), 1ST DOWN.
- 1-10 UVA30 (00:57) No Huddle-Shotgun #10 A.Colandrea pass incomplete short middle to #9 J.Gibson thrown to UVA36 QB hurried by #93 O.Stoudmire.
- 2-10 UVA30 (00:52) No Huddle-Shotgun #10 A.Colandrea pass incomplete short right to #5 K.Pace thrown to UVA34.
- 3-10 UVA30 (00:49) No Huddle-Shotgun #10 A.Colandrea rush left for 11 yards gain to the UVA41 (#29 C.Martinez; #91 G.Rooks), 1ST DOWN.
- 1-10 UVA41 (00:32) No Huddle-Shotgun #7 T.Muskett pass complete short right to #6 J.Wilson caught at BCE49, for 10 yards to the BCE49 (#13 M.Tucker), 1ST DOWN.
- 1-10 BCE49 (00:21) No Huddle-Shotgun #10 A.Colandrea pass complete short right to #6 J.Wilson caught at BCE31, for 18 yards to the P9 BCE31, End Of Play, 1ST DOWN.
- 1-10 BCE31 (00:09) No Huddle-Shotgun #10 A.Colandrea pass incomplete short right thrown to BCE20 PENALTY BCE Personal Foul X10





(#88 S.McConnell) 15 yards from BCE31 to BCE16, 1ST DOWN. NO PLAY.

(00:09) Timeout by UVA.

1-10 BCE16 (00:08) No Huddle-Shotgun #10 A.Colandrea pass incomplete short left to #2 A.Greene Jr. thrown to BCE00 QB hurried by #15 Q.Hutchins.

2-10 BCE16 (00:00) #41 W.Bettridge field goal attempt from 33 yards GOOD (H: #38 D.Sparks, LS: #81 P.Bunch), clock 00:00.

Boston College 14, Virginia 6.

11 plays, 81 yards, 01:44

		Time		1st D	owns		Conve	ersions			
Summary	Score	Poss	R	Р	X	Т	3rd	4td	Rushing	Passing	Penalties
Boston College	7	04:54	3	1	0	4	1-3	1-1	7-41	2-4-0-30	5-55
Virginia	6	10:06	4	3	2	9	4-6	1-1	13-30	7-10-0-70	3-18



Qtr Time Scoring Play

2nd 04:46 UVA - #41 W.Bettridge 35 yd FG, 14-39, 08:15 2nd 00:00 UVA - #41 W.Bettridge 33 yd FG, 11-81, 01:44 Date: Oct 05, 2024 Site: Charlottesville, Virginia Stadium: Scott Stadium Attendance: 38285

V-H

7-0

7-3

7-6

SECOND QUARTER									BCE				UVA		
Score									7				6		
FIRST DOWNS									4				9		
RUSHES-YARDS (NE	T)								7-41				13-30)	
PASSING YDS (NET)									30				70		
Passes Cmp-Att-Int									2-4-0				7-10-)	
TOTAL OFFENSE PL	AYS-YAI	RDS							11-71				23-10	0	
Fumble Returns-Yards									0-0				0-0		
Punt Returns-Yards									0-0				0-0		
Kickoff Returns-Yards									0-0				1-6		
Interception Returns-Y	ards								0-0				0-0		
Punts (Number-Avg)									1-32.0				0-0.0)	
Fumbles-Lost									0-0				0-0		
Penalties-Yards									5-55				3-18		
Possession Time									04:54				10:06	6	
Third-Down Conversion	ns								1 of 3				4 of 6	3	
Fourth-Down Conversion	ons								1 of 1				1 of ⁻		
Red-Zone Scores-Cha	nces								0-0				2-2		
	BOS	TON (COLLEG	ìΕ						VIRG	INIA				
Rushing	No.	Gain	Loss	Net	TD	Lg	Avg	Rushing	No.	Gain	Loss	Net	TD	Lg	Αv
Turbo Richard	3	31	0	31	0	20	10.3	Anthony Colandrea	3	20	0	20	0	11	6.7
Thomas Castellanos	3	7	0	7	0	6	2.3	Kobe Pace	8	15	2	13	0	4	1.6
Kye Robichaux	1	3	0	3	0	3	3.0	Grady Brosterhous	1	1	0	1	0	1	1.0
								Kameron Courtney	1	0	4	-4	0	0	-4.0
Passing	C-A-I	١ ١	/ds ·	TD	Long		Sack	Passing	C-A-I	Y	'ds T	D	Long	I	Sack
Thomas Castellanos	2-4-0)	30	1	29		0	Anthony Colandrea	6-9-0	(60	0	18		0
								Tony Muskett	1-1-0		10	0	10		0
Receiving	TAR	No.	Yards	Y	AC T	D.	Long	Receiving	TAR	No.	Yards	YA	C	TD	Long
Kamari Morales	1	1	29	2	23	1	29	JR Wilson	3	3	33	1		0	18
John Montague	1	1	1	;	3	0	1	Andre Greene Jr.	3	2	17	4	ļ	0	10
Jeremiah Franklin	1	0	0		0	0	0	Xavier Brown	1	1	16	1	1	0	16
Jaedn Skeete	1	0	0	(0	0	0	Malachi Fields	1	1	4	()	0	4
Punting	No.	Yds	Avg	Lo	ng I	n20	ТВ	Punting	No.	Yds	Avg	Lor	ng	In20	ТВ
Ivan Zivenko	1	32	32.0	3	2	1	0								
Punt Returns	No.		Yards		TD	L	ong.	Punt Returns	No.		Yards		TD	L	ong
Kick Returns	No.		Yards		TD	L	ong.	Kick Returns	No.		Yards		TD	L	.ong
								Tyler Neville	1		6		0		6
Tackles	UA-	A	Total		Sacks		TFL	Tackles	UA-	A	Total		Sacks		TFL
KP Price	1-4		5		0.0		0.5	Antonio Clary	2-0		2		0.0		0.0
George Rooks	1-2		3		0.0		0.0	Kam Robinson	2-0		2		0.0		0.0
Neto Okpala	3-0		3		0.0		1.0	Kameron Butler	2-0		2		0.0		0.0
Amari Jackson	1-1		2		0.0		0.0	Ben Smiley III	1-0		1		0.0		0.0
								-,							



13:08 BCE - #88 K.Morales 29 yd pass from #1 T.Castellanos (#95 L.Connor kick), 9-80, 04:31

R11

R13

3rd Quarter

(15:00) #38 D.Sparks kickoff 65 yards to the BCE00, Touchback.

Boston C	College	drive	starts	at	15:00
----------	---------	-------	--------	----	-------

- 1-10 BCE25 (15:00) Shotgun #5 K.Robichaux rush middle for 1 yard gain to the BCE26 (#7 J.Jackson; #5 K.Robinson).
- 2-9 BCE26 (14:24) Shotgun #1 T.Castellanos pass complete short right to #88 K.Morales caught at BCE30, for 7 yards to the BCE33 (#5 K.Robinson).
- 3-2 BCE33 (13:46) Shotgun #1 T.Castellanos pass complete short left to #11 L.Bond caught at BCE38, for 5 yards to the BCE38 (#3 P11 C.Thomas, Jr.; #0 A.Clary), 1ST DOWN.

 (13:32) Timeout.

6 plays, 14 yards, 03:38

- 1-10 BCE38 (13:25) Shotgun #27 T.Richard rush left for 2 yards loss to the BCE36 (#4 K.Smith; #16 T.McDonald).
- 2-12 BCE36 (12:49) Shotgun #1 T.Castellanos pass complete short left to #17 J.Franklin caught at BCE40, for 7 yards to the BCE43 (#20 J.Sanker), out of bounds.
- 3-5 BCE43 (12:07) Shotgun #1 T.Castellanos sacked for loss of 4 yards to the BCE39 (#7 J.Jackson).
- 4-9 BCE39 (11:28) #35 I.Zivenko punt 44 yards to the UVA17 fair catch by #26 E.Davies at UVA17.

Virginia drive starts at 11:22

- 1-10 UVA17 (11:21) No Huddle-Shotgun #20 X.Brown rush middle for 7 yards gain to the UVA24 (#24 A.Jackson).
- 2-3 UVA24 (10:43) No Huddle-Shotgun #20 X.Brown rush middle for 5 yards gain to the UVA29 (#20 K.Price), 1ST DOWN.
- 1-10 UVA29 (10:09) No Huddle-Shotgun #10 A.Colandrea rush left for 10 yards gain to the UVA39 (#1 D.Crouch), out of bounds PENALTY UVA Illegal Formation 5 yards from UVA29 to UVA24. NO PLAY.
- 1-15 UVA24 (09:44) No Huddle-Shotgun #10 A.Colandrea pass incomplete short middle to #16 T.Neville thrown to UVA22.
- 2-15 UVA24 (09:41) No Huddle-Shotgun #10 A.Colandrea rush left for 2 yards gain to the UVA26 (#5 K.Arnold; #4 N.Okpala) PENALTY UVA Holding declined.
- 3-13 UVA26 (09:15) No Huddle-Shotgun #10 A.Colandrea pass complete short middle to #8 M.Fields caught at UVA41, for 19 yards to P12 the UVA45 (#6 D.Ezeiruaku; #20 K.Price), 1ST DOWN.
- 1-10 UVA45 (08:55) No Huddle-Shotgun #10 A.Colandrea pass complete short right to #2 A.Greene Jr. caught at UVA47, for 2 yards to the UVA47, End Of Play.
- 2-8 UVA47 (08:33) No Huddle-Shotgun #5 K.Pace rush middle for 12 yards gain to the BCE41 (#28 C.Davis), 1ST DOWN.
- 1-10 BCE41 (08:07) No Huddle-Shotgun #20 X.Brown rush middle for 3 yards gain to the BCE38 (#93 O.Stoudmire; #5 K.Arnold).
- 2-7 BCE38 (07:37) No Huddle-Shotgun #85 K.Courtney rush right for 2 yards loss to the BCE40 (#6 D.Ezeiruaku)
- 3-9 BCE40 (06:53) No Huddle-Shotgun #10 A.Colandrea pass complete short left to #16 T.Neville caught at BCE34, for 19 yards to the P14 BCE21 (#20 K.Price), 1ST DOWN.
- 1-10 BCE21 (06:26) No Huddle-Śhotgun #10 A.Colandrea pass complete short middle to #6 J.Wilson caught at BCE10, for 11 yards to P15 the BCE10 (#20 K.Price), 1ST DOWN.
- 1-G BCE10 (05:49) No Huddle-Shotgun #10 A.Colandrea rush middle for 0 yards to the BCE10 (#6 D.Ezeiruaku).
- 2-G BCE10 (05:15) No Huddle-Shotgun #5 K.Pace rush middle for 2 yards gain to the BCE08 (#6 D.Ezeiruaku).
- 3-G BCE08 (04:31) No Huddle-Shotgun #10 A.Colandrea pass complete short left to #2 A.Greene Jr. caught at BCE03, for 6 yards to the BCE02 (#13 M.Tucker).
 (03:45) Timeout by UVA.
- 4-G BCE02 (03:43) No Huddle-Shotgun #10 A.Colandrea pass incomplete short left to #2 A.Greene Jr. thrown to BCE00 broken up by #20 K.Price, TURNOVER ON DOWNS.

15 plays, 81 yards, 07:42

Boston College drive starts at 03:40

- (03:40) Timeout.
- 1-10 BCE02 (03:37) Shotgun #5 K.Robichaux rush middle for 0 yards to the BCE02 (#15 C.Bennett Jr.).
- 2-10 BCE02 (02:59) Shotgun #1 T.Castellanos pass complete short left to #11 L.Bond caught at BCE21, for 31 yards to the BCE33 (#0 P12 A.Clary; #9 J.Jackson), 1ST DOWN.
- 1-10 BCE33 (02:30) Shotgun #1 T.Castellanos sacked for loss of 8 yards to the BCE25 (#82 K.Butler), fumble by #1 T.Castellanos recovered by BCE #17 J.Franklin at BCE25, End Of Play.
- 2-18 BCE25 (01:45) Shotgun #1 T.Castellanos pass incomplete short right to #6 J.Skeete thrown to BCE38 QB hurried by #90 J.Carter.
- 3-18 BCE25 (01:40) Shotgun #1 T.Castellanos rush right for 6 yards gain to the BCE31 (#20 J.Sanker).
- 4-12 BCE31 (01:00) #35 I.Zivenko punt 42 yards to the UVA27 #26 E.Davies return 13 yards to the UVA40 (#46 B.Worrell), out of bounds.

5 plays, 29 yards, 02:50

Virginia drive starts at 00:50

- 1-10 UVA40 (00:49) No Huddle-Shotgun #8 M.Fields pass complete deep right to #5 K.Pace caught at BCE31, for 29 yards to the BCE31, End Of Play, 1ST DOWN.
- 1-10 BCE31 (00:20) No Huddle-Shotgun #10 A.Colandrea pass incomplete deep right to #6 J.Wilson thrown to BCE10.
- 2-10 BCE31 (00:18) No Huddle-Shotgun #10 A.Colandrea pass incomplete short right to #8 M.Fields thrown to BCE25.
- 3-10 BCE31 (00:15) No Huddle-Shotgun #10 A.Colandrea pass complete short right to #16 T.Neville caught at BCE26, for 17 yards to the BCE14 (#4 N.Okpala), out of bounds, 1ST DOWN.

		Time		1st D	owns		Conve	ersions			
Summary	Score	Poss	R	Р	X	Т	3rd	4td	Rushing	Passing	Penalties
Boston College	0	06:28	0	2	0	2	1-3	0-0	67	4-5-0-50	0-0
Virginia	0	08:32	2	5	0	7	3-4	0-1	8-29	7-11-0-103	1-5



THIRD QUARTER	BCE	UVA
Score	0	0
FIRST DOWNS	2	7
RUSHES-YARDS (NET)	67	8-29
PASSING YDS (NET)	50	103
Passes Cmp-Att-Int	4-5-0	7-11-0
TOTAL OFFENSE PLAYS-YARDS	11-43	19-132
Fumble Returns-Yards	0-0	0-0
Punt Returns-Yards	0-0	1-13
Kickoff Returns-Yards	0-0	0-0
Interception Returns-Yards	0-0	0-0
Punts (Number-Avg)	2-43.0	0-0.0
Fumbles-Lost	1-0	0-0
Penalties-Yards	0-0	1-5
Possession Time	06:28	08:32
Third-Down Conversions	1 of 3	3 of 4
Fourth-Down Conversions	0 of 0	0 of 1
Red-Zone Scores-Chances	0-0	1-2

BO	ST	()	u ('n	11	F	ìF

Rushing	No.	Gain	Loss	Net	TD	Lg	Avg
Kye Robichaux	2	1	0	1	0	1	0.5
Jeremiah Franklin	0	0	0	0	0	0	0.0
Turbo Richard	1	0	2	-2	0	0	-2.0
Thomas Castellanos	3	6	12	-6	0	6	-2.0
Passing	C-A-I		Yds	TD	Long		Sack
Thomas Castellanos	4-5-0		50	0	31		2

Receiving	TAR	No.	Yards	YAC	TD	Long
Lewis Bond	2	2	36	12	0	31
Kamari Morales	1	1	7	3	0	7
Jeremiah Franklin	1	1	7	3	0	7
Jaedn Skeete	1	0	0	0	0	0
Punting	No.	Yds	Avg	Long	In20	ТВ
Ivan Zivenko	2	86	43.0	44	1	0
Punt Returns	No.		Yards	TD	L	.ong

Kick Returns	No.	Yards	TD	Long
Tackles	UA-A	Total	Sacks	TFL
Donovan Ezeiruaku	3-1	4	0.0	1.0
KP Price	3-1	4	0.0	0.0
Kam Arnold	0-2	2	0.0	0.0
Neto Okpala	1-1	2	0.0	0.0
Qtr Time Scoring Pla	ay			

		_					
Rushing	No.	Gain	Loss	Net	TD	Lg	Avg
Xavier Brown	3	15	0	15	0	7	5.0
Kobe Pace	2	14	0	14	0	12	7.0
Anthony Colandrea	2	2	0	2	0	2	1.0
Kameron Courtney	1	0	2	-2	0	0	-2.0
Passing	C-A	I	Yds	TD	Long	9	Sack
Anthony Colandrea	6-10	-0	74	0	19		0
Malachi Fields	1-1-	0	29	0	29		0
Receiving	TAR	No.	Yard	s YA	C	TD	Long
Tyler Neville	3	2	36	2	5	0	19
Andre Greene Jr.	3	2	8	1		0	6
Kobe Pace	1	1	29	()	0	29
Malachi Fields	2	1	19	4	ļ	0	19
Punting	No.	Yds	Avg	Lor	ng	In20	ТВ

Punt Returns	No.	Yards	TD	Long
Ethan Davies	1	13	0	13
Kick Returns	No.	Yards	TD	Long
Tackles	UA-A	Total	Sacks	TFL
Antonio Clary	0-2	2	0.0	0.0
James Jackson	1-1	2	1.0	1.0
Jonas Sanker	2-0	2	0.0	0.0
Kam Robinson	1-1	2	0.0	0.0
				V-H



4th Quarter

- 1-10 BCE14 (14:58) No Huddle-Shotgun #20 X.Brown rush right for 5 yards gain to the BCE09 (#6 D.Ezeiruaku).
- BCE09 PENALTY UVA False Start (#52 M.Boley) 5 yards from BCE09 to BCE14. NO PLAY.
- 2-10 BCE14 (14:14) No Huddle-Shotgun #10 A.Colandrea pass incomplete short left to #85 K.Courtney thrown to BCE00.
- (14:09) No Huddle-Shotgun #10 A.Colandrea pass complete short left to #85 K.Courtney caught at BCE16, for 5 yards to 3-10 BCE14 the BCE09 (#96 C.Horsley).

BCE09 (13:31) #41 W.Bettridge field goal attempt from 27 yards GOOD (H: #38 D.Sparks, LS: #81 P.Bunch), clock 13:29

Boston College 14, Virginia 9. 8 plays, 51 yards, 02:21

(13:29) Timeout.

(13:29) #38 D.Sparks kickoff 65 yards to the BCE00, Touchback.

Boston College drive starts at 13:29

- 1-10 BCF25 (13:28) Shotgun #27 T.Richard rush middle for 4 yards gain to the BCE29 (#96 B.Carter).
- (12:55) Shotgun #2 J.McGowan rush left for 6 yards gain to the BCE35 (#7 J.Jackson; #82 K.Butler), 1ST DOWN. BCE29 R13
- 1-10 BCE35 (12:15) Shotgun #0 T.Ward rush middle for 3 yards gain to the BCE38 (#55 A.Britton; #4 K.Smith).
- (11:41) Shotgun #1 T.Castellanos pass complete short right to #11 L.Bond caught at BCE49, for 11 yards to the BCE49 (#9 2-7 BCE38 P14 J.Jackson), 1ST DOWN.
- 1-10 BCE49 (11:14) Shotgun #1 T.Castellanos pass intercepted by #15 C.Bennett Jr. at UVA49 broken up by #55 A.Britton #15 C.Bennett Jr. return 1 yard to the UVA50 (#70 O.Trapilo).

5 plays, 24 yards, 02:18

Virginia drive starts at 11:11

- 1-10 UVA50 (11:09) No Huddle-Shotgun #5 K.Pace rush middle for 20 yards gain to the BCE30 (#20 K.Price; #14 J.Williams), 1ST **R18** DOWN.
- 1-10 BCE30 (10:44) No Huddle-Shotgun #10 A.Colandrea pass complete deep left to #8 M.Fields caught at BCE00, for 30 yards to the P19 BCE00 TOUCHDOWN, člock 10:39, 1ST DOWN.
 - BCE03 #2 A.Greene Jr. pass attempt Successful.

Boston College 14, Virginia 17.

2 plays, 50 yards, 00:32

(10:39) #38 D.Sparks kickoff 65 yards to the BCE00, Touchback.

Boston College drive starts at 10:39

- 1-10 BCE25 (10:37) Shotgun #27 T.Richard rush right for 7 yards gain to the BCE32 (#18 M.Diatta; #20 J.Sanker).
- 2-3 BCE32 (10:05) Shotgun #27 T.Richard rush middle for 3 yards gain to the BCE35 (#3 C.Thomas, Jr.; #82 K.Butler), 1ST DOWN. R15
- 1-10 BCE35 (09:29) Shotgun #27 T.Richard rush right for 4 yards gain to the BCE39 (#4 K.Smith; #25 T.Jones).
- (08:54) Shotgun #1 T.Castellanos pass incomplete short left to #4 R.Harris thrown to BCE47 QB hurried by #25 T.Jones. BCE39 2-6
- BCE39 (08:47) Shotgun #1 T.Castellanos pass complete short right to #6 J.Skeete caught at UVA47, for 14 yards to the UVA47, out P16 3-6 of bounds at UVA47, 1ST DOWN.
 (08:14) Shotgun #1 T.Castellanos rush middle for 1 yard gain to the UVA46 (#7 J.Jackson; #15 C.Bennett Jr.)
- 1-10 UVA47
- UVA46 (07:35) Shotgun #1 T.Castellanos rush left for 22 yards gain to the UVA24 (#7 J.Jackson), out of bounds PENALTY BCE 2-9 Holding (#67 J.Conley) 10 yards from UVA46 to BCE44. NO PLAY.
- 2-19 BCE44 (06:59) Shotgun #1 T.Castellanos pass complete short middle to #11 L.Bond caught at BCE50, for 10 yards to the UVA46 (#3 C.Thomas, Jr.).
- UVA46 (06:18) Shotgun #1 T Castellanos rush left for 14 yards loss to the BCE40 fumbled by #1 T Castellanos at BCE45 recovered by UVA #20 J.Sanker at BCE40 #20 J.Sanker return 40 yards to the BCE00 TOUCHDOWN, clock 06:02. The previous play is under automatic review - "Fumble". PLAY STANDS.
 - BCE03 #41 W.Bettridge kick attempt good (H: #38 D.Sparks, LS: #81 P.Bunch).

Boston College 14, Virginia 24.

8 plays, 15 yards, 04:37

(06:02) Timeout.

(06:02) #38 D.Sparks kickoff 65 yards to the BCE00, Touchback.

Boston College drive starts at 06:02

- 1-10 BCE25 (06:02) PENALTY BCE Delay Of Game (#1 T.Castellanos) 5 yards from BCE25 to BCE20. NO PLAY.
- (06:02) Shotgun #1 T.Castellanos pass complete short right to #11 L.Bond caught at BCE22, for 10 yards to the BCE30 (#9 1-15 BCE20 J.Jackson; #3 C.Thomas, Jr.).
- 2-5 BCE30 (05:36) Shotgun #1 T.Castellanos pass complete short right to #17 J.Franklin caught at BCE33, for 4 yards to the BCE34 (#20 J.Sanker), out of bounds.
- BCE34 (05:01) Shotgun #1 T.Castellanos pass incomplete short left to #9 J.Bradley thrown to UVA50 broken up by #9 J.Jackson.
- 4-1 BCE34 (04:55) Shotgun #1 T.Castellanos pass incomplete short left to #11 L.Bond thrown to BCE40, TURNOVER ON DOWNS.

Virginia drive starts at 04:51

- 1-10 BCE34 (04:50) No Huddle-Shotgun #5 K.Pace rush middle for 1 yard gain to the BCE33 (#6 D.Ezeiruaku).
- BCE33 (04:07) No Huddle-Shotgun #5 K.Pace rush middle for 5 yards gain to the BCE28 (#5 K.Arnold).
- (04:02) Timeout by BCE.
- 3-4 BCF28 (04:02) No Huddle-Shotgun #5 K.Pace rush middle for 1 yard loss to the BCE29 (#96 C.Horsley; #15 Q.Hutchins). (03:59) Timeout by BCE.
- BCE29 (03:59) #41 W.Bettridge field goal attempt from 47 yards NO GOOD (H: #38 D.Sparks, LS: #81 P.Bunch), clock 03:54, 4-5 TURNOVER ON DOWNS.

4 plays, 5 yards, 00:57

4 plays, 9 yards, 01:11

Boston College drive starts at 03:54

- (03:54) Timeout by BCE.
- 1-10 BCF29 (03:54) Shotgun #1 T.Castellanos pass complete short left to #6 J.Skeete caught at BCE40, for 14 yards to the BCE43, out P17 of bounds at BCE43, 1ST DOWN.
- 1-10 BCE43 (03:31) Shotgun #1 T.Castellanos pass complete short right to #88 K.Morales caught at BCE47, for 6 yards to the BCE49 (#5 K.Robinson).
- BCE49 (03:14) Shotgun #1 T Castellanos pass intercepted by #4 K Smith at UVA22 #4 K Smith return 26 yards to the UVA48 (#1 X18





T.Castellanos) PENALTY BCE UNR: Unnecessary Roughness (#1 T.Castellanos) 15 yards from UVA48 to BCE37, 1ST DOWN.

3 plays, 20 yards, 00:50

Virginia drive starts at 03:04

1-10 BCE37 (03:01) No Huddle-Shotgun #5 K.Pace rush middle for 4 yards gain to the BCE33 (#33 O.McGowan; #96 C.Horsley). 2-6 BCE33 (02:18) No Huddle-Shotgun #5 K.Pace rush middle for 22 yards gain to the BCE11 (#33 O.McGowan), 1ST DOWN.

(02:00) Timeout.

R20

(01:58) No Huddle-Shotgun #5 K.Pace rush middle for 2 yards gain to the BCE09 (#96 C.Horsley; #13 M.Tucker). 1-10 BCE11

2-8 BCE09 Kneel down by #10 A.Colandrea at BCE10 for loss of 1 yard.

3-9 BCE10 Kneel down by #10 A.Colandrea at BCE11 for loss of 1 yard.

5 plays, 26 yards, 03:04

		Time		1st D	owns		Conversions				
Summary	Score	Poss	R	Р	X	Т	3rd	4td	Rushing	Passing	Penalties
Boston College	0	08:56	2	3	0	5	1-3	0-1	8-14	7-12-2-69	3-30
Virginia	18	06:04	2	1	1	4	0-3	0-0	10-56	2-3-0-35	1-5



0-11

0-18

FOURTH QUARTER									BCE				UVA		
Score									0				18		
FIRST DOWNS									5				4		
RUSHES-YARDS (NET	Γ)								8-14				10-56	3	
PASSING YDS (NET)									69				35		
Passes Cmp-Att-Int									7-12-2				2-3-0)	
TOTAL OFFENSE PLA	AYS-YA	RDS							20-83				13-91		
Fumble Returns-Yards									0-0				1-40		
Punt Returns-Yards									0-0				0-0		
Kickoff Returns-Yards									0-0				0-0		
Interception Returns-Ya	ards								0-0				2-27		
Punts (Number-Avg)									0-0.0				0-0.0)	
Fumbles-Lost									1-1				0-0		
Penalties-Yards									3-30				1-5		
Possession Time									08:56				06:04	1	
Third-Down Conversion	S								1 of 3				0 of 3	3	
Fourth-Down Conversion	ns								0 of 1				0 of ()	
Red-Zone Scores-Char	ices								0-0				0-1		
	BOS	TON	COLLEC	GE						VIRG	INIA				
Rushing	No.	Gain	Loss	Net	TD	Lg	Avg	Rushing	No.	Gain	Loss	Net	TD	Lg	A
Turbo Richard	4	18	0	18	0	7	4.5	Kobe Pace	7	54	1	53	0	22	7
Jayden McGowan	1	6	0	6	0	6	6.0	Xavier Brown	1	5	0	5	0	5	!
Treshaun Ward	1	3	0	3	0	3	3.0	TEAM	2	0	2	-2	0	0	-
Thomas Castellanos	2	1	14	-13	0	1	-6.5								
Passing	C-A	-l	Yds	TD	Lon	g	Sack	Passing	C-A-I	Y	′ds T	ΓD	Long	j	Sac
Thomas Castellanos	7-12	-2	69	0	14		0	Anthony Colandrea	2-3-0		35	1	30		0
Receiving	TAR	No.	Yards	s Y	AC	TD	Long	Receiving	TAR	No.	Yards	Y	AC	TD	Lo
Lewis Bond	4	3	31	1	12	0	11	Malachi Fields	1	1	30	()	1	3
Jaedn Skeete	2	2	28	;	3	0	14	Kameron Courtney	2	1	5	-	7	0	5
Kamari Morales	1	1	6		2	0	6								
Jeremiah Franklin	1	1	4		1	0	4								
Punting	No.	Yds	Avg	Lo	ng	In20	ТВ	Punting	No.	Yds	Avg	Loi	ng	In20	-
Punt Returns	No.		Yards		TD	ı	Long	Punt Returns	No.		Yards		TD	L	.ong
Kick Returns	No.		Yards		TD		Long	Kick Returns	No.		Yards		TD	L	.ong
Tackles	UA-	A	Total		Sacks		TFL	Tackles	UA-	A	Total		Sacks		TF
Cam Horsley	1-3	3	4		0.0		0.5	Corey Thomas, Jr.	1-2		3		0.0		0.
Donovan Ezeiruaku	2-0)	2		0.0		0.0	James Jackson	0-2		2		0.0		0.
Owen McGowan	1-1	1	2		0.0		0.0	Jermarian Jackson	1-1		2		0.0		0.
Jalon Williams	0-1	1	1		0.0		0.0	Jonas Sanker	1-1		2		0.0		0.
Qtr Time Scoring P															
Gu Time Scoring F	ıay														٧



4th 10:39 UVA - #8 M.Fields 30 yd pass from #10 A.Colandrea (#2 A.Greene Jr. pass from #10 A.Colandrea), 2-50, 00:32

4th 06:02 UVA - #20 J.Sanker 40 yd fumble return (#41 W.Bettridge kick), 04:37

SCORE BY QUARTERS

Team	1st	2nd	3rd	4th	Total
Louisville	0	7	10	7	24
Virginia	7	0	6	7	20

SCORING SUMMARY

Qtr	Time	Scoring Play	V-H
1st	09:39	UVA - #19 G.Brosterhous 1 yd rush (#41 W.Bettridge kick), 11-75, 05:21	0-7
2nd	10:59	LOU - #25 I.Brown 7 yd rush (#38 B.Travelstead kick), 6-72, 02:16	7-7
3rd	12:38	LOU - #38 B.Travelstead 31 yd FG, 8-67, 02:17	10-7
3rd	10:40	LOU - #25 I.Brown 14 yd rush (#38 B.Travelstead kick), 1-14, 00:06	17-7
3rd	05:26	UVA - #41 W.Bettridge 31 yd FG, 12-62, 05:14	17-10
3rd	01:00	UVA - #41 W.Bettridge 23 yd FG, 10-54, 03:26	17-13
4th	10:03	UVA - #0 X.Brown 46 yd pass from #10 A.Colandrea (#41 W.Bettridge kick), 4-77, 01:44	17-20
4th	01:55	LOU - #11 J.Johnson 5 yd pass from #9 T.Shough (#38 B.Travelstead kick), 11-67, 04:38	24-20

TIME DETAILS

Kickoff time: 03:35 PM End of Game: 07:02 PM Total elapsed: 03:26

OFFICIALS

Referee: Tim Hedgepeth Umpire: William Thomas Linesman: Troy Gray Line judge: Steve Clein Back judge: Clay Brownlee Field judge: Richard Willbom Side judge: Hugh Brown Center judge: Larry Saunders Replay Official: William Scott

WEATHER

Weather: Sunny 83 F Wind: South West 5 mph



FULL GAME

LOUISVILLE

RUSHING	No.	Gain	Loss	Net	TD	Lg	Avg
Isaac Brown	20	151	5	146	2	23	7.3
Duke Watson	7	25	0	25	0	8	3.6
Donald Chaney, Jr.	1	7	0	7	0	7	7.0
Tyler Shough	3	9	10	-1	0	9	-0.3
Totals:	31	192	15	177	2	23	5.7

PASSING	C-A-I	Yds	TD	Long	Sack
Tyler Shough	18-31-1	231	1	61	2
Totals:	18-31-1	231	1	61	2

RECEIVING		TAR	No.	Yards	YAC	TD	Long
Ja'Corey Brooks		8	5	83	51	0	61
Caullin Lacy		8	4	50	20	0	21
Chris Bell		4	2	58	2	0	45
Jamari Johnson		3	2	19	14	1	14
Mark Redman		2	2	19	7	0	22
Isaac Brown		3	1	1	6	0	1
Ahmari Huggins-Bruce		1	1	1	3	0	1
Donald Chaney, Jr.		1	1	0	0	0	0
	Totals:	30	18	231	103	1	61
PUNTING		No.	Yds	Avg	Long	In20) TB
Carter Schwartz		2	92	46.0	49	0	0
Brady Hodges		1	46	46.0	46	0	0
	Totals:	3	138	46.0	49	0	0
RETURNS	Pun	t	ŀ	Kickoff		Inter	cept

RETURNS	Punt			ŀ	Kickoff			Intercept			
	No	Yds	Lg	No	Yds	Lg	No	Υd	s Lg		
Ahmari Huggins-Bruce	3	-7	1	0	0	0	0	0	0		
Caullin Lacy	1	0	0	0	0	0	0	0	0		
Isaac Brown	0	0	0	2	31	18	0	0	0		
Totals:	4	-7	1	2	31	18	0	0	0		
FIELD GOALS		-	Qtr	Tir	me	Dist		Res	sult		
Brock Travelstead			3rd	12	:38	31		GO	OD		
Brock Travelstead			4th	11	:47	41		MIS	SED		
KICKOFFS			No.	Ya	rds	Avg	-	ГВ	ОВ		
Brock Travelstead			5	32	25	65.0)	4	0		
ALL-PURPOSE			Rush	Rc	v KI	R P	R I	R	Total		
Isaac Brown			146	1	31	I C)	0	178		
Ja'Corey Brooks			0	83	0	C)	0	83		
Chris Bell			0	58	0	C)	0	58		
Caullin Lacy			0	50	0	C)	0	50		
ELIMBLEC											

FUMBLES Louisville - None Virginia - None

RUSHING		No.	Gain	Loss	Net	TD	Lg	Avg
Anthony Colandrea		15	94	10	84	0	18	5.6
Kobe Pace		10	42	4	38	0	9	3.8
Xavier Brown		8	21	2	19	0	8	2.4
Noah Vaughn		1	5	0	5	0	5	5.0
Grady Brosterhous		2	2	0	2	1	1	1.0
	Totals:	36	164	16	148	1	18	4.1
PASSING		C-	A-I	Yds	TD	Lo	ng	Sack
Anthony Colandrea		26-	45-0	279	1	4	6	3
Malachi Fields		1-	1-0	22	0	2	2	0
	Totals:	27-	46-0	301	1	4	6	3
RECEIVING		TAF	R No.	Yard	s Y	AC	TD	Long
Malachi Fields		17	9	129	5	59	0	28
Tyler Neville		9	7	64	2	24	0	22
Kameron Courtney		6	5	42	1	1	0	27
Kobe Pace		4	2	9	1	3	0	5
Jaden Gibson		2	2	-1		В	0	0
Xavier Brown		1	1	46	4	10	1	46
Andre Greene Jr.		3	1	12	-	0	0	12
JR Wilson		1	0	0		0	0	0
	Totals:	43	27	301	1:	55	1	46
PUNTING		No.	Yds	Avg	Lo	ng	In20	ТВ
Daniel Sparks		5	146	29.2	5	6	2	0
	Totals:	5	146	29.2	5	6	2	0

RETURNS		Punt		ŀ	Cickof	f	I	nter	cept
	No	Yds	Lg	No	Yds	Lg	No	Yd	s Lg
Ethan Davies	2	12	9	0	0	0	0	0	0
Jonas Sanker	0	0	0	1	14	14	0	0	0
Ethan Minter	0	0	0	0	0	0	1	0	0
Totals:	2	12	9	1	14	14	1	0	0
FIELD GOALS		•	Qtr	Ti	ime	Di	st	Re	esult
Will Bettridge			3rd	05	5:26	3	1	G	OOD
Will Bettridge			3rd	0-	1:00	23	3	G	OOD
KICKOFFS			No.	Ya	rds	Avg		ТВ	ОВ
Daniel Sparks			5	3	18	63.6	3	3	0
ALL-PURPOSE		•	Rush	Rc	v KF	R P	R	IR	Total
Malachi Fields			0	129	9 0	C)	0	129
Anthony Colandrea			84	0	0	C)	0	84
Xavier Brown			19	46	0	C)	0	65
Tyler Neville			0	64	0	C)	0	64



FULL GAME	LOU	UVA
FIRST DOWNS	18	22
Rushing	8	8
Passing	9	13
Penalty	1	1
NET YARDS RUSHING	177	148
Rushing Attempts	31	36
Average Per Rush	5.7	4.1
Rushing Touchdowns	2	1
Yards Gained Rushing	192	164
Yards Lost Rushing	15	16
NET YARDS PASSING	231	301
Completions-Attempts-Int	18-31-1	27-46-0
Average Per Attempt	7.5	6.5
Average Per Completion	12.8	11.1
Passing Touchdowns	1	1
TOTAL OFFENSE YARDS	408	449
Total offense plays	62	82
Average Gain Per Play	6.6	5.5
Fumbles: Number-Lost	0-0	0-0
Penalties: Number-Yards	8-53	7-51
PUNTS-YARDS	3-138	5-146
Average Yards Per Punt	46.0	29.2
Net Yards Per Punt	42	30.6
Inside 20	0	2
50+ Yards	0	1
Touchbacks	0	0
Fair catch	1	0
KICKOFF-YARDS	5-325	5-318
Average Yards Per Kickoff	65.0	63.6
Net Yards Per Kickoff	42.2	42.4
Touchbacks	4	3
Fair Catch Yards	0	0
Punt returns: Number-Yards-TD	47-0	2-12-0
	-1.8	6.0
Average Per Return Kickoff returns: Number-Yds-TD	-1.0 2-31-0	1-14-0
Average Per Return	15.5	14.0
Interceptions: Number-Yds-TD	0-0-0	1-0-0
Fumble Returns: Number-Yds-TD	0-0-0	0-0-0
Miscellaneous Yards	0	0
Possession Time	25:16	34:44
1st Quarter	06:00	09:00
2nd Quarter	04:31	10:29
3rd Quarter	04:28	10:32
4th Quarter	10:17	04:43
Third-Down Conversions	3-10	8-19
Fourth-Down Conversions	0-1	1-3
Red-Zone Scores-Chances	4-6	3-4
Touchdowns	3	1
Field goals	1	2
Sacks By: Number-Yards	3-9	2-10
PAT Kicks	3-3	2-2
2Pts Conversions	0-0	0-0
Field Goals	1-2	2-2
Points off Turnover	0	0



FULL GAME **LOUISVILLE**

#	Name	Solo	Ast	Total	Sacks-Yds	TFL-Yds	FF	FR-Yds	Int-Yds	BrUp	Blks	QBH
12	Tamarion McDonald	7	2	9	0.0-0	0.0-0	0	0-0	0-0	0	0	0
26	M.J. Griffin	4	4	8	0.0-0	0.0-0	0	0-0	0-0	0	0	0
6	Stanquan Clark	4	2	6	0.0-0	1.0-7	0	0-0	0-0	0	0	0
41	Ramon Puryear	4	1	5	1.0-2	1.0-2	0	0-0	0-0	0	0	0
35	Antonio Watts	3	2	5	0.0-0	1.0-1	0	0-0	0-0	0	0	0
14	Corey Thornton	4	0	4	0.0-0	0.0-0	0	0-0	0-0	3	0	0
10	Ben Perry	2	2	4	0.0-0	0.0-0	0	0-0	0-0	0	0	1
20	Tayon Holloway	3	0	3	0.0-0	0.0-0	0	0-0	0-0	2	0	0
21	D'Angelo Hutchinson	3	0	3	0.0-0	0.0-0	0	0-0	0-0	1	0	0
98	Adonijah Green	3	0	3	1.0-1	1.0-1	0	0-0	0-0	0	0	0
94	Jordan Guerad	1	2	3	0.0-0	0.0-0	0	0-0	0-0	0	0	1
9	Ashton Gillotte	1	2	3	1.0-6	1.0-6	0	0-0	0-0	0	0	2
32	Jurriente Davis	2	0	2	0.0-0	1.0-1	0	0-0	0-0	0	0	0
91	Richard Kinley	1	1	2	0.0-0	1.5-2	0	0-0	0-0	0	0	0
99	Dezmond Tell	1	1	2	0.0-0	0.0-0	0	0-0	0-0	0	0	0
34	T.J. Quinn	0	2	2	0.0-0	0.0-0	0	0-0	0-0	0	0	0
49	Kris Hughes	1	0	1	0.0-0	0.0-0	0	0-0	0-0	0	0	0
93	Jared Dawson	1	0	1	0.0-0	1.0-3	0	0-0	0-0	0	0	0
23	Tahveon Nicholson	1	0	1	0.0-0	0.0-0	0	0-0	0-0	0	0	0
50	Thor Griffith	0	1	1	0.0-0	0.5-1	0	0-0	0-0	0	0	0
3	Quincy Riley	0	0	0	0.0-0	0.0-0	0	0-0	0-0	2	0	0
	Total	s 46	22	68	3.0-9	9.0-24	0	0-0	0-0	8	0	4

#	Name		Solo	Ast	Total	Sacks-Yds	TFL-Yds	FF	FR-Yds	Int-Yds	BrUp	Blks	QBH
20	Jonas Sanker		8	3	11	0.0-0	0.5-1	0	0-0	0-0	1	0	0
5	Kam Robinson		6	2	8	1.0-7	2.0-9	0	0-0	0-0	0	0	0
7	James Jackson		1	5	6	0.0-0	1.5-3	0	0-0	0-0	0	0	0
9	Jermarian Jackson		4	1	5	0.0-0	0.0-0	0	0-0	0-0	1	0	0
29	Kempton Shine		3	2	5	0.0-0	0.0-0	0	0-0	0-0	0	0	0
4	Kendren Smith		4	0	4	0.0-0	0.0-0	0	0-0	0-0	1	0	0
3	Corey Thomas, Jr.		3	1	4	0.0-0	0.0-0	0	0-0	0-0	0	0	0
2	Caleb Hardy		3	0	3	1.0-3	1.0-3	0	0-0	0-0	2	0	0
82	Kameron Butler		1	2	3	0.0-0	0.0-0	0	0-0	0-0	0	0	0
18	Michael Diatta		1	2	3	0.0-0	0.0-0	0	0-0	0-0	0	0	0
90	Jahmeer Carter		0	2	2	0.0-0	0.0-0	0	0-0	0-0	0	0	0
8	Trey McDonald		1	0	1	0.0-0	0.0-0	0	0-0	0-0	0	0	0
25	Davis Lane Jr.		1	0	1	0.0-0	0.0-0	0	0-0	0-0	0	0	0
0	Xavier Brown		1	0	1	0.0-0	0.0-0	0	0-0	0-0	0	0	0
15	Chico Bennett Jr.		1	0	1	0.0-0	1.0-2	0	0-0	0-0	0	0	1
10	Ben Smiley III		0	1	1	0.0-0	0.0-0	0	0-0	0-0	0	0	0
55	Anthony Britton		0	1	1	0.0-0	0.0-0	0	0-0	0-0	0	0	0
30	Ethan Minter		0	0	0	0.0-0	0.0-0	0	0-0	1-0	0	0	0
		Totals	38	22	60	2.0-10	6.0-18	0	0-0	1-0	5	0	1



LOUISVILLE VIRGINIA

Pos	##	OFFENSE	Pos	##	OFFENSE
WR	0	Bell, Chris	QB	10	Colandrea, Anthony
WR	1	Brooks, Ja'Corey	TE	16	Neville, Tyler
RB	25	Brown, Isaac	WR	2	Greene Jr., Andre
TE	45	Martin, Duane	RB	5	Pace, Kobe
OL	50	Nygra, Pete	OL	51	Furnish, Ty
OL	51	Collins, Austin	OL	52	Boley, McKale
OL	68	Gonzalez, Michael	OL	54	Steen, Blake
OL	70	Sylvester, Trevonte	OL	55	Stevens, Brian
OL	76	Mendoza, Jonathan	OL	77	Josey, Noah
TE	83	Redman, Mark	WR	8	Fields, Malachi
QB	9	Shough, Tyler	WR	85	Courtney, Kameron
_		DEEE110E	_		BEEENAE
Pos	##	DEFENSE	Pos	##	DEFENSE
DB	12	McDonald, Tamarion	DE	15	Bennett Jr., Chico
		-			
DB	12	McDonald, Tamarion	DE	15	Bennett Jr., Chico
DB DB	12 14	McDonald, Tamarion Thornton, Corey	DE S	15 2	Bennett Jr., Chico Hardy, Caleb
DB DB DB	12 14 20	McDonald, Tamarion Thornton, Corey Holloway, Tayon	DE S S	15 2 20	Bennett Jr., Chico Hardy, Caleb Sanker, Jonas
DB DB DB S	12 14 20 26	McDonald, Tamarion Thornton, Corey Holloway, Tayon Griffin, M.J.	DE S S CB	15 2 20 29	Bennett Jr., Chico Hardy, Caleb Sanker, Jonas Shine, Kempton
DB DB DB S LB	12 14 20 26 34	McDonald, Tamarion Thornton, Corey Holloway, Tayon Griffin, M.J. Quinn, T.J.	DE S S CB S	15 2 20 29 3	Bennett Jr., Chico Hardy, Caleb Sanker, Jonas Shine, Kempton Thomas, Jr., Corey
DB DB DB S LB DB	12 14 20 26 34 35	McDonald, Tamarion Thornton, Corey Holloway, Tayon Griffin, M.J. Quinn, T.J. Watts, Antonio	DE S S CB S LB	15 2 20 29 3 5	Bennett Jr., Chico Hardy, Caleb Sanker, Jonas Shine, Kempton Thomas, Jr., Corey Robinson, Kam
DB DB DB S LB DB DL	12 14 20 26 34 35 41	McDonald, Tamarion Thornton, Corey Holloway, Tayon Griffin, M.J. Quinn, T.J. Watts, Antonio Puryear, Ramon	DE S S CB S LB	15 2 20 29 3 5 55	Bennett Jr., Chico Hardy, Caleb Sanker, Jonas Shine, Kempton Thomas, Jr., Corey Robinson, Kam Britton, Anthony
DB DB DB S LB DB DL LB	12 14 20 26 34 35 41 6	McDonald, Tamarion Thornton, Corey Holloway, Tayon Griffin, M.J. Quinn, T.J. Watts, Antonio Puryear, Ramon Clark, Stanquan	DE S S CB S LB DT LB	15 2 20 29 3 5 55 7	Bennett Jr., Chico Hardy, Caleb Sanker, Jonas Shine, Kempton Thomas, Jr., Corey Robinson, Kam Britton, Anthony Jackson, James

Louisville

10-Perry, Ben, 11-Johnson, Jamari, 17-Egan, Travis, 18-Capers, T.J., 21-Hutchinson, D'Angelo, 21-Chaney, Jr., Donald, 22-Brown, Keyjuan, 23-Nicholson, Tahveon, 24-Huggins-Bruce, Ahmari, 26-Watson, Duke, 3-Riley, Quincy, 31-Hatch, Jathan, 32-Davis, Jurriente, 33-Minkins, Jaden, 33-Jernigan, Myles, 38-Travelstead, Brock, 39-Schwartz, Carter, 47-King, Jaedon, 48-Kochav, Shai, 49-Hughes, Kris, 5-Lacy, Caullin, 50-Griffith, Thor, 53-Covington, Drew, 55-Spencer, William, 56-Brown, Renato, 60-Miller, Rasheed, 81-Hicks, Cataurus, 82-McClain, Jahill, 85-Kurisky, Nate, 88-Skinner, Jaleel, 91-Kinley, Richard, 93-Hodges, Brady, 94-Guerad, Jordan, 98-Green, Adonijah

Virginia

0-Brown, Xavier, 10-Smiley III, Ben, 11-Jones, Dorian, 18-Diatta, Michael, 19-Brosterhous, Grady, 22-Gaines, Elijah, 25-Lane Jr., Davis, 25-Jones, Terrell, 26-Davies, Ethan, 27-Baker-Booker, Trent, 28-Vaughn, Noah, 3-Hawthorne, Donte, 30-Minter, Ethan, 31-Gaffney, Micah, 32-Danley, Landon, 38-Sparks, Daniel, 4-Smith, Kendren, 41-Bettridge, Will, 44-Wood Jr., Sackett, 50-Christ, Jimmy, 6-Wilson, JR, 60-Patterson, Charlie, 68-Witmer, Jack, 7-Muskett, Tony, 71-Nnanna, Ugonna, 8-McDonald, Trey, 81-Bunch, Payton, 82-Wood, Eli, 89-Rogers, John, 9-Gibson, Jaden, 96-Carter, Bryce



LOUISVILLE

			Drive Start	ed	Drive Ended			Consumed	
Team	Qtr	Spot	Time	Obtained	Spot	Time	How lost	PI - Yds	TOP
LOU	1st	LOU25	09:39	Kickoff	UVA19	04:52	Downs	11 - 56	04:47
LOU		LOU14	01:13	Punt	LOU12	14:41	Punt	42	01:32
LOU	2nd	LOU28	13:15	Punt	UVA00	10:59	*TOUCHDOWN	6 - 72	02:16
LOU		LOU03	02:24	Downs	LOU12	00:57	Punt	3 - 9	01:27
LOU		LOU07	00:29	Punt	LOU10	00:00	End of half	1 - 3	00:29
LOU	3rd	LOU20	14:55	Kickoff	UVA13	12:38	*FIELD GOAL	8 - 67	02:17
LOU		UVA14	10:46	Punt	UVA00	10:40	*TOUCHDOWN	1 - 14	00:06
LOU		LOU25	05:26	Kickoff	LOU14	04:26	Punt	311	01:00
LOU		LOU25	01:00	Kickoff	UVA23	11:47	Missed FG	9 - 52	04:13
LOU	4th	LOU18	09:57	Kickoff	UVA40	08:25	Interception	4 - 42	01:32
LOU		LOU33	06:33	Punt	UVA00	01:55	*TOUCHDOWN	11 - 67	04:38
LOU		LOU39	00:48	Downs	LOU50	00:00	End of half	3 - 11	00:48

Louisville	Q1	Q2	Q3	Q4	H1	H2	Total
Time of possession	06:00	04:31	04:28	10:17	10:31	14:45	25:16
3rd down conversions	1-3	0-1	0-3	2-3	1-4	2-6	3-10
Average field position	LOU20	LOU13	LOU39	LOU30	LOU15	LOU35	LOU27
4th down conversions	0-1	0-0	0-0	0-0	0-1	0-0	0-1

			Drive	Started		Drive I	Consumed		
Team	Qtr	Spot	Time	Obtained	Spot	Time	How lost	PI - Yds	ТОР
UVA	1st	UVA25	15:00	Kickoff	LOU00	09:39	*TOUCHDOWN	11 - 75	05:21
UVA		UVA19	04:52	Downs	UVA49	01:13	Punt	7 - 30	03:39
UVA	2nd	UVA48	14:41	Punt	LOU49	13:15	Punt	3 - 3	01:26
UVA		UVA25	10:57	Kickoff	LOU03	02:24	Downs	18 - 72	08:33
UVA		UVA48	00:57	Punt	UVA46	00:29	Punt	32	00:28
UVA	3rd	UVA14	12:33	Kickoff	UVA30	10:46	Punt	5 - 16	01:47
UVA		UVA25	10:40	Kickoff	LOU13	05:26	*FIELD GOAL	12 - 62	05:14
UVA		UVA40	04:26	Punt	LOU06	01:00	*FIELD GOAL	10 - 54	03:26
UVA	4th	UVA23	11:47	FieldGoalMissed	LOU00	10:03	*TOUCHDOWN	4 - 77	01:44
UVA		UVA03	08:25	Interception	UVA03	06:33	Punt	3 - 0	01:52
UVA		UVA25	01:55	Kickoff	LOU39	00:48	Downs	8 - 36	01:07

Virginia	Q1	Q2	Q3	Q4	H1	H2	Total
Time of possession	09:00	10:29	10:32	04:43	19:29	15:15	34:44
3rd down conversions	1-3	3-7	3-6	1-3	4-10	4-9	8-19
Average field position	UVA22	UVA40	UVA26	UVA17	UVA33	UVA22	UVA27
4th down conversions	1-1	0-1	0-0	0-1	1-2	0-1	1-3





			Drive	Started	Drive Ended			Consumed		
Team	Qtr	Spot	Time	Obtained	Spot	Time	How lost	PI - Yds	TOP	
UVA	1st	UVA25	15:00	Kickoff	LOU00	09:39	*TOUCHDOWN	11 - 75	05:21	
LOU		LOU25	09:39	Kickoff	UVA19	04:52	Downs	11 - 56	04:47	
UVA		UVA19	04:52	Downs	UVA49	01:13	Punt	7 - 30	03:39	
LOU		LOU14	01:13	Punt	LOU12	14:41	Punt	42	01:32	
UVA	2nd	UVA48	14:41	Punt	LOU49	13:15	Punt	3 - 3	01:26	
LOU		LOU28	13:15	Punt	UVA00	10:59	*TOUCHDOWN	6 - 72	02:16	
UVA		UVA25	10:57	Kickoff	LOU03	02:24	Downs	18 - 72	08:33	
LOU		LOU03	02:24	Downs	LOU12	00:57	Punt	3 - 9	01:27	
UVA		UVA48	00:57	Punt	UVA46	00:29	Punt	32	00:28	
LOU		LOU07	00:29	Punt	LOU10	00:00	End of half	1 - 3	00:29	
LOU	3rd	LOU20	14:55	Kickoff	UVA13	12:38	*FIELD GOAL	8 - 67	02:17	
UVA		UVA14	12:33	Kickoff	UVA30	10:46	Punt	5 - 16	01:47	
LOU		UVA14	10:46	Punt	UVA00	10:40	*TOUCHDOWN	1 - 14	00:06	
UVA		UVA25	10:40	Kickoff	LOU13	05:26	*FIELD GOAL	12 - 62	05:14	
LOU		LOU25	05:26	Kickoff	LOU14	04:26	Punt	311	01:00	
UVA		UVA40	04:26	Punt	LOU06	01:00	*FIELD GOAL	10 - 54	03:26	
LOU		LOU25	01:00	Kickoff	UVA23	11:47	Missed FG	9 - 52	04:13	
UVA	4th	UVA23	11:47	FieldGoalMissed	LOU00	10:03	*TOUCHDOWN	4 - 77	01:44	
LOU		LOU18	09:57	Kickoff	UVA40	08:25	Interception	4 - 42	01:32	
UVA		UVA03	08:25	Interception	UVA03	06:33	Punt	3 - 0	01:52	
LOU		LOU33	06:33	Punt	UVA00	01:55	*TOUCHDOWN	11 - 67	04:38	
UVA		UVA25	01:55	Kickoff	LOU39	00:48	Downs	8 - 36	01:07	
LOU		LOU39	00:48	Downs	LOU50	00:00	End of half	3 - 11	00:48	



P3

R4

R1

R6

1st Quarter

Louisville wins toss and defers; UVA will receive; LOU will defend North end-zone. (15:00) #38 B.Travelstead kickoff 65 yards to the UVA00, Touchback.

Virginia drive starts at 15:00

- 1-10 UVA25 (14:58) No Huddle-Shotgun #10 A.Colandrea pass incomplete short right to #2 A.Greene Jr. thrown to UVA36 broken up by #20 T.Holloway. The previous play is under automatic review "Incomplete pass". PLAY STANDS.
- 2-10 UVA25 (14:52) No Huddle-Shotgun #5 K.Pace rush middle for 9 yards gain to the UVA34 (#35 A.Watts; #26 M.Griffin).
- 3-1 UVA34 (14:31) No Huddle-Shotgun #10 A.Colandrea rush left for 18 yards gain to the LOU48, End Of Play, 1ST DOWN. R1 1-10 LOU48 (13:54) No Huddle-Shotgun #10 A.Colandrea rush right for 13 yards gain to the LOU35 (#20 T.Holloway), 1ST DOWN. R2
- 1-10 LOU35 (13:32) No Huddle-Shotgun #10 A.Colandrea pass complete short left to #16 T.Neville caught at LOU31, for 19 yards to the LOU16 (#20 T.Holloway), 1ST DOWN.
- 1-10 LOU16 (12:57) No Huddle-Shotgun #10 A.Colandrea pass complete short left to #8 M.Fields caught at LOU18, for 3 yards to the LOU13 (#14 C.Thornton).
- 2-7 LOU13 PENALTY LOU Offside (#93 J.Dawson) 5 yards from LOU13 to LOU08. NO PLAY.
- 2-2 LOU08 (12:18) No Huddle-Shotgun #5 K.Pace rush middle for 2 yards gain to the LOU06 (#35 A.Watts; #6 S.Clark), 1ST DOWN.
- 1-G LOU06 (11:42) No Huddle-Shotgun #10 A.Colandrea pass complete short left to #16 T.Neville caught at LOU06, for 1 yard to the LOU05 (#12 T.McDonald).
- 2-G LOU05 (10:57) No Huddle-Shotgun #5 K.Pace rush middle for 3 yards gain to the LOU02 (#26 M.Griffin; #12 T.McDonald).
- 3-G LOU02 (10:16) No Huddle-Shotgun #19 G.Brosterhous rush middle for 1 yard gain to the LOU01 (#12 T.McDonald; #94 J.Guerad).
- 4-G LOU01 (09:40) No Huddle-Shotgun #19 G.Brosterhous rush middle for 1 yard gain to the LOU00 TOUCHDOWN, clock 09:39.
 - LOU03 #41 W.Bettridge kick attempt good (H: #38 D.Sparks, LS: #81 P.Bunch)

Louisville 0, Virginia 7. 11 plays, 75 yards, 05:21

09:39) Timeout.

(09:39) #38 D.Sparks kickoff 65 yards to the LOU00, Touchback.

Louisville drive starts at 09:39

- 1-10 LOU25 (09:36) Shotgun #25 I.Brown rush middle for 3 yards gain to the LOU28 (#5 K.Robinson).
- 2-7 LOU28 (09:04) Shotgun #25 I.Brown rush middle for 19 yards gain to the LOU47 (#20 J.Sanker), 1ST DOWN.
- 1-10 LOU47 (08:40) Shotgun #25 I.Brown rush middle for 4 yards gain to the UVA49 (#3 C.Thomas, Jr.).
- 2-6 UVA49 (08:07) Shotgun #9 T.Shough pass complete short left to #5 C.Lacy caught at UVA47, for 2 yards to the UVA47 (#20 J.Sanker).
- 3-4 UVA47 PENALTY LOU False Start (#76 J.Mendoza) 5 yards from UVA47 to LOU48. NO PLAY.
- 3-9 LOU48 (07:21) Shotgun #9 T.Shough pass complete short middle to #0 C.Bell caught at UVA39, for 13 yards to the UVA39 (#9 P2 J.Jackson), 1ST DOWN.
- 1-10 UVA39 (06:53) Shotgun #21 D.Chaney, Jr. rush middle for 7 yards gain to the UVA32 (#2 C.Hardy).
- 2-3 UVA32 (06:15) Shotgun #9 T.Shough pass complete short right to #1 J.Brooks caught at UVA28, for 4 yards to the UVA28 (#9 J.Jackson), out of bounds, 1ST DOWN.
- 1-10 UVA28 (05:43) Shotgun #9 T.Shough pass incomplete short left to #25 I.Brown thrown to UVA24.
- 2-10 UVA28 (05:39) Shotgun #9 T.Shough pass incomplete short middle to #5 C.Lacy thrown to UVA25 broken up by #20 J.Sanker.
- 3-10 UVA28 (05:35) Shotgun #9 T.Shough rush middle for 9 yards gain to the UVA19 (#20 J.Sanker), out of bounds. The previous play is under automatic review "Short of the line to gain". PLAY OVERTURNED. (Original Play: (05:35) Shotgun #9 T.Shough rush middle for 10 yards gain to the UVA18 (#20 J.Sanker), 1ST DOWN).
- 4-1 UVA19 (04:53) Shotgun #25 I.Brown rush left for 0 yards to the UVA19 (#5 K.Robinson), TURNOVER ON DOWNS.

Virginia drive starts at 04:52

- 1-10 UVA19 (04:50) No Huddle-Shotgun #0 X.Brown rush middle for 2 yards loss to the UVA17 (#91 R.Kinley; #50 T.Griffith).
- 2-12 UVA17 (04:13) No Huddle-Shotgun #10 A.Colandrea pass complete short right to #8 M.Fields caught at UVA31, for 28 yards to the P5 UVA45 (#26 M.Griffin), 1ST DOWN.
- 1-10 UVA45 (03:33) No Huddle-Shotgun #10 A.Colandrea rush middle for 5 yards gain to the UVA50 (#94 J.Guerad)
- 2-5 UVA50 (02:57) No Huddle-Shotgun #0 X.Brown rush middle for 6 yards gain to the LOU44 (#12 T.McDonald), 1ST DOWN.
- 1-10 LOU44 (02:39) No Huddle-Shotgun #10 A.Colandrea pass incomplete short right to #8 M.Fields thrown to LOU33.
- 2-10 LOU44 (02:35) No Huddle-Shotgun #10 A.Colandrea pass complete short right to #9 J.Gibson caught at LOU48, for 1 yard loss to the LOU45 (#35 A.Watts).
- 3-11 LOU45 (01:59) No Huddle-Shotoun #10 A.Colandrea sacked for loss of 6 yards to the UVA49 (#9 A.Gillotte).
- 4-17 UVA49 (01:21) #38 D.Sparks punt 38 yards to the LOU13 #24 A.Huggins-Bruce return 1 yard to the LOU14 (#3 C.Thomas, Jr.). 7 plays, 30 yards, 03:39

Louisville drive starts at 01:13

(01:13) Timeout.

- 1-10 LOU14 (01:10) Shotgun #9 T.Shough sacked for loss of 3 yards to the LOU11 (#2 C.Hardy).
- 2-13 LOU11 PENALTY LOU False Start (#1 J.Brooks) 5 yards from LOU11 to LOU06. NO PLAY
- 2-18 LOU06 (00:22) Shotgun #26 D.Watson rush middle for 4 yards gain (4) to the LOU10 (#3 C.Thomas, Jr.; #29 K.Shine) PENALTY LOU Personal Foul (#0 C.Bell) 5 yards from LOU10 to LOU05.
- 2-19 LOU05 (00:00) Shotgun #9 T.Shough pass complete short right to #1 J.Brooks caught at LOU12, for 7 yards to the LOU12 (#3 C.Thomas, Jr.).

		Time		1st D	owns		Conve	ersions				
Summary	Score	Poss	R	Р	X	Т	3rd	4td	Rushing	Passing	Penalties	
Louisville	0	06:00	1	2	0	3	1-2	0-1	8-43	4-6-0-26	4-20	
Virginia	7	09:00	4	2	0	6	1-3	1-1	11-50	5-7-0-50	0-0	



FIRST QUARTER	LOU	UVA
Score	0	7
FIRST DOWNS	3	6
RUSHES-YARDS (NET)	8-43	11-50
PASSING YDS (NET)	26	50
Passes Cmp-Att-Int	4-6-0	5-7-0
TOTAL OFFENSE PLAYS-YARDS	14-69	18-100
Fumble Returns-Yards	0-0	0-0
Punt Returns-Yards	1-1	0-0
Kickoff Returns-Yards	0-0	0-0
Interception Returns-Yards	0-0	0-0
Punts (Number-Avg)	0-0.0	1-38.0
Fumbles-Lost	0-0	0-0
Penalties-Yards	4-20	0-0
Possession Time	06:00	09:00
Third-Down Conversions	1 of 2	1 of 3
Fourth-Down Conversions	0 of 1	1 of 1
Red-Zone Scores-Chances	0-1	1-1
LOUISVILLE	VIRGINIA	

LOUISVILLE							
Rushing	No.	Gain	Loss	Net	TD	Lg	Avg
Isaac Brown	4	26	0	26	0	19	6.5
Donald Chaney, Jr.	1	7	0	7	0	7	7.0
Tyler Shough	2	9	3	6	0	9	3.0
Duke Watson	1	4	0	4	0	4	4.0
Passing	C-A-I	Υ	ds ⁻	TD	Long		Sack
Tyler Shough	4-6-0	2	26	0	13		1
Receiving	TAR	No.	Yards	S YA	c ·	ΓD	Long
Ja'Corey Brooks	2	2	11	0		0	7
Chris Bell	1	1	13	0		0	13
Caullin Lacy	2	1	2	0		0	2
Isaac Brown	1	0	0	0		0	0
Punting	No.	Yds	Avg	Lon	g	In20	ТВ

Punt Returns	No.	Yards	TD	Long
Ahmari Huggins-Bruce	1	1	0	1
Kick Returns	No.	Yards	TD	Long
Tackles	UA-A	Total	Sacks	TFL
Tamarion McDonald	2-2	4	0.0	0.0
Antonio Watts	1-2	3	0.0	1.0
M.J. Griffin	1-2	3	0.0	0.0
Jordan Guerad	1-1	2	0.0	0.0
Qtr Time Scoring Pla				

VIRGINIA							
Rushing	No.	Gain	Loss	Net	TD	Lg	Avg
Anthony Colandrea	4	36	6	30	0	18	7.5
Kobe Pace	3	14	0	14	0	9	4.7
Xavier Brown	2	6	2	4	0	6	2.0
Grady Brosterhous	2	2	0	2	1	1	1.0
Passing	C-A-	I Y	ds 7	ΓD	Long	l	Sack
Anthony Colandrea	5-7-0) 5	50	0	28		1
Receiving	TAR	No.	Yards	YA	c ·	TD	Long
Malachi Fields	3	2	31	19	`	_	28
ivialacili Fielus	3	2	31	13)	0	20
Tyler Neville	2	2	20	16		0	19
					6	•	
Tyler Neville	2	2	20	16	6	0	19
Tyler Neville Jaden Gibson	2	2	20 -1	16	5	0	19 0
Tyler Neville Jaden Gibson Andre Greene Jr.	2 1 1	2 1 0	20 -1 0	16 3 0	g	0 0 0	19 0 0

Kick Returns	No.	Yards	TD	Long
Tackles	UA-A	Total	Sacks	TFL
Corey Thomas, Jr.	3-1	4	0.0	0.0
Jonas Sanker	3-0	3	0.0	0.0
Caleb Hardy	2-0	2	1.0	1.0
Jermarian Jackson	2-0	2	0.0	0.0
				V-H

1st 09:39 UVA - #19 G.Brosterhous 1 yd rush (#41 W.Bettridge kick), 11-75, 05:21

0-7



		2nd Quarter	
		(01:13) Timeout. (14:58) Shotgun #9 T.Shough pass incomplete short left to #5 C.Lacy thrown to LOU21 broken up by #2 C.Hardy. (14:49) #39 C.Schwartz punt 49 yards to the UVA39 #26 E.Davies return 9 yards to the UVA48 (#41 R.Puryear), out of bounds.	
		4 plays, -2 yards, 01:32	
1-10 2-10 2-15 3-7 4-7	UVA48 UVA48 UVA43 LOU49 LOU49	starts at 14:41 (14:39) No Huddle-Shotgun #10 A.Colandrea pass incomplete short right thrown to UVA50 QB hurried by #10 B.Perry. PENALTY UVA False Start 5 yards from UVA48 to UVA43. NO PLAY. (14:33) No Huddle-Shotgun #10 A.Colandrea rush right for 8 yards gain to the LOU49 (#10 B.Perry). (13:55) No Huddle-Shotgun #0 X.Brown rush left for 0 yards to the LOU49 (#94 J.Guerad; #9 A.Gillotte). (13:21) #38 D.Sparks punt 21 yards to the LOU28 #5 C.Lacy return 0 yards to the LOU28, End Of Play. 3 plays, 3 yards, 01:26	
Louis	sville dri	ve starts at 13:15 (13:15) Timeout.	
1-10	LOU28	(13:13) Shotgun #9 T.Shough pass complete short right to #5 C.Lacy caught at LOU44, for 21 yards to the LOU49, End Of Play, 1ST DOWN.	P4
1-10	LOU49	(12.49) Shotgun #9 T.Shough pass complete short right to #1 J.Brooks caught at UVA46, for 9 yards to the UVA42 (#9 J.Jackson).	
2-1		(12:14) Shotgun #25 I.Brown rush right for 12 yards gain to the UVA30 (#8 T.McDonald), 1ST DOWN. (11:46) Shotgun #9 T.Shough pass incomplete short left to #25 I.Brown thrown to UVA37.	R5
2-10	UVA30	(11:41) Shotgun #25 I.Brown rush middle for 23 yards gain to the UVA07 (#20 J.Sanker), 1ST DOWN.	R6
1-G		(11:01) Shotgun #25 I.Brown rush left for 7 yards gain to the UVA00 TOUCHDOWN, clock 10:59. #38 B.Travelstead kick attempt good (H: #93 B.Hodges, LS: #48 S.Kochav).	
	0 1 1 0 0	Louisville 7, Virginia 7.	
		6 plays, 72 yards, 02:16	
		(10:59) Timeout. (10:59) #38 B.Travelstead kickoff 65 yards to the UVA00, Touchback.	
		starts at 10:57	
		(10:55) No Huddle-Shotgun #0 X.Brown rush middle for 4 yards gain to the UVA29 (#41 R.Puryear; #26 M.Griffin). (10:18) No Huddle-Shotgun #10 A.Colandrea rush left for 15 yards gain to the UVA44 (#21 D.Hutchinson), 1ST DOWN.	R7
1-10	UVA44	(09:54) No Huddle-Shotgun #0 X.Brown rush left for 8 yards gain to the LOU48 (#10 B.Perry; #34 T.Quinn).	117
		(09:24) No Huddle-Shotgun #0 X.Brown rush middle for 0 yards to the LOU48 (#6 S.Clark).	DO
3-2	LOU48	(08:50) No Huddle-Shotgun #5 K.Pace rush middle for 5 yards gain to the LOU43 (#41 R.Puryear), 1ST DOWN. (08:35) Timeout.	R8
1-10	LOU43	(08:25) No Huddle-Shotgun #10 A.Colandrea pass incomplete deep left to #2 A.Greene Jr. thrown to LOU02 broken up by #3 Q.Riley QB hurried by #94 J.Guerad.	
		(08:18) No Huddle-Shotgun #5 K.Pace rush left for 9 yards gain to the LOU34 (#10 B.Perry).	
		(07:41) No Huddle-Shotgun #10 A.Colandrea rush right for 3 yards gain to the LOU31 (#98 A.Green), 1ST DOWN.	R9
1-10	LOUST	(07:04) No Huddle-Shotgun #10 A.Colandrea pass complete short right to #9 J.Gibson caught at LOU36, for 0 yards to the LOU31 (#12 T.McDonald).	
2-10	LOU31	(06:27) No Huddle-Shotgun #5 K.Pace rush middle for 7 yards gain to the LOU24 (#94 J.Guerad) PENALTY UVA Holding (#55 B.Stevens) 10 yards from LOU31 to LOU41. NO PLAY.	
2-20	LOU41	(06:12) No Huddle-Shotgun #10 A.Colandrea pass complete short left to #16 T.Neville caught at LOU41, for 7 yards to the LOU34 (#21 D.Hutchinson).	
3-13	LOU34	(05:36) No Huddle-Shotgun #10 A.Colandrea pass complete short middle to #8 M.Fields caught at LOU22, for 13 yards to	P10
1-10	LOU21	the LOU21 (#21 D.Hutchinson), 1ST DOWN. (05:11) No Huddle-Shotgun #10 A.Colandrea pass complete short left to #16 T.Neville caught at LOU17, for 4 yards to the LOU17, End Of Play.	
2-6	LOU17	(04:52) No Huddle-Shotgun #10 A.Colandrea pass incomplete short right thrown to LOU11 QB hurried by #9 A.Gillotte.	
3-6	LOU17	(04:49) No Huddle-Shotgun #10 A.Colandrea pass complete short right to #16 T.Neville caught at LOU12, for 5 yards to the LOU12 (#12 T.McDonald) PENALTY LOU UNS: Unsportsmanlike Conduct (#98 A.Green) 6 yards from LOU12 to LOU06,	X11
1-G	LOU06	1ST DOWN. (04:33) No Huddle-Shotgun #10 A.Colandrea pass complete short middle to #85 K.Courtney caught at LOU11, for 7 yards	
		loss to the LOU13 (#6 S.Clark).	
2-G	LOU13	(03:53) Timeout by UVA. (03:51) No Huddle-Shotgun #0 X.Brown rush right for 1 yard gain to the LOU12 (#99 D.Tell).	
3-G	LOU12	(03:11) No Huddle-Shotgun #10 A.Colandrea rush middle for 9 yards gain to the LOU03 (#14 C.Thornton).	
4-G	LOU03	(02:26) No Huddle-Shotgun #10 A.Colandrea pass incomplete short right to #85 K.Courtney thrown to LOU00 broken up by #20 T.Holloway, TURNOVER ON DOWNS.	
		18 plays, 72 yards, 08:33	
		ve starts at 02:24 (02:21) Shotgun #25 I.Brown rush right for 2 yards gain to the LOU05 (#7 J.Jackson; #90 J.Carter).	
1-10	LO003	(02:21) Shotgun #25 I.Brown rush right for 2 yards gain to the LOO05 (#7 J.Jackson; #90 J.Carter).	
2-8		(01:57) Shotgun #25 I.Brown rush middle for 5 yards gain to the LOU10 (#5 K.Robinson; #82 K.Butler).	
3-3	LOUIU	(01:13) Shotgun #9 T.Shough pass complete short middle to #1 J.Brooks caught at LOU12, for 2 yards to the LOU12 (#5 K.Robinson). The previous play is under automatic review - "Short of the line to gain". PLAY STANDS.	
4-1	LOU12	(01:06) #39 C. Schwartz punt 43 yards to the UVA45 #26 E. Davies return 3 yards to the UVA48 (#35 A. Watts).	

Virginia drive starts at 00:57

- 1-10 UVA48 (00:54) No Huddle-Shotgun #10 A.Colandrea pass incomplete short right to #5 K.Pace thrown to LOU49. 2-10 UVA48 (00:51) No Huddle-Shotgun #10 A.Colandrea rush middle for 1 yard loss to the UVA47 (#91 R.Kinley).
- 3-11 UVA47 (00:42) No Huddle-Shotgun #10 A.Colandrea sacked for loss of 1 yard to the UVA46 (#98 A.Green).
 - (00:38) Timeout by LOU.
- 4-12 UVA46 (00:35) #38 D.Sparks punt 47 yards to the LOU07 #24 A.Huggins-Bruce return 0 yards to the LOU07 (#25 D.Lane Jr.).

LOU12 (01:06) #39 C.Schwartz punt 43 yards to the UVA45 #26 E.Davies return 3 yards to the UVA48 (#35 A.Watts).



3 plays, 9 yards, 01:27

3 plays, -2 yards, 00:28

Louisville drive starts at 00:29
1-10 LOU07 (00:24) Shotgun #26 D.Watson rush right for 3 yards gain to the LOU10 (#82 K.Butler; #10 B.Smiley III).

1 plays, 3 yards, 00:29

		Time		1st D	owns		Conve	ersions			
Summary	Score	Poss	R	Р	X	Т	3rd	4td	Rushing	Passing	Penalties
Louisville	7	04:31	2	1	0	3	0-2	0-0	6-52	3-5-0-32	1-6
Virginia	0	10:29	3	1	1	5	3-7	0-1	13-60	6-11-0-22	2-15



SECOND QUARTER	LOU	UVA
Score	7	0
FIRST DOWNS	3	5
RUSHES-YARDS (NET)	6-52	13-60
PASSING YDS (NET)	32	22
Passes Cmp-Att-Int	3-5-0	6-11-0
TOTAL OFFENSE PLAYS-YARDS	11-84	24-82
Fumble Returns-Yards	0-0	0-0
Punt Returns-Yards	2-0	2-12
Kickoff Returns-Yards	0-0	0-0
Interception Returns-Yards	0-0	0-0
Punts (Number-Avg)	2-46.0	2-34.0
Fumbles-Lost	0-0	0-0
Penalties-Yards	1-6	2-15
Possession Time	04:31	10:29
Third-Down Conversions	0 of 2	3 of 7
Fourth-Down Conversions	0 of 0	0 of 1
Red-Zone Scores-Chances	1-1	0-1
LOUISVILLE	VIRGIN	IIA
Dushing No Coin Look Not TD Ly Ave Dushing	No Colo	Lana Nat TD La Avan

Punt Returns

Ethan Davies

LOUISVILLE								
Rushing	No.	Gain	Loss	Net	TD	Lg	Avg	
Isaac Brown	5	49	0	49	1	23	9.8	
Duke Watson	1	3	0	3	0	3	3.0	

Passing	C-A-I	Y	/ds	TD	Lo	ng	Sack
Tyler Shough	3-5-0		32	0	2	1	0
Receiving	TAR	No.	Yard	s	YAC	TD	Long
Ja'Corey Brooks	2	2	11		4	0	9
Caullin Lacy	2	1	21		5	0	21
Isaac Brown	1	0	0		0	0	0

Punting	No.	Yds	Avg	Long	In20	ТВ	
Carter Schwartz	2	92	46.0	49	0	0	
Punt Returns	No.		Yards	TD	Lo	ng	
Caullin Lacy	1		0	0		0	
Ahmari Huggins-Bruce	1		0	0	(0	
Kick Returns	No.		Yards TD		Long		
Tackles	UA-A		Total	Sacks		TFL	
Ben Perry	2-1		3	0.0		0.0	
D'Angelo Hutchinson	3-0		3	0.0		0.0	
Ramon Puryear	2-1		3	0.0		0.0	
Adonijah Green	2-0	2		1.0		1.0	
Qtr Time Scoring Play							

VINGINIA								
Rushing	No.	Gain	Loss	Net	TD	Lg	Avg	
Anthony Colandrea	6	35	2	33	0	15	5.5	
Kobe Pace	2	14	0	14	0	9	7.0	
Xavier Brown	5	13	0	13	0	8	2.6	
Passing	C-A	-I	Yds	TD	Long	g	Sack	
Anthony Colandrea	6-11	-0	22	0	13		1	
Receiving	TAR	No.	Yards	s YA	C	TD	Long	
Tyler Neville	3	3	16	7	,	0	7	
Malachi Fields	1	1	13	1		0	13	
Jaden Gibson	1	1	0	5	5	0	0	
Kameron Courtney	2	1	-7	-2	2	0	0	
Punting	No.	Yds	Avg	Lor	ng	In20	ТВ	
Daniel Sparks	2	68	34.0	47	,	1	0	

Kick Returns	No.	. Yards TD		Long	
Tackles	UA-A	Total	Sacks	TFL	
Kam Robinson	1-1	2	0.0	0.0	
Kameron Butler	0-2	2	0.0	0.0	
Ben Smiley III	0-1	1	0.0	0.0	
Davis Lane Jr.	1-0	1	0.0	0.0	
				V-H	

Yards

12

TD

0

No.

2

2nd $\,$ 10:59 $\,$ LOU - #25 $\,$ I.Brown 7 yd rush (#38 $\,$ B.Travelstead kick), 6-72, 02:16

7-0

Long

9



P7

X8

R12

R9

3rd Quarter

(15:00) #38 D.Sparks kickoff 63 yards to the LOU02 #25 I.Brown return 18 yards to the LOU20 (#0 X.Brown).

Louisville drive starts at 14:55

1-10 LOU20 (14:52) Shotgun #9 T.Shough pass complete short right to #25 I.Brown caught at LOU15, for 1 yard to the LOU21 (#4

K.Smith).
2-9 LOU21 (14:25) Shotgun #9 T.Shough pass complete short middle to #1 J.Brooks caught at LOU35, for 61 yards to the UVA18 (#4 K.Smith), 1ST DOWN.

1-10 UVA18 (13:49) Shotgun #25 I.Brown rush middle for 6 yards gain to the UVA12 (#7 J.Jackson; #5 K.Robinson).

2-4 UVA12 (13:24) Shotgun #25 I.Brown rush right for 2 yards gain to the UVA10 (#55 A.Britton) PENALTY LOU Holding (#50 P.Nygra) 10 yards from UVA12 to UVA22. NO PLAY.

2-14 UVA22 (13:02) Shotgun #9 T.Shough pass incomplete short right to #5 C.Lacy thrown to UVA10 broken up by #2 C.Hardy PENALTY UVA Pass Interference (#2 C.Hardy) 14 yards from UVA22 to UVA08, 1ST DOWN.

1-G UVA08 PENALTY LOU False Start (#0 C.Bell) 5 yards from UVA08 to UVA13. NO PLAY.

1-G UVA13 (12:55) Shotgun #9 T.Shough pass incomplete short middle to #1 J.Brooks thrown to UVA01 broken up by #4 K.Smith.

2-G UVA13 (12:52) Shotgun #9 T.Shough pass incomplete short left to #1 J.Brooks thrown to UVA00.

3-G UVA13 (12:45) Shotgun #9 T.Shough pass incomplete short left to #0 C.Bell thrown to UVA00.

4-G UVA13 (12:40) #38 B.Travelstead field goal attempt from 31 yards GOOD (H: #93 B.Hodges, LS: #48 S.Kochav), clock 12:38.

Louisville 10, Virginia 7.

8 plays, 67 yards, 02:17

(12:38) Timeout.

(12:38) #38 B.Travelstead kickoff 65 yards to the UVA00 #20 J.Sanker return 14 yards to the UVA14 (#49 K.Hughes).

Virginia drive starts at 12:33

1-10 UVA14 (12:26) No Huddle-Shotgun #10 A.Colandrea sacked for loss of 2 yards to the UVA12 (#41 R.Puryear)

2-12 UVA12 (12:02) No Huddle-Shotgun #10 A.Colandrea rush left for 13 yards gain to the UVA25 (#26 M.Griffin), 1ST DOWN.

1-10 UVA25 (11:32) No Huddle-Shotgun #10 A.Colandrea pass incomplete short left to #8 M.Fields thrown to UVA44 broken up by #14 C.Thornton.

2-10 UVA25 (11:27) No Huddle-Shotgun #28 N. Vaughn rush middle for 5 yards gain to the UVA30 (#35 A. Watts).

3-5 UVA30 (10:56) No Huddle-Shotgun #10 A.Colandrea pass incomplete short right to #8 M.Fields thrown to ÚVA33 QB hurried by #9 A.Gillotte.

I-5 UVA30 (10:46) #38 D.Sparks punt 16 yards to the UVA14 #18 T.Capers return 0 yards to the UVA14.

5 plays, 16 yards, 01:47

Louisville drive starts at 10:46

(10:46) Timeout.

1-10 UVA14 (10:43) Shotgun #25 I.Brown rush left for 14 yards gain to the UVA00 TOUCHDOWN, clock 10:40, 1ST DOWN.

UVA03 #38 B.Travelstead kick attempt good (H: #93 B.Hodges, LS: #48 S.Kochav).

Louisville 17, Virginia 7.

1 plays, 14 yards, 00:06

(10:40) #38 B.Travelstead kickoff 65 yards to the UVA00, Touchback.

Virginia drive starts at 10:40

1-10 UVA25 (10:38) No Huddle-Shotgun #10 A.Colandrea rush middle for 0 yards to the UVA25 (#12 T.McDonald).

2-10 UVA25 (10:01) No Huddle-Shotgun #10 A.Colandrea pass complete short left to #5 K.Pace caught at UVA26, for 5 yards to the UVA30 (#32 J.Davis).

3-5 UVA30 (09:44) No Huddle-Shotgun #10 A.Colandrea pass complete short middle to #85 K.Courtney caught at UVA31, for 6 yards P13 to the UVA36 (#98 A.Green), 1ST DOWN.

1-10 UVA36 (09:22) No Huddle-Shotgun #10 A.Colandrea pass incomplete short left to #8 M.Fields thrown to UVA44 PENALTY UVA Holding (#54 B.Steen) 10 yards from UVA36 to UVA26. NO PLAY.

1-20 UVA26 (09:18) No Huddle-Shotgun #10 A.Colandrea pass incomplete short left to #5 K.Pace thrown to UVA30.

2-20 UVA26 (09:14) No Huddle-Shotgun #10 A.Colandrea pass complete short right to #16 T.Neville caught at UVA31, for 6 yards to the UVA32 (#12 T.McDonald).

3-14 UVA32 (08:30) No Huddle-Shotgun #10 A.Colandrea pass complete short right to #8 M.Fields caught at UVA50, for 23 yards to the P14 LOU45 (#26 M.Griffin), 1ST DOWN.

1-10 LOU45 (07:59) No Huddle-Shotgun #10 A.Colandrea rush left for 7 yards gain to the LOU38, End Of Play.

2-3 LOU38 (07:38) No Huddle-Shotgun #10 A.Colandrea pass complete short left to #8 M.Fields caught at LOU33, for 24 yards to the P15 LOU14 (#26 M.Griffin), 1ST DOWN.

1-10 LOU14 (06:55) No Huddle-Shotgun #5 K.Pace rush middle for 3 yards loss to the LOU17 (#93 J.Dawson).

2-13 LOU17 (06:12) No Huddle-Shotgun #10 A.Colandrea pass incomplete short left to #6 J.Wilson thrown to LOU12.

3-13 LOU17 (06:05) No Huddle-Shotgun #10 A.Colandrea pass complete short left to #5 K.Pace caught at LOU22, for 4 yards to the LOU13 (#41 R.Puryear).

4-9 LOU13 (05:27) #41 W.Bettridge field goal attempt from 31 yards GOOD (H: #38 D.Sparks, LS: #81 P.Bunch), clock 05:26.

Louisville 17, Virginia 10.

12 plays, 62 yards, 05:14

(05:26) Timeout.

(05:26) #38 D.Sparks kickoff 65 yards to the LOU00, Touchback.

Louisville drive starts at 05:26

1-10 LOU25 (05:24) Shotgun #9 T.Shough pass incomplete deep right to #1 J.Brooks thrown to UVA45 PENALTY LOU UNS:

Unsportsmanlike Conduct (#0 C.Bell) 12 yards from LOU25 to LOU13.

2-22 LOU13 (05:18) Shotgun #9 T.Shough pass complete short right to #24 A.Huggins-Bruce caught at LOU11, for 1 yard to the LOU14 (#20 J.Sanker; #7 J.Jackson).

3-21 LOU14 (04:39) Shotgun #9 T.Shough pass incomplete deep right to #11 J.Johnson thrown to UVA40 broken up by #9 J.Jackson.

4-21 LOU14 (04:30) #93 B.Hodges punt 46 yards to the UVA40 fair catch by #26 E.Davies at UVA40.

Virginia drive starts at 04:26

1-10 UVA40 (04:23) No Huddle-Shotgun #10 A.Colandrea rush right for 3 yards gain to the UVA43 (#6 S.Clark).

2-7 UVA43 (04:00) No Huddle-Shotgun #10 A.Colandrea pass complete short middle to #8 M.Fields caught at UVA47, for 9 yards to the P16

3 plays, -11 yards, 01:00



P18

R10

LOU48 (#	#34 T.Quin	n: #26 M	.Griffin).	1ST	DOWN.
----------	------------	----------	------------	-----	-------

			ort right thrown to LOU38.

2-10 LOU48 (03:37) No Huddle-Shotgun #5 K.Pace rush middle for 2 yards gain to the LOU46 (#6 S.Clark).

(03:01) No Huddle-Shotgun #10 A.Colandrea pass complete short middle to #8 M.Fields caught at LOU35, for 14 yards to 3-8 LOU46 P17 the LOU32 (#23 T.Nicholson), 1ST DOWN.

1-10 LOU32 (02:16) No Huddle-Shotgun #8 M.Fields pass complete deep left to #16 T.Neville caught at LOU10, for 22 yards to the LOU10, End Of Play, 1ST DOWN.

(01:55) Timeout by LOU.

LOU10 (01:52) No Huddle-Shotgun #10 A.Colandrea pass incomplete short left to #16 T.Neville thrown to LOU05. 1-G

2-G LOU10 (01:47) No Huddle-Shotgun #5 K.Pace rush left for 4 yards gain to the LOU06 (#12 T.McDonald), out of bounds.

(01:05) No Huddle-Shotgun #10 A.Colandrea pass incomplete short left to #8 M.Fields thrown to LOU00 broken up by #14 3-G LOU06 C.Thornton.

LOU06 (00:59) #41 W.Bettridge field goal attempt from 23 yards GOOD (H: #38 D.Sparks, LS: #81 P.Bunch), clock 01:00

Louisville 17, Virginia 13.

10 plays, 54 yards, 03:26

(01:00) #38 D.Sparks kickoff 65 yards to the LOU00, Touchback.

Louisville drive starts at 01:00

1-10 LOU25 (00:55) Shotgun #25 I.Brown rush middle for 12 yards gain to the LOU37 (#20 J.Sanker), 1ST DOWN.

1-10 LOU37 (00:24) Shotgun #25 I.Brown rush right for 3 yards gain to the LOU40 (#29 K.Shine).

(15:00) Timeout.

		Time		1st D	owns		Conve	ersions			
Summary	Score	Poss	R	Р	X	Т	3rd	4td	Rushing	Passing	Penalties
Louisville	10	04:28	2	1	1	4	0-2	0-0	4-35	3-9-0-63	3-27
Virginia	6	10:32	1	6	0	7	3-6	0-0	9-29	9-16-0-113	2-24



THIRD QUARTER										LOU				UVA	١	
Score										10				6		
FIRST DOWNS										4				7		
RUSHES-YARDS (NET)									4-35				9-29)	
PASSING YDS (NET)										63				113		
Passes Cmp-Att-Int										3-9-0				9-16-	0	
TOTAL OFFENSE PLA	YS-YAF	RDS								13-98				25-14	2	
Fumble Returns-Yards										0-0				0-0		
Punt Returns-Yards										0-0				0-0		
Kickoff Returns-Yards										1-18				1-14	ļ	
Interception Returns-Ya	ards									0-0				0-0		
Punts (Number-Avg)										1-46.0				116	.0	
Fumbles-Lost										0-0				0-0		
Penalties-Yards										3-27				2-24	ļ	
Possession Time										04:28				10:3	2	
Third-Down Conversions	S									0 of 2				3 of	6	
Fourth-Down Conversio	ns									0 of 0				0 of	0	
Red-Zone Scores-Chan	ces									2-3				2-2		
	L	ouisv	'ILLE								VIRG	AINIA				
Rushing	No.	Gain	Loss	Net	TD	Lg	Avg		Rushing	No.	Gain	Loss	Net	TD	Lg	Avg
Isaac Brown	4	35	0	35	1	14	8.8		Anthony Colandrea	5	23	2	21	0	13	4.2
									Noah Vaughn	1	5	0	5	0	5	5.0
									Kobe Pace	3	6	3	3	0	4	1.0
Passing	C-A-I	Y	ds T	D	Long		Sack		Passing	C-A	-I	Yds	TD	Lon	g	Sack
Tyler Shough	3-9-0	6	3 ()	61		0		Anthony Colandrea	8-15	-0	91	0	24		1
									Malachi Fields	1-1-	0	22	0	22		0
Receiving	TAR	No.	Yards	YA	C 1	ΓD	Long		Receiving	TAR	No.	Yards	s YA	AC	TD	Long
Ja'Corey Brooks	4	1	61	47	,	0	61	•	Malachi Fields	7	4	70	3	2	0	24
Isaac Brown	1	1	1	6		0	1		Tyler Neville	3	2	28			0	22
Ahmari Huggins-Bruce	1	1	1	3		0	1		Kobe Pace	3	2	9	1	3	0	5
Caullin Lacy	1	0	0	0		0	0		Kameron Courtney	1	1	6		5	0	6
Punting	No.	Yds	Avg	Lon	g	In20	ТВ		Punting	No.	Yds	Avg	Lo	ng	In20	ТВ
Brady Hodges	1	46	46.0	46		0	0		Daniel Sparks	1	-16	-16.0	()	0	0
Punt Returns	No.		Yards	Т	D.	L	ong		Punt Returns	No.		Yards	,	TD	L	.ong
Kick Returns	No.		Yards	T	D.	L	ong.		Kick Returns	No.		Yards		TD	L	.ong
Isaac Brown	1		18		0		18		Jonas Sanker	1		14		0		14
Tackles	UA-A	4	Total	S	acks		TFL		Tackles	UA-	·A	Total		Sacks		TFL
M.J. Griffin	3-1		4		0.0		0.0		James Jackson	0-2	2	2		0.0		0.0
Tamarion McDonald	3-0		3		0.0		0.0		Jonas Sanker	1-1		2		0.0		0.0
Ramon Puryear	2-0		2		1.0		1.0		Kendren Smith	2-0		2		0.0		0.0
Stanquan Clark	2-0		2		0.0		0.0		Kam Robinson	0-		1		0.0		0.0
Qtr Time Scoring Pl	lay															V-H
0.4 10.00 1011 #00	-															2.0



3-0

10-0

10-3

10-6

3rd 12:38 LOU - #38 B.Travelstead 31 yd FG, 8-67, 02:17

3rd 01:00 UVA - #41 W.Bettridge 23 yd FG, 10-54, 03:26

05:26 UVA - #41 W.Bettridge 31 yd FG, 12-62, 05:14

3rd

10:40 LOU - #25 I.Brown 14 yd rush (#38 B.Travelstead kick), 1-14, 00:06

4th Quarter

		4th Quarter	
		(15:00) Timeout. (14:58) Shotgun #25 I.Brown rush middle for 19 yards gain to the UVA41 (#20 J.Sanker), out of bounds, 1ST DOWN.	R11
		(14:16) Shotgun #26 D.Watson rush left for 1 yard gain to the UVA40 (#5 K.Robinson). (13:49) Shotgun #9 T.Shough pass complete short right to #83 M.Redman caught at UVA25, for 22 yards to the UVA18	P12
1-10	UVA18	(#29 K.Shine), 1ST DOWN. (13:22) Shotgun #26 D.Watson rush middle for 4 yards gain to the UVA14 (#20 J.Sanker; #55 A.Britton).	
		(12:50) Shotgun #25 I.Brown rush left for 2 yards loss to the UVA16 (#15 C.Bennett Jr.). (12:08) Shotgun #9 T.Shough sacked for loss of 7 yards to the UVA23 (#5 K.Robinson).	
		(11:50) #38 B.Travelstead field goal attempt from 41 yards NO GOOD (H: #93 B.Hodges, LS: #48 S.Kochav), clock 11:47, TURNOVER ON DOWNS.	
		9 plays, 52 yards, 04:13	
Virgir	nia drive	starts at 11:47 (11:47) Timeout.	
1-10	UVA23	(11:47) Timeout. (11:43) No Huddle-Shotgun #10 A.Colandrea pass complete deep left to #85 K.Courtney caught at LOU50, for 27 yards to the UVA50 (#14 C.Thornton), out of bounds, 1ST DOWN.	P19
		(11:23) No Huddle-Shotgun #0 X.Brown rush middle for 2 yards gain to the LOU48 (#99 D.Tell; #9 A.Gillotte).	
		(10:47) No Huddle-Shotgun #10 A.Colandrea pass complete short right to #8 M.Fields caught at LOU48, for 7 yards to the LOU41 (#6 S.Clark; #10 B.Perry).	
3-1 3-6	LOU41	PENALTY UVA False Start (#54 B.Steen) 5 yards from LOU41 to LOU46. NO PLAY. (10:09) No Huddle-Shotgun #10 A.Colandrea pass complete short right to #0 X.Brown caught at LOU40, for 46 yards to the	P20
0 0		LOU00 TOUCHDOWN, clock 10:03, 1ST DOWN.	1 20
	LOU03	#41 W.Bettridge kick attempt good (H: #38 D.Sparks, LS: #81 P.Bunch). Louisville 17, Virginia 20.	
		4 plays, 77 yards, 01:44	
Louis	evilla dri	(10:03) #38 D.Sparks kickoff 60 yards to the LOU05 #25 I.Brown return 13 yards to the LOU18 (#20 J.Sanker).	
		(09:51) Shotgun #9 T.Shough pass complete deep left to #0 C.Bell caught at UVA39, for 45 yards to the UVA37 (#9	P13
1-10	UVA37	J.Jackson), 1ST DOWN. (09:19) Shotgun #9 T.Shough pass complete short right to #21 D.Chaney, Jr. caught at UVA37, for 0 yards to the UVA37, out of bounds at UVA37.	
2-10	UVA37	(09:12) Shotgun #9 T.Shough pass complete short left to #83 M.Redman caught at UVA40, for 3 yards loss to the UVA40	
3-13	UVA40	(#7 J.Jackson). (08:30) Shotgun #9 T.Shough pass intercepted by #30 E.Minter at UVA03, End Of Play. 4 plays, 42 yards, 01:32	
		starts at 08:25	
		(08:18) No Huddle-Shotgun #5 K.Pace rush middle for 8 yards gain to the UVA11 (#20 T.Holloway). (08:06) Timeout.	
	UVA11 UVA10	(07:57) No Huddle-Shotgun #5 K.Pace rush middle for 1 yard loss to the UVA10 (#32 J.Davis). (07:13) No Huddle-Shotgun #10 A.Colandrea pass complete short left to #5 K.Pace caught at UVA16, for 6 yards to the	
0 0	OVATO	UVA16 (#32 J.Davis) PENALTY UVA Ineligible Downfield on Pass (#55 B.Stevens) 5 yards from UVA10 to UVA05. NO PLAY.	
		(06:46) No Huddle-Shotgun #10 A.Colandrea pass incomplete short right to #8 M.Fields thrown to UVA20. PENALTY UVA False Start (#20 J.Sanker) 2 yards from UVA05 to UVA03. NO PLAY.	
		(06:39) #38 D.Sparks punt 56 yards to the LÓU41 #24 A.Huggins-Bruce return for loss of 8 yards to the LOU33 (#20	
		J.Sanker). 3 plays, 0 yards, 01:52	
		ve starts at 06:33	
1-10 2-12	LOU33 LOU31	(06:30) Shotgun #25 I.Brown rush right for 2 yards loss to the LOU31 (#5 K.Robinson). (05:54) Shotgun #9 T.Shough pass complete short left to #5 C.Lacy caught at LOU41, for 18 yards to the LOU49 (#29 K.Shine), 1ST DOWN.	P14
_	LOU49	(05:36) Shotgun #25 I.Brown rush middle for 3 yards gain to the UVA48 (#82 K.Butler).	
	UVA48 UVA48	(05:00) Shotgun #9 T.Shough pass incomplete short left to #0 C.Bell thrown to UVA38. (04:53) Shotgun #9 T.Shough pass complete short middle to #5 C.Lacy caught at UVA46, for 9 yards to the UVA39 (#18	P15
		M.Diatta; #7 J.Jackson), 1ST DOWN.	•
	UVA39 UVA39	(04:18) Shotgun #9 T.Shough pass incomplete short right thrown to UVA25 QB hurried by #15 C.Bennett Jr (04:12) Shotgun #25 I.Brown rush middle for 18 yards gain to the UVA21 (#4 K.Smith), 1ST DOWN.	R16
1-10	UVA21	(03:49) Shotgun #25 I.Brown rush right for 1 yard loss to the UVA22 (#20 J.Sanker; #7 J.Jackson).	
2-11	UVA22	(03:12) Shotgun #9 T.Shough pass complete short left to #11 J.Johnson caught at UVA22, for 14 yards to the UVA08 (#4 K.Smith), 1ST DOWN.	P17
1-G	UVA08	(02:38) Shotgun #26 D.Watson rush middle for 3 yards gain to the UVA05 (#18 M.Diatta). (02:00) Timeout.	
~ ~		204 ET 01 - 1 - 10 T 01 - 1 - 1 - 1 - 1 - 1 - 1 - 1 - 1 - 1	

UVA03 #38 B.Travelstead kick attempt good (H: #93 B.Hodges, LS: #48 S.Kochav) Louisville 24, Virginia 20.

TOUCHDOWN, clock 01:55.

(01:55) #38 B.Travelstead kickoff 65 yards to the UVA00, Touchback.

Virginia drive starts at 01:55

1-10 LIVASE (01:50) ** 1-10 UVA25 (01:52) No Huddle-Shotgun #10 A.Colandrea pass complete short middle to #85 K.Courtney caught at UVA25, for 8 yards to the UVA33, out of bounds at UVA33.

2-G UVA05 (01:57) Shotgun #9 T.Shough pass complete short right to #11 J.Johnson caught at UVA00, for 5 yards to the UVA00

- (01:46) No Huddle-Shotgun #10 A.Colandrea pass complete short right to #85 K.Courtney caught at UVA41, for 8 yards to UVA33 P21 the UVA41, End Of Play, 1ST DOWN.
- 1-10 UVA41 (01:32) No Huddle-Shotgun #10 A.Colandrea pass complete short right to #8 M.Fields caught at UVA49, for 8 yards to the ÙVA49, End Of Play.



2-2 UVA49 (01:14) No Huddle-Shotgun #10 A.Colandrea pass complete short left to #2 A.Greene Jr. caught at LOU39, for 12 yards to P22 the LOU39 (#14 C.Thornton), 1ST DOWN.

1-10 LOU39 (01:03) No Huddle-Shotgun #10 A.Colandrea pass incomplete short right to #8 M.Fields thrown to LOU30 broken up by #3 Q.Riley.

2-10 LOU39 (01:02) No Huddle-Shotgun #10 A.Colandrea pass incomplete short right to #8 M.Fields thrown to LOU40 broken up by #14 C.Thornton.

3-10 LOU39 (00:57) No Huddle-Shotgun #10 A.Colandrea pass incomplete short left to #8 M.Fields thrown to LOU29.

4-10 LOU39 (00:54) No Huddle-Shotgun #10 A.Colandrea pass incomplete short middle to #16 T.Neville thrown to LOU27 broken up by #21 D.Hutchinson, TURNOVER ON DOWNS.

8 plays, 36 yards, 01:07

Louisville drive starts at 00:48

1-10 LOU39 (00:48) Shotgun #25 I.Brown rush middle for 1 yard gain to the LOU40 (#90 J.Carter; #18 M.Diatta).

(00:43) Timeout by UVA.

2-9 LOU40 (00:40) Shotgun #26 D.Watson rush middle for 8 yards gain to the LOU48 (#9 J.Jackson; #29 K.Shine).

(00:34) Timeout by UVA.

3-1 LOU48 (00:32) Shotgun #26 D.Watson rush right for 2 yards gain to the LOU50 (#2 C.Hardy), 1ST DOWN. 3 plays, 11 yards, 00:48

R18

		Time		1st D	owns		Conve	rsions			
Summary	Score	Poss	R	Р	X	Т	3rd	4td	Rushing	Passing	Penalties
Louisville	7	10:17	3	5	0	8	2-4	0-0	13-47	8-11-1-110	0-0
Virginia	7	04:43	0	4	0	4	1-3	0-1	3-9	7-12-0-116	3-12





FOURTH QUARTE	R								LOU				UVA		
Score									7				7		
FIRST DOWNS									8				4		
RUSHES-YARDS (I	NET)								13-47				3-9		
PASSING YDS (NE	T)								110				116		
Passes Cmp-Att-Int	İ								8-11-1				7-12-0)	
TOTAL OFFENSE	PLAYS-Y	ARDS							24-157				15-125	5	
Fumble Returns-Yar	rds								0-0				0-0		
Punt Returns-Yards									18				0-0		
Kickoff Returns-Yar	ds								1-13				0-0		
Interception Returns	s-Yards								0-0				1-0		
Punts (Number-Avg)								0-0.0				1-56.0)	
Fumbles-Lost									0-0				0-0		
Penalties-Yards									0-0				3-12		
Possession Time									10:17				04:43		
Third-Down Convers	sions								2 of 4				1 of 3		
Fourth-Down Conve	rsions								0 of 0				0 of 1		
Red-Zone Scores-C	hances								1-1				0-0		
LOUISVILLE										VIRG	INIA				
Rushing	No.	Gain	Loss	Net	TD	Lg	Avg	Rushing	No.	Gain	Loss	Net	TD	Lg	Avg
Isaac Brown	7	41	5	36	0	19	5.1	Kobe Pace	2	8	1	7	0	8	3.5
Duke Watson	5	18	0	18	0	8	3.6	Xavier Brow	wn 1	2	0	2	0	2	2.0

Isaac Brown	7	41	5	36	0 1	9 5.1
Duke Watson	5	18	0	18	0	8 3.6
Tyler Shough	1	0	7	-7	0	0 -7.0
Passing	C-A-	I	Yds	TD	Long	Sack
Tyler Shough	8-11-	1	110	1	45	1
Receiving	TAR	No.	Yard	s YA	C TD	Long
Caullin Lacy	3	2	27	15	5 0	18
Mark Redman	2	2	19	7	0	22
Jamari Johnson	2	2	19	14	1	14
Chris Bell	2	1	45	2	0	45
Punting	No.	Yds	Avg	Lon	g In2	:0 TB

Punt Returns	No.	Yards	TD	Long
Ahmari Huggins-Bruce	1	-8	0	0
Kick Returns	No.	Yards	TD	Long
Isaac Brown	1	13	0	13
Tackles	UA-A	Total	Sacks	TFL
Corey Thornton	2-0	2	0.0	0.0
Ashton Gillotte	0-1	1	0.0	0.0
Ben Perry	0-1	1	0.0	0.0
Dezmond Tell	0-1	1	0.0	0.0
Otr Time Scoring Pla	av.			

Passing	C-A-l	İ	Yds	TD	Lo	ong	Sack
Anthony Colandrea	7-12-0	0	116	1	4	46	0
Receiving	TAR	No.	Yards	3	YAC	TD	Long
Kameron Courtney	3	3	43		8	0	27
Malachi Fields	6	2	15		7	0	8
Xavier Brown	1	1	46		40	1	46
Andre Greene Jr.	1	1	12		0	0	12
Punting	No.	Yds	Avg		Long	In20	ТВ
Daniel Sparks	1	56	56.0		56	0	0
Punt Returns	No.		Yards		TD	L	ona

Kick Returns	No.	Yards	וט	Long
Tackles	UA-A	Total	Sacks	TFL
Jonas Sanker	3-2	5	0.0	0.5
James Jackson	1-2	3	0.0	1.5
Kam Robinson	3-0	3	1.0	2.0
Kempton Shine	2-1	3	0.0	0.0
				V-H

4th 10:03 UVA - #0 X.Brown 46 yd pass from #10 A.Colandrea (#41 W.Bettridge kick), 4-77, 01:44
 4th 01:55 LOU - #11 J.Johnson 5 yd pass from #9 T.Shough (#38 B.Travelstead kick), 11-67, 04:38

7-7

0-7



Date: Oct 19, 2024 Site: Clemson, South Carolina Stadium: Memorial Stadium Attendance: 80100

SCORE BY QUARTERS

Team	1st	2nd	3rd	4th	Total
Virginia	3	7	0	21	31
Clemson	3	14	21	10	48

SCORING SUMMARY

Qtr	Time	Scoring Play	V-H
1st	07:56	CLEM - #81 N.Hauser 29 yd FG, 11-74, 05:24	0-3
1st	00:53	UVA - #41 W.Bettridge 20 yd FG, 14-80, 06:58	3-3
2nd	12:26	UVA - #83 D.Twitty 8 yd pass from #10 A.Colandrea (#41 W.Bettridge kick), 6-34, 02:34	10-3
2nd	07:38	CLEM - #7 P.Mafah 1 yd rush (#81 N.Hauser kick), 11-80, 04:42	10-10
2nd	03:42	CLEM - #7 P.Mafah 3 yd rush (#81 N.Hauser kick), 3-61, 01:19	10-17
3rd	09:23	CLEM - #11 O.Patt-Henry 11 yd pass from #2 C.Klubnik (#81 N.Hauser kick), 11-90, 05:31	10-24
3rd	04:31	CLEM - #0 A.Williams 36 yd rush (#81 N.Hauser kick), 8-68, 02:57	10-31
3rd	01:30	CLEM - #11 O.Patt-Henry 40 yd pass from #2 C.Klubnik (#81 N.Hauser kick), 4-49, 01:22	10-38
4th	14:53	UVA - #8 M.Fields 44 yd pass from #10 A.Colandrea (#41 W.Bettridge kick), 5-75, 01:37	17-38
4th	08:22	CLEM - #81 N.Hauser 22 yd FG, 14-70, 06:31	17-41
4th	02:11	UVA - #44 S.Wood Jr. 8 yd pass from #7 T.Muskett (#5 K.Pace pass from #7 T.Muskett), 9-65, 02:36	25-41
4th	01:54	CLEM - #1 T.Moore 34 yd pass from #2 C.Klubnik (#81 N.Hauser kick), 2-39, 00:14	25-48
4th	01:39	UVA - #26 E.Davies 65 yd pass from #7 T.Muskett (#26 E.Davies pass from #7 T.Muskett failed), 1-75, 00:15	31-48

TIME DETAILS

Kickoff time: 12:04 PM End of Game: 03:24 PM Total elapsed: 03:20

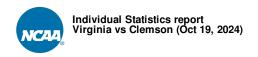
OFFICIALS

Referee: Nate Black Umpire: Tom Laverty Linesman: Anthony Maynor Line judge: Jim Slayton Back judge: Pat Ryan Field judge: Jake Dishawk Side judge: Jamal Shears Center judge: Larry Hayes Replay Official: Rusty Acree

WEATHER

Weather: Sunny 64 F Wind: North East 6 mph





FULL GAME

VIRGINIA

RUSHING	No.	Gain	Loss	Net	TD	Lg	Avg
Kobe Pace	10	35	0	35	0	11	3.5
Xavier Brown	5	32	0	32	0	11	6.4
Noah Vaughn	2	7	0	7	0	6	3.5
Grady Brosterhous	1	1	0	1	0	1	1.0
Anthony Colandrea	11	44	51	-7	0	20	-0.6
Totals:	29	119	51	68	0	20	2.3

PASSING	C-A-I	Yds	TD	Long	Sack
Anthony Colandrea	15-26-0	159	2	44	4
Tony Muskett	6-7-0	119	2	65	0
Totals:	21-33-0	278	4	65	4

RECEIVING			TAR	No.	Yard	s Y	AC	TD	Lor	ng
Chris Tyree			5	4	23		9	0	13	3
Malachi Fields			6	3	65	2	20	1	44	1
Tyler Neville			4	3	22	1	1	0	8	
Suderian Harrison			2	2	26	1	6	0	20)
Dakota Twitty			3	2	13	1	0	1	8	
Ethan Davies			1	1	65	3	37	1	65	5
Kobe Pace			2	1	25	2	27	0	25	5
Noah Vaughn			1	1	12	1	2	0	12	2
TyLyric Coleman			1	1	8		2	0	8	
Sackett Wood Jr.			1	1	8		4	1	8	
Andre Greene Jr.			3	1	7	- :	2	0	7	
JR Wilson			1	1	4	(0	0	4	
Jaden Gibson			1	0	0		0	0	0	
	Tot	als:	31	21	278	1:	50	4	65	5
PUNTING			No.	Yds	Avg	Lo	ng	In20) T	В
Daniel Sparks			6	272	45.3	5	3	1	(0
	Tot	als:	6	272	45.3	5	3	1	(0
RETURNS		Pun	t	ı	Kickof	f		Inter	cept	
	No	Yds	Lg	No	Yds	Lg	No	Yd	s L	-g
Noah Vaughn	0	0	0	1	17	17	0	0		0
Kam Robinson	0	0	0	0	0	0	1	8		8
Totals:	0	0	1	17	17	1	8		8	
FIELD GOALS		Qtr	Т	Time I		Dist R		esult	t	
Will Bettridge	Ţ	1st	0	0:53	2	0	G	OOD)	

KICKOFFS	No.	Yard	s .	Avg	ТВ	ОВ
Daniel Sparks	4	242		60.5	2	0
ALL-PURPOSE	Rush	Rcv	KR	PR	IR	Total
Malachi Fields	0	65	0	0	0	65
Ethan Davies	0	65	0	0	0	65
Kobe Pace	35	25	0	0	0	60
Noah Vaughn	7	12	17	0	0	36

FUMBLES

Virginia - Anthony Colandrea 2-1

Clemson - Jay Haynes 1-0,T.J. Moore 1-0

CLEMSON

RUSHING		No.	G	ain	Loss	N	et	TD	Lg	Avg
Phil Mafah		18	8	81	3	7	8	2	9	4.3
Antonio Williams		1	:	36	0	3	6	1	36	36.0
Jay Haynes		7	:	30	0	3	0	0	8	4.3
Cade Klubnik		6	:	34	5	2	9	0	13	4.8
Keith Adams Jr.		5	2	22	0	2	2	0	11	4.4
TEAM		1		0	1	-	1	0	0	-1.0
	Totals:	38	2	203	9	19	94	3	36	5.1
PASSING		(C-A	I	Yds	Т	D	Lo	ng	Sack
Cade Klubnik		23	3-3	5-1	308	;	3	4	10	0
Antonio Williams		1	I-1-	-0	34	(0	(34	0
Christopher Vizzina		1	I-1-	-0	3	(0		3	0
	Totals	: 25	5-3	7-1	345	;	3	4	10	0
RECEIVING		TA	R	No.	Yard	is	Y	AC	TD	Long
Troy Stellato		9		7	74		3	2	0	34
Jake Briningstool		6	6	5	38		1	2	0	13
T.J. Moore		6	6	4	78		7	7	1	34
Antonio Williams		3	}	3	44		1	3	0	28
Olsen Patt-Henry		2	2	2	51		3	7	2	40
Cole Turner		2	-	1	31		1	1	0	31
Phil Mafah		2	2	1	22		1	9	0	22
Jay Haynes		1		1	4		8	3	0	4
Misun Kelley		1		1	3		•	1	0	3
Harris Sewell		0)	0	0		(0	0	0
Adam Randall		2	2	0	0		()	0	0
Josh Sapp		1		0	0		(0	0	0
	Totals	: 3	5	25	34	5	14	40	3	40

PUNTING			No.	Yds	Avg	Lo	ng	In20	ТВ	
Aidan Swanson			2	85	42.5	4	9	0	0	
	Tot	als:	2	85	42.5	4	9	0	0	
RETURNS		Pun	unt Kickoff					Intercept		
	No	Yds	. Lg	No	Yds	Lg	No	Yd	s Lg	
Antonio Williams	2	2	2	0	0	0	0	0	0	
Jay Haynes	0	0	0	2	22	16	0	0	0	
Totals:	2	2	2	2	22	16	0	0	0	
FIELD GOALS		-	Qtr	Т	ime	Di	st	Re	sult	
Nolan Hauser			1st	0	7:56	29	9	GC	OOD	
Nolan Hauser			4th	08	3:22	2	2	GC	OOD	
KICKOFFS			No.	Ya	rds	Avg	l	ТВ	ОВ	
Robert Gunn III			9	58	35	65.0)	8	0	
ALL-PURPOSE			Rush	Rc	v KR	P	R	IR	Total	
Phil Mafah			78	22	9 0	()	0	100	
Antonio Williams			36	44	0	2	2	0	82	
T.J. Moore			0	78	0	()	0	78	
Troy Stellato			0	74	0	()	0	74	



FULL GAME	UVA	CLEM
FIRST DOWNS	20	28
Rushing	5	11
Passing	11	12
Penalty	4	5
NET YARDS RUSHING	68	194
Rushing Attempts	29	38
Average Per Rush	2.3	5.1
Rushing Touchdowns	0	3
Yards Gained Rushing	119	203
Yards Lost Rushing	51	9
NET YARDS PASSING	278	345
Completions-Attempts-Int	21-33-0	25-37-1
Average Per Attempt	8.4	9.3
Average Per Completion	13.2	13.8
Passing Touchdowns	4	3
TOTAL OFFENSE YARDS	346	539
Total offense plays	62	75
Average Gain Per Play	5.6	7.2
Fumbles: Number-Lost	2-1	2-0
Penalties: Number-Yards	6-61	10-97
PUNTS-YARDS	6-272	2-85
Average Yards Per Punt	45.3	42.5
Net Yards Per Punt	45	42.5
Inside 20	1	0
50+ Yards	4	0
Touchbacks	0	0
Fair catch	1	2
KICKOFF-YARDS	4-242	9-585
Average Yards Per Kickoff	60.5	65.0
Net Yards Per Kickoff	42.5	40.9
Touchbacks	2	8
Fair Catch Yards	0	0
Punt returns: Number-Yards-TD	0-0-0	2-2-0
Average Per Return	0.0	1.0
Kickoff returns: Number-Yds-TD	1-17-0	2-22-0
Average Per Return	17.0	11.0
nterceptions: Number-Yds-TD	1-8-0	0-0-0
Fumble Returns: Number-Yds-TD	0-0-0	0-0-0
Miscellaneous Yards	0	0
Possession Time	25:57	34:03
1st Quarter	08:43	06:17
2nd Quarter	07:43	07:17
3rd Quarter	05:04	09:56
4th Quarter	04:27	10:33
Third-Down Conversions	5-13	9-15
Fourth-Down Conversions	0-0	9-13 2-2
Red-Zone Scores-Chances	3-3	5-5
Touchdowns	2	3
Field goals	1	2
Sacks By: Number-Yards	0-0	4-44
Sacks by: Number-Yards PAT Kicks	0-0 2-2	4-44 6-6
PAT KICKS Pts Conversions	2-2 1-2	
		0-0
Field Goals	1-1	2-2
Points off Turnover	7	0





FULL GAME **VIRGINIA**

#	Name		Solo	Ast	Total	Sacks-Yds	TFL-Yds	FF	FR-Yds	Int-Yds	BrUp	Blks	QBH
8	Trey McDonald		7	4	11	0.0-0	0.0-0	0	0-0	0-0	0	0	0
20	Jonas Sanker		7	1	8	0.0-0	1.0-3	0	0-0	0-0	0	0	0
5	Kam Robinson		7	1	8	0.0-0	0.0-0	0	0-0	1-8	0	0	0
9	Jermarian Jackson		4	3	7	0.0-0	0.0-0	0	0-0	0-0	0	0	0
3	Corey Thomas, Jr.		4	3	7	0.0-0	0.0-0	0	0-0	0-0	0	0	0
55	Anthony Britton		2	2	4	0.0-0	0.0-0	0	0-0	0-0	0	0	0
15	Chico Bennett Jr.		3	0	3	0.0-0	1.0-5	1	0-0	0-0	0	0	1
4	Kendren Smith		3	0	3	0.0-0	0.0-0	0	0-0	0-0	0	0	0
29	Kempton Shine		2	1	3	0.0-0	0.0-0	0	0-0	0-0	0	0	0
82	Kameron Butler		1	2	3	0.0-0	0.0-0	0	0-0	0-0	0	0	0
90	Jahmeer Carter		0	3	3	0.0-0	0.0-0	0	0-0	0-0	0	0	0
25	Terrell Jones		1	1	2	0.0-0	0.0-0	0	0-0	0-0	0	0	0
18	Michael Diatta		0	2	2	0.0-0	0.0-0	0	0-0	0-0	0	0	0
30	Ethan Minter		0	2	2	0.0-0	0.0-0	0	0-0	0-0	0	0	0
40	Rob Keys		1	0	1	0.0-0	0.0-0	0	0-0	0-0	0	0	0
0	Xavier Brown		1	0	1	0.0-0	0.0-0	0	0-0	0-0	0	0	0
10	Ben Smiley III		0	1	1	0.0-0	0.0-0	0	0-0	0-0	0	0	2
		Totals	43	26	69	0.0-0	2.0-8	1	0-0	1-8	0	0	3

CLEMSON

# N	Name		Solo	Ast	Total	Sacks-Yds	TFL-Yds	FF	FR-Yds	Int-Yds	BrUp	Blks	QBH
17 V	Wade Woodaz		3	4	7	1.0-17	1.0-17	1	0-0	0-0	1	0	1
7 k	Khalil Barnes		4	2	6	0.0-0	0.0-0	0	0-0	0-0	0	0	1
20 A	Avieon Terrell		3	3	6	1.0-11	1.0-11	0	0-0	0-0	1	0	0
11 F	Peter Woods		5	0	5	0.0-0	2.0-7	0	0-0	0-0	0	0	0
9 F	R.J. Mickens		3	2	5	0.0-0	1.0-7	0	0-0	0-0	0	0	0
10 J	Jeadyn Lukus		3	0	3	0.0-0	0.0-0	0	0-0	0-0	1	0	0
19 E	DeMonte Capehart		3	0	3	0.0-0	0.0-0	0	0-0	0-0	0	0	0
25 F	Ricardo Jones		3	0	3	0.0-0	0.0-0	0	0-0	0-0	0	0	0
47 5	Sammy Brown		2	1	3	1.0-10	1.0-10	0	0-0	0-0	0	0	1
0 E	Barrett Carter		2	1	3	0.0-0	0.0-0	0	0-0	0-0	1	0	2
3 T	T.J. Parker		2	0	2	1.0-6	1.0-6	0	0-0	0-0	0	0	0
2 (Cade Klubnik		1	0	1	0.0-0	0.0-0	0	0-0	0-0	0	0	0
18 k	Kylon Griffin		1	0	1	0.0-0	0.0-0	0	0-0	0-0	0	0	0
55 F	Payton Page		1	0	1	0.0-0	0.0-0	0	0-0	0-0	0	0	0
99 A	A.J. Hoffler		1	0	1	0.0-0	0.0-0	0	0-0	0-0	0	0	0
1 E	Branden Strozier		1	0	1	0.0-0	0.0-0	0	0-0	0-0	0	0	0
23 A	Ashton Hampton		1	0	1	0.0-0	0.0-0	0	0-0	0-0	0	0	0
91 Z	Zaire Patterson		1	0	1	0.0-0	0.0-0	0	0-0	0-0	0	0	0
44 (Cade Denhoff		0	1	1	0.0-0	0.0-0	0	0-0	0-0	0	0	0
8 T	Tré Williams		0	0	0	0.0-0	0.0-0	0	1-0	0-0	0	0	0
	•	Totals	40	14	54	4.0-44	7.0-58	1	1-0	0-0	4	0	5



VIRGINIA

CLEMSON

Pos	##	OFFENSE	Pos	##	OFFENSE
QB	10	Colandrea, Anthony	WR	0	Williams, Antonio
TE	16	Neville, Tyler	WR	1	Moore, T.J.
WR	2	Greene Jr., Andre	WR	10	Stellato, Troy
TE	44	Wood Jr., Sackett	QB	2	Klubnik, Cade
RB	5	Pace, Kobe	OC	53	Linthicum, Ryan
OL	51	Furnish, Ty	OL	64	Parks, Walker
OL	52	Boley, McKale	RB	7	Mafah, Phil
OL	54	Steen, Blake	OL	71	Leigh, Tristan
OL	55	Stevens, Brian	OL	74	Tate, Marcus
OL	77	Josey, Noah	OL	78	Miller, Blake
WR	8	Fields, Malachi	TE	9	Briningstool, Jake
Pos	##	DEFENSE	Pos	##	DEFENSE
Pos DE	## 15	DEFENSE Bennett Jr., Chico	Pos LB	## 0	DEFENSE Carter, Barrett
DE	15	Bennett Jr., Chico	LB	0	Carter, Barrett
DE S	15 20	Bennett Jr., Chico Sanker, Jonas	LB CB	0 10	Carter, Barrett Lukus, Jeadyn
DE S CB	15 20 29	Bennett Jr., Chico Sanker, Jonas Shine, Kempton	LB CB DL	0 10 11	Carter, Barrett Lukus, Jeadyn Woods, Peter
DE S CB S	15 20 29 3	Bennett Jr., Chico Sanker, Jonas Shine, Kempton Thomas, Jr., Corey	LB CB DL LB	0 10 11 17	Carter, Barrett Lukus, Jeadyn Woods, Peter Woodaz, Wade
DE S CB S DB	15 20 29 3 4	Bennett Jr., Chico Sanker, Jonas Shine, Kempton Thomas, Jr., Corey Smith, Kendren	LB CB DL LB S	0 10 11 17 18	Carter, Barrett Lukus, Jeadyn Woods, Peter Woodaz, Wade Griffin, Kylon
DE S CB S DB LB	15 20 29 3 4 5	Bennett Jr., Chico Sanker, Jonas Shine, Kempton Thomas, Jr., Corey Smith, Kendren Robinson, Kam	LB CB DL LB S DT	0 10 11 17 18 19	Carter, Barrett Lukus, Jeadyn Woods, Peter Woodaz, Wade Griffin, Kylon Capehart, DeMonte
DE S CB S DB LB	15 20 29 3 4 5 55	Bennett Jr., Chico Sanker, Jonas Shine, Kempton Thomas, Jr., Corey Smith, Kendren Robinson, Kam Britton, Anthony	LB CB DL LB S DT CB	0 10 11 17 18 19	Carter, Barrett Lukus, Jeadyn Woods, Peter Woodaz, Wade Griffin, Kylon Capehart, DeMonte Terrell, Avieon
DE S CB S DB LB DT LB	15 20 29 3 4 5 55 8	Bennett Jr., Chico Sanker, Jonas Shine, Kempton Thomas, Jr., Corey Smith, Kendren Robinson, Kam Britton, Anthony McDonald, Trey	LB CB DL LB S DT CB DE	0 10 11 17 18 19 20 3	Carter, Barrett Lukus, Jeadyn Woods, Peter Woodaz, Wade Griffin, Kylon Capehart, DeMonte Terrell, Avieon Parker, T.J.

Virginia

0-Brown, Xavier, 1-Harrison, Suderian, 10-Smiley III, Ben, 17-Coleman, TyLyric, 18-Diatta, Michael, 19-Brosterhous, Grady, 2-Hardy, Caleb, 25-Lane Jr., Davis, 25-Jones, Terrell, 26-Davies, Ethan, 28-Vaughn, Noah, 3-Hawthorne, Donte, 30-Minter, Ethan, 31-Gaffney, Micah, 32-Danley, Landon, 38-Sparks, Daniel, 4-Tyree, Chris, 40-Keys, Rob, 41-Bettridge, Will, 50-Christ, Jimmy, 6-Wilson, JR, 60-Patterson, Charlie, 68-Witmer, Jack, 7-Muskett, Tony, 71-Nnanna, Ugonna, 81-Bunch, Payton, 82-Wood, Eli, 83-Twitty, Dakota, 89-Rogers, John, 9-Gibson, Jaden, 96-Carter, Bryce

Clemson

1-Strozier, Branden, 11-Patt-Henry, Olsen, 14-Billings, Rob, 15-Lawson, Jahiem, 16-Hanafin, Ronan, 17-Vizzina, Christopher, 18-Kelley, Misun, 19-Adams Jr., Keith, 2-Lewis, Shelton, 22-Turner, Cole, 22-Crayton, Dee, 23-Streko, Peyton, 23-Hampton, Ashton, 24-Venables, Tyler, 25-Jones, Ricardo, 26-Haynes, Jay, 29-Mankaka, Michael, 3-Johnson, Noble, 30-Webb, Kylen, 32-Anderson, Jamal, 34-Mason, Armon, 35-Randall, Austin, 38-Gunn III, Robert, 39-Swanson, Aidan, 40-Conn, Brodey, 44-Pope, Banks, 44-Denhoff, Cade, 45-Florenzo, Philip, 47-Brown, Sammy, 5-Sapp, Josh, 5-Covil Jr., Sherrod, 50-Cothran, Fletcher, 52-Thurmon, Elyjah, 55-Sewell, Harris, 58-Caspersen, Holden, 67-Brooks, Nathan, 75-Howard, Trent, 8-Williams, Tré, 8-Randall, Adam, 81-Hauser, Nolan, 83-Earle, Hampton, 84-Dixon, Markus, 88-Swinney, Clay, 90-Green, Stephiylan, 91-Patterson, Zaire, 93-Story, Caden, 94-Pendergrass, Chapman, 96-Scott, Jaheim, 97-Nearn, Peter, 99-Hoffler, A.J.



VIRGINIA

		Drive Started				Drive E	nded	Consu	med
Team	Qtr	Spot	Time	Obtained	Spot	Time	How lost	PI - Yds	TOP
UVA	1st	UVA25	15:00	Kickoff	UVA34	13:20	Punt	3 - 9	01:40
UVA		UVA17	07:51	Kickoff	CLEM03	00:53	*FIELD GOAL	14 - 80	06:58
UVA	2nd	CLEM34	15:00	Interception	CLEM00	12:26	*TOUCHDOWN	6 - 34	02:34
UVA		UVA25	07:38	Kickoff	UVA10	05:01	Punt	315	02:37
UVA		UVA25	03:42	Kickoff	UVA27	02:42	Punt	3 - 2	01:00
UVA		UVA20	01:52	Punt	CLEM50	00:20	Punt	8 - 30	01:32
UVA	3rd	UVA25	09:23	Kickoff	UVA30	07:28	Punt	3 - 5	01:55
UVA		UVA25	04:31	Kickoff	UVA49	02:52	Fumble	5 - 24	01:39
UVA		UVA25	01:30	Kickoff	CLEM00	14:53	*TOUCHDOWN	5 - 75	01:37
UVA	4th	UVA25	08:22	Kickoff	UVA24	06:53	Punt	31	01:29
UVA		UVA35	04:47	Punt	CLEM00	02:11	*TOUCHDOWN	9 - 65	02:36
UVA		UVA25	01:54	Kickoff	CLEM00	01:39	*TOUCHDOWN	1 - 75	00:15

Virginia	Q1	Q2	Q3	Q4	H1	H2	Total
Time of possession	08:43	07:43	05:04	04:27	16:26	09:31	25:57
3rd down conversions	1-4	2-5	1-2	1-2	3-9	2-4	5-13
Average field position	UVA21	UVA34	UVA25	UVA28	UVA30	UVA27	UVA28
4th down conversions	0-0	0-0	0-0	0-0	0-0	0-0	0-0

CLEMSON

			Drive Starte	d		Drive Ended			med
Team	Qtr	Spot	Time	Obtained	Spot	Time	How lost	PI - Yds	TOP
CLEM	1st	CLEM15	13:20	Punt	UVA11	07:56	*FIELD GOAL	11 - 74	05:24
CLEM		CLEM25	00:53	Kickoff	CLEM37	00:00	Interception	3 - 12	00:53
CLEM	2nd	CLEM20	12:20	Kickoff	UVA00	07:38	*TOUCHDOWN	11 - 80	04:42
CLEM		CLEM39	05:01	Punt	UVA00	03:42	*TOUCHDOWN	3 - 61	01:19
CLEM		CLEM23	02:42	Punt	CLEM31	01:52	Punt	3 - 8	00:50
CLEM		CLEM23	00:20	Punt	CLEM18	00:00	End of half	15	00:20
CLEM	3rd	CLEM10	14:54	Kickoff	UVA00	09:23	*TOUCHDOWN	11 - 90	05:31
CLEM		CLEM32	07:28	Punt	UVA00	04:31	*TOUCHDOWN	8 - 68	02:57
CLEM		UVA49	02:52	Fumble	UVA00	01:30	*TOUCHDOWN	4 - 49	01:22
CLEM	4th	CLEM25	14:53	Kickoff	UVA05	08:22	*FIELD GOAL	14 - 70	06:31
CLEM		CLEM23	06:53	Punt	CLEM29	04:47	Punt	3 - 6	02:06
CLEM		UVA39	02:08	Kickoff	UVA00	01:54	*TOUCHDOWN	2 - 39	00:14
CLEM		UVA47	01:37	Kickoff	UVA49	00:00	End of half	32	01:37

Clemson	Q1	Q2	Q3	Q4	H1	H2	Total
Time of possession	06:17	07:17	09:56	10:33	13:34	20:29	34:03
3rd down conversions	2-3	1-2	4-5	2-5	3-5	6-10	9-15
Average field position	CLEM20	CLEM26	CLEM31	CLEM41	CLEM24	CLEM36	CLEM31
4th down conversions	0-0	0-0	1-1	1-1	0-0	2-2	2-2



			Drive Start	ed		Drive E	nded	Consu	med
Team	Qtr	Spot	Time	Obtained	Spot	Time	How lost	PI - Yds	TOP
UVA	1st	UVA25	15:00	Kickoff	UVA34	13:20	Punt	3 - 9	01:40
CLEM		CLEM15	13:20	Punt	UVA11	07:56	*FIELD GOAL	11 - 74	05:24
UVA		UVA17	07:51	Kickoff	CLEM03	00:53	*FIELD GOAL	14 - 80	06:58
CLEM		CLEM25	00:53	Kickoff	CLEM37	00:00	Interception	3 - 12	00:53
UVA	2nd	CLEM34	15:00	Interception	CLEM00	12:26	*TOUCHDOWN	6 - 34	02:34
CLEM		CLEM20	12:20	Kickoff	UVA00	07:38	*TOUCHDOWN	11 - 80	04:42
UVA		UVA25	07:38	Kickoff	UVA10	05:01	Punt	315	02:37
CLEM		CLEM39	05:01	Punt	UVA00	03:42	*TOUCHDOWN	3 - 61	01:19
UVA		UVA25	03:42	Kickoff	UVA27	02:42	Punt	3 - 2	01:00
CLEM		CLEM23	02:42	Punt	CLEM31	01:52	Punt	3 - 8	00:50
UVA		UVA20	01:52	Punt	CLEM50	00:20	Punt	8 - 30	01:32
CLEM		CLEM23	00:20	Punt	CLEM18	00:00	End of half	15	00:20
CLEM	3rd	CLEM10	14:54	Kickoff	UVA00	09:23	*TOUCHDOWN	11 - 90	05:31
UVA		UVA25	09:23	Kickoff	UVA30	07:28	Punt	3 - 5	01:55
CLEM		CLEM32	07:28	Punt	UVA00	04:31	*TOUCHDOWN	8 - 68	02:57
UVA		UVA25	04:31	Kickoff	UVA49	02:52	Fumble	5 - 24	01:39
CLEM		UVA49	02:52	Fumble	UVA00	01:30	*TOUCHDOWN	4 - 49	01:22
UVA		UVA25	01:30	Kickoff	CLEM00	14:53	*TOUCHDOWN	5 - 75	01:37
CLEM	4th	CLEM25	14:53	Kickoff	UVA05	08:22	*FIELD GOAL	14 - 70	06:31
UVA		UVA25	08:22	Kickoff	UVA24	06:53	Punt	31	01:29
CLEM		CLEM23	06:53	Punt	CLEM29	04:47	Punt	3 - 6	02:06
UVA		UVA35	04:47	Punt	CLEM00	02:11	*TOUCHDOWN	9 - 65	02:36
CLEM		UVA39	02:08	Kickoff	UVA00	01:54	*TOUCHDOWN	2 - 39	00:14
UVA		UVA25	01:54	Kickoff	CLEM00	01:39	*TOUCHDOWN	1 - 75	00:15
CLEM		UVA47	01:37	Kickoff	UVA49	00:00	End of half	32	01:37



P1

P3

R₁

P2

P3

X4

X5

R4

1st Quarter

Clemson wins toss and defers; UVA will receive; CLE will defend West end-zone. (15:00) #38 R.Gunn III kickoff 65 yards to the UVA00, Touchback.

Virginia drive starts at 15:00

- 1-10 UVA25 (14:59) No Huddle-Shotgun #5 K.Pace rush left for 7 yards gain to the UVA32 (#17 W.Woodaz; #20 A.Terrell), out of
- UVA32 (14:25) No Huddle-Shotgun #5 K.Pace rush middle for 0 yards to the UVA32 (#3 T.Parker). 2-3
- UVA32 3-3 (13:47) No Huddle-Shotgun #5 K.Pace rush middle for 2 yards gain to the UVA34 (#11 P.Woods).
- 4-1 UVA34 (13:28) #38 D.Sparks punt 51 yards to the CLEM15, out of bounds at CLEM15. 3 plays, 9 yards, 01:40

Clemson drive starts at 13:20

- 1-10 CLEM15 (13:20) No Huddle-Shotgun #2 C.Klubnik pass complete deep right to #1 T.Moore caught at CLEM37, for 22 yards to the CLEM37 (#9 J.Jackson), out of bounds, 1ST DOWN.
- 1-10 CLEM37 (12:53) No Huddle-Shotgun #2 C.Klubnik pass complete short right to #9 J.Briningstool caught at CLEM41, for 4 yards to the CLEM41 (#8 T.McDonald), out of bounds.
- CLEM41 (12:16) No Huddle-Shotgun #7 P.Mafah rush middle for 4 yards gain to the CLEM45 (#82 K.Butler).
- CLEM45 (11:54) No Huddle-Shotgun #7 P.Mafah rush middle for 5 yards gain to the CLEM50 (#3 C.Thomas, Jr.; #82 K.Butler), 1ST R2 3-2 DOWN.
- 1-10 CLEM50 (11:23) No Huddle-Shotgun #7 P.Mafah rush middle for 3 yards gain to the UVA47 (#8 T.McDonald).
- (10:40) No Huddle-Shotgun #7 P.Mafah rush right for 3 yards gain to the UVA44 (#3 C.Thomas, Jr.). 2-7 UVA47
- UVA44 (10:05) No Huddle-Shotgun #2 C.Klubnik pass complete deep left to #22 C.Turner caught at UVA24, for 31 yards to the 3-4 UVA13 (#3 C.Thomas, Jr.), 1ST DOWN.
- 1-10 UVA13 (09:22) No Huddle-Shotgun #2 C.Klubnik pass complete short middle to #0 A.Williams caught at UVA12, for 1 yard to the ÙVA12 (#20 J.Sanker).
- 2-9 UVA12 (08:47) No Huddle-Shotgun #2 C.Klubnik pass incomplete short middle to #1 T.Moore thrown to UVA00.
- (08:42) No Huddle-Shotgun #2 C.Klubnik pass complete short right to #1 T.Moore caught at UVA01, for 0 yards to the 3-9 UVA12 UVA12 PENALTY CLEM Ineligible Downfield on Pass (#78 B.Miller) 5 yards from UVA12 to UVA17. NO PLAY.
- 3-14 UVA17 (08:37) No Huddle-Shotgun #2 C.Klubnik pass complete short middle to #9 J.Briningstool caught at UVA16, for 6 yards to the UVA11 (#5 K.Robinson).
- 4-8 UVA11 (07:59) #81 N.Hauser field goal attempt from 29 yards GOOD (H: #88 C.Swinney, LS: #58 H.Caspersen), clock 07:56.

Virginia 0, Clemson 3.

11 plays, 74 yards, 05:24 (07:56) #38 R.Gunn III kickoff 65 yards to the ÚVA00 #28 N.Vaughn return 17 yards to the UVA17 (#47 S.Brown).

Virginia drive starts at 07:51

- 1-10 UVA17 (07:51) No Huddle-Shotgun #10 A.Colandrea pass complete short right to #8 M.Fields caught at UVA22, for 8 yards to the ÚVA25 (#10 J.Lukus).
- UVA25 (07:08) No Huddle-Shotgun #0 X.Brown rush right for 1 yard gain to the UVA26 (#19 D.Capehart).
- UVA26 (06:27) No Huddle-Shotgun #0 X.Brown rush middle for 11 yards gain to the UVA37 (#20 A.Terrell; #7 K.Barnes), 1ST 3-1
- (06:03) No Huddle-Shotgun #10 A.Colandrea pass incomplete short left to #2 A.Greene Jr. thrown to CLEM46 PENALTY 1-10 UVA37 CLEM Illegal Substitution 5 yards from UVA37 to UVA42. NO PLAY.
- UVA42 (05:09) No Huddle-Shotgun #10 A.Colandrea pass complete short middle to #16 T.Neville caught at UVA45, for 8 yards to 1-5 the UVA50 (#7 K.Barnes), 1ST DOWN.
- 1-10 UVA50 (05:07) No Huddle-Shotgun #10 A.Colandrea pass incomplete short left to #8 M.Fields thrown to CLEM45 broken up by #20 A.Terrell.
- 2-10 UVA50 (05:01) No Huddle-Shotgun #10 A.Colandrea pass complete short right to #8 M.Fields caught at CLEM44, for 13 yards to the CLEM37 (#10 J.Lukus), out of bounds, 1ST DOWN.
- 1-10 CLEM37 (04:40) No Huddle-Shotgun #10 A.Colandrea pass incomplete short right thrown to CLEM26 QB hurried by #0 B.Carter.
- (04:34) No Huddle-Shotgun #10 A.Colandrea rush middle for 9 yards gain to the CLEM28 (#17 W.Woodaz). (03:51) No Huddle-Shotgun #5 K.Pace rush middle for 0 yards to the CLEM28 (#47 S.Brown; #9 R.Mickens). 2-10 CLEM37
- CLEM28 3-1
- CLEM28 (03:13) No Huddle #10 A.Colandrea rush middle for 0 yards to the CLEM28 (#47 S.Brown; #19 D.Capehart) PENALTY CLEM Offside 5 yards from CLEM28 to CLEM23, 1ST DOWN. NO PLAY.
- 1-10 CLEM23 (02:58) No Huddle #10 A.Colandrea pass incomplete short right to #83 D.Twitty thrown to CLEM25 broken up by #17 W.Woodaz QB hurried by #0 B.Carter.
- 2-10 CLEM23 (02:56) No Huddle #10 A.Colandrea sacked for loss of 9 yards to the CLEM32 (#3 T.Parker) PENALTY CLEM Face Mask (#55 P.Page) 12 yards from CLEM23 to CLEM11, 1ST DOWN. NO PLAY.
- 1-10 CLEM11 (02:23) No Huddle-Shotgun #10 A.Colandrea rush right for 7 yards gain to the CLEM04 (#10 J.Lukus).
- 2-3 CLEM04 (01:29) No Huddle-Shotgun #19 G.Brosterhous rush middle for 1 yard gain to the CLEM03 (#17 W.Woodaz; #9 R.Mickens)
- 3-2 CLEM03 (01:00) No Huddle #10 A.Colandrea pass incomplete short right thrown to CLEM00 QB hurried by #47 S.Brown.
- CLEM03 (00:53) #41 W.Bettridge field goal attempt from 20 yards GOOD (H: #38 D.Sparks, LS: #81 P.Bunch), clock 00:53. 4-2

Virginia 3, Clemson 3.

14 plays, 80 yards, 06:58 (00:53) #38 D.Sparks kickoff 65 yards to the CLEM00, Touchback.

Clemson drive starts at 00:53

- 1-10 CLEM25 (00:53) No Huddle-Shotgun #7 P.Mafah rush middle for 3 yards gain to the CLEM28 (#18 M.Diatta; #90 J.Carter).
- (00:23) No Huddle-Shotgun #7 P.Mafah rush middle for 9 yards gain to the CLEM37 (#5 K.Robinson), 1ST DOWN. 2-7 CLEM28
- (00:04) No Huddle-Shotgun #2 C.Klubnik pass intercepted by #5 K.Robinson at CLEM42 #5 K.Robinson return 8 yards to 1-10 CLEM37 the CLEM34 (#2 C.Klubnik).

3 plays, 12 yards, 00:53

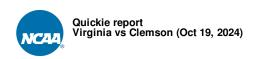
		Time		1st D	owns		Conve	ersions			
Summary	Score	Poss	R	Р	X	Т	3rd	4td	Rushing	Passing	Penalties
Virginia	3	08:43	1	2	2	5	1-4	0-0	9-38	3-7-0-29	0-0





Clemson 3 06:17 2 2 0 4 2-3 0-0 6-27 5-7-1-64 4-27





FIRST QUARTER								UVA CLEM
Score								3 3
FIRST DOWNS								5 4
RUSHES-YARDS (NE	T)							9-38 6-27
PASSING YDS (NET)								29 64
Passes Cmp-Att-Int								3-7-0 5-7-1
TOTAL OFFENSE PL	AYS-YA	RDS						16-67 13-91
Fumble Returns-Yards	;							0-0 0-0
Punt Returns-Yards								0-0 0-0
Kickoff Returns-Yards								1-17 0-0
Interception Returns-Y	'ards							1-8 0-0
Punts (Number-Avg)								1-51.0 0-0.0
Fumbles-Lost								0-0 0-0
Penalties-Yards								0-0 4-27
Possession Time								08:43 06:17
Third-Down Conversion	ns							1 of 4 2 of 3
Fourth-Down Conversi	ons							0 of 0 0 of 0
Red-Zone Scores-Cha	nces							1-1 1-1
		VIRG	INIA					CLEMSON
Rushing	No.	Gain	Loss	Net	TD	Lg	Avg	Rushing No. Gain Loss Net TD Lg Avg
Anthony Colandrea	2	16	0	16	0	9	8.0	Phil Mafah 6 27 0 27 0 9 4.5
Xavier Brown	2	12	0	12	0	11	6.0	
Kobe Pace	4	9	0	9	0	7	2.2	
Grady Brosterhous	1	1	0	1	0	1	1.0	
Passing	C-A-	l Y	'ds	TD	Long		Sack	Passing C-A-I Yds TD Long Sack

Kobe Pace	4	9	0	9	0 /	2.2	
Grady Brosterhous	1	1	0	1 (0 1	1.0	
Passing	C-A-I	Υ	ds TI) Lo	ong	Sack	
Anthony Colandrea	3-7-0	2	29 0		13	0	
Receiving	TAR	No.	Yards	YAC	TD	Long	
Malachi Fields	3	2	21	10	0	13	
Tyler Neville	1	1	8	5	0	8	
Dakota Twitty	1	0	0	0	0	0	
Punting	No.	Yds	Avg	Long	In20	ТВ	
Punting Daniel Sparks	No.	Yds 51	Avg 51.0	Long 51	In20	TB	
					1		
Daniel Sparks	1		51.0	51	1	0	
Daniel Sparks Punt Returns	1 No.		51.0 Yards	51 TD	1	0 _ong	
Daniel Sparks Punt Returns Kick Returns	1 No.	51	51.0 Yards Yards	51 TD TD	1 !	0 Long Long	
Daniel Sparks Punt Returns Kick Returns Noah Vaughn	1 No. No.	51	51.0 Yards Yards	51 TD TD	1 I	0 _ong _ong	
Daniel Sparks Punt Returns Kick Returns Noah Vaughn Tackles	No. No. 1 UA-A	51	51.0 Yards Yards 17 Total	51 TD TD 0	1 I	0 Long Long 17 TFL	

2

0.0

0.0

2-0

1st 07:56 CLEM - #81 N.Hauser 29 yd FG, 11-74, 05:24 1st 00:53 UVA - #41 W.Bettridge 20 yd FG, 14-80, 06:58

Trey McDonald

Qtr Time Scoring Play

Passing	C-A-I	Yd	s TD	Lo	ng	Sack
Cade Klubnik	5-7-1	64	1 0	3	1	0
Receiving	TAR	No.	Yards	YAC	TD	Long
Jake Briningstool	2	2	10	5	0	6
Cole Turner	1	1	31	11	0	31
T.J. Moore	2	1	22	0	0	22
Antonio Williams	1	1	1	0	0	1
Punting	No.	Yds	Avg	Long	In20	ТВ

Punt Returns	No.	Yards	TD	Long
Kick Returns	No.	Yards	TD	Long
Tackles	UA-A	Total	Sacks	TFL
Jeadyn Lukus	3-0	3	0.0	0.0
Wade Woodaz	1-2	3	0.0	0.0
Avieon Terrell	0-2	2	0.0	0.0
Khalil Barnes	1-1	2	0.0	0.0
				V-H
				0-3

3-3

2nd Quarter

		2nd Quarter	
		starts at 15:00 (14:58) No Huddle #10 A.Colandrea pass complete short left to #4 C.Tyree caught at CLEM41, for 7 yards loss to the	
		CLEM41 (#9 R.Mickens).	
2-17	CLEM41	(14:21) No Huddle #10 A.Colandrea pass incomplete short right to #16 T.Neville thrown to CLEM40 QB hurried by #17 W.Woodaz.	
3-17	CLEM41	(14:08) No Huddle #10 A.Colandrea rush middle for 20 yards gain to the CLEM21 (#9 R.Mickens), out of bounds, 1ST DOWN.	R6
1-10	CLEM21	(13:38) No Huddle #10 A.Colandrea pass complete short middle to #16 T.Neville caught at CLEM19, for 8 yards to the CLEM13 (#17 W.Woodaz; #0 B.Carter).	
2-2	CLEM13	(12:59) No Huddle #10 A.Colandrea pass complete short middle to #83 D.Twitty caught at CLEM15, for 5 yards to the CLEM08 (#9 R.Mickens), 1ST DOWN.	P7
1-G	CLEM08	(12:30) No Huddle #10 A.Colandrea pass complete short left to #83 D.Twitty caught at CLEM03, for 8 yards to the CLEM00 TOUCHDOWN, clock 12:26.	
	CLEM03	#41 W.Bettridge kick attempt good (H: #38 D.Sparks, LS: #81 P.Bunch).	
		Virginia 10, Clemson 3.	
		6 plays, 34 yards, 02:34	
Clem	nson drive	(12:26) #38 D.Sparks kickoff 51 yards to the CLEM14 muffed by #26 J.Haynes at CLEM14 recovered by CLEM #26 J.Haynes at CLEM18 #26 J.Haynes return 2 yards to the CLEM20 (#40 R.Keys). starts at 12:20	
		(12:20) No Huddle-Shotgun #2 C.Klubnik pass complete short left to #10 T.Stellato caught at CLEM20, for 4 yards to the CLEM24 (#20 J.Sanker).	
2-6	CLEM24	(11:50) No Huddle-Shotgun #2 C.Klubnik pass complete short middle to #10 T.Stellato caught at CLEM26, for 8 yards to the CLEM32 (#20 J.Sanker), 1ST DOWN.	P5
1-10	CLEM32	(11:16) No Huddle-Shotgun #2 C.Klubnik pass complete short middle to #0 A.Williams caught at CLEM40, for 15 yards to the CLEM47 (#9 J.Jackson; #3 C.Thomas, Jr.), 1ST DOWN.	P6
1-10	CLEM47	(10:46) No Huddle-Shotgun #2 C.Klubnik pass incomplete deep middle to #1 T.Moore thrown to UVA00 PENALTY UVA Pass Interference (#4 K.Smith) 15 yards from CLEM47 to UVA38, 1ST DOWN. NO PLAY.	X7
	UVA38	(10:35) No Huddle-Shotgun #7 P.Mafah rush left for 5 yards gain to the UVA33 (#9 J.Jackson), out of bounds.	Б.
2-5	UVA33	(10:05) No Huddle-Shotgun #2 C.Klubnik pass complete short left to #7 P.Mafah caught at UVA30, for 22 yards to the UVA11 (#5 K.Robinson), out of bounds, 1ST DOWN, PENALTY CLEM UNR: Unnecessary Roughness (#9 J.Briningstool) 15 yards from UVA11 to UVA26.	P8
	UVA26	(09:32) No Huddle-Shotgun #7 P.Mafah rush left for 8 yards gain to the UVA18 (#9 J.Jackson; #5 K.Robinson).	
2-2 3-2	UVA18 UVA18	(09:06) No Huddle-Shotgun #2 C.Klubnik pass incomplete short middle to #9 J.Briningstool thrown to UVA00. (09:01) No Huddle-Shotgun #7 P.Mafah rush middle for 8 yards gain to the UVA10 (#29 K.Shine; #3 C.Thomas, Jr.), 1ST DOWN.	R9
1-G 2-G	UVA10 UVA07	(08:33) No Huddle-Shotgun #7 P.Mafah rush middle for 3 yards gain to the UVA07 (#90 J.Carter; #25 T.Jones). (07:57) No Huddle-Shotgun #2 C.Klubnik rush right for 5 yards gain to the UVA02 (#20 J.Sanker) PENALTY UVA Block	X10
		Below Waist (#8 T.McDonald) 1 yard from UVA02 to UVA01, 1ST DOWN.	
1-G	UVA01 UVA03	(07:38) No Huddle-Shotgun #7 P.Mafah rush right for 1 yard gain to the UVA00 TOUCHDOWN, clock 07:38, 1ST DOWN. #81 N.Hauser kick attempt good (H: #88 C.Swinney, LS: #58 H.Caspersen).	R11
		Virginia 10, Clemson 10.	
		11 plays, 80 yards, 04:42	
Virgi	nia drive s	(07:38) #38 R.Gunn III kickoff 65 yards to the UVA00, Touchback.	
	UVA25	(07:38) No Huddle-Shotgun #5 K.Pace rush middle for 2 yards gain to the UVA27 (#11 P.Woods).	
2-8	UVA27	(06:59) No Huddle-Shotgun #10 A.Colandrea pass complete short left to #4 C.Tyree caught at UVA26, for 8 yards to the UVA35 (#10 J.Lukus), out of bounds PENALTY UVA Holding (#2 A.Greene Jr.) 10 yards from UVA27 to UVA17. NO PLAY.	
2-18	UVA17	(06:04) No Huddle-Shotgun #10 A.Colandrea rush middle for 6 yards loss to the UVA11 fumbled by #10 A.Colandrea at UVA11 recovered by UVA #10 A.Colandrea at UVA11 (#11 P.Woods).	
	UVA11 UVA10	(05:15) No Huddle-Shotgun #10 A.Colandrea rush middle for 1 yard loss to the UVA10 (#11 P.Woods). (05:01) #38 D.Sparks punt 51 yards to the CLEM39 #0 A.Williams return 0 yards to the CLEM39 (#25 T.Jones).	
		3 plays, -15 yards, 02:37	
		starts at 05:01	V/ -
1-10	CLEM39	(04:58) No Huddle-Shotgun #2 C.Klubnik pass complete short left to #9 J.Briningstool caught at CLEM43, for 9 yards to the CLEM48 (#20 J.Sanker) PENALTY UVA Roughing The Passer (#15 C.Bennett Jr.) 15 yards from CLEM48 to UVA37, 1ST DOWN.	X12
1-10	UVA37	(04:16) No Huddle-Shotgun #0 A.Williams pass complete deep right to #10 T.Stellato caught at UVA09, for 34 yards to the UVA03 (#29 K.Shine), 1ST DOWN.	P13
1. G	UVA03	(03:54) Timeout by CLE. (03:45) No Huddle #7 P.Mafah rush middle for 3 yards gain to the UVA00 TOUCHDOWN, clock 03:42.	
1-0	UVA03	#81 N.Hauser kick attempt good (H: #88 C.Swinney, LS: #58 H.Caspersen).	
		Virginia 10, Clemson 17.	
		3 plays, 61 yards, 01:19	

(03:42) #38 R.Gunn III kickoff 65 yards to the UVA00, Touchback.

Virginia drive starts at 03:42

1-10 UVA25 (03:42) No Huddle-Shotgun #10 A.Colandrea pass incomplete short left to #8 M.Fields thrown to UVA41 broken up by #10 J.Lukus.

2-10 UVA25 (03:31) No Huddle-Shotgun #0 X.Brown rush middle for 2 yards gain to the UVA27 (#11 P.Woods).

3-8 UVA27 (02:55) Shotgun #10 A.Colandrea pass incomplete short left to #8 M.Fields thrown to UVA46.

4-8 UVA27 (02:51) #38 D.Sparks punt 52 yards to the CLEM21 #0 A.Williams return 2 yards to the CLEM23 (#0 X.Brown). 3 plays, 2 yards, 01:00

Clemson drive starts at 02:42

1-10 CLEM23 (02:41) No Huddle #2 C.Klubnik pass incomplete short right to #1 T.Moore thrown to CLEM23 QB hurried by #15



P8

R9

C.Bennett Jr..

2-10 CLEM23 (02:35) No Huddle-Shotgun #2 C.Klubnik pass incomplete short middle to #10 T.Stellato thrown to CLEM37.

3-10 CLEM23 (02:35) No Huddle-Shotgun #2 C.Klubnik pass complete short middle to #10 T.Stellato caught at CLEM31, for 8 yards to

the CLEM31, End Of Play.

(02:00) Timeout.

(02:00) Timeout by CLE.

CLEM31 (02:00) #39 A.Swanson punt 49 yards to the UVA20 fair catch by #26 E.Davies at UVA20.

Virginia drive starts at 01:52

1-10 UVA20 (01:52) No Huddle-Shotgun #10 A.Colandrea pass incomplete short left to #5 K.Pace thrown to UVA12 broken up by #0 B.Carter. 2-10 UVA20 (01:49) No Huddle-Shotgun #10 A.Colandrea pass complete short right to #4 C.Tyree caught at UVA27, for 13 yards to the UVA33 (#7 K.Barnes), out of bounds, 1ST DOWN.

3 plays, 8 yards, 00:50

1-10 UVA33 (01:45) No Huddle-Shotgun #5 K.Pace rush right for 0 yards to the UVA33 (#19 D.Capehart).

2-10 UVA33 (01:28) No Huddle-Shotgun #10 A.Colandrea pass complete short middle to #4 C.Tyree caught at UVA41, for 8 yards to the UVA41 (#20 A.Terrell).

3-2 UVA41 (01:12) No Huddle-Shotgun #5 K.Pace rush middle for 11 yards gain to the CLEM48 (#18 K.Griffin), 1ST DOWN. 1-10 CLEM48 (00:59) No Huddle-Shotgun #10 A.Colandrea pass incomplete deep left to #4 C.Tyree thrown to CLEM18.

2-10 CLEM48 (00:53) No Huddle-Shotgun #10 A.Colandrea pass complete short right to #6 J.Wilson caught at CLEM44, for 4 yards to

the CLEM44 (#44 C.Denhoff; #20 A.Terrell). (00:46) Timeout by UVA.

(00:46) No Huddle-Shotgun #10 A.Colandrea sacked for loss of 6 yards to the CLEM50 (#3 T.Parker). CLEM44 3-6

(00:27) Timeout by CLE.

4-12 CLEM50 (00:27) #38 D.Sparks punt 27 yards to the CLEM23, out of bounds at CLEM23.

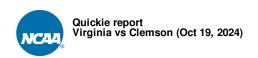
8 plays, 30 yards, 01:32

Clemson drive starts at 00:20

1-10 CLEM23 (00:20) No Huddle-Shotgun #2 C.Klubnik rush middle for 5 yards loss to the CLEM18 (#15 C.Bennett Jr.). 1 plays, -5 yards, 00:20

		Time		1st D	owns		Conve	ersions			
Summary	Score	Poss	R	Р	X	Т	3rd	4td	Rushing	Passing	Penalties
Virginia	7	07:43	2	2	0	4	2-5	0-0	8-22	7-12-0-39	4-41
Clemson	14	07:17	2	4	3	9	1-2	0-0	8-28	7-10-0-100	1-15





SECOND QUARTER									UVA				CLEN	Λ	
Score									7				14		
FIRST DOWNS									4				9		
RUSHES-YARDS (NE	T)								8-22				8-28		
PASSING YDS (NET))								39				100		
Passes Cmp-Att-Int									7-12-0				7-10-0)	
TOTAL OFFENSE PL	AYS-Y	ARDS							20-61				18-12	8	
Fumble Returns-Yards	3								0-0				0-0		
Punt Returns-Yards									0-0				2-2		
Kickoff Returns-Yards	;								0-0				1-6		
Interception Returns-Y	′ards								0-0				0-0		
Punts (Number-Avg)									3-43.3				1-49.0)	
Fumbles-Lost									1-0				1-0		
Penalties-Yards									4-41				1-15		
Possession Time									07:43				07:17	7	
Third-Down Conversion	ns								2 of 5				1 of 2	2	
Fourth-Down Conversi	ions								0 of 0				0 of ()	
Red-Zone Scores-Cha	ınces								1-1				2-2		
		VIRG	AINIA							CLEM	SON				
Rushing	No.	Gain	Loss	Net	TD	Lg	Avg	Rushing	No.	Gain	Loss	Net	TD	Lg	Avg
Kobe Pace	3	13	0	13	0	11	4.3	Phil Mafah	6	28	0	28	2	8	4.7
Anthony Colandrea	4	20	13	7	0	20	1.8	Cade Klubnik	2	5	5	0	0	5	0.0
Xavier Brown	1	2	0	2	0	2	2.0								
Passing	C-A	∖- I	Yds	TD	Lon	g	Sack	Passing	C-A-	٠	/ds	TD	Long	J	Sack
Anthony Colandrea	7-12	2-0	39	1	13		1	Cade Klubnik	6-9-0	0	66	0	22		0
								Antonio Williams	1-1-(0	34	0	34		0
Desciving	TAD	No	Vard	- V		TD	1	Passiving	TAD	Na	Vord	۱ ۱	/AC	TD	l an-

Receiving	TAR	No.	Yards	YAC	TD	Long
Chris Tyree	4	3	14	6	0	13
Dakota Twitty	2	2	13	10	1	8
Tyler Neville	2	1	8	6	0	8
JR Wilson	1	1	4	0	0	4
Punting	No.	Yds	Avg	Long	In20	ТВ
Daniel Sparks	3	130	43.3	52	0	0
Punt Returns	No.		Yards	TD	L	ong

Kick Returns	No.	Yards	TD	Long	
					,
Tackles	UA-A	Total	Sacks	TFL	
Jonas Sanker	4-0	4	0.0	0.0	_
Jermarian Jackson	1-2	3	0.0	0.0	
Corey Thomas, Jr.	0-2	2	0.0	0.0	
Kam Robinson	1-1	2	0.0	0.0	
Qtr Time Scoring Pl	ay				
2nd 12:26 UVA - #83	D.Twitty 8 y	d pass from #	10 A.Colandre	ea (#41 W.Be	ttridge l

	Passing	C-A-I	Y	ds	טו	Lo	ng	Sack	
	Cade Klubnik	6-9-0		66	0	2	2	0	
	Antonio Williams	1-1-0		34	0	3	4	0	
	Receiving	TAR	No.	Yard	s '	YAC	TD	Long	
	Troy Stellato	5	4	54		16	0	34	
	Phil Mafah	1	1	22		19	0	22	
	Antonio Williams	1	1	15		7	0	15	
	Jake Briningstool	2	1	9		5	0	9	
	Punting	No.	Yds	Avg	L	ong	In20	ТВ	
	Aidan Swanson	1	49	49.0		49	0	0	
	Punt Returns	No.		Yards		TD	L	.ong	
	Antonio Williams	2		2		0		2	
	Kick Returns	No.		Yards		TD	L	.ong	
	Jay Haynes	1		6		0		4	
	Tackles	UA-A	1	Total		Sacl	ks	TFL	
	Peter Woods	4-0		4		0.0)	2.0	
	R.J. Mickens	3-0		3		0.0)	1.0	
	Avieon Terrell	1-1		2		0.0)	0.0	
	Barrett Carter	0-1		1		0.0)	0.0	
								V-H	
,	kick), 6-34, 02:34							7-0	

7-7

7-14

2nd 07:38 CLEM - #7 P.Mafah 1 yd rush (#81 N.Hauser kick), 11-80, 04:42

2nd 03:42 CLEM - #7 P.Mafah 3 yd rush (#81 N.Hauser kick), 3-61, 01:19





7

R20

R21

R10

P11

P22

3rd Quarter

(14:58) #38 D.Sparks kickoff 61 yards to the CLEM04 #26 J.Haynes return 19 yards to the CLEM23 (#89 J.Rogers) PENALTY CLEM Illegal Block in Back (#47 S.Brown) 10 yards from CLEM20 to CLEM10.

		r LIVALT I OLLIVI IIIEgai Diock III Dack (#47 3.DIOWII) TO Yaids IIOIII OLLIVIZO (O OLLIVITO.	
Clem	son drive	starts at 14:54	
1-10	CLEM10	(14:48) No Huddle-Shotgun #7 P.Mafah rush middle for 2 yards gain to the CLEM12 (#15 C.Bennett Jr.).	
2-8	CLEM12	(14:28) No Huddle-Shotgun #2 C.Klubnik pass complete short middle to #1 T.Moore caught at CLEM29, for 17 yards to	P14
		the CLEM29, End Of Play, 1ST DOWN.	
1-10	CLEM29	(13:56) No Huddle-Shotgun #2 C.Klubnik rush middle for 4 yards gain to the CLEM33 (#8 T.McDonald).	
2-6	CLEM33		
3-6	CLEM33	(13:27) No Huddle-Shotgun #2 C.Klubnik pass complete deep right to #0 A.Williams caught at UVA45, for 28 yards to the	P15
		UVA39 (#9 J.Jackson), 1ST DOWN.	
1-10	UVA39	(12:51) No Huddle-Shotgun #7 P.Mafah rush middle for 6 yards gain to the UVA33 (#8 T.McDonald).	
2-4	UVA33	(12:23) No Huddle-Shotgun #7 P.Mafah rush middle for 7 yards gain to the UVA26 (#4 K.Smith), 1ST DOWN.	R16
1-10	UVA26	(11:46) No Huddle-Shotgun #2 C.Klubnik rush left for 7 yards gain to the UVA19 (#8 T.McDonald), out of bounds.	
2-3	UVA19	(11:10) No Huddle-Shotgun #7 P.Mafah rush middle for 6 yards loss to the UVA25 (#5 K.Robinson) PENALTY UVA Offside	X17
		(#15 C.Bennett Jr.) 5 yards from UVA19 to UVA14, 1ST DOWN. NO PLAY.	
1-10	UVA14	(10:40) No Huddle-Shotgun #2 C.Klubnik pass complete short middle to #9 J.Briningstool caught at UVA10, for 6 yards to	
		the UVA08 (#5 K.Robinson).	
2-4	UVA08	(10:06) No Huddle-Shotgun #7 P.Mafah rush right for 3 yards loss to the UVA11 (#20 J.Sanker).	
3-7	UVA11	(09:31) No Huddle-Shotgun #2 C.Klubnik pass complete short right to #11 O.Patt-Henry caught at UVA07, for 11 yards to	P18

Virginia 10, Clemson 24.

11 plays, 90 yards, 05:31

(09:23) #38 R.Gunn III kickoff 65 yards to the ÚVÁ00, Touchback.

the UVA00 TOUCHDOWN, clock 09:23, 1ST DOWN.

Virg	inia	drive	starts	at	09:2	3

UVA03

1-10 UVA25 (09:21) No Huddle-Shotgun #0 X.Brown rush left for 9 yards gain to the UVA34 (#7 K.Barnes).

#81 N.Hauser kick attempt good (H: #88 C.Swinney, LS: #58 H.Caspersen)

- 2-1 UVA34 (08:59) No Huddle-Shotgun #10 A.Colandrea sacked for loss of 11 yards to the UVA23 (#20 A.Terrell).
- 3-12 UVA23 (08:14) No Huddle-Shotgun #10 A.Colandrea pass complete short right to #2 A.Greene Jr. caught at UVA28, for 7 yards to the UVA30 (#20 A.Terrell), out of bounds.
- 4-5 UVA30 (07:36) #38 D.Sparks punt 38 yards to the CLEM32.

Clemson drive starts at 07:28

3 plays, 5 yards, 01:55

- 1-10 CLEM32 (07:26) No Huddle-Shotgun #2 C.Klubnik pass incomplete short right thrown to CLEM35 QB hurried by #10 B.Smiley III. 2-10 CLEM32 (07:21) No Huddle-Shotgun #2 C.Klubnik pass complete short left to #10 T.Stellato caught at CLEM30, for 1 yard to the CLEM33 (#10 B.Smiley III; #55 A.Britton).
- 3-9 CLEM33 (06:37) No Huddle-Shotgun #2 C.Klubnik pass complete short right to #9 J.Briningstool caught at CLEM46, for 13 yards to P19 the CLEM46, End Of Play, 1ST DOWN.
- 1-10 CLEM46 (06:19) No Huddle-Shotgun #2 C.Klubnik pass complete short left to #10 T.Stellato caught at CLEM44, for 9 yards to the UVA45 (#4 K.Smith).
- 2-1 UVA45 (05:52) No Huddle-Shotgun #7 P.Mafah rush middle for 4 yards gain to the UVA41 (#5 K.Robinson), 1ST DOWN.
- 1-10 UVA41 (05:20) No Huddle-Shotgun #2 C.Klubnik rush middle for 5 yards gain to the UVA36 (#55 A.Britton).
- 2-5 UVA36 (04:43) No Huddle-Shotgun #2 C.Klubnik pass incomplete short left thrown to UVA30 QB hurried by #10 B.Smiley III PENALTY UVA Roughing The Passer offsetting CLEM Intentional Grounding offsetting.
- 3-5 UVA36 (04:31) No Huddle-Shotgun #0 A.Williams rush right for 36 yards gain to the UVA00 TOUCHDOWN, clock 04:31, 1ST
 - DOWN.
 UVA03 #81 N.Hauser kick attempt good (H: #88 C.Swinney, LS: #58 H.Caspersen).

Virginia 10, Clemson 31.

8 plays, 68 yards, 02:57

(04:31) #38 R.Gunn III kickoff 65 yards to the UVA00, Touchback.

Virginia drive starts at 04:31

- 1-10 UVA25 (04:29) No Huddle-Shotgun #0 X.Brown rush middle for 9 yards gain to the UVA34 (#17 W.Woodaz; #7 K.Barnes).
- 2-1 UVA34 (03:51) No Huddle-Shotgun #5 K.Pace rush middle for 7 yards gain to the UVA41 (#0 B.Carter), 1ST DOWN.
- 1-10 UVA41 (03:30) No Huddle-Shotgun #10 A.Colandrea pass complete short left to #5 K.Pace caught at UVA39, for 25 yards to the CLEM34 (#17 W.Woodaz), out of bounds, 1ST DOWN.
- 1-10 CLEM34 (03:09) No Huddle-Shotgun #10 A.Colandrea pass incomplete short right to #2 A.Greene Jr. thrown to CLEM24 QB hurried by #7 K.Barnes.
- 2-10 CLEM34 (02:52) No Huddle-Shotgun #10 A.Colandrea sacked for loss of 17 yards to the UVA49 (#17 W.Woodaz), fumble by #10 A.Colandrea recovered by CLEM #8 T.Williams at UVA49, End Of Play.

Clemson drive starts at 02:52

1-10 UVA49 (02:51) No Huddle-Shotgun #2 C.Klubnik pass complete short right to #1 T.Moore caught at UVA49, for 5 yards to the UVA44 fumbled by #1 T.Moore at UVA44 forced by #15 C.Bennett Jr. recovered by CLEM #55 H.Sewell at UVA44, End Of Plav.

5 plays, 24 yards, 01:39

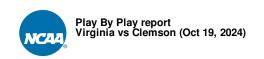
- 2-5 UVA44 (01:50) No Huddle-Shotgun #2 C.Klubnik pass incomplete short right to #8 A.Randall thrown to UVA38.
- 3-5 UVA44 (01:30) No Huddle-Shotgun #2 C.Klubnik pass complete short left to #26 J.Haynes caught at UVA48, for 4 yards to the UVA40 (#4 K.Smith).
- 4-1 UVA40 (01:30) No Huddle-Shotgun #2 C.Klubnik pass complete short left to #11 O.Patt-Henry caught at UVA30, for 40 yards to the UVA00 TOUCHDOWN, clock 01:30, 1ST DOWN.
 - UVA03 #81 N.Hauser kick attempt good (H: #88 C.Swinney, LS: #58 H.Caspersen).

Virginia 10, Clemson 38. 4 plays, 49 yards, 01:22

(01:30) #38 R.Gunn III kickoff 65 yards to the UVA00, Touchback.

Virginia drive starts at 01:30





1-10 UVA25 (01:28) No Huddle-Shotgun #10 A.Colandrea pass complete short right to #16 T.Neville caught at UVA31, for 6 yards to X12 the UVA31, End Of Play PENALTY CLEM UNR: Unnecessary Roughness (#15 J.Lawson) 15 yards from UVA31 to UVA46,

1ST DOWN.

1-10 UVA46 (01:02) No Huddle-Shotgun #10 A.Colandrea rush middle for 1 yard gain to the UVA47 (#19 D.Capehart).
2-9 UVA47 (00:29) No Huddle-Shotgun #10 A.Colandrea rush middle for 7 yards gain to the CLEM46 (#0 B.Carter).

3-2 CLEM46 (00:00) No Huddle-Shotgun #5 K.Pace rush middle for 2 yards gain to the CLEM44 (#55 P.Page), 1ST DOWN.

R13

		Time		1st D	owns		Conve	rsions			
Summary	Score	Poss	R	Р	X	Т	3rd	4td	Rushing	Passing	Penalties
Virginia	0	05:04	2	1	1	4	1-2	0-0	8-7	3-4-0-38	1-5
Clemson	21	09:56	3	5	1	9	4-5	1-1	9-68	10-14-0-134	2-25



THIRD QUARTER	UVA	CLEM
Score	0	21
FIRST DOWNS	4	9
RUSHES-YARDS (NET)	8-7	9-68
PASSING YDS (NET)	38	134
Passes Cmp-Att-Int	3-4-0	10-14-0
TOTAL OFFENSE PLAYS-YARDS	12-45	23-202
Fumble Returns-Yards	0-0	0-0
Punt Returns-Yards	0-0	0-0
Kickoff Returns-Yards	0-0	1-16
Interception Returns-Yards	0-0	0-0
Punts (Number-Avg)	1-38.0	0-0.0
Fumbles-Lost	1-1	1-0
Penalties-Yards	1-5	2-25
Possession Time	05:04	09:56
Third-Down Conversions	1 of 2	4 of 5
Fourth-Down Conversions	0 of 0	1 of 1
Red-Zone Scores-Chances	0-0	1-1
VIRGINIA	CLEMSON	

VIRGINIA							
Rushing	No.	Gain	Loss	Net	TD	Lg	Avg
Xavier Brown	2	18	0	18	0	9	9.0
Kobe Pace	2	9	0	9	0	7	4.5
Anthony Colandrea	4	8	28	-20	0	7	-5.0
Passing	C-A-I	١ ١	/ds	TD	Long		Sack
Anthony Colandrea	3-4-0		38	0	25		2
Receiving	TAR	No.	Yard	s YA	c .	ΓD	Long
Kobe Pace	1	1	25	27	7	0	25
Andre Greene Jr.	2	1	7	2		0	7
Tyler Neville	1	1	6	0		0	6

Punting	No.	Yds	Avg	Long	In20	IR
Daniel Sparks	1	38	38.0	38	0	0
Punt Returns	No.		Yards	TD	Lo	ng
Kick Returns	No.		Yards	TD	Lo	ng

Tackles	UA-A	Total	Sacks	TFL
Kendren Smith	3-0	3	0.0	0.0
Trey McDonald	3-0	3	0.0	0.0
Anthony Britton	1-1	2	0.0	0.0
Chico Bennett Jr.	2-0	2	0.0	0.0
Qtr Time Scoring Pla	ıy			

Qtr	Time	Scoring Play
3rd	09:23	CLEM - #11 O.Patt-Henry 11 yd pass from #2 C.Klubnik (#81 N.Hauser kick), 11-90, 05:31
3rd	04:31	CLEM - #0 A.Williams 36 yd rush (#81 N.Hauser kick), 8-68, 02:57
3rd	01:30	CLEM - #11 O.Patt-Henry 40 yd pass from #2 C.Klubnik (#81 N.Hauser kick), 4-49, 01:22

		CLLIVI	3014				
Rushing	No.	Gain	Loss	Net	TD	Lg	Avg
Antonio Williams	1	36	0	36	1	36	36.0
Phil Mafah	5	19	3	16	0	7	3.2
Cade Klubnik	3	16	0	16	0	7	5.3
Passing	C-A	4- I	Yds	TD	Lon	g	Sack
Cade Klubnik	10-1	4-0	134	2	40		0
Receiving	TAR	No.	Yards	YAC	c .	TD	Long
Olsen Patt-Henry	2	2	51	37		2	40
T.J. Moore	2	2	22	5		0	17
Jake Briningstool	2	2	19	2		0	13
Troy Stellato	2	2	10	14		0	9
Punting	No.	Yds	Avg	Long	3	In20	ТВ

Punt Returns	No.	Yards	TD	Long
Kick Returns	No.	Yards	TD	Long
Jay Haynes	1	16	0	16
Tackles	UA-A	Total	Sacks	TFL
Wade Woodaz	2-1	3	1.0	1.0
Avieon Terrell	2-0	2	1.0	1.0
Barrett Carter	2-0	2	0.0	0.0
Khalil Barnes	1-1	2	0.0	0.0
				V-H
er kick), 11-90, 05:31				0-7

0-14
0-21

0 2 1



RX25

R26

P27

4th Quarter

1-10 CLEM44 (15:00) No Huddle-Shotgun #10 A.Colandrea pass complete deep middle to #8 M.Fields caught at CLEM10, for 44 yards P14 to the CLEM00 TOUCHDOWN, clock 14:53, 1ST DOWN.

CLEM03 #41 W.Bettridge kick attempt good (H: #38 D.Sparks, LS: #81 P.Bunch).

Virginia 17, Clemson 38.

5 plays, 75 yards, 01:37

(14:53) #38 D.Sparks kickoff 65 yards to the CLEM00, Touchback.

Clemson drive starts at 14:53

- 1-10 CLEM25 (14:45) No Huddle-Shotgun #26 J.Haynes rush middle for 1 yard gain to the CLEM26 (#5 K.Robinson)
- CLEM26 (14:11) No Huddle-Shotgun #26 J.Haynes rush left for 6 yards gain to the CLEM32 (#20 J.Sanker; #8 T.McDonald).
- R23 CLEM32 (13:31) No Huddle-Shotgun #2 C.Klubnik rush right for 13 yards gain to the CLEM45 (#3 C.Thomas, Jr.), out of bounds, 3-3 IST DOWN.
- 1-10 CLEM45 (13:05) No Huddle-Shotgun #26 J.Haynes rush right for 6 yards gain to the UVA49 (#20 J.Sanker) PENALTY CLEM Illegal Shift 5 yards from CLEM45 to CLEM40. NO PLAY.
- 1-15 CLEM40 (12:46) No Huddle-Shotgun #26 J.Haynes rush middle for 4 yards gain to the CLEM44 (#8 T.McDonald).
- CLEM44 (12:11) No Huddle-Shotgun #2 C.Klubnik pass incomplete short middle to #22 C.Turner thrown to UVA46. 2-11
- 3-11 CLEM44 (12:05) No Huddle-Shotgun #2 C.Klubnik pass complete short middle to #10 T.Stellato caught at UVA48, for 10 yards to the UVA46 (#8 T.McDonald). (11:29) Timeout by CLE
- UVA46 (11:24) No Huddle #7 P.Mafah rush middle for 7 yards gain to the UVA39 (#5 K.Robinson), 1ST DOWN, PENALTY UVA 4-1
- UNS: Unsportsmanlike Conduct (#10 B.Smiley III) 15 yards from UVA39 to UVA24, 1ST DOWN.
- (11:11) No Huddle-Shotgun #26 J.Haynes rush middle for 7 yards gain to the UVA17 (#8 T.McDonald; #90 J.Carter). (10:37) No Huddle-Shotgun #26 J.Haynes rush middle for 1 yard gain to the UVA16 (#55 A.Britton; #82 K.Butler). 1-10 UVA24
- UVA17 2-3
- 3-2 UVA16 (09:57) No Huddle-Shotgun #26 J.Haynes rush left for 8 yards gain to the UVA08 (#29 K.Shine), 1ST DOWN. UVA08 (09:23) No Huddle-Shotgun #2 C.Klubnik pass incomplete short left to #5 J.Sapp thrown to UVA00. 1-G
- 2-G UVA08
- (09:18) No Huddle-Shotgun #26 J.Haynes rush middle for 3 yards gain to the UVA05 (#18 M.Diatta; #8 T.McDonald). (08:31) No Huddle-Shotgun #2 C.Klubnik pass incomplete short right to #8 A.Randall thrown to UVA00. 3-G UVA05
- UVA05 (08:22) #81 N.Hauser field goal attempt from 22 yards GOOD (H: #88 C.Swinney, LS: #58 H.Caspersen), clock 08:22 <u>4-G</u>

Virginia 17, Clemson 41.

14 plays, 70 yards, 06:31

3 plays, -1 yards, 01:29

(08:22) #38 R.Gunn III kickoff 65 yards to the UVA00, Touchback.

- Virginia drive starts at 08:22 1-10 UVA25 (08:21) No Huddle-Shotgun #10 A.Colandrea sacked for loss of 10 yards to the UVA15 (#47 S.Brown).
- 2-20 UVA15 (07:47) No Huddle-Shotgun #10 A.Colandrea pass complete short right to #4 C.Tyree caught at UVA21, for 9 yards to the UVA24 (#7 K.Barnes), out of bounds.
- (07:07) No Huddle-Shotgun #10 A.Colandrea pass incomplete deep right to #2 A.Greene Jr. thrown to CLEM46. (07:01) #38 D.Sparks punt 53 yards to the CLEM23 fair catch by #0 A.Williams at CLEM23. 3-11 UVA24
- 4-11 UVA24

Clemson drive starts at 06:53

- 1-10 CLEM23 (06:45) No Huddle-Shotgun #19 K.Adams Jr. rush middle for 3 yards gain to the CLEM26 (#55 A.Britton).
- 2-7 CLEM26 (06:14) No Huddle-Shotgun #19 K.Adams Jr. rush middle for 0 yards to the CLEM26 (#3 C.Thomas, Jr.)
- 3-7 CLEM26 (05:35) No Huddle-Shotgun #17 C.Vizzina pass complete short middle to #18 M.Kelley caught at CLEM28, for 3 yards to the CLEM29 (#20 J.Sanker)
- CLEM29 (04:51) #39 A.Swanson punt 36 yards to the UVA35 fair catch by #26 E.Davies at UVA35.

3 plays, 6 yards, 02:06

Virginia drive starts at 04:47

- 1-10 UVA35 (04:43) No Huddle-Shotgun #28 N. Vaughn rush left for 1 yard gain to the UVA36 (#99 A. Hoffler)
- 2-9 UVA36 (04:14) No Huddle-Shotgun #7 T.Muskett pass complete short right to #1 S.Harrison caught at UVA41, for 20 yards to P15 the CLEM44 (#1 B.Strozier), out of bounds, 1ST DOWN.
- 1-10 CLEM44 (03:54) No Huddle-Shotgun #7 T.Muskett pass complete short left to #17 T.Coleman caught at CLEM38, for 8 yards to the CLEM36 (#23 A.Hampton)
- CLEM36 (03:22) No Huddle-Shotgun #7 T.Muskett pass complete short middle to #1 S.Harrison caught at CLEM31, for 6 yards to P16 the CLEM30 (#25 R.Jones), 1ST DOWN. No Huddle-Shotgun #28 N.Vaughn rush right for 6 yards gain to the CLEM24 (#25 R.Jones) 1-10 CLEM30
- CLEM24 No Huddle-Shotgun #7 T.Muskett pass incomplete short middle to #9 J.Gibson thrown to CLEM11.
- No Huddle-Shotgun #7 T.Muskett pass complete short left to #28 N.Vaughn caught at CLEM24, for 12 yards to the P17 CLEM24 3-4 CLEM12 (#25 R.Jones), out of bounds, 1ST DOWN.
- No Huddle-Shotgun #5 K.Pace rush middle for 4 yards gain to the CLEM08 (#91 Z.Patterson). 1-10 CLEM12
- No Huddle-Shotgun #7 T.Muskett pass complete short left to #44 S.Wood Jr. caught at CLEM04, for 8 yards to the P18 CLEM08 CLEM00 TOUCHDOWN, clock 02:11, 1ST DOWN.
 - CLEM03 #5 K.Pace pass attempt Successful.

(02:11) Timeout by CLE

Virginia 25, Clemson 41.

9 plays, 65 yards, 02:36 #38 D.Sparks onside kickoff 4 yards to the UVA39, End Of Play.

Clemson drive starts at 02:08

- 1-10 UVA39 No Huddle-Shotgun #19 K.Adams Jr. rush right for 5 yards gain to the UVA34 (#30 E.Minter; #9 J.Jackson).
- UVA34 No Huddle-Shotgun #2 C.Klubnik pass complete deep right to #1 T.Moore caught at UVA02, for 34 yards to the UVA00 TOUCHDOWN, clock 01:54, 1ST DOWN.

UVA03 #81 N.Hauser kick attempt good (H: #88 C.Swinney, LS: #58 H.Caspersen).

Virginia 25, Clemson 48. 2 plays, 39 yards, 00:14

(01:54) Timeout.

#38 R.Gunn III kickoff 65 yards to the UVA00, Touchback.



P20

R28

Virginia drive starts at 01:54

No Huddle-Shotgun #7 T.Muskett pass incomplete short middle to #17 T.Coleman thrown to UVA35 broken up by #23 1-10 UVA25 X19

A.Hampton, 1ST DOWN, PENALTY CLEM Pass Interference (#23 A.Hampton) 10 yards from UVA25 to UVA35, 1ST

DOWN. NO PLAY.

1-10 UVA35 No Huddle-Shotgun #7 T.Muskett pass complete deep right to #26 E.Davies caught at CLEM37, for 65 yards to the

CLEM00 TOUCHDOWN, clock 01:39, 1ST DOWN.

CLEM03 #7 T.Muskett pass attempt failed.

Virginia 31, Clemson 48.

1 plays, 75 yards, 00:15 #38 D.Sparks onside kickoff 12 yards to the UVA47, End Of Play.

Clemson drive starts at 01:37

1-10 UVA47 No Huddle-Shotgun #19 K.Adams Jr. rush middle for 11 yards gain to the UVA36 (#9 J.Jackson), 1ST DOWN.

1-10 UVA36 No Huddle-Shotgun #19 K.Adams Jr. rush middle for 3 yards gain to the UVA33 (#30 E.Minter; #8 T.McDonald)

PENALTY CLEM UNS: Unsportsmanlike Conduct (#74 M.Tate) 15 yards from UVA33 to UVA48.

2-22 UVA48 Kneel down by #2 C.Klubnik at UVA49 for loss of 1 yard.

3 plays, -2 yards, 01:37

		Time		1st D	owns		Conve				
Summary	Score	Poss	R	Р	X	Т	3rd	4td	Rushing	Passing	Penalties
Virginia	21	04:27	0	6	1	7	1-2	0-0	4-1	8-10-0-172	1-15
Clemson	10	10:33	4	1	1	6	2-5	1-1	15-71	3-6-0-47	3-30



FOURTH QUARTER										UVA				CLEM			
Score										21				10			
FIRST DOWNS									7				6				
RUSHES-YARDS (NE	ET)								4-1				15-71				
PASSING YDS (NET))								172					47			
Passes Cmp-Att-Int										8-10-0				3-6-0			
TOTAL OFFENSE PL	_AYS-YA	RDS								14-173				21-118			
Fumble Returns-Yards						0-0					0-0						
Punt Returns-Yards								0-0				0-0					
Kickoff Returns-Yards	3									0-0				0-0			
Interception Returns-Yards 0-0 0-0																	
Punts (Number-Avg)										1-53.0				1-36.0			
Fumbles-Lost										0-0				0-0			
Penalties-Yards										1-15				3-30			
Possession Time										04:27				10:33			
Third-Down Conversion	ns									1 of 2				2 of 5			
Fourth-Down Conversi	ions									0 of 0				1 of 1			
Red-Zone Scores-Cha	ances									1-1				1-1			
		VIRG	INIA								CLEM	SON					
Rushing	No.	Gain	Loss	Net	TD	Lg	Avg		Rushing	No.	Gain	Loss	Net	TD	Lg	Avg	
Noah Vaughn	2	7	0	7	0	6	3.5	_	Jay Haynes	7	30	0	30	0	8	4.3	
Kobe Pace	1	4	0	4	0	4	4.0		Keith Adams Jr.	5	22	0	22	0	11	4.4	
Anthony Colandrea	1	0	10	-10	0	0	-10.0	Cade Klubnik 1 13 0 13			0	13	13.0				
									Phil Mafah	1	7	0	7	0	7	7.0	
Daccing	C-A-I	,	Vde	TD	Long		Sack		Passing C-A-I		ı v	/de	TD	Long		Sack	

•								
Passing	C-A-I	Υ	ds T	D.	Long	Sack		
Tony Muskett	6-7-0	1	19	2	65	0		
Anthony Colandrea	2-3-0	5	53	1	44	1		
Receiving	TAR	No.	Yards	YA	C TD	Long		
Suderian Harrison	2	2	26	16	0	20		
Ethan Davies	1	1	65	37	1	65		
Malachi Fields	1	1	44	10	1	44		
Noah Vaughn	1	1	12	12	0	12		
Punting	No.	Yds	Avg	Long	g In20	ТВ		
Daniel Sparks	1	53	53.0	53	0	0		
Punt Returns	No.		Yards		D	Long		
Kick Returns	No.		Yards TD		D	Long		
Tackles	110-0	IIA-A Total		9	Sacks TEI			

Punt Returns	No.	Yards	TD	Long
Kick Returns	No.	Yards	TD	Long
Tackles	UA-A	Total	Sacks	TFL
Trey McDonald	2-4	6	0.0	0.0
Anthony Britton	1-1	2	0.0	0.0
Corey Thomas, Jr.	2-0	2	0.0	0.0
Ethan Minter	0-2	0-2 2		0.0
Qtr Time Scoring Pla	ıy			

	,	CLLIVI	3014				
Rushing	No.	Gain	Loss	Net	TD	Lg	Avg
Jay Haynes	7	30	0	30	0	8	4.3
Keith Adams Jr.	5	22	0	22	0	11	4.4
Cade Klubnik	1	13	0	13	0	13	13.0
Phil Mafah	1	7	0	7	0	7	7.0
Passing	C-A-I	Υ	ds	TD	Long		Sack
Cade Klubnik	2-5-0	4	14	1	34		0
Christopher Vizzina	1-1-0		3	0	3		0
Receiving	TAR	No.	Yard	s Y	AC .	ΤD	Long
T.J. Moore	1	1	34	2	2	1	34
Troy Stellato	1	1	10	2	2	0	10
Misun Kelley	1	1	3		1	0	3
Cole Turner	1	0	0	()	0	0
Punting	No.	Yds	Avg	Loi	ng	In20	ТВ
Aidan Swanson	1	36	36.0	36	3	0	0
D ! D. !	NI.		V I -		TO		

Punt Returns	No.	Yards	TD	Long
Kick Returns	No.	Yards	TD	Long
Tackles	UA-A	Total	Sacks	TFL
Ricardo Jones	3-0	3	0.0	0.0
A.J. Hoffler	1-0	1	0.0	0.0
Ashton Hampton	1-0	1	0.0	0.0
Branden Strozier	1-0	1	0.0	0.0
				V-H

4th	14:53	UVA - #8 M.Fields 44 yd pass from #10 A.Colandrea (#41 W.Bettridge kick), 5-75, 01:37	7-0
4th	08:22	CLEM - #81 N.Hauser 22 yd FG, 14-70, 06:31	7-3
4th	02:11	UVA - #44 S.Wood Jr. 8 yd pass from #7 T.Muskett (#5 K.Pace pass from #7 T.Muskett), 9-65, 02:36	15-3
4th	01:54	CLEM - #1 T.Moore 34 yd pass from #2 C.Klubnik (#81 N.Hauser kick), 2-39, 00:14	15-10
4th	01:39	UVA - #26 E.Davies 65 yd pass from #7 T.Muskett (#26 E.Davies pass from #7 T.Muskett failed), 1-75, 00:15	21-10



SCORE BY QUARTERS

Team	1st	2nd	3rd	4th	Total
North Carolina	7	17	14	3	41
Virginia	3	3	0	8	14

SCORING SUMMARY

Qtr	Time	Scoring Play	V-H
1st	08:36	UVA - #41 W.Bettridge 30 yd FG, 12-31, 04:40	0-3
1st	05:23	UNC - #5 J.Jones 37 yd pass from #12 J.Criswell (#98 N.Burnette kick), 9-75, 03:13	7-3
2nd	07:51	UNC - #98 N.Burnette 30 yd FG, 12-68, 04:50	10-3
2nd	04:02	UVA - #41 W.Bettridge 27 yd FG, 11-65, 03:49	10-6
2nd	01:32	UNC - #28 O.Hampton 3 yd rush (#98 N.Burnette kick), 7-75, 02:30	17-6
2nd	00:05	UNC - #5 J.Jones 31 yd pass from #12 J.Criswell (#98 N.Burnette kick), 7-55, 01:05	24-6
3rd	12:07	UNC - #28 O.Hampton 8 yd rush (#98 N.Burnette kick), 4-33, 01:35	31-6
3rd	00:17	UNC - #5 J.Ritzie 84 yd interception return (#98 N.Burnette kick), 04:17	38-6
4th	10:07	UVA - #6 J.Wilson 68 yd pass from #7 T.Muskett (#83 D.Twitty pass from #7 T.Muskett), 3-76, 00:35	38-14
4th	05:05	UNC - #98 N.Burnette 25 yd FG, 8-39, 05:02	41-14

TIME DETAILS

Kickoff time: 12:11 PM End of Game: 03:21 PM Total elapsed: 03:10

OFFICIALS

Referee: Adam Savole Umpire: Brandon Ellison Linesman: Darryl Johnson Line judge: Peter Beratta Back judge: Michael Griffith Field judge: Kip Johnson Side judge: Brian McGready Center judge: Jon Baden Replay Official: Kris Raper

WEATHER

Weather: Sunny 75 F Wind: West 6 mph



FULL GAME

NORTH CAROLINA

RUSHING	No.	Gain	Loss	Net	TD	Lg	Avg
Omarion Hampton	26	105	0	105	2	12	4.0
Jacolby Criswell	4	27	0	27	0	19	6.8
Davion Gause	8	19	4	15	0	13	1.9
TEAM	1	0	3	-3	0	0	-3.0
Nate McCollum	1	0	9	-9	0	0	-9.0
Totals:	40	151	16	135	2	19	3.4

PASSING)-A-	ŀ	Yds	T	ΓD L		ng	Sack
Jacolby Criswell	19	9-30	-0	293		2	3	37	0
TEAM	()-1-(0	0	-	0	(0	0
Total	s: 19	9-31	-0	293	2		2 37		0
RECEIVING	TA	R	No.	Yard	s	YA	С	TD	Long
J.J. Jones	7	,	5	129)	88	1	2	37
Nate McCollum	5	,	4	57		12	:	0	24
John Copenhaver	6	;	4	24		20		0	9
Omarion Hampton	3	3	3	37		46	;	0	15
Davion Gause	1		1	25		26	;	0	25
Chris Culliver	3	3	1	17		1		0	17
Kobe Paysour	3	3	1	4		0		0	4
Jordan Shipp	1		0	0		0		0	0
Christian Hamilton	1		0	0		0		0	0
Total	s: 3	0	19	293	:	193	3	2	37

PUNTING		No.	Yds	Avg	Lo	ng	In20	ТВ	
Tom Maginness			2	81	40.5	4	3	0	1
	Tot	als:	2	81	40.5	4:	3	0	1
RETURNS		Pun	nt Kicko			f		Intercept	
	No	Yds	Lg	No	Yds	Lg	No	Yd	s Lg
Nate McCollum	0	0	0	1	21	21	0	0	0
Kaimon Rucker	0	0	0	0	0	0	1	0	0
Jahvaree Ritzie	0	0	0	0	0	0	1	84	84
Totals:	0	0	0	1	21	21	2	84	84
FIELD GOALS		Qtr	Tir	me	Dist		Res	sult	
Noah Burnette			2nd	07	:51	30		GO	OD
Noah Burnette			3rd	04	:34	51		MIS	SED
Noah Burnette			4th	05	:05	25		GO	OD
KICKOFFS		•	No.	Ya	rds	Avg		ТВ	ОВ
Lucas Osada			8	47	74	59.2	2	5	1
ALL-PURPOSE		•	Rush	Rc	v KR	P	R	IR	Total
Omarion Hampton			105	37	0	C)	0	142
J.J. Jones			0	129	9 0	C)	0	129
Jahvaree Ritzie			0	0	0	C)	84	84
Nate McCollum			-9	57	21	C)	0	69

FUMBLES

North Carolina - None

Virginia - Anthony Colandrea 1-0

VIRGINIA

RUSHING		N	lo.	Ga	ain	Loss	N	et	TD	Lg		Avg
Kobe Pace			7	2	25	1	2	4	0	8		3.4
Chris Tyree			1	4	4	0	4	1	0	4		4.0
Tony Muskett			2	1	3	9	4	1	0	13		2.0
Xavier Brown			2		4	2	2	2	0	4		1.0
Noah Vaughn			1	(0	0	()	0	0		0.0
TEAM			1	(0	11	-1	1	0	0	-	11.0
Anthony Colandrea			15	4	2	58	-1	6	0	11		-1.1
	Totals	s: 2	29	8	88	81	7	7	0	13		0.2
PASSING			(C-A	I	Yds	1	ΓD	Lo	ng	S	ack
Anthony Colandrea			10	6-28	8-2	156		0	(34		9
Tony Muskett			8	3-13	3-0	125		1	6	68		1
	Tota	als:	2	4-4 ⁻	1-2	281		1	(68		10
RECEIVING			T/	۱R	No	. Yar	ds	Y	AC	TD	L	ong
Jaden Gibson			4	4	4	3	3	1	1	0		19
Tyler Neville			6	ŝ	4	3	2	(ŝ	0		14
Malachi Fields			7	7	3	4	8	1	5	0		34
Xavier Brown			3	3	2	2	ô	2	:3	0		17
TyLyric Coleman			3	3	2	2	0		5	0		12
Kobe Pace			2	2	2	1-	4	1	9	0		8
Noah Vaughn			3	3	2	1-	4	1	0	0		8
Chris Tyree			3	3	2	1	1	- 8	3	0		8
JR Wilson			2	2	1	6	В	3	9	1		68
Eli Wood			-	1	1	6	i		5	0		6
Dakota Twitty			-	1	1	4		()	0		4
Andre Greene Jr.			2	2	0	C)	(0	0		0
Ethan Davies				1	0	C)	()	0		0
	Tota	als:	3	8	24	28	1	14	41	1		68
PUNTING			No	ο.	Yds	s Av	g	Lo	ng	In20)	ТВ
Daniel Sparks			4	ļ	179	44.	8	6	0	0		1
	Tota	als:	4	ŀ	179	44.	8	6		0		1
RETURNS		Pur	ıt			Kick	off			Inter	ce	pt
	No	Yds	s I	Lg	No	Yds	s 1	Lg	No	Yo	ls	Lg
Ethan Davies	1	24	:	24	0	0		0	0	()	0
Dakota Twitty	0	0		0	1	13		13	0	()	0
Chris Tyree	0	0		0	1	23		23	0	(0
Totals:	1	24	:	24		36		23				0
FIELD GOALS			(Q tr		Time		Di	st		esı	
Will Bettridge			1	lst		08:36		3	0		OC	
Will Bettridge			2	2nd		04:02		2	7	G	OC	DD
KICKOFFS			N	0.	Υ	ards		Ανς	l	ТВ		ОВ
Daniel Sparks			-;	3		195		65.0)	2		0
ALL-PURPOSE			R	ush	R	cv ł	(R	Р	R	IR	T	otal

0

0

24

68

48

14

11 23

0

0

0

0

0

0

0

0

0

0

68

48

38

38



JR Wilson

Kobe Pace

Chris Tyree

Malachi Fields

FULL GAME	UNC	UVA
FIRST DOWNS	23	17
Rushing	9	6
Passing	12	10
Penalty	2	1
NET YARDS RUSHING	135	7
Rushing Attempts	40	29
Average Per Rush	3.4	0.2
Rushing Touchdowns	2	0
Yards Gained Rushing	151	88
Yards Lost Rushing	16	81
NET YARDS PASSING	293	281
Completions-Attempts-Int	19-31-0	24-41-2
Average Per Attempt	9.5	6.9
Average Per Completion	15.4	11.7
Passing Touchdowns	2	1
TOTAL OFFENSE YARDS	428	288
Total offense plays	71	70
Average Gain Per Play	6.0	4.1
Fumbles: Number-Lost	0-0	3-0
Penalties: Number-Yards	5-45	5-45
PUNTS-YARDS	2-81	4-179
Average Yards Per Punt	40.5	44.8
Net Yards Per Punt	18.5	39.8
Inside 20	0	0
50+ Yards	0	1
Touchbacks	1	1
Fair catch	0	3
KICKOFF-YARDS	8-474	3-195
Average Yards Per Kickoff	59.2	65.0
Net Yards Per Kickoff	37.2	41.3
Touchbacks	5	2
Fair Catch Yards	0	0
Punt returns: Number-Yards-TD	0-0-0	1-24-0
Average Per Return	0.0	24.0
Kickoff returns: Number-Yds-TD	1-21-0	2-36-0
Average Per Return	21.0	18.0
nterceptions: Number-Yds-TD	2-84-1	0-0-0
Fumble Returns: Number-Yds-TD	0-0-0	0-0-0
Miscellaneous Yards	0	0
Possession Time	31:37	28:23
1st Quarter	08:03	06:57
2nd Quarter	08:25	06:35
3rd Quarter	06:41	08:19
4th Quarter	08:28	06:32
Third-Down Conversions	7-14	6-16
Fourth-Down Conversions	1-2	1-3
Red-Zone Scores-Chances	4-4	2-3
Touchdowns	2	1
	2	2
Field goals	10-67	0-0
Sacks By: Number-Yards		
PAT Kicks	5-5	0-0
2Pts Conversions	0-0	1-1
Field Goals	2-3	2-2
Points off Turnover	14	0



FULL GAME

NORTH CAROLINA

#	Name		Solo	Ast	Total	Sacks-Yds	TFL-Yds	FF	FR-Yds	Int-Yds	BrUp	Blks	QBH
1	Antavious Lane		8	1	9	1.0-2	1.5-3	0	0-0	0-0	0	0	0
7	Kaimon Rucker		5	3	8	3.0-18	3.5-18	0	0-0	1-0	0	0	1
21	Kaleb Cost		5	1	6	0.0-0	0.0-0	0	0-0	0-0	0	0	0
31	Will Hardy		5	1	6	0.0-0	0.0-0	0	0-0	0-0	0	0	0
23	Power Echols		3	2	5	0.0-0	0.0-0	0	0-0	0-0	1	0	1
17	Amare Campbell		3	2	5	1.0-13	1.0-13	0	0-0	0-0	0	0	0
12	Beau Atkinson		3	1	4	2.0-13	2.5-14	0	0-0	0-0	0	0	2
28	Alijah Huzzie		2	0	2	1.0-4	1.0-4	0	0-0	0-0	0	0	0
6	Joshua Harris		2	0	2	0.0-0	0.0-0	0	0-0	0-0	0	0	0
15	Tre Miller		2	0	2	0.0-0	0.0-0	0	0-0	0-0	0	0	0
30	Michael Short		1	1	2	0.0-0	0.0-0	0	0-0	0-0	0	0	0
98	Kevin Hester Jr.		1	1	2	0.0-0	0.0-0	0	0-0	0-0	0	0	0
5	Jahvaree Ritzie		1	1	2	1.0-6	1.0-6	1	0-0	1-84	0	0	0
93	Jacolbe Cowan		1	1	2	0.0-0	0.5-1	0	0-0	0-0	0	0	1
10	Desmond Evans		1	0	1	1.0-11	1.0-11	0	0-0	0-0	0	0	0
11	Ty Adams		1	0	1	0.0-0	0.0-0	0	0-0	0-0	0	0	0
21	Davion Gause		0	1	1	0.0-0	0.0-0	0	0-0	0-0	0	0	0
34	Caleb LaVallee		0	1	1	0.0-0	0.0-0	0	0-0	0-0	0	0	0
3	Malcolm Ziglar		0	1	1	0.0-0	0.0-0	0	0-0	0-0	0	0	0
		Totals	44	18	62	10.0-67	12.0-70	1	0-0	2-84	1	0	5

VIRGINIA

# Name		Solo	Ast	Total	Sacks-Yds	TFL-Yds	FF	FR-Yds	Int-Yds	BrUp	Blks	QBH
55 Anthony Britton		2	8	10	0.0-0	0.5-1	0	0-0	0-0	0	0	0
20 Jonas Sanker		6	1	7	0.0-0	0.0-0	0	0-0	0-0	0	0	0
90 Jahmeer Carter		2	4	6	0.0-0	0.0-0	0	0-0	0-0	0	0	0
3 Corey Thomas, Jr.		2	4	6	0.0-0	0.0-0	0	0-0	0-0	1	0	0
30 Ethan Minter		4	1	5	0.0-0	0.5-1	0	0-0	0-0	0	0	0
25 Terrell Jones		2	3	5	0.0-0	1.0-9	0	0-0	0-0	0	0	1
15 Chico Bennett Jr.		1	4	5	0.0-0	0.5-0	0	0-0	0-0	0	0	0
8 Trey McDonald		3	1	4	0.0-0	0.0-0	0	0-0	0-0	0	0	0
5 Kam Robinson		1	3	4	0.0-0	0.0-0	0	0-0	0-0	0	0	1
82 Kameron Butler		0	4	4	0.0-0	0.0-0	0	0-0	0-0	0	0	0
18 Michael Diatta		0	4	4	0.0-0	0.0-0	0	0-0	0-0	0	0	0
32 Landon Danley		0	4	4	0.0-0	1.0-1	0	0-0	0-0	0	0	0
29 Kempton Shine		2	1	3	0.0-0	0.0-0	0	0-0	0-0	1	0	0
4 Kendren Smith		1	2	3	0.0-0	0.0-0	0	0-0	0-0	1	0	1
11 Dorian Jones		2	0	2	0.0-0	0.0-0	0	0-0	0-0	0	0	0
6 Dre Walker		1	1	2	0.0-0	0.0-0	0	0-0	0-0	0	0	0
10 Ben Smiley III		0	2	2	0.0-0	0.5-1	0	0-0	0-0	0	0	1
9 Jermarian Jackson		0	1	1	0.0-0	0.0-0	0	0-0	0-0	0	0	0
96 Bryce Carter		0	0	0	0.0-0	0.0-0	0	0-0	0-0	0	0	1
	Totals	29	48	77	0.0-0	4.0-13	0	0-0	0-0	3	0	5



NORTH CAROLINA

VIRGINIA

Pos	##	OFFENSE	Pos	##	OFFENSE
QB	12	Criswell, Jacolby	QB	10	Colandrea, Anthony
WR	13	Paysour, Kobe	TE	16	Neville, Tyler
RB	28	Hampton, Omarion	WR	2	Greene Jr., Andre
WR	5	Jones, J.J.	WR	4	Tyree, Chris
OL	53	Lampkin, Willie	RB	5	Pace, Kobe
OL	58	Blaske, Austin	OL	52	Boley, McKale
WR	6	McCollum, Nate	OL	54	Steen, Blake
OL	68	Banfield, Aidan	OL	68	Witmer, Jack
OL	78	Green, Trevyon	OL	71	Nnanna, Ugonna
OL	79	Sampson, Howard	OL	77	Josey, Noah
TE	81	Copenhaver, John	WR	8	Fields, Malachi
Pos	##	DEFENSE	Pos	##	DEFENSE
DB	1	Lane, Antavious	DE	15	Bennett Jr., Chico
DL	10	Evans, Desmond	S	20	Sanker, Jonas
LB	17	Campbell, Amare	CB	29	Shine, Kempton
DB	21	Cost, Kaleb	S	3	Thomas, Jr., Corey
LB	23	Echols, Power	DB	4	Smith, Kendren
DB	28	Huzzie, Alijah	LB	5	Robinson, Kam
DB	31	Hardy, Will	DT	55	Britton, Anthony
DL	5	Ritzie, Jahvaree	LB	8	McDonald, Trey
LB	7	Rucker, Kaimon	DE	82	Butler, Kameron
DB	9	Stewart, Tyrane	СВ	9	Jackson, Jermarian

North Carolina

0-White, Ty, 1-Shipp, Jordan, 11-Billups II, Paul, 11-Adams, Ty, 12-Atkinson, Beau, 15-Miller, Tre, 16-Ward, Ryan, 16-Boykins, DeAndre, 18-Patterson, Jaiden, 19-Johnson, Jake, 20-Thompson, Jalon, 21-Gause, Davion, 24-Barlow, Darwin, 25-Woods, Ashton, 3-Ziglar, Malcolm, 3-Culliver, Chris, 30-Short, Michael, 34-LaVallee, Caleb, 4-Shaw, Travis, 40-Thompson, Tyler, 53-Macrae, Gibson, 55-Rice, Zach, 55-Law, Cade, 57-Burkes, Bo, 6-Harris, Joshua, 62-Triplett, Spencer, 64-McGowan, Malik, 7-Hamilton, Christian, 71-Masterson, Luke, 73-Sutton, Eli, 75-Leftwich, Jakiah, 8-Ferguson, Zion, 88-May, Deems, 92-Lora, Rodney, 93-Cowan, Jacolbe, 96-Maginness, Tom, 97-Osada, Lucas, 98-Burnette, Noah

Virginia

0-Brown, Xavier, 1-Harrison, Suderian, 10-Smiley III, Ben, 11-Jones, Dorian, 17-Coleman, TyLyric, 18-Diatta, Michael, 2-Hardy, Caleb, 25-Lane Jr., Davis, 25-Jones, Terrell, 26-Davies, Ethan, 28-Vaughn, Noah, 3-Hawthorne, Donte, 30-Minter, Ethan, 31-Gaffney, Micah, 32-Danley, Landon, 38-Sparks, Daniel, 40-Keys, Rob, 41-Bettridge, Will, 44-Wood Jr., Sackett, 50-Christ, Jimmy, 6-Wilson, JR, 6-Walker, Dre, 60-Patterson, Charlie, 7-Muskett, Tony, 81-Bunch, Payton, 82-Wood, Eli, 83-Twitty, Dakota, 89-Rogers, John, 9-Gibson, Jaden, 96-Carter, Bryce



NORTH CAROLINA

			Drive Sta	rted		Drive I	Ended	Consumed			
Team	Qtr	Spot	Time	Obtained	Spot	Time	How lost	PI - Yds	TOP		
UNC	1st	UNC21	14:55	Kickoff	UNC24	13:16	Punt	3 - 3	01:39		
UNC		UNC25	08:36	Kickoff	UVA00	05:23	*TOUCHDOWN	9 - 75	03:13		
UNC		UVA47	03:10	Punt	UVA38	00:04	Punt	7 - 9	03:06		
UNC	2nd	UNC20	12:41	Punt	UVA12	07:51	*FIELD GOAL	12 - 68	04:50		
UNC		UNC25	04:02	Kickoff	UVA00	01:32	*TOUCHDOWN	7 - 75	02:30		
UNC		UNC45	01:10	Punt	UVA00	00:05	*TOUCHDOWN	7 - 55	01:05		
UNC	3rd	UVA33	13:42	Interception	UVA00	12:07	*TOUCHDOWN	4 - 33	01:35		
UNC		UNC25	09:40	Punt	UVA33	04:34	Missed FG	9 - 42	05:06		
UNC	4th	UVA46	13:26	Downs	UVA24	10:42	Downs	7 - 22	02:44		
UNC		UVA47	10:07	Kickoff	WA08	05:05	*FIELD GOAL	8 - 39	05:02		
UNC		UNC30	00:42	Downs	UNC27	00:00	End of half	13	00:42		

North Carolina	Q1	Q2	Q3	Q4	H1	H2	Total
Time of possession	08:03	08:25	06:41	08:28	16:28	15:09	31:37
3rd down conversions	2-5	2-3	1-2	2-4	4-8	3-6	7-14
Average field position	UNC33	UNC30	UNC46	UNC46	UNC32	UNC46	UNC38
4th down conversions	1-1	0-0	0-0	0-1	1-1	0-1	1-2

VIRGINIA

			Drive Started			Drive I	Ended	Consu	med
Team	Qtr	Spot	Time	Obtained	Spot	Time	How lost	PI - Yds	TOP
UVA	1st	UNC43	13:16	Punt	UNC12	08:36	*FIELD GOAL	12 - 31	04:40
UVA		UVA35	05:17	Kickoff	UVA17	03:10	Punt	318	02:07
UVA		UVA20	00:04	Punt	UVA40	12:41	Punt	5 - 20	02:23
UVA	2nd	UVA25	07:51	Kickoff	UNC10	04:02	*FIELD GOAL	11 - 65	03:49
UVA		UVA25	01:32	Kickoff	UVA14	01:10	Punt	311	00:22
UVA		UVA35	00:05	Kickoff	UVA30	00:00	End of half	15	00:05
UVA	3rd	UVA25	15:00	Kickoff	UVA28	13:42	Interception	3 - 3	01:18
UVA		UVA25	12:07	Kickoff	UVA27	09:40	Punt	3 - 2	02:27
UVA		UVA33	04:34	FieldGoalMissed	UNC16	00:17	Interception	9 - 51	04:17
UVA		UVA25	00:17	Kickoff	UVA46	13:26	Downs	6 - 21	01:51
UVA	4th	UVA24	10:42	Downs	UNC00	10:07	*TOUCHDOWN	3 - 76	00:35
UVA		UVA17	05:00	Kickoff	UNC30	00:42	Downs	13 - 53	04:18

Virginia	Q1	Q2	Q3	Q4	H1	H2	Total
Time of possession	06:57	06:35	08:19	06:32	13:32	14:51	28:23
3rd down conversions	2-5	1-3	1-4	2-4	3-8	3-8	6-16
Average field position	UVA37	UVA28	UVA27	UVA21	UVA33	UVA25	UVA29
4th down conversions	0-0	0-0	0-1	1-2	0-0	1-3	1-3



			Drive	Started		Drive I	Ended	Consu	med
Team	Qtr	Spot	Time	Obtained	Spot	Time	How lost	PI - Yds	TOP
UNC	1st	UNC21	14:55	Kickoff	UNC24	13:16	Punt	3 - 3	01:39
UVA		UNC43	13:16	Punt	UNC12	08:36	*FIELD GOAL	12 - 31	04:40
UNC		UNC25	08:36	Kickoff	UVA00	05:23	*TOUCHDOWN	9 - 75	03:13
UVA		UVA35	05:17	Kickoff	UVA17	03:10	Punt	318	02:07
UNC		UVA47	03:10	Punt	UVA38	00:04	Punt	7 - 9	03:06
UVA		UVA20	00:04	Punt	UVA40	12:41	Punt	5 - 20	02:23
UNC	2nd	UNC20	12:41	Punt	UVA12	07:51	*FIELD GOAL	12 - 68	04:50
UVA		UVA25	07:51	Kickoff	UNC10	04:02	*FIELD GOAL	11 - 65	03:49
UNC		UNC25	04:02	Kickoff	UVA00	01:32	*TOUCHDOWN	7 - 75	02:30
UVA		UVA25	01:32	Kickoff	UVA14	01:10	Punt	311	00:22
UNC		UNC45	01:10	Punt	UVA00	00:05	*TOUCHDOWN	7 - 55	01:05
UVA		UVA35	00:05	Kickoff	UVA30	00:00	End of half	15	00:05
UVA	3rd	UVA25	15:00	Kickoff	UVA28	13:42	Interception	3 - 3	01:18
UNC		UVA33	13:42	Interception	UVA00	12:07	*TOUCHDOWN	4 - 33	01:35
UVA		UVA25	12:07	Kickoff	UVA27	09:40	Punt	3 - 2	02:27
UNC		UNC25	09:40	Punt	UVA33	04:34	Missed FG	9 - 42	05:06
UVA		UVA33	04:34	FieldGoalMissed	UNC16	00:17	Interception	9 - 51	04:17
UVA		UVA25	00:17	Kickoff	UVA46	13:26	Downs	6 - 21	01:51
UNC	4th	UVA46	13:26	Downs	UVA24	10:42	Downs	7 - 22	02:44
UVA		UVA24	10:42	Downs	UNC00	10:07	*TOUCHDOWN	3 - 76	00:35
UNC		UVA47	10:07	Kickoff	UVA08	05:05	*FIELD GOAL	8 - 39	05:02
UVA		UVA17	05:00	Kickoff	UNC30	00:42	Downs	13 - 53	04:18
UNC		UNC30	00:42	Downs	UNC27	00:00	End of half	13	00:42



R1

R2

1st Quarter

Virginia wins toss and defers; UNC will receive; UVA will defend South end-zone.

(15:00) #38 D.Sparks kickoff 65 yards to the UNC00 #6 N.McCollum return 21 yards to the UNC21 (#30 E.Minter).

North Carolina drive starts at 14:55

- 1-10 UNC21 (14:54) No Huddle-Shotgun #12 J.Criswell pass complete short middle to #6 N.McCollum caught at UNC25, for 4 yards to the UNC25 (#20 J.Sanker).
- (14:25) No Huddle-Shotgun #28 O.Hampton rush middle for 4 yards gain to the UNC29 (#15 C.Bennett Jr.; #90 J.Carter). UNC25 2-6
- 3-2 UNC29 (14:05) No Huddle-Shotgun #12 J.Criswell pass complete short left to #5 J.Jones caught at UNC40, for 11 yards to the ÙNC4Ó (#29 K.Shine) PĚNALTY UNC Ineligible Downfield on Pass 5 yards from UNC29 to UNC24. NO PLAY
- UNC24 (13:33) No Huddle-Shotgun #12 J.Criswell pass incomplete short right to #81 J.Copenhaver thrown to UNC32 QB hurried by 3-7 #96 B.Carter.
- UNC24 (13:27) #96 T.Maginness punt 43 yards to the UVA33 #26 E.Davies return 24 yards to the UNC43 (#30 M.Short). 4-7 3 plays, 3 yards, 01:39

Virginia drive starts at 13:16

- (13:14) No Huddle-Shotgun #10 A.Colandrea pass complete short right to #8 M.Fields caught at UNC37, for 7 yards to the 1-10 UNC43 ÙNC36 (#1 A.Lane).
- UNC36 (12:58) No Huddle-Shotgun #5 K.Pace rush middle for 2 yards gain to the UNC34 (#7 K.Rucker; #98 K.Hester Jr.). 2-3
- UNC34 (12:25) No Huddle-Shotgun #5 K.Pace rush middle for 8 yards gain to the UNC26 (#1 A.Lane), 1ST DOWN. 3-1
- 1-10 UNC26 (11:56) No Huddle-Shotgun #4 C.Tyree rush right for 4 yards gain to the UNC22 (#21 K.Cost).
- 2-6 UNC22 (11:30) No Huddle-Shotgun #10 A.Colandrea pass incomplete deep right to #2 A.Greene Jr. thrown to UNC00.
- 3-6 UNC22 (11:22) No Huddle-Shotgun #10 A.Colandrea rush left for 8 yards gain to the UNC14 (#23 P.Echols), out of bounds, 1ST DOWN
- 1-10 UNC14 (10:49) No Huddle-Shotgun #10 A.Colandrea sacked for loss of 4 yards to the UNC18 (#28 A.Huzzie).
- (10:03) No Huddle-Shotgun #10 A.Colandrea pass complete short left to #0 X.Brown caught at UNC15, for 17 yards to the 2-14 UNC18 P3 UNC01 (#1 A.Lane), out of bounds, 1ST DOWN. The previous play is under automatic review - "Short of the goal line". PLAY CONFIRMED.
- 1-G UNC01 (09:29) No Huddle-Shotgun Virginia rush middle for 11 yards loss to the UNC12 fumbled by Virginia at UNC01 recovered by UVA #10 A.Colandrea at UNC12, End Of Play.
- 2-G UNC12 (08:45) No Huddle-Shotgun #10 A.Colandrea pass incomplete short right to #8 M.Fields thrown to UNC00.
- 3-G UNC12 (08:41) No Huddle-Shotgun #10 A.Colandrea pass incomplete short right to #2 A.Greene Jr. thrown to UNC08.
- 4-G UNC12 (08:39) #41 W.Bettridge field goal attempt from 30 yards GOOD (H: #38 D.Sparks, LS: #81 P.Bunch), clock 08:36.

North Carolina 0, Virginia 3.

12 plays, 31 yards, 04:40

(08:36) Timeout.

(08:36) #38 D.Sparks kickoff 65 yards to the UNC00, Touchback.

North Carolina drive starts at 08:36

- 1-10 UNC25 (08:34) No Huddle-Shotgun #28 O.Hampton rush middle for 11 yards gain to the UNC36 (#15 C.Bennett Jr.; #3 C.Thomas, R1 Jr.), 1ST DOWN.
- 1-10 UNC36 (08:12) No Huddle-Shotgun #28 O.Hampton rush middle for 5 yards gain to the UNC41 (#3 C.Thomas, Jr.; #82 K.Butler).
- 2-5 UNC41 (07:50) No Huddle-Shotgun #12 J.Criswell pass incomplete short right to #81 J.Copenhaver thrown to UNC44 broken up by
- UNC41 (07:46) No Huddle-Shotgun #12 J.Criswell pass complete short middle to #6 N.McCollum caught at UNC47, for 12 yards to P2 3-5 the UVA47 (#5 K.Robinson; #4 K.Smith), 1ST DOWN.
- (07:13) No Huddle-Shotgun #12 J.Criswell sacked for loss of 3 yards to the UVA50 (#25 T.Jones) PENALTY UNC Holding 1-10 UVA47 (#78 T.Green) 10 yards from UVA47 to UNC43. NO PLAY.
- 1-20 UNC43 (06:50) No Huddle-Shotgun #12 J.Criswell pass incomplete short right to #13 K.Paysour thrown to UVA48 broken up by #29 K.Shine QB hurried by #25 T.Jones.
- 2-20 UNC43 (06:46) No Huddle-Shotgun #12 J.Criswell rush left for 19 yards gain to the UVA38 (#20 J.Sanker), out of bounds.
- (06:10) No Huddle-Shotgun #28 O.Hampton rush middle for 1 yard gain to the UVA37 (#90 J.Carter), 1ST DOWN. 3-1 UVA38
- 1-10 UVA37 (05:37) No Huddle-Shotgun #12 J.Criswell pass incomplete deep right to #6 N.McCollum thrown to UVA15 QB hurried by #5 K.Robinson.
- 2-10 UVA37 (05:31) No Huddle-Shotgun #12 J.Criswell pass complete short left to #5 J.Jones caught at UVA37, for 37 yards to the P4 UVA00 TOUCHDOWN, clock 05:23, 1ST DOWN.
 - UVA03 #98 N.Burnette kick attempt good (H: #96 T.Maginness, LS: #62 S.Triplett)

North Carolina 7, Virginia 3.

9 plays, 75 yards, 03:13

(05:23) Timeout.

(05:23) #97 L.Osada kickoff 43 yards to the UVA22 #83 D.Twitty return 13 yards to the UVA35 (#21 D.Gause; #34 C.LaVallee

Virginia drive starts at 05:17

- 1-10 UVA35 PENALTY UVA Delay Of Game (#10 A.Colandrea) 5 yards from UVA35 to UVA30. NO PLAY.
- 1-15 UVA30 (05:15) No Huddle-Shotgun #10 A.Colandrea sacked for loss of 13 yards to the UVA17 (#17 A.Campbell).
- 2-28 UVA17 (04:38) No Huddle-Shotgun #10 A Colandrea pass complete short right to #5 K.Pace caught at UVA10, for 6 yards to the UVA23 (#6 J.Harris).
- (04:00) No Huddle-Shotgun #10 A.Colandrea sacked for loss of 6 yards to the UVA17 (#12 B.Atkinson). 3-22 UVA23
- 4-28 UVA17 (03:16) #38 D.Sparks punt 30 yards to the UVA47 fair catch by #28 A.Huzzie at UVA47. 3 plays, -18 yards, 02:07

North Carolina drive starts at 03:10

- (03:10) Timeout.
- 1-10 UVA47 (03:09) No Huddle-Shotgun #12 J.Criswell pass incomplete deep left to #5 J.Jones thrown to UVA05.
- (03:00) No Huddle-Shotgun #28 O.Hampton rush middle for 7 yards gain to the UVA40 (#90 J.Carter; #9 J.Jackson). (02:20) No Huddle-Shotgun #28 O.Hampton rush middle for 2 yards gain to the UVA38 (#82 K.Butler; #55 A.Britton). 2-10 UVA47
- 3-3 UVA40
- 4-1 UVA38 (01:48) No Huddle #28 O.Hampton rush left for 4 yards gain to the UVA34 (#8 T.McDonald), 1ST DOWN.
- 1-10 UVA34 (01:17) No Huddle-Shotgun #6 N.McCollum rush left for 9 yards loss to the UVA43 (#25 T.Jones).
- 2-19 UVA43 (00:44) No Huddle-Shotgun #28 O.Hampton rush middle for 5 yards gain to the UVA38 (#3 C.Thomas, Jr.).



R5

R3

3-14 UVA38 (00:16) No Huddle-Shotgun #12 J.Criswell pass incomplete deep middle to #5 J.Jones thrown to UVA18 PENALTY UNC

Personal Foul declined.

4-14 UVA38 (00:06) #96 T.Maginness punt 38 yards to the UVA00, Touchback. 7 plays, 9 yards, 03:06

Virginia drive starts at 00:04

1-10 UVA20 (00:01) No Huddle-Shotgun #5 K.Pace rush middle for 2 yards gain to the UVA22 (#7 K.Rucker).

		Time		1st D	owns		Conve	ersions			
Summary	Score	Poss	R	Р	X	Т	3rd	4td	Rushing	Passing	Penalties
North Carolina	7	08:03	3	2	0	5	2-5	1-1	10-49	3-9-0-53	2-15
Virginia	3	06:57	2	1	0	3	2-4	0-0	910	3-6-0-30	1-5





FIRST QUARTER	UNC	UVA
Score	7	3
FIRST DOWNS	5	3
RUSHES-YARDS (NET)	10-49	910
PASSING YDS (NET)	53	30
Passes Cmp-Att-Int	3-9-0	3-6-0
TOTAL OFFENSE PLAYS-YARDS	19-102	15-20
Fumble Returns-Yards	0-0	0-0
Punt Returns-Yards	0-0	1-24
Kickoff Returns-Yards	1-21	1-13
Interception Returns-Yards	0-0	0-0
Punts (Number-Avg)	2-40.5	1-30.0
Fumbles-Lost	0-0	2-0
Penalties-Yards	2-15	1-5
Possession Time	08:03	06:57
Third-Down Conversions	2 of 5	2 of 4
Fourth-Down Conversions	1 of 1	0 of 0
Red-Zone Scores-Chances	0-0	1-1

3									2 of 5
ns									1 of 1
ces									0-0
NOR'	TH C	AROLIN	IΑ						
No.	Gain	Loss	Net	TD	Lg	Avg		Rushing	No.
8	39	0	39	0	11	4.9	•	Kobe Pace	3
1	19	0	19	0	19	19.0		Chris Tyree	1
1	0	9	-9	0	0	-9.0		TEAM	1
								Anthony Colandrea	4
C-A-I	Υ	/ds	TD	Long		Sack		Passing	C-/
3-9-0		53	1	37		0	•	Anthony Colandrea	3-6
TAR	No.	Yard	s Y	AC .	TD	Long		Receiving	TAF
3	2	16	(6	0	12	•	Xavier Brown	1
3	1	37	3	7	1	37		Malachi Fields	2
2	0	0	()	0	0		Kobe Pace	1
1	0	0	()	0	0		Andre Greene Jr.	2
No.	Yds	Avg	Lo	ng	In20	ТВ		Punting	No.
2	81	40.5	43	3	0	1		Daniel Sparks	1
No		Varde		TD	- 1	ona		Punt Returns	No
	ns ces NOR No. 8 1 1 1 C-A-I 3-9-0 TAR 3 2 1 No. 2	NORTH CANO. NO. Gain 8 39 1 19 1 0 C-A-I NO. 3-9-0 TAR NO. 3 2 3 1 2 0 1 0 No. Yds 2 81	NORTH CAROLIN No. Gain Loss 8 39 0 1 19 0 1 09 C-A-I Yds 3-9-0 53 TAR No. Yard 3 2 16 3 1 37 2 0 0 1 0 0 No. Yds Avg 2 81 40.5	NORTH CAROLINA No. Gain Loss Net 8 39 0 39 1 19 0 19 1 0 9 -9 C-A-I Yds TD 3-9-0 53 1 TAR No. Yards Y/ 3 2 16 6 3 1 37 3 2 0 0 0 0 1 0 0 0 No. Yds Avg Log 2 81 40.5 44	NORTH CAROLINA No. Gain Loss Net TD	NOSTH CASSINATION NOSTH CASSINATION NOSTH CASSINATION NOSTH CASSINATION NOSTH CASSINATION NOSTH	NORTH CASS Not TD LINA No. Gain Loss Net TD Lg Avg 8 39 0 39 0 11 4.9 1 19 0 19 0 19 19.0 1 0 9 -9 0 0 -9.0 C-A-I Yds TD Long 3 -9 -5 1 37 TD Long 3 2 16 6 0 12 3 1 37 37 1 37 2 0 0 0 0 0 0 0 1 0 0 0 0 0 No. Yds Avg Lorg In20 TB	NORTH CAROLINA No. Gain Loss Net TD Lg Avg 8 39 0 39 0 11 4.9 1 19 0 19 0 19 19.0 1 0 9 -9 0 0 -9.0 C-A-I Yds TD Long Sack 3-9-0 53 1 37 0 TAR No. Yards YAC TD Long 3 2 16 6 0 12 3 1 37 37 1 37 2 0 0 0 0 0 0 1 0 0 0 0 0 No. Yds Avg Long In20 TB 2 81 40.5 43 0 1	NORTH C S V S Net TD Lg Avg 8 39 0 39 0 11 4.9 1 19 0 19 0 19 19.0 1 0 9 -9 0 0 -9.0 C-A-

Kick Returns	No.	Yards	TD	Long
Nate McCollum	1	21	0	21
Tackles	UA-A	Total	Sacks	TFL
Antavious Lane	3-0	3	0.0	0.0
Kaimon Rucker	1-1	2	0.0	0.0
Alijah Huzzie	1-0	1	1.0	1.0
Amare Campbell	1-0	1	1.0	1.0
Qtr Time Scoring P	lay			

Chris Tyree	1	4	0	4	0	4	4.0	
TEAM	1	0	11	-11	0	0	-11.0	
Anthony Colandrea	4	8	23	-15	0	8	-3.8	
Passing	C-A-I	Υ	ds	TD	Lor	ng	Sack	
Anthony Colandrea	3-6-0	;	30	0	17	7	3	
Receiving	TAR	No.	Yards	s Y	AC	TD	Long	
Xavier Brown	1	1	17	1	4	0	17	
Malachi Fields	2	1	7		1	0	7	
Kobe Pace	1	1	6	1	3	0	6	
Andre Greene Jr.	2	0	0	(0	0	0	
Punting	No.	Yds	Avg	Lo	ng	In20	ТВ	
Daniel Sparks	1	30	30.0	30	0	0	0	
Punt Returns	No.		Yards		TD	L	.ong	
Ethan Davies	1		24		0		24	
Kick Returns	No.		Yards		TD	L	.ong	
Dakota Twitty	1		13		0		13	
Tackles	UA-A		Total		Sack	s	TFL	
Corey Thomas, Jr.	1-2		3		0.0		0.0	
Jahmeer Carter	1-2		3		0.0		0.0	
Chico Bennett Jr.	0-2		2		0.0		0.0	
Jonas Sanker	2-0		2		0.0		0.0	
Jonas Sanker	2-0		2		0.0		0.0 V-H	
Jonas Sanker	2-0		2		0.0			

VIRGINIA Gain

12

Loss

0

Net

12

TD

0

Lg

8

Avg

4.0

7-3

1st 08:36 UVA - #41 W.Bettridge 30 yd FG, 12-31, 04:40 1st 05:23 UNC - #5 J.Jones 37 yd pass from #12 J.Criswell (#98 N.Burnette kick), 9-75, 03:13



R4

P12

R13

2nd Quarter

UVA22 (14:58) No Huddle-Shotgun #10 A.Colandrea rush right for 11 yards gain to the UVA33 (#31 W.Hardy), 1ST DOWN.

	UVA33 UVA36 UVA41	(14:28) No Huddle-Shotgun #5 K.Pace rush left for 3 yards gain to the UVA36 (#7 K.Rucker). (13:57) No Huddle-Shotgun #5 K.Pace rush middle for 5 yards gain to the UVA41 (#7 K.Rucker; #5 J.Ritzie). (13:24) No Huddle-Shotgun #5 K.Pace rush middle for 1 yard loss to the UVA40 (#1 A.Lane; #7 K.Rucker). (12:49) #38 D.Sparks punt 60 yards to the UNC00, Touchack.	114
North	n Carolin	5 plays, 20 yards, 02:23 a drive starts at 12:41	
		(12:41) Timeout.	
		(12:38) No Huddle-Shotgun #28 O.Hampton rush right for 0 yards to the UNC20 (#55 A.Britton). (12:09) No Huddle-Shotgun #12 J.Criswell pass complete short left to #5 J.Jones caught at UNC25, for 5 yards to the UNC25 (#29 K.Shine).	
3-5	UNC25	(11:36) No Huddle-Shotgun #12 J.Criswell pass complete short middle to #28 O.Hampton caught at UNC26, for 15 yards to the UNC40 (#6 D.Walker), 1ST DOWN.	P6
1-10	UNC40	(11:17) No Huddle-Shotgun #28 O.Hampton rush middle for 4 yards gain to the UNC44 (#8 T.McDonald).	
2-6		(10:41) No Huddle-Shotgun #12 J.Criswell rush left for 6 yards gain to the UNC50, End Of Play, 1ST DOWN. (10:18) Timeout by UVA.	R7
		(10:16) No Huddle-Shotgun #21 D.Gause rush left for 0 yards to the UNC50 (#5 K.Robinson; #25 T.Jones).	D.o.
		(09:44) No Huddle-Shotgun #12 J.Criswell pass complete deep right to #6 N.McCollum caught at UVA26, for 24 yards to the UVA26, End Of Play, 1ST DOWN.	P8
		(09:25) No Huddle-Shotgun #21 D.Gause rush middle for 1 yard gain to the UVA25 (#90 J.Carter) PENALTY UVA Holding (#18 M.Diatta) 10 yards from UVA25 to UVA15, 1ST DOWN.	X9
	UVA15	(09:05) No Huddle-Shotgun #12 J.Criswell rush middle for 2 yards gain to the UVA13 (#90 J.Carter; #18 M.Diatta).	
2-8		(08:36) No Huddle-Shotgun #12 J.Criswell pass incomplete short left to #1 J.Shipp thrown to UVA15.	
3-8	UVA13	the UVA12 (#29 K.Shine).	
4-7	UVA12	(07:53) #98 N.Burnette field goal attempt from 30 yards GOOD (H: #96 T.Maginness, LS: #62 S.Triplett), clock 07:51.	
		North Carolina 10, Virginia 3.	
		12 plays, 68 yards, 04:50	
		(07:51) Timeout.	
Virai	nia drive	(07:51) #97 L.Osada kickoff 65 yards to the UVA00, Touchback. starts at 07:51	
_		(07:49) No Huddle-Shotgun #10 A.Colandrea rush left for 5 yards gain to the UVA30 (#31 W.Hardy), out of bounds.	
		(07:23) No Huddle-Shotgun #10 A.Colandrea pass complete short right to #0 X.Brown caught at UVA30, for 9 yards to the UVA39 (#23 P.Echols; #21 K.Cost), 1ST DOWN.	P5
1-10	UVA39	(07:00) No Huddle-Shotgun #10 A.Colandrea sacked for loss of 6 yards to the UVA33 (#5 J.Ritzie), fumble by #10 A.Colandrea recovered by UVA #54 B.Steen at UVA33, End Of Play.	
2-16	UVA33	(06:22) No Huddle-Shotgun #10 A.Colandrea pass complete short middle to #8 M.Fields caught at UVA46, for 15 yards to the UVA48 (#28 A.Huzzie) PENALTY UNC Holding (#17 A.Campbell) 10 yards from UVA33 to UVA43, 1ST DOWN. NO	X6
		PLAY.	
	UVA43 UVA43	(06:11) No Huddle-Shotgun #10 A.Colandrea pass incomplete short right thrown to UNC47 QB hurried by #12 B.Atkinson. (06:08) No Huddle-Shotgun #10 A.Colandrea pass incomplete short right to #16 T.Neville thrown to UVA43 broken up by	
3-10	UVA43	#23 P.Echols QB hurried by #23 P.Echols. (06:04) No Huddle-Shotgun #10 A.Colandrea rush right for 11 yards gain to the UNC46, out of bounds at UNC46, 1ST DOWN.	R7
1-10	UNC46	(05:40) No Huddle-Shotgun #10 A.Colandrea pass complete deep middle to #8 M.Fields caught at UNC18, for 34 yards to the UNC12 (#1 A.Lane), 1ST DOWN.	P8
1-10	UNC12	(04:55) No Huddle-Shotgun #10 A.Colandrea pass incomplete short left thrown to UNC02.	
		(04:47) No Huddle-Shotgun #10 A.Colandrea rush middle for 2 yards gain to the UNC10 (#98 K.Hester Jr.).	
3-8		(04:07) No Huddle-Shotgun #10 A.Colandrea pass incomplete short left to #8 M.Fields thrown to UNC00.	
4-8		(04:04) #41 W.Bettridge field goal attempt from 27 yards GOOD (H: #38 D.Sparks, LS: #81 P.Bunch), clock 04:02.	
		North Carolina 10, Virginia 6.	
		11 plays, 65 yards, 03:49	
		(04:02) Timeout.	
		(04:02) #38 D.Sparks kickoff 65 yards to the UNC00, Touchback. a drive starts at 04:02	
1-10	UNC25	(03:59) No Huddle-Shotgun #28 O.Hampton rush middle for 4 yards gain to the UNC29 (#8 T.McDonald; #55 A.Britton).	
2-6	UNC29	(03:28) No Huddle-Shotgun #12 J.Criswell pass complete short left to #28 O.Hampton caught at UNC24, for 15 yards to the UNC44 (#5 K.Robinson), out of bounds, 1ST DOWN, PENALTY UVA Roughing The Passer (#8 T.McDonald) 15 yards	PX11

1-10 UVA15 (01:59) No Huddle-Shotgun #28 O.Hampton rush middle for 12 yards gain to the UVA03 (#4 K.Smith; #15 C.Bennett Jr.), 1ST DOWN.

(02:00) Timeout.

1-10 UVA41

UVA40

-G UVA03 (01:43) No Huddle-Shotgun #28 O.Hampton rush middle for 0 yards to the UVA03 (#82 K.Butler; #5 K.Robinson). (01:35) Timeout by UVA.

2-G UVA03 (01:33) No Huddle #28 O.Hampton rush middle for 3 yards gain to the UVA00 TOUCHDOWN, clock 01:32.

UVA03 #98 N.Burnette kick attempt good (H: #96 T.Maginness, LS: #62 S.Triplett).

from UNC44 to UVA41, 1ST DOWN.

UVA15 (#20 J.Sanker), TST DOWN.

North Carolina 17, Virginia 6. 7 plays, 75 yards, 02:30

(03:01) No Huddle-Shotgun #28 O.Hampton rush middle for 1 yard gain to the UVA40 (#82 K.Butler; #55 A.Britton).

(02:24) No Huddle-Shotgun #12 J.Criswell pass complete short left to #5 J.Jones caught at UVA34, for 25 yards to the

(01:32) #97 L.Osada kickoff 65 yards to the UVA00, Touchback.

Virginia drive starts at 01:32



1-10 UVA25	(01:28) No Huddle-Shotgun #10 A.Colandrea pass incomplete short middle to #8 M.Fields thrown to UVA30 QB hurried by
	#7 K.Rucker.

2-10 UVA25 (01:26) No Huddle-Shotgun #10 A.Colandrea pass incomplete short middle to #16 T.Neville thrown to UVA32.

3-10 UVA25 (01:21) No Huddle-Shotgun #10 A.Colandrea sacked for loss of 11 yards to the UVA14 (#10 D.Evans).

(01:16) Timeout by UNC.

4-21 UVA14 (01:10) #38 D.Sparks punt 41 yards to the UNC45 fair catch by #28 A.Huzzie at UNC45.

3 plays, -11 yards, 00:22

North Carolina drive starts at 01:10

MOLL	i Caioiiii	a unive starts at vi.iv	
1-10	UNC45	(01:09) No Huddle #12 J.Criswell pass complete short right to #28 O.Hampton caught at UNC40, for 7 yards to the UVA48	
		(#55 A.Britton).	
2-3	UVA48	(00:43) No Huddle #28 O.Hampton rush right for 6 yards gain to the UVA42 (#20 J.Sanker), 1ST DOWN.	R14
1-10	UVA42	(00:31) No Huddle #12 J.Criswell rush right for 0 yards to the UVA42 (#15 C.Bennett Jr.), out of bounds.	
2-10	UVA42	(00:25) No Huddle #12 J.Criswell pass complete short middle to #81 J.Copenhaver caught at UVA35, for 9 yards to the	
		UVA33 (#20 J.Sanker).	
		(00:17) Timeout by UNC.	
3-1	UVA33	(00:17) No Huddle-Shotgun #28 O.Hampton rush middle for 2 yards gain to the UVA31 (#55 A.Britton; #18 M.Diatta), 1ST	R15
		DOWN.	

1-10 UVA31 (00:11) No Huddle-Shotgun #12 J.Criswell pass incomplete, Spike. (00:09) No Huddle-Shotgun #12 J.Criswell pass complete deep left to #5 J.Jones caught at UVA00, for 31 yards to the P16 2-10 UVA31

UVA00 TOUCHDOWN, clock 00:05, 1ST DOWN. UVA03 #98 N.Burnette kick attempt good (H: #96 T.Maginness, LS: #62 S.Triplett)

North Carolina 24, Virginia 6.

7 plays, 55 yards, 01:05

(00:05) #97 L.Osada kickoff 45 yards to the UVA20, out of bounds at UVA20.

Virginia drive starts at 00:05

1-10 UVA35 (00:03) No Huddle-Shotgun #10 A.Colandrea sacked for loss of 5 yards to the UVA30 (#7 K.Rucker). 1 plays, -5 yards, 00:05

		Time		1st D	owns		Conve	ersions			
Summary	Score	Poss	R	Р	X	Т	3rd	4td	Rushing	Passing	Penalties
North Carolina	17	08:25	4	5	2	11	2-3	0-0	14-41	9-11-0-132	1-10
Virginia	3	06:35	2	2	1	5	1-4	0-0	10-14	2-8-0-43	2-25





SECOND QUARTER	UNC	UVA
Score	17	3
FIRST DOWNS	11	5
RUSHES-YARDS (NET)	14-41	10-14
PASSING YDS (NET)	132	43
Passes Cmp-Att-Int	9-11-0	2-8-0
TOTAL OFFENSE PLAYS-YARDS	25-173	18-57
Fumble Returns-Yards	0-0	0-0
Punt Returns-Yards	0-0	0-0
Kickoff Returns-Yards	0-0	0-0
Interception Returns-Yards	0-0	0-0
Punts (Number-Avg)	0-0.0	2-50.5
Fumbles-Lost	0-0	1-0
Penalties-Yards	1-10	2-25
Possession Time	08:25	06:35
Third-Down Conversions	2 of 3	1 of 4
Fourth-Down Conversions	0 of 0	0 of 0
Red-Zone Scores-Chances	2-2	1-1
NORTH CAROLINA	VIRGINIA	

Rushing

Anthony Colandrea

110	DTII	\sim	\neg	1111
NO	RTH	(: A	R()I	INA

NORTH CAROLINA							
Rushing	No.	Gain	Loss	Net	TD	Lg	Avg
Omarion Hampton	9	32	0	32	1	12	3.6
Jacolby Criswell	3	8	0	8	0	6	2.7
Davion Gause	2	1	0	1	0	1	0.5
Passing	C-A	I	Yds	TD	Long		Sack
Jacolby Criswell	9-10	-0	132	1	31		0
TEAM	0-1-	-0	0	0	0		0
Receiving	TAR	No.	Yard	s YA	C 1	D	Long
J.J. Jones	3	3	61	19	9	1	31
Omarion Hampton	3	3	37	46	6	0	15
John Copenhaver	2	2	10	9		0	9
Nate McCollum	1	1	24	0		0	24
Punting	No.	Yds	Avg	Lon	ıg	ln20	ТВ

Punt Returns	No.	Yards	TD	Long
Kick Returns	No.	Yards	TD	Long
Tackles	UA-A	Total	Sacks	TFL
Kaimon Rucker	2-2	4	1.0	1.5
Antavious Lane	1-1	2	0.0	0.5
Jahvaree Ritzie	1-1	2	1.0	1.0
Will Hardy	2-0	2	0.0	0.0
Otr Time Scoring P	lav			

Kick Returns	No.	Yards	TD	Long
Tackles	UA-A	Total	Sacks	TFL
Kaimon Rucker	2-2	4	1.0	1.5
Antavious Lane	1-1	2	0.0	0.5
Jahvaree Ritzie	1-1	2 1.0		1.0
Will Hardy	2-0	2	0.0	0.0
Qtr Time Scoring Pla	y			
2nd 07:51 UNC - #98 N	.Burnette 3	30 yd FG, 12-6	8, 04:50	•

2nd	04:02	UVA - #41 W.Bettridge 27 yd FG, 11-65, 03:49
2nd	01:32	UNC - #28 O.Hampton 3 yd rush (#98 N.Burnette kick), 7-75, 02:30
2nd	00:05	LINC - #5.1. Jones 31 vd pass from #12.1 Criswell (#98 N Burnette kick) 7-55, 01:0

Gain	Loss	Net	TD	Lg
29	22	7	0	11
_		_	_	_

Avg

1.0

3-0

Kobe Pace	3	8	1 7	0	5 2.3
Blake Steen	0	0	0 0	0	0.0
Passing	C-A-I	Yds	TD	Long	Sack

No.

7

Receiving	TAR	No.	Yards	YAC	TD	Long
Malachi Fields	3	1	34	6	0	34
Xavier Brown	1	1	9	9	0	9
Tyler Neville	2	0	0	0	0	0

Punting	No.	Yds	Avg	Long	In20	TB
Daniel Sparks	2	101	50.5	60	0	1

Punt Returns	No. Yards		TD	Long
Kick Returns	No.	Yards	TD	Long
Tackles	UA-A	Total	Sacks	TFL
Anthony Britton	2-3	5	0.0	0.0
Jonas Sanker	3-0	3	0.0	0.0
Kam Robinson	1-2	3	0.0	0.0
Chico Bennett Jr.	1-1	2	0.0	0.0
				V-H

•	ა-ა	
1	10-3	
1	17-3	



P9

3rd Quarter

(15:00) #97 L.Osada kickoff 65 yards to the UVA00, Touchback.

Virginia drive starts at 15:00

- 1-10 UVA25 (14:59) No Huddle-Shotgun #10 A.Colandrea rush middle for 5 yards gain to the UVA30 (#31 W.Hardy).
- 2-5 UVA30 (14:23) No Huddle-Shotgun #10 A.Colandrea sacked for loss of 2 yards to the UVA28 (#1 A.Lane).
- 3-7 UVA28 (13:45) No Huddle-Shotgun #10 A.Colandrea pass intercepted by #7 K.Rucker at UVA33, End Of Play. 3 plays, 3 yards, 01:18

North Carolina drive starts at 13:42

- 1-10 UVA33 (13:40) No Huddle-Shotgun #28 O.Hampton rush middle for 4 yards gain to the UVA29 (#8 T.McDonald).
- 2-6 UVA29 (13:07) No Huddle-Shotgun #12 J.Criswell pass complete short left to #6 N.McCollum caught at UVA18, for 17 yards to the P17 UVA12 (#20 J.Sanker), 1ST DOWN.
- 1-10 UVA12 (12:45) No Huddle-Shotgun #28 O.Hampton rush middle for 4 yards gain to the UVA08 (#3 C.Thomas, Jr.; #55 A.Britton).
- 2-6 UVA08 (12:12) No Huddle-Shotgun #28 O.Hampton rush left for 8 yards gain to the UVA00 TOUCHDOWN, clock 12:07, 1ST R18 DOWN.

UVA03 #98 N.Burnette kick attempt good (H: #96 T.Maginness, LS: #62 S.Triplett)

North Carolina 31, Virginia 6.

4 plays, 33 yards, 01:35

(12:07) Timeout.

(12:07) #97 L.Osada kickoff 65 yards to the UVA00, Touchback.

Virginia drive starts at 12:07

- 1-10 UVA25 (12:02) No Huddle-Shotgun #0 X.Brown rush middle for 4 yards gain to the UVA29 (#6 J.Harris).
- 2-6 UVA29 (11:28) No Huddle-Shotgun #0 X.Brown rush middle for 2 yards loss to the UVA27 (#93 J.Cowán; #12 B.Atkinson).
- 3-8 UVA27 (10:49) No Huddle-Shotgun #10 A.Colandrea pass complete short middle to #16 T.Neville caught at UVA31, for 5 yards to the UVA32 (#15 T.Miller).
- 4-3 UVA32 PENALTY UVA False Start (#20 J.Sanker) 5 yards from UVA32 to UVA27. NO PLAY.
- 4-8 UVA27 (09:45) #38 D.Sparks punt 48 yards to the UNC25 fair catch by #28 A.Huzzie at UNC25.

3 plays, 2 yards, 02:27

North Carolina drive starts at 09:40

- (09:40) Timeout.
- 1-10 UNC25 (09:37) No Huddle-Shotgun #28 O.Hampton rush left for 6 yards gain to the UNC31 (#3 C.Thomas, Jr.; #25 T.Jones).
- 2-4 UNC31 (09:05) No Huddle-Shotgun #12 J.Criswell rush left for 10 yards gain to the UNC41 (#82 K.Butler) PENALTY UNC Holding (#58 A.Blaske) 10 yards from UNC31 to UNC21. NO PLAY.
- 2-14 UNC21 (08:32) No Huddle-Shotgun #12 J.Criswell pass complete short left to #5 J.Jones caught at UNC20, for 31 yards to the UVA48 (#4 K.Smith), 1ST DOWN.
- 1-10 UVA48 (07:51) No Huddle-Shotgun #12 J.Criswell pass incomplete short left to #3 C.Culliver thrown to UVA30 broken up by #4 K.Smith QB hurried by #4 K.Smith.
- 2-10 UVA48 (07:46) No Huddle-Shotgun #28 O.Hampton rush middle for 2 yards gain to the UVA46 (#10 B.Smiley III; #90 J.Carter).
- 3-8 UVA46 (07:10) No Huddle-Shotgun #12 J.Criswell pass complete short right to #3 C.Culliver caught at UVA30, for 17 yards to the P20 UVA29 (#20 J.Sanker; #29 K.Shine), 1ST DOWN.
- 1-10 UVA29 (06:24) No Huddle-Shotgun #12 J.Criswell pass complete short middle to #6 N.McCollum caught at UVA34, for 0 yards to the UVA29 (#4 K.Smith; #32 L.Danley) PENALTY UNC Holding (#81 J.Copenhaver) 10 yards from UVA29 to UVA39. NO PLAY.
- 1-20 UVA39 (05:53) No Huddle-Shotgun #28 O.Hampton rush right for 2 yards gain to the UVA37 (#3 C.Thomas, Jr.).
- 2-18 UVA37 (05:19) No Huddle-Shotgun #12 J.Criswell pass complete short right to #13 K.Paysour caught at UVA33, for 4 yards to the UVA33 (#11 D.Jones).
- 3-14 UVA33 (04:42) No Huddle-Shotgun #12 J.Criswell pass incomplete short right to #7 C.Hamilton thrown to UVA34 QB hurried by #10 B.Smilev III.
- 4-14 UVA33 (04:37) #98 N.Burnette field goal attempt from 51 yards NO GOOD (H: #96 T.Maginness, LS: #62 S.Triplett), clock 04:34, End Of Play.

9 plays, 42 yards, 05:06

Virginia drive starts at 04:34

- (04:34) Timeout.
- 1-10 UVA33 (04:32) No Huddle-Shotgun #10 A.Colandrea pass complete short right to #16 T.Neville caught at UVA38, for 8 yards to the UVA41 (#21 K.Cost).
- 2-2 UVA41 (04:11) No Huddle-Shotgun #10 A.Colandrea pass complete short left to #4 C.Tyree caught at UVA39, for 3 yards to the UVA44 (#31 W.Hardy), 1ST DOWN.
- 1-10 UVA44 (03:53) No Huddle-Shotgun #10 A.Colandrea pass complete short left to #16 T.Neville caught at UVA49, for 5 yards to the UVA49 (#23 P.Echols).
- 2-5 UVA49 (03:10) No Huddle-Shotgun #10 A.Colandrea pass complete short right to #82 E.Wood caught at UVA50, for 6 yards to the P10 UNC45 (#21 K.Cost), 1ST DOWN.
- 1-10 UNC45 (02:47) No Huddle-Shotgun #10 A.Colandrea sacked for loss of 4 yards to the UNC49 (#7 K.Rucker)
- 2-14 UNC49 (02:09) No Huddle-Shotgun #10 A.Colandrea pass complete short right to #9 J.Gibson caught at UVA49, for 0 yards to the UNC49 (#17 A.Campbell).
- 3-14 UNC49 (01:37) No Huddle-Shotgun #10 A.Colandrea pass complete short middle to #16 T.Neville caught at UNC37, for 14 yards to P11 the UNC35 (#1 A.Lane), 1ST DOWN.
- 1-10 UNC35 (01:13) No Huddle-Shotgun #10 A.Colandrea pass complete short middle to #9 J.Gibson caught at UNC20, for 19 yards to P12 the UNC16 (#23 P.Echols), 1ST DOWN.
- 1-10 UNC16 (00:31) No Huddle-Shotgun #10 A.Colandrea pass intercepted by #5 J.Ritzie at UNC16 #5 J.Ritzie return 84 yards to the UVA00 TOUCHDOWN, clock 00:17.

UVA03 #98 N.Burnette kick attempt good (H: #96 T.Maginness, LS: #62 S.Triplett).

North Carolina 38, Virginia 6. 9 plays, 51 yards, 04:17

(00:17) #97 L.Osada kickoff 65 yards to the UVA00, Touchback.

Virginia drive starts at 00:17

1-10 UVA25 (00:13) No Huddle-Shotgun #10 A.Colandrea pass complete short right to #4 C.Tyree caught at UVA30, for 8 yards to the





UVA33 (#21 K.Cost). (15:00) Timeout. (13:33) Timeout by UNC.

		Time		1st D	owns		Conve	ersions			
Summary	Score	Poss	R	Р	X	Т	3rd	4td	Rushing	Passing	Penalties
North Carolina	14	06:41	1	3	0	4	1-2	0-0	6-26	4-6-0-69	2-20
Virginia	0	08:19	0	4	0	4	1-3	0-0	5-1	9-11-2-68	1-5





THIRD QUARTER	UNC	UVA
Score	14	0
FIRST DOWNS	4	4
RUSHES-YARDS (NET)	6-26	5-1
PASSING YDS (NET)	69	68
Passes Cmp-Att-Int	4-6-0	9-11-2
TOTAL OFFENSE PLAYS-YARDS	12-95	16-69
Fumble Returns-Yards	0-0	0-0
Punt Returns-Yards	0-0	0-0
Kickoff Returns-Yards	0-0	0-0
Interception Returns-Yards	2-84	0-0
Punts (Number-Avg)	0-0.0	1-48.0
Fumbles-Lost	0-0	0-0
Penalties-Yards	2-20	1-5
Possession Time	06:41	08:19
Third-Down Conversions	1 of 2	1 of 3
Fourth-Down Conversions	0 of 0	0 of 0
Red-Zone Scores-Chances	1-1	0-1
NORTH CAROLINA	VIRGINIA	

NORTH CAROLINA									
Rushing	No.	Gain	Loss	Net	TD	Lg	Avg		Rushin
Omarion Hampton	6	26	0	26	1	8	4.3	=	Xavier I
									Anthony
Passing	C-A-I	•	/ds	TD	Long	j	Sack		Passing
Jacolby Criswell	4-6-0		69	0	31		0	-	Anthony
Receiving	TAR	No.	Yard	is Y	AC	TD	Long		Receivi

i assing	O-A-1		45 11		···g	Jack
Jacolby Criswell	4-6-0	6	9 0	0 31		0
Receiving	TAR	No.	Yards	YAC	TD	Long
J.J. Jones	1	1	31	32	0	31
Nate McCollum	1	1	17	6	0	17
Chris Culliver	2	1	17	1	0	17
Kobe Paysour	1	1	4	0	0	4
Punting	No.	Yds	Avg	Long	In20	ТВ

Punt Returns	No.	Yards	TD	Long					
Kick Returns	No.	Yards	TD	Long					
Tackles	UA-A	Total	TFL						
Kaleb Cost	3-0	3	0.0	0.0					
Antavious Lane	2-0	2	1.0	1.0					
Power Echols	2-0	2	0.0	0.0					
Will Hardy	2-0	2	0.0	0.0					
Qtr Time Scoring Play									

3rd	12:07	UNC - #28 O.Hampton 8 yd rush (#98 N.Burnette kick), 4-33, 01:35
3rd	00:17	UNC - #5 J.Ritzie 84 yd interception return (#98 N.Burnette kick), 04:17

V	IR	GI	N	IA
v	ш	Q.	14	17

No. Gain		Loss	Net	TD	Lg	Avg	
2	4	2	2	0	4	1.0	
3	5	6	-1	0	5	-0.3	
C-A	C-A-I		TD	Lon	g	Sack	
9-11-	9-11-2		0 19			2	
TAR	No.	Yards	S YA	С	TD	Long	
4	4	32	6		0	14	
2 2		19	6		0	19	
2 2		11	8		0	8	
1	1	6	5		0	6	
No. Yds		Avg	Long		In20	ТВ	
1 48		48.0	48		0	0	
Punt Returns No.		Yards	ards TD		Long		
turns No.		Yards	1	TD		Long	
UA-A		Total	S	Sacks		TFL	
1-2		3		0.0		0.0	
1-1		2		0.0		0.0	
	2 3 C-A- 9-11- TAR 4 2 2 1 No. 1 No. UA-	2 4 3 5 C-A-I 9-11-2 TAR No. 4 4 2 2 2 2 1 1 No. Yds 1 48 No. No. UA-A 1-2	2 4 2 3 5 6 C-A-I Yds 9-11-2 68 TAR No. Yards 4 4 32 2 2 19 2 2 11 1 1 6 No. Yds Avg 1 48.0 No. Yards No. Yards No. Yards UA-A Total	2 4 2 2 3 5 6 -1 C-A-I Yds TD 9-11-2 68 0 TAR No. Yards YA 4 4 32 6 2 2 19 6 2 2 11 8 1 1 6 5 No. Yds Avg Lon No. Yards 1 No. Yards 1 UA-A Total 5 1-2 3	2 4 2 2 0 3 5 6 -1 0 C-A-I Yds TD 9-11-2 68 0 19 TAR No. Yards YAC 4 4 32 6 2 2 19 6 2 2 11 8 1 1 6 5 No. Yds Avg Long No. Yards TD No. Yards TD UA-A Total Sacks 1-2 3 0.0	2 4 2 2 0 4 3 5 6 -1 0 5 C-A-I Yds TD 9-11-2 68 0 19 TAR No. Yards YAC TD 4 4 32 6 0 2 2 19 6 0 2 2 11 8 0 1 1 6 5 0 No. Yds Avg Long In20 No. Yards TD L No. Yards TD L UA-A Total Sacks 1-2 3 0.0	

1

0-1

0-1

7-0 14-0

0.0

0.0 **V-H**

0.0

0.0



Anthony Britton

Ben Smiley III

4th Quarter

		4th Quarter	
1-10		(14:40) No Huddle-Shotgun #10 A.Colandrea sacked for loss of 7 yards to the UVA31 (#12 B.Atkinson). (14:10) No Huddle-Shotgun #10 A.Colandrea pass complete short right to #8 M.Fields caught at UVA30, for 7 yards to the	R13
3-10	UVA38	UVA38 (#93 J.Cowan). (13:33) No Huddle-Shotgun #10 A.Colandrea pass incomplete short left to #4 C.Tyree thrown to UVA48 QB hurried by #12 B.Atkinson.	
4-10	UVA38	(13:33) Timeout by UNC. (13:31) No Huddle-Shotgun #10 A.Colandrea pass complete short right to #5 K.Pace caught at UVA40, for 8 yards to the UVA46 (#15 T.Miller), TURNOVER ON DOWNS. 6 plays. 21 yards, 01:51	
Norti	h Carolin	a drive starts at 13:26	
2-6 3-6	UVA42 UVA42	(13:24) No Huddle-Shotgun #28 O.Hampton rush right for 4 yards gain to the UVA42 (#32 L.Danley; #55 A.Britton). (12:52) No Huddle-Shotgun #12 J.Criswell pass incomplete short right to #3 C.Culliver thrown to UVA34. (12:46) No Huddle-Shotgun #12 J.Criswell pass complete short right to #81 J.Copenhaver caught at UVA33, for 9 yards to the UVA33 (#30 E.Minter), 1ST DOWN.	P21
	UVA29	(12:12) No Huddle-Shotgun #28 O.Hampton rush middle for 4 yards gain to the UVA29 (#55 A.Britton; #18 M.Diatta). (11:34) No Huddle-Shotgun #12 J.Criswell pass incomplete short left to #13 K.Paysour thrown to UVA15. (11:29) No Huddle-Shotgun #12 J.Criswell pass complete short right to #81 J.Copenhaver caught at UVA35, for 5 yards to the UVA24 (#25 T.Jones). (10:46) Timeout by UNC.	
4-1	UVA24	(10:42) No Huddle-Shotgun #28 O.Hampton rush middle for 0 yards to the UVA24 (#30 E.Minter), TURNOVER ON DOWNS.	
		7 plays, 22 yards, 02:44	
Virgi	nia drive	starts at 10:42 (10:42) Timeout.	
	UVA24	(10:40) No Huddle-Shotgun #7 T.Muskett pass incomplete short middle to #6 J.Wilson thrown to UVA40. (10:36) No Huddle-Shotgun #7 T.Muskett pass complete short left to #28 N.Vaughn caught at UVA25, for 8 yards to the UVA32 (#11 T.Adams).	
3-2		(10:13) No Huddle-Shotgun #7 T.Muskett pass complete deep left to #6 J.Wilson caught at UNC39, for 68 yards to the UNC00 TOUCHDOWN, clock 10:07, 1ST DOWN. #83 D.Twitty pass attempt Successful.	P14
	011000	North Carolina 38, Virginia 14.	
		3 plays, 76 yards, 00:35	
		#38 D.Sparks onside kickoff 12 yards to the UVA47, End Of Play.	
		a drive starts at 10:07 (09:55) No Huddle-Shotgun #21 D.Gause rush middle for 13 yards gain to the UVA34 (#32 L.Danley; #18 M.Diatta), 1ST DOWN.	R22
		(09:22) No Huddle-Shotgun #21 D.Gause rush middle for 3 yards gain to the UVA31 (#6 D.Walker; #25 T.Jones). (09:10) Timeout.	
2-7 3-8	UVA31 UVA32	(08:33) No Huddle #21 D.Gause rush middle for 1 yard loss to the UVA32 (#10 B.Smiley III; #32 L.Danley). (07:51) No Huddle-Shotgun #12 J.Criswell pass complete short right to #21 D.Gause caught at UVA33, for 25 yards to the UVA07 (#11 D.Jones), 1ST DOWN.	P23
1-G	UVA07	(07:08) No Huddle-Shotgun #21 D.Gause rush middle for 2 yards loss to the UVA09 (#30 E.Minter; #32 L.Danley).	
	UVA09		
	UVA07 UVA08	(05:46) No Huddle-Shotgun #21 D.Gause rush left for 1 yard loss to the UVA08 (#55 A.Britton; #15 C.Bennett Jr.). (05:08) #98 N.Burnette field goal attempt from 25 yards GOOD (H: #96 T.Maginness, LS: #62 S.Triplett), clock 05:05.	
4-G	OVAGO	North Carolina 41, Virginia 14.	1
		8 plays, 39 yards, 05:02	
Virgi	nia drive	(05:05) #97 L.Osada kickoff 61 yards to the UVA04 #4 C.Tyree return 23 yards to the UVA27 (#3 M.Ziglar; #30 M.Short) PENALTY UVA Holding (#32 L.Danley) 10 yards from UVA27 to UVA17. starts at 05:00	
_		(04:59) No Huddle-Shotgun #7 T.Muskett pass incomplete short left to #28 N.Vaughn thrown to UVA34.	
2-10	UVA17	(04:54) No Huddle-Shotgun #7 T.Muskett pass complete short middle to #17 T.Coleman caught at UVA24, for 8 yards to the UVA25 (#17 A.Campbell; #31 W.Hardy).	
3-2 4-2		(04:29) No Huddle-Shotgun #28 N.Vaughn rush middle for 0 yards to the UVA25 (#12 B.Atkinson). (03:48) No Huddle-Shotgun #7 T.Muskett pass complete short middle to #17 T.Coleman caught at UVA33, for 12 yards to the UVA37 (#31 W.Hardy), 1ST DOWN.	P15
1-10		(03:31) No Huddle-Shotgun #7 T.Muskett pass complete short middle to #28 N.Vaughn caught at UVA40, for 6 yards to the UVA43 (#17 A.Campbell; #23 P.Echols).	
2-4 1-10		(03:10) No Huddle-Shotgun #7 T.Muskett rush middle for 13 yards gain to the UNC44 (#21 K.Cost), 1ST DOWN. (02:45) No Huddle-Shotgun #7 T.Muskett pass complete short left to #83 D.Twitty caught at UNC40, for 4 yards to the UNC40 (#1 A.Lane).	R16
2-6		(02:19) No Huddle-Shotgun #7 T.Muskett pass incomplete deep right to #26 E.Davies thrown to UNC08 QB hurried by #93 J.Cowan.	
3-6		(02:12) No Huddle-Shotgun #7 T.Muskett pass complete short left to #9 J.Gibson caught at UNC37, for 8 yards to the UNC32 (#1 A.Lane), out of bounds, 1ST DOWN. (02:00) Timeout.	P17
	UNC41	ÙNC3Ó (#28 A.Huzzie).	
3-8 4-8	UNC30 UNC30	(00:50) No Huddle-Shotgun #7 T.Muskett pass incomplete short right to #0 X.Brown thrown to UNC15. (00:45) No Huddle-Shotgun #7 T.Muskett pass incomplete short right to #17 T.Coleman thrown to UNC17 PENALTY UVA Personal Foul declined, TURNOVER ON DOWNS.	





13 plays, 53 yards, 04:18

North Carolina drive starts at 00:42

1-10 UNC30 (00:40) Kneel down by North Carolina at UNC27 for loss of 3 yards.

1 plays, -3 yards, 00:42

		Time		1st Downs			Conve	ersions			
Summary	Score	Poss	R	Р	X	Т	3rd	4td	Rushing	Passing	Penalties
North Carolina	3	08:28	1	2	0	3	2-4	0-1	10-19	3-5-0-39	0-0
Virginia	8	06:32	2	3	0	5	2-5	1-3	5-2	10-16-0-140	1-10



3-8



4th 05:05 UNC - #98 N.Burnette 25 yd FG, 8-39, 05:02

FOURTH QUARTER	UNC	UVA
Score	3	8
FIRST DOWNS	3	5
RUSHES-YARDS (NET)	10-19	5-2
PASSING YDS (NET)	39	140
Passes Cmp-Att-Int	3-5-0	10-16-0
TOTAL OFFENSE PLAYS-YARDS	15-58	21-142
Fumble Returns-Yards	0-0	0-0
Punt Returns-Yards	0-0	0-0
Kickoff Returns-Yards	0-0	1-23
Interception Returns-Yards	0-0	0-0
Punts (Number-Avg)	0-0.0	0-0.0
Fumbles-Lost	0-0	0-0
Penalties-Yards	0-0	1-10
Possession Time	08:28	06:32
Third-Down Conversions	2 of 4	2 of 5
Fourth-Down Conversions	0 of 1	1 of 3
Red-Zone Scores-Chances	1-1	0-0
NORTH CAROLINA	VIRGINIA	

Fourth-Down Convers	ions								0 of 1				1 of 3	3	
Red-Zone Scores-Cha	ances								1-1				0-0		
	NOR ⁻	TH C	AROLIN	Α						VIRG	AINIA				
Rushing	No.	Gain	Loss	Net	TD	Lg	Avg	Rushing	No.	Gain	Loss	Net	TD	Lg	Αv
Davion Gause	6	18	4	14	0	13	2.3	Kobe Pace	1	5	0	5	0	5	5.0
Omarion Hampton	3	8	0	8	0	4	2.7	Tony Muskett	2	13	9	4	0	13	2.0
TEAM	1	0	3	-3	0	0	-3.0	Noah Vaughn	1	0	0	0	0	0	0.0
								Anthony Colandrea	1	0	7	-7	0	0	-7.0
Passing	C-A-I	Y	/ds T	ΓD	Long	j	Sack	Passing	C-A-	-l	Yds	TD	Long	g	Sack
Jacolby Criswell	3-5-0		39	0	25		0	Tony Muskett	8-13-	-0	125	1	68		1
								Anthony Colandrea	2-3-0	0	15	0	8		1
Receiving	TAR	No.	Yards	Y	AC	TD	Long	Receiving	TAR	No.	Yard	s Y	AC '	TD	Long
John Copenhaver	2	2	14	1	1	0	9	TyLyric Coleman	3	2	20	- !	5	0	12
Davion Gause	1	1	25	2	26	0	25	Jaden Gibson	2	2	19	!	5	0	11
Chris Culliver	1	0	0	(0	0	0	Noah Vaughn	3	2	14	1	10	0	8
Kobe Paysour	1	0	0	(0	0	0	JR Wilson	2	1	68	3	39	1	68
Punting	No.	Yds	Avg	Lo	ng	In20	ТВ	Punting	No.	Yds	Avg	Lo	ng	In20	ТВ
Punt Returns	No.		Yards		TD	L	_ong	Punt Returns	No.		Yards		TD	L	ong
Kick Returns	No.		Yards		TD	L	_ong	Kick Returns	No.		Yards		TD	L	ong
								Chris Tyree	1		23		0		23
Tackles	UA-A	4	Total		Sacks		TFL	Tackles	UA-	Α	Total		Sacks		TFL
Amare Campbell	1-2		3		0.0		0.0	Ethan Minter	3-1		4		0.0		0.5
Antavious Lane	2-0		2		0.0		0.0	Landon Danley	0-4	ļ	4		0.0		1.0
Beau Atkinson	2-0		2		1.0		1.0	Anthony Britton	0-3	3	3		0.0		0.5
Will Hardy	1-1		2		0.0		0.0	Michael Diatta	0-2	2	2		0.0		0.0
Qtr Time Scoring	Play														V-H
4th 10:07 UVA - #6	J.Wilson (68 yd _I	pass from	#7 T.I	Muske	tt (#83	3 D.Twitty	pass from #7 T.Muskett), 3-	76, 00:35						0-8



SCORE BY QUARTERS

Team	1st	2nd	3rd	4th	Total
Virginia	0	7	14	3	24
Pitt	0	13	0	6	19

SCORING SUMMARY

Qtr	Time	Scoring Play	V-H
2nd	14:17	UVA - #0 X.Brown 1 yd rush (#41 W.Bettridge kick), 6-78, 02:31	7-0
2nd	04:48	Pitt - #4 D.Carter 1 yd rush (#90 B.Sauls kick), 12-80, 04:41	7-7
2nd	01:59	Pitt - #90 B.Sauls 44 yd FG, 42, 01:31	7-10
2nd	80:00	Pitt - #90 B.Sauls 48 yd FG, 7-24, 01:11	7-13
3rd	05:39	UVA - #0 X.Brown 24 yd pass from #10 A.Colandrea (#41 W.Bettridge kick), 5-73, 01:59	14-13
3rd	03:34	UVA - #5 K.Pace 3 yd rush (#41 W.Bettridge kick), 4-20, 01:48	21-13
4th	10:32	Pitt - #86 G.Bartholomew 4 yd pass from #19 N.Yarnell (#5 R.Williams Jr. pass from #19 N.Yarnell failed), 12-86, 04:21	21-19
4th	02:06	UVA - #41 W.Bettridge 32 yd FG, 16-60, 08:26	24-19

TIME DETAILS

Kickoff time: 08:06 PM End of Game: 11:26 PM Total elapsed: 03:19

OFFICIALS

Referee: Nate Black Umpire: Tom Laverty Linesman: Anthony Maynor Line judge: Jim Slayton Back judge: Pat Ryan Field judge: Jake Dishaw Side judge: Jamal Shears Center judge: Larry Hayes Replay Official: Rimas Kozica

WEATHER

Weather: Cloudy 52 F Wind: East 6 mph



FULL GAME

VIRGINIA

RUSHING		ı	No.	G	ain	Loss	1	Vet	TD)	Lg	Avg
Xavier Brown			15	7	70	2		68	1		28	4.5
Kobe Pace			12	Ę	52	0		52	1		11	4.3
Anthony Colandrea			14	Ę	56	16		40	0		29	2.9
Chris Tyree			1	1	13	0		13	0		13	13.0
TEAM			3		0	3		-3	0		0	-1.0
	Total	s:	45	1	91	21	1	70	2		29	3.8
PASSING			С	-Α	-I	Yds		TD	L	on	g	Sack
Anthony Colandrea			16	-24	1-2	143		1		25		6
Suderian Harrison			1	-1-	0	27		0		27		0
	Tota	als:	17	-25	5-2	170		1	:	27		6
RECEIVING			TA	R	No.	Yar	ds	Y	/C	Т	D	Long
Chris Tyree			5		4	4:	2	1	9	(0	25
Kobe Pace			4		4	2	2	3	5	(0	12
Andre Greene Jr.			4		3	30)	6	6	(0	24
Xavier Brown			2		2	28	3	2	0.	-	1	24
Malachi Fields			4		2	1	1	2	2	(0	6
Anthony Colandrea			1		1	2	7	4	4	(0	27
Tyler Neville			2		1	10)	1	0	(0	10
JR Wilson			1		0	C)	()	(0	0
Sackett Wood Jr.			1		0	C)	()	(0	0
	Tota	als:	24	ŀ	17	17	0	9	6	-	1	27
PUNTING			No		Yds	Av	g	Lo	ng	lı	n20	ТВ
Daniel Sparks			6		258	43.	0	6	6		2	1
	Tota	als:	6		258	43.	0	6	6		2	1
RETURNS		Pur	nt			Kick	off			In	terc	ept
	No	Yds	s L	g	No	Yds	3	Lg	No	0	Yds	Lg
Ethan Davies	6	25	1	6	0	0		0	0		0	0
Chris Tyree	0	0	()	2	35		22	0		0	0
Jonas Sanker	0	0	()	0	0		0 1		1 45		45
Corey Thomas, Jr.	0	0	()	0	0		0	1		0	0
Totals:	6	25	1	6	2	35		22	2		45	45

FIELD GOALS	Qtr	Time	Dist	Result
Will Bettridge	4th	02:06	32	GOOD

KICKOFFS	No.	Yard	s .	Avg	ТВ	ОВ
Daniel Sparks		319		63.8	2	0
ALL-PURPOSE	Rush	Rcv	KR	PR	IR	Total
Xavier Brown	68	28	0	0	0	96
Chris Tyree	13	42	35	0	0	90
Kobe Pace	52	22	0	0	0	74
Anthony Colandrea	40	27	0	0	0	67
ELIMBLEO						

FUMBLES Virginia - None Pitt - None

PITT

RUSHING	No.	Gain	Loss	Net	TD	Lg	Avg
Desmond Reid	16	84	4	80	0	34	5.0
Nate Yarnell	6	25	2	23	0	11	3.8
Eli Holstein	7	28	10	18	0	9	2.6
Daniel Carter	3	8	2	6	1	7	2.0
Totals:	32	145	18	127	1	34	4.0

PASSING		C-A	I	Yds	TD	L	ong	Sack
Eli Holstein		10-2	3-0	121	0		32	2
Nate Yarnell		4-12	2-2	44	1		20	1
T	otals:	14-3	5-2	165	1		32	3
RECEIVING		TAR	No.	Yard	s Y	AC	TD	Long
Kenny Johnson		5	3	33		6	0	17
Gavin Bartholomew		5	3	29		7	1	20
Desmond Reid		4	2	43	4	45	0	32
Raphael Williams Jr.		6	2	28		3	0	23
Konata Mumpfield		7	2	19		5	0	12
Daejon Reynolds		3	1	9		12	0	9
Daniel Carter		1	1	4		0	0	4
Censere Lee		3	0	0		0	0	0
Т	otals:	34	14	165		78	1	32

PUNTING			No.	Yds	Avg	Lo	ng	In20	ТВ	
Caleb Junko			6	276	46.0	5	4	0	0	
	Totals:		6	276	46.0	5	4	0	0	
RETURNS		Pun	t	ı	Kicko	ff	I	Intercept		
	No	Yds	. Lg	No	Yds	Lg	No	Yd	s Lg	
Desmond Reid	2	28	14	0	0	0	0	0	0	
Tyreek Robinson	0	0	0	2	31	21	0	0	0	
Derrick Davis Jr.	0	0	0	1	9	9	0	0	0	
Tamon Lynum	0	0	0	0	0	0	1	0	0	
Kyle Louis		0	0	0	0	0	1	9	9	
Totals:	2	2 28 14 3 40		21	2	9	9			
FIELD GOALS			Qtr	Tin	ne	Dist		Res	ult	
Ben Sauls			2nd	01:	59	44		GO	OD	
Ben Sauls			2nd	00:	80	48		GO	DC	
Ben Sauls			3rd	07:	38	45	Е	SLOC	KED	
KICKOFFS		,	No.	Ya	rds	Ανς	j	ТВ	ОВ	
Ben Sauls			5	3	15	63.0)	2	0	
ALL-PURPOSE		,	Rush	Rc	v K	R P	R	IR	Total	
Desmond Reid			80	43	3 C	2	8	0	151	
Kenny Johnson			0	33	3 0) ()	0	33	
Tyreek Robinson			0	0	3	1 ()	0	31	
Gavin Bartholomew			0	29) () ()	0	29	



FIRST DOWNS 19 Rushing 10 Passing 9 Penalty 0 NET YARDS RUSHING 170 Rushing Attempts 45 Average Per Rush 3.8 Rushing Touchdowns 2 Yards Gained Rushing 191 Yards Lost Rushing 21 NET YARDS PASSING 170 Completions-Attempts-Int 17-25-2 Average Per Attempt 6.8 Average Per Completion 10.0 Passing Touchdowns 1 TOTAL OFFENSE YARDS 340 Total offense plays 70 Average Gain Per Play 4.9 Fumbles: Number-Lost 0-0 Penalties: Number-Yards 6-80 PUNTS-YARDS 6-258 Average Yards Per Punt 43.0 Net Yards Per Punt 35 Inside 20 2 50+ Yards 2 Touchbacks 1	17 7 7
Passing 9 Penalty 0 NET YARDS RUSHING 170 Rushing Attempts 45 Average Per Rush 3.8 Rushing Touchdowns 2 Yards Gained Rushing 191 Yards Lost Rushing 21 NET YARDS PASSING 170 Completions-Attempts-Int 17-25-2 Average Per Attempt 6.8 Average Per Completion 10.0 Passing Touchdowns 1 TOTAL OFFENSE YARDS 340 Total offense plays 70 Average Gain Per Play 4.9 Fumbles: Number-Lost 0-0 Penalties: Number-Yards 6-80 PUNTS-YARDS 6-258 Average Yards Per Punt 43.0 Net Yards Per Punt 35 Inside 20 2 50+ Yards 2	
Penalty 0 NET YARDS RUSHING 170 Rushing Attempts 45 Average Per Rush 3.8 Rushing Touchdowns 2 Yards Gained Rushing 191 Yards Lost Rushing 191 Yards PASSING 170 Completions-Attempts-Int 17-25-2 Average Per Attempt 6.8 Average Per Completion 10.0 Passing Touchdowns 1 TOTAL OFFENSE YARDS 340 Total offense plays 70 Average Gain Per Play 4.9 Fumbles: Number-Lost 0-0 Penalties: Number-Yards 6-80 PUNTS-YARDS 6-258 Average Yards Per Punt 43.0 Net Yards Per Punt 35 Inside 20 2 50+ Yards 2	7
NET YARDS RUSHING 170 Rushing Attempts 45 Average Per Rush 3.8 Rushing Touchdowns 2 Yards Gained Rushing 191 Yards Lost Rushing 21 NET YARDS PASSING 170 Completions-Attempts-Int 17-25-2 Average Per Attempt 6.8 Average Per Completion 10.0 Passing Touchdowns 1 TOTAL OFFENSE YARDS 340 Total offense plays 70 Average Gain Per Play 4.9 Fumbles: Number-Lost 0-0 Penalties: Number-Yards 6-80 PUNTS-YARDS 6-258 Average Yards Per Punt 43.0 Net Yards Per Punt 35 Inside 20 2 50+ Yards 2	
Rushing Attempts 45 Average Per Rush 3.8 Rushing Touchdowns 2 Yards Gained Rushing 191 Yards Lost Rushing 21 NET YARDS PASSING 170 Completions-Attempts-Int 17-25-2 Average Per Attempt 6.8 Average Per Completion 10.0 Passing Touchdowns 1 TOTAL OFFENSE YARDS 340 Total offense plays 70 Average Gain Per Play 4.9 Fumbles: Number-Lost 0-0 Penalties: Number-Yards 6-80 PUNTS-YARDS 6-258 Average Yards Per Punt 43.0 Net Yards Per Punt 35 Inside 20 2 50+ Yards 2	3
Average Per Rush 3.8 Rushing Touchdowns 2 Yards Gained Rushing 191 Yards Lost Rushing 21 NET YARDS PASSING 170 Completions-Attempts-Int 17-25-2 Average Per Attempt 6.8 Average Per Completion 10.0 Passing Touchdowns 1 TOTAL OFFENSE YARDS 340 Total offense plays 70 Average Gain Per Play 4.9 Fumbles: Number-Lost 0-0 Penalties: Number-Yards 6-80 PUNTS-YARDS 6-258 Average Yards Per Punt 43.0 Net Yards Per Punt 35 Inside 20 2 50+ Yards 2	127
Rushing Touchdowns 2 Yards Gained Rushing 191 Yards Lost Rushing 21 NET YARDS PASSING 170 Completions-Attempts-Int 17-25-2 Average Per Attempt 6.8 Average Per Completion 10.0 Passing Touchdowns 1 TOTAL OFFENSE YARDS 340 Total offense plays 70 Average Gain Per Play 4.9 Fumbles: Number-Lost 0-0 Penalties: Number-Yards 6-80 PUNTS-YARDS 6-258 Average Yards Per Punt 43.0 Net Yards Per Punt 35 Inside 20 2 50+ Yards 2	32
Yards Gained Rushing 191 Yards Lost Rushing 21 NET YARDS PASSING 170 Completions-Attempts-Int 17-25-2 Average Per Attempt 6.8 Average Per Completion 10.0 Passing Touchdowns 1 TOTAL OFFENSE YARDS 340 Total offense plays 70 Average Gain Per Play 4.9 Fumbles: Number-Lost 0-0 Penalties: Number-Yards 6-80 PUNTS-YARDS 6-258 Average Yards Per Punt 43.0 Net Yards Per Punt 35 Inside 20 2 50+ Yards 2	4.0
Yards Lost Rushing 21 NET YARDS PASSING 170 Completions-Attempts-Int 17-25-2 Average Per Attempt 6.8 Average Per Completion 10.0 Passing Touchdowns 1 TOTAL OFFENSE YARDS 340 Total offense plays 70 Average Gain Per Play 4.9 Fumbles: Number-Lost 0-0 Penalties: Number-Yards 6-80 PUNTS-YARDS 6-258 Average Yards Per Punt 43.0 Net Yards Per Punt 35 Inside 20 2 50+ Yards 2	1
NET YARDS PASSING 170 Completions-Attempts-Int 17-25-2 Average Per Attempt 6.8 Average Per Completion 10.0 Passing Touchdowns 1 TOTAL OFFENSE YARDS 340 Total offense plays 70 Average Gain Per Play 4.9 Fumbles: Number-Lost 0-0 Penalties: Number-Yards 6-80 PUNTS-YARDS 6-258 Average Yards Per Punt 43.0 Net Yards Per Punt 35 Inside 20 2 50+ Yards 2	145
Completions-Attempts-Int 17-25-2 Average Per Attempt 6.8 Average Per Completion 10.0 Passing Touchdowns 1 TOTAL OFFENSE YARDS 340 Total offense plays 70 Average Gain Per Play 4.9 Fumbles: Number-Lost 0-0 Penalties: Number-Yards 6-80 PUNTS-YARDS 6-258 Average Yards Per Punt 43.0 Net Yards Per Punt 35 Inside 20 2 50+ Yards 2	18
Average Per Attempt 6.8 Average Per Completion 10.0 Passing Touchdowns 1 TOTAL OFFENSE YARDS 340 Total offense plays 70 Average Gain Per Play 4.9 Fumbles: Number-Lost 0-0 Penalties: Number-Yards 6-80 PUNTS-YARDS 6-258 Average Yards Per Punt 43.0 Net Yards Per Punt 35 Inside 20 2 50+ Yards 2	165
Average Per Attempt 6.8 Average Per Completion 10.0 Passing Touchdowns 1 TOTAL OFFENSE YARDS 340 Total offense plays 70 Average Gain Per Play 4.9 Fumbles: Number-Lost 0-0 Penalties: Number-Yards 6-80 PUNTS-YARDS 6-258 Average Yards Per Punt 43.0 Net Yards Per Punt 35 Inside 20 2 50+ Yards 2	14-35-2
Average Per Completion 10.0 Passing Touchdowns 1 TOTAL OFFENSE YARDS 340 Total offense plays 70 Average Gain Per Play 4.9 Fumbles: Number-Lost 0-0 Penalties: Number-Yards 6-80 PUNTS-YARDS 6-258 Average Yards Per Punt 43.0 Net Yards Per Punt 35 Inside 20 2 50+ Yards 2	4.7
Passing Touchdowns 1 TOTAL OFFENSE YARDS 340 Total offense plays 70 Average Gain Per Play 4.9 Fumbles: Number-Lost 0-0 Penalties: Number-Yards 6-80 PUNTS-YARDS 6-258 Average Yards Per Punt 43.0 Net Yards Per Punt 35 Inside 20 2 50+ Yards 2	11.8
TOTAL OFFENSE YARDS 340 Total offense plays 70 Average Gain Per Play 4.9 Fumbles: Number-Lost 0-0 Penalties: Number-Yards 6-80 PUNTS-YARDS 6-258 Average Yards Per Punt 43.0 Net Yards Per Punt 35 Inside 20 2 50+ Yards 2	1
Average Gain Per Play 4.9 Fumbles: Number-Lost 0-0 Penalties: Number-Yards 6-80 PUNTS-YARDS 6-258 Average Yards Per Punt 43.0 Net Yards Per Punt 35 Inside 20 2 50+ Yards 2	292
Average Gain Per Play 4.9 Fumbles: Number-Lost 0-0 Penalties: Number-Yards 6-80 PUNTS-YARDS 6-258 Average Yards Per Punt 43.0 Net Yards Per Punt 35 Inside 20 2 50+ Yards 2	67
Fumbles: Number-Lost 0-0 Penalties: Number-Yards 6-80 PUNTS-YARDS 6-258 Average Yards Per Punt 43.0 Net Yards Per Punt 35 Inside 20 2 50+ Yards 2	4.4
Penalties: Number-Yards 6-80 PUNTS-YARDS 6-258 Average Yards Per Punt 43.0 Net Yards Per Punt 35 Inside 20 2 50+ Yards 2	0-0
PUNTS-YARDS 6-258 Average Yards Per Punt 43.0 Net Yards Per Punt 35 Inside 20 2 50+ Yards 2	11-75
Average Yards Per Punt 43.0 Net Yards Per Punt 35 Inside 20 2 50+ Yards 2	6-276
Net Yards Per Punt 35 Inside 20 2 50+ Yards 2	46.0
Inside 20 2 50+ Yards 2	41.8
50+ Yards 2	0
	1
	0
Fair catch 1	0
KICKOFF-YARDS 5-319	5-315
Average Yards Per Kickoff 63.8	63.0
Net Yards Per Kickoff 45.8	41.2
Touchbacks 2	2
Fair Catch Yards 0	24
Punt returns: Number-Yards-TD 6-25-0	2-28-0
0	14.0
Kickoff returns: Number-Yds-TD 2-35-0	3-40-0
Average Per Return 17.5	13.3
Interceptions: Number-Yds-TD 2-45-0	2-9-0
Fumble Returns: Number-Yds-TD 0-0-0	0-0-0
Miscellaneous Yards 0	0
Possession Time 35:17	24:43
1st Quarter 09:37	05:23
2nd Quarter 06:12	08:48
3rd Quarter 09:15	05:45
4th Quarter 10:13	04:47
Third-Down Conversions 4-14	4-13
Fourth-Down Conversions 1-1	0-0
Red-Zone Scores-Chances 3-3	
Touchdowns 2	2-2
Field goals 1	2-2 2
Sacks By: Number-Yards 3-11	2-2 2 0
PAT Kicks 3-3	2-2 2
2Pts Conversions 0-0	2-2 2 0
Field Goals 1-1	2-2 2 0 6-16
Points off Turnover 7	2-2 2 0 6-16 1-1



FULL GAME **VIRGINIA**

#	Name	5	Solo	Ast	Total	Sacks-Yds	TFL-Yds	FF	FR-Yds	Int-Yds	BrUp	Blks	QBH
25	Terrell Jones		4	2	6	0.0-0	1.5-2	0	0-0	0-0	0	0	1
5	Kam Robinson		4	2	6	1.0-6	1.0-6	0	0-0	0-0	1	0	0
20	Jonas Sanker		4	1	5	0.0-0	2.0-3	0	0-0	1-45	0	1	0
29	Kempton Shine		4	1	5	0.0-0	0.0-0	0	0-0	0-0	1	0	0
9	Jermarian Jackson		3	1	4	0.5-2	0.5-2	0	0-0	0-0	0	0	0
11	Dorian Jones		3	1	4	0.0-0	1.0-2	0	0-0	0-0	0	0	1
18	Michael Diatta		2	1	3	0.0-0	0.0-0	0	0-0	0-0	0	0	0
55	Anthony Britton		2	1	3	1.5-3	1.5-3	0	0-0	0-0	0	0	2
82	Kameron Butler		1	1	2	0.0-0	0.0-0	0	0-0	0-0	1	0	2
4	Kendren Smith		1	1	2	0.0-0	0.0-0	0	0-0	0-0	0	0	0
15	Chico Bennett Jr.		1	1	2	0.0-0	0.5-0	0	0-0	0-0	0	0	1
3	Donte Hawthorne		1	0	1	0.0-0	0.0-0	0	0-0	0-0	0	0	0
8	Malachi Fields		1	0	1	0.0-0	0.0-0	0	0-0	0-0	0	0	0
32	Landon Danley		1	0	1	0.0-0	0.0-0	0	0-0	0-0	0	0	0
10	Ben Smiley III		1	0	1	0.0-0	0.0-0	0	0-0	0-0	0	0	0
8	Trey McDonald		1	0	1	0.0-0	0.0-0	0	0-0	0-0	0	0	0
30	Ethan Minter		1	0	1	0.0-0	0.0-0	0	0-0	0-0	0	0	0
2	Caleb Hardy		1	0	1	0.0-0	0.0-0	0	0-0	0-0	0	0	0
40	Rob Keys		0	1	1	0.0-0	0.0-0	0	0-0	0-0	0	0	0
82	Eli Wood		0	1	1	0.0-0	0.0-0	0	0-0	0-0	0	0	0
90	Jahmeer Carter		0	1	1	0.0-0	0.0-0	0	0-0	0-0	0	0	0
3	Corey Thomas, Jr.		0	0	0	0.0-0	0.0-0	0	0-0	1-0	0	0	0
	To	otals	36	16	52	3.0-11	8.0-18	0	0-0	2-45	3	1	7

PITT

# Name	S	Solo	Ast	Total	Sacks-Yds	TFL-Yds	FF	FR-Yds	Int-Yds	BrUp	Blks	QBH
3 Donovan McMillon		6	4	10	0.0-0	0.0-0	0	0-0	0-0	1	0	0
0 Braylan Lovelace		4	5	9	1.0-1	2.0-5	0	0-0	0-0	0	0	0
9 Kyle Louis		5	3	8	1.0-3	1.0-3	0	0-0	1-9	0	0	1
8 Tamon Lynum		7	0	7	1.0-1	1.0-1	0	0-0	1-0	0	0	0
55 Sean FitzSimmons		1	5	6	0.0-0	0.0-0	0	0-0	0-0	0	0	0
21 Che Nwabuko		4	0	4	0.0-0	0.0-0	0	0-0	0-0	0	0	0
7 Javon McIntyre		2	2	4	0.0-0	0.0-0	0	0-0	0-0	0	0	0
10 Ryland Gandy		2	2	4	0.0-0	0.0-0	0	0-0	0-0	0	0	0
30 Brandon George		2	2	4	0.0-0	0.0-0	0	0-0	0-0	0	0	1
31 Rasheem Biles		3	0	3	1.0-5	2.0-7	0	0-0	0-0	0	0	0
2 Nate Matlack		3	0	3	0.0-0	0.0-0	0	0-0	0-0	0	0	0
11 Nick James		3	0	3	0.0-0	0.0-0	0	0-0	0-0	0	0	0
12 Cruce Brookins		2	0	2	0.0-0	0.0-0	0	0-0	0-0	1	0	0
44 Jimmy Scott		2	0	2	1.0-1	1.0-1	0	0-0	0-0	0	0	0
14 Chief Borders		1	1	2	0.0-0	0.0-0	0	0-0	0-0	0	0	0
90 Sincere Edwards		1	0	1	0.0-0	0.0-0	0	0-0	0-0	0	0	0
97 Isaiah Neal		1	0	1	1.0-5	1.0-5	0	0-0	0-0	0	0	0
11 Censere Lee		1	0	1	0.0-0	0.0-0	0	0-0	0-0	0	0	0
91 Caleb Junko		1	0	1	0.0-0	0.0-0	0	0-0	0-0	0	0	0
5 Phillip O'Brien Jr.		1	0	1	0.0-0	0.0-0	0	0-0	0-0	0	0	0
5 Raphael Williams Jr.		1	0	1	0.0-0	0.0-0	0	0-0	0-0	0	0	0
38 Keye Thompson		0	1	1	0.0-0	0.0-0	0	0-0	0-0	0	0	0
95 Francis Brewu		0	1	1	0.0-0	0.0-0	0	0-0	0-0	0	0	0
	Totals	53	26	79	6.0-16	8.0-22	0	0-0	2-9	2	0	2



VIRGINIA

Pos	##	OFFENSE
QB	10	Colandrea, Anthony
TE	16	Neville, Tyler
WR	2	Greene Jr., Andre
WR	4	Tyree, Chris
RB	5	Pace, Kobe
OL	51	Furnish, Ty
OL	52	Boley, McKale
OL	54	Steen, Blake
OL	55	Stevens, Brian
OL	77	Josey, Noah
WR	8	Fields, Malachi
Pos	##	DEFENSE
Pos S	## 20	DEFENSE Sanker, Jonas
S	20	Sanker, Jonas
S DT	20 25	Sanker, Jonas Jones, Terrell
S DT CB	20 25 29	Sanker, Jonas Jones, Terrell Shine, Kempton
S DT CB S	20 25 29 3	Sanker, Jonas Jones, Terrell Shine, Kempton Thomas, Jr., Corey
S DT CB S DB	20 25 29 3 4	Sanker, Jonas Jones, Terrell Shine, Kempton Thomas, Jr., Corey Smith, Kendren
S DT CB S DB LB	20 25 29 3 4 5	Sanker, Jonas Jones, Terrell Shine, Kempton Thomas, Jr., Corey Smith, Kendren Robinson, Kam
S DT CB S DB LB DT	20 25 29 3 4 5	Sanker, Jonas Jones, Terrell Shine, Kempton Thomas, Jr., Corey Smith, Kendren Robinson, Kam Britton, Anthony

Carter, Jahmeer

PITT

Pos	##	OFFENSE
RB	0	Reid, Desmond
QB	10	Holstein, Eli
WR	2	Johnson, Kenny
WR	5	Williams Jr., Raphael
OL	55	Williams, BJ
OL	56	Cooper, Lyndon
OL	70	Baer, Ryan
OL	72	Montgomery, Isaiah
OL	74	Enos Jr., Terrence
TE	86	Bartholomew, Gavin
WR	9	Mumpfield, Konata
Pos	##	DEFENSE
Pos	##	
DB	10	Gandy, Ryland
DB		Gandy, Ryland James, Nick
DB	10	* *
DB DL	10 11	James, Nick
DB DL DE	10 11 2	James, Nick Matlack, Nate
DB DL DE DB	10 11 2 3	James, Nick Matlack, Nate McMillon, Donovan
DB DL DE DB LB	10 11 2 3 30	James, Nick Matlack, Nate McMillon, Donovan George, Brandon
DB DL DE DB LB	10 11 2 3 30 31	James, Nick Matlack, Nate McMillon, Donovan George, Brandon Biles, Rasheem
DB DL DE DB LB LB DL	10 11 2 3 30 31 44	James, Nick Matlack, Nate McMillon, Donovan George, Brandon Biles, Rasheem Scott, Jimmy

Lynum, Tamon

Louis, Kyle

Virginia

90

DT

0-Clary, Antonio, 0-Brown, Xavier, 1-Harrison, Suderian, 10-Smiley III, Ben, 11-Jones, Dorian, 13-Brown, Myles, 15-Bennett Jr., Chico, 18-Diatta, Michael, 19-Brosterhous, Grady, 2-Hardy, Caleb, 25-Lane Jr., Davis, 26-Davies, Ethan, 3-Hawthorne, Donte, 30-Minter, Ethan, 31-Gaffney, Micah, 32-Danley, Landon, 38-Sparks, Daniel, 40-Keys, Rob, 41-Bettridge, Will, 44-Wood Jr., Sackett, 6-Wilson, JR, 60-Patterson, Charlie, 68-Witmer, Jack, 71-Nnanna, Ugonna, 81-Bunch, Payton, 82-Wood, Eli, 83-Twitty, Dakota, 85-Hayes, Jewett, 85-Courtney, Kameron, 9-Gibson, Jaden, 96-Carter, Bryce

8

9

DB

LB

Pitt

0-Lovelace, Braylan, 11-Lee, Censere, 12-Brookins, Cruce, 14-Borders, Chief, 16-Anderson, Jesse, 17-Ojiegbe, David, 18-Crumpley, Tamarion, 19-Yarnell, Nate, 20-Bass, Jordan, 21-Nwabuko, Che, 24-Robinson, Tyreek, 3-Reynolds, Daejon, 32-Marcelin, Jeremiah, 34-Davis Jr., Derrick, 35-McCarty, Josh, 38-Thompson, Keye, 4-Johnson, Nahki, 4-Carter, Daniel, 45-Bennett, Dylan, 47-Upadhyayula, Nilay, 48-Crawford, Nico, 5-O'Brien Jr., Phillip, 50-Collier, Jason, 58-Moore, Terrence, 59-Lapi, Nick, 71-Carretta, Ryan, 82-Thomas, Malachi, 84-McConnachie, Jake, 87-Overman, Jake, 90-Sauls, Ben, 90-Edwards, Sincere, 91-Junko, Caleb, 92-Guess, Cam, 95-Brewu, Francis, 97-Neal, Isaiah



VIRGINIA

			Drive	Started		Drive I	Ended	Consu	med
Team	Qtr	Spot	Time	Obtained	Spot	Time	How lost	PI - Yds	TOP
UVA	1st	Pitt33	12:54	Punt	Pitt21	11:11	Interception	4 - 12	01:43
UVA		UVA11	09:13	Punt	UVA49	03:07	Punt	10 - 38	06:06
UVA		UVA22	01:48	Punt	Pitt00	14:17	*TOUCHDOWN	6 - 78	02:31
UVA	2nd	UVA40	12:52	Punt	Pitt47	09:29	Punt	5 - 13	03:23
UVA		UVA25	04:48	Kickoff	UVA29	03:30	Interception	3 - 4	01:18
UVA		UVA27	01:52	Kickoff	UVA33	01:19	Punt	3 - 6	00:33
UVA		UVA25	80:00	Kickoff	UVA24	00:00	End of half	11	00:08
UVA	3rd	UVA17	14:54	Kickoff	UVA19	12:45	Punt	3 - 2	02:09
UVA		UVA23	12:00	Punt	UVA28	10:32	Punt	3 - 5	01:28
UVA		UVA27	07:38	FieldGoalMissed	Pitt00	05:39	*TOUCHDOWN	5 - 73	01:59
UVA		Pitt20	05:22	Interception	Pitt00	03:34	*TOUCHDOWN	4 - 20	01:48
UVA		UVA45	01:45	Punt	UVA48	14:53	Punt	3 - 3	01:52
UVA	4th	UVA25	10:32	Kickoff	Pitt15	02:06	*FIELD GOAL	16 - 60	08:26
UVA		UVA14	01:40	Interception				5 - 12	00:00

Virginia	Q1	Q2	Q3	Q4	H1	H2	Total
Time of possession	09:37	06:12	09:15	10:13	15:49	19:28	35:17
3rd down conversions	1-2	0-3	1-4	2-5	1-5	3-9	4-14
Average field position	UVA33	UVA29	UVA38	UVA20	UVA31	UVA33	UVA32
4th down conversions	0-0	0-0	0-0	1-1	0-0	1-1	1-1

PITT

		Drive Started				Drive E	Ended	Consumed		
Team	Qtr	Spot	Time	Obtained	Spot	Time	How lost	PI - Yds	TOP	
Pitt	1st	Pitt21	14:56	Kickoff	Pitt09	12:54	Punt	312	02:02	
Pitt		Pitt07	11:11	Interception	Pitt30	09:13	Punt	5 - 23	01:58	
Pitt		Pitt35	03:07	Punt	Pitt39	01:48	Punt	3 - 4	01:19	
Pitt	2nd	Pitt10	14:10	Kickoff	Pitt13	12:52	Punt	3 - 3	01:18	
Pitt		Pitt20	09:29	Punt	UVA00	04:48	*TOUCHDOWN	12 - 80	04:41	
Pitt		UVA24	03:30	Interception	UVA26	01:59	*FIELD GOAL	42	01:31	
Pitt		Pitt46	01:19	Punt	UVA30	00:08	*FIELD GOAL	7 - 24	01:11	
Pitt	3rd	Pitt15	12:45	Punt	Pitt16	12:00	Punt	3 - 1	00:45	
Pitt		Pitt30	10:32	Punt	UVA27	07:38	Missed FG	8 - 43	02:54	
Pitt		Pitt25	05:39	Kickoff	Pitt20	05:22	Interception	15	00:17	
Pitt		Pitt15	03:27	Kickoff	Pitt24	01:45	Punt	5 - 9	01:42	
Pitt	4th	Pitt14	14:53	Punt	UVA00	10:32	*TOUCHDOWN	12 - 86	04:21	
Pitt		Pitt25	02:04	Kickoff	UVA47	01:40	Interception	4 - 28	00:24	

Pitt	Q1	Q2	Q3	Q4	H1	H2	Total
Time of possession	05:23	08:48	05:45	04:47	14:11	10:32	24:43
3rd down conversions	0-3	2-5	0-3	2-2	2-8	2-5	4-13
Average field position	Pitt21	Pitt38	Pitt21	Pitt20	Pitt31	Pitt21	Pitt26
4th down conversions	0-0	0-0	0-0	0-0	0-0	0-0	0-0



			Drive	Started		Drive I	Ended	Consu	med
Team	Qtr	Spot	Time	Obtained	Spot	Time	How lost	PI - Yds	TOP
Pitt	1st	Pitt21	14:56	Kickoff	Pitt09	12:54	Punt	312	02:02
UVA		Pitt33	12:54	Punt	Pitt21	11:11	Interception	4 - 12	01:43
Pitt		Pitt07	11:11	Interception	Pitt30	09:13	Punt	5 - 23	01:58
UVA		UVA11	09:13	Punt	UVA49	03:07	Punt	10 - 38	06:06
Pitt		Pitt35	03:07	Punt	Pitt39	01:48	Punt	3 - 4	01:19
UVA		UVA22	01:48	Punt	Pitt00	14:17	*TOUCHDOWN	6 - 78	02:31
Pitt	2nd	Pitt10	14:10	Kickoff	Pitt13	12:52	Punt	3 - 3	01:18
UVA		UVA40	12:52	Punt	Pitt47	09:29	Punt	5 - 13	03:23
Pitt		Pitt20	09:29	Punt	UVA00	04:48	*TOUCHDOWN	12 - 80	04:41
UVA		UVA25	04:48	Kickoff	UVA29	03:30	Interception	3 - 4	01:18
Pitt		UVA24	03:30	Interception	UVA26	01:59	*FIELD GOAL	42	01:31
UVA		UVA27	01:52	Kickoff	UVA33	01:19	Punt	3 - 6	00:33
Pitt		Pitt46	01:19	Punt	UVA30	80:00	*FIELD GOAL	7 - 24	01:11
UVA		UVA25	80:00	Kickoff	UVA24	00:00	End of half	11	80:00
UVA	3rd	UVA17	14:54	Kickoff	UVA19	12:45	Punt	3 - 2	02:09
Pitt		Pitt15	12:45	Punt	Pitt16	12:00	Punt	3 - 1	00:45
UVA		UVA23	12:00	Punt	UVA28	10:32	Punt	3 - 5	01:28
Pitt		Pitt30	10:32	Punt	UVA27	07:38	Missed FG	8 - 43	02:54
UVA		UVA27	07:38	FieldGoalMissed	Pitt00	05:39	*TOUCHDOWN	5 - 73	01:59
Pitt		Pitt25	05:39	Kickoff	Pitt20	05:22	Interception	15	00:17
UVA		Pitt20	05:22	Interception	Pitt00	03:34	*TOUCHDOWN	4 - 20	01:48
Pitt		Pitt15	03:27	Kickoff	Pitt24	01:45	Punt	5 - 9	01:42
UVA		UVA45	01:45	Punt	UVA48	14:53	Punt	3 - 3	01:52
Pitt	4th	Pitt14	14:53	Punt	UVA00	10:32	*TOUCHDOWN	12 - 86	04:21
UVA		UVA25	10:32	Kickoff	Pitt15	02:06	*FIELD GOAL	16 - 60	08:26
Pitt		Pitt25	02:04	Kickoff	UVA47	01:40	Interception	4 - 28	00:24
UVA		UVA14	01:40	Interception				5 - 12	00:00



P4

R6

1st Quarter

Pitt wins toss and will receive; UVA will defend North end-zone.

(15:00) #38 D.Sparks kickoff 65 yards to the Pitt00 #24 T.Robinson return 21 yards to the Pitt21 (#3 D.Hawthorne).

Pitt drive starts at 14:56

- 1-10 Pitt21 PENALTY Pitt False Start (#5 R.Williams Jr.) 5 yards from Pitt21 to Pitt16. NO PLAY.
- 1-15 Pitt16 (14:52) No Huddle-Shotgun #10 E.Holstein rush middle for 4 yards gain to the Pitt20, End Of Play.
- 2-11 Pitt20 (14:18) No Huddle-Shotgun #10 E.Holstein pass incomplete deep right to #5 R.Williams Jr. thrown to Pitt44 PENALTY Pitt Holding (#72 I.Montgomery) 10 yards from Pitt20 to Pitt10. NO PLAY.
- 2-21 Pitt10 (14:13) No Huddle-Shotgun #0 D.Reid rush right for 1 yard loss to the Pitt09 (#25 T.Jones).
- 3-22 Pitt09 (13:34) No Huddle-Shotgun #10 E.Holstein pass complete short left to #5 R.Williams Jr. caught at Pitt11, for 5 yards to the Pitt14 (#25 T.Jones).
- 4-17 Pitt14 PENALTY Pitt False Start 5 yards from Pitt14 to Pitt09. NO PLAY.
- 4-22 Pitt09 (13:02) #91 C.Junko punt 40 yards to the Pitt49 #26 E.Davies return 16 yards to the Pitt33 (#21 C.Nwabuko).

3 plays, -12 yards, 02:02

Virginia drive starts at 12:54

- 1-10 Pitt33 (12:50) No Huddle-Shotgun #10 A.Colandrea pass complete short left to #5 K.Pace caught at Pitt38, for 7 yards to the Pitt26 (#7 J.McIntyre), out of bounds.
- 2-3 Pitt26 (12:26) No Huddle-Shotgun #10 A.Colandrea pass complete short middle to #4 C.Tyree caught at Pitt29, for 5 yards to the P1 Pitt21 (#3 D.McMillon; #10 R.Gandy), 1ST DOWN.
- 1-10 Pitt21 (11:55) No Huddle-Shotgun #10 A.Colandrea rush left for 0 yards to the Pitt21 (#9 K.Louis).
- 2-10 Pitt21 (11:17) No Huddle-Shotgun #10 A.Colandrea pass intercepted by #8 T.Lynum at Pitt07, End Of Play.

4 plays, 12 yards, 01:43

Pitt drive starts at 11:11

- 1-10 Pitt07 (11:10) No Huddle-Shotgun #10 E.Holstein pass complete short right to #2 K.Johnson caught at Pitt12, for 6 yards to the Pitt13 (#9 J.Jackson).
- 2-4 Pitt13 (10:45) No Huddle-Shotgun #10 E.Holstein pass complete short middle to #2 K.Johnson caught at Pitt25, for 17 yards to the Pitt30 (#9 J.Jackson), 1ST DOWN.
- 1-10 Pitt30 PENALTY Pitt False Start (#74 T.Enos Jr.) 5 yards from Pitt30 to Pitt25. NO PLAY.
- 1-15 Pitt25 (10:11) No Huddle-Shotgun #10 E.Holstein pass incomplete short middle to #0 D.Reid thrown to Pitt31.
- 2-15 Pitt25 (10:07) No Huddle-Shotgun #0 D.Reid rush left for 5 yards gain to the Pitt30 (#5 K.Robinson; #20 J.Sanker).
- 3-10 Pitt30 (09:26) No Huddle-Shotgun #10 E.Holstein pass incomplete short right to #9 K.Mumpfield thrown to Pitt40.
- 4-10 Pitt30 (09:18) #91 C.Junko punt 47 yards to the UVA23 #26 E.Davies return for loss of 2 yards to the UVA21 (#21 C.Nwabuko) PENALTY UVA Holding (#9 J.Jackson) 10 yards from UVA21 to UVA11.

5 plays, 23 yards, 01:58

Virginia drive starts at 09:13

- 1-10 UVA11 (09:11) No Huddle-Shotgun #0 X.Brown rush middle for 13 yards gain to the UVA24 (#3 D.McMillon), 1ST DOWN.
- 1-10 UVA24 (08:49) No Huddle-Shotgun #0 X.Brown rush middle for 1 yard gain to the UVA25 (#90 S.Edwards).
- 2-9 UVA25 (08:14) No Huddle-Shotgun #10 A.Colandrea pass complete short left to #2 A.Greene Jr. caught at UVA31, for 10 yards to P3 the UVA35 (#3 D.McMillon; #9 K.Louis), 1ST DOWN.
- 1-10 UVA35 (07:36) No Huddle-Shotgun #10 A.Colandrea pass incomplete short left thrown to UVA38 QB hurried by #30 B.George.
- 2-10 UVA35 (07:29) No Huddle-Shotgun #5 K.Pace rush left for 6 yards gain to the UVA41 (#9 K.Louis) PENALTY Pitt Offside (#2 N.Matlack) 5 yards from UVA35 to UVA40. NO PLAY.
- 2-5 UVA40 (07:02) No Huddle-Shotgun #10 A.Colandrea pass complete short right to #5 K.Pace caught at UVA34, for 2 yards to the UVA42 (#7 J.McIntyre).
- 3-3 UVA42 (06:18) No Huddle-Shotgun #10 A.Colandrea pass complete short left to #8 M.Fields caught at UVA46, for 5 yards to the UVA47 (#7 J.McIntyre; #30 B.George), 1ST DOWN.
- 1-10 UVA47 (05:41) No Huddle-Shotgun #4 C.Tyree rush right for 13 yards gain to the Pitt40 (#3 D.McMillon), out of bounds, 1ST R5 DOWN.
- 1-10 Pitt40 (04:57) No Huddle-Shotgun #10 A.Colandrea pass incomplete short right to #6 J.Wilson thrown to Pitt28.
- 2-10 Pitt40 (04:51) No Huddle-Shotgun #5 K.Pace rush right for 6 yards gain to the Pitt34 (#3 D.McMillon; #30 B.George) PENALTY UVA Chop Block (#52 M.Boley) 15 yards from Pitt40 to UVA45. NO PLAY.
- 2-25 UVA45 (04:36) No Huddle-Shotgun #10 A.Colandrea sacked for loss of 5 yards to the UVA40 (#97 I.Neal). (03:53) Timeout by UVA.
- 3-30 UVA40 (03:51) No Huddle-Shotgun #5 K.Pace rush middle for 9 yards gain to the UVA49 (#31 R.Biles).
- 4-21 UVA49 (03:11) #38 D.Sparks punt 16 yards to the Pitt35, out of bounds at Pitt35.

10 plays, 38 yards, 06:06

Pitt drive starts at 03:07

- 1-10 Pitt35 (03:06) No Huddle-Shotgun #10 E.Holstein pass incomplete short right to #3 D.Reynolds thrown to Pitt31 broken up by #5 K.Robinson.
- 2-10 Pitt35 (03:01) No Huddle-Shotgun #10 E.Holstein pass complete short middle to #0 D.Reid caught at Pitt38, for 6 yards to the Pitt41 (#8 T.McDonald) PENALTY Pitt Illegal Shift 5 yards from Pitt35 to Pitt30. NO PLAY.
- 2-15 Pitt30 (02:37) No Huddle-Shotgun #10 E.Holstein rush right for 9 yards gain to the Pitt39, out of bounds at Pitt39.
- 3-6 Pitt39 (02:01) No Huddle-Shotgun #10 E.Holstein pass incomplete short right thrown to UVA50 QB hurried by #82 K.Butler.
- 4-6 Pitt39 (01:56) #91 C.Junko punt 43 yards to the UVA18 #26 E.Davies return 4 yards to the UVA22 (#21 C.Nwabuko).

3 plays, 4 yards, 01:19

Virginia drive starts at 01:48

- 1-10 UVA22 (01:46) No Huddle-Shotgun #10 A.Colandrea pass incomplete short right to #4 C.Tyree thrown to UVA16.
- 2-10 UVA22 (01:44) Shotgun #0 X.Brown rush left for 28 yards gain to the UVA50 (#9 K.Louis; #7 J.McIntyre), 1ST DOWN.
- 1-10 UVA50 (00:59) Shotgun #0 X.Brown rush left for 2 yards loss to the UVA48 (#31 R.Biles).
- 2-12 UVA48 (00:23) Shotgun #10 A.Colandrea pass complete deep right to #2 A.Greene Jr. caught at Pitt30, for 24 yards to the Pitt28 P7 (#10 R.Gandy), 1ST DOWN.

		Time		1st D	owns		Conve	ersions				
Summary	Score	Poss	R	Р	X	Т	3rd	4td	Rushing	Passing	Penalties	
Virginia	0	09:37	3	4	0	7	1-2	0-0	8-57	6-10-1-53	2-25	_





Pitt 0 05:23 0 1 0-3 0-0 3-7-0-28 6-35 1 4-17

FIRST QUARTER									UVA				Pitt		
Score									0				0		
FIRST DOWNS									7				1		
RUSHES-YARDS (NE	ET)								8-57				4-17		
PASSING YDS (NET))								53				28		
Passes Cmp-Att-Int									6-10-1				3-7-0		
TOTAL OFFENSE PL	AYS-YA	ARDS							18-110				11-45		
Fumble Returns-Yards	6								0-0				0-0		
Punt Returns-Yards									3-18				0-0		
Kickoff Returns-Yards	;								0-0				1-21		
Interception Returns-Y	′ards								0-0				1-0		
Punts (Number-Avg)									1-16.0				3-43.3		
Fumbles-Lost									0-0				0-0		
Penalties-Yards									2-25				6-35		
Possession Time									09:37				05:23		
Third-Down Conversion	ns								1 of 2				0 of 3		
Fourth-Down Conversi	ions								0 of 0				0 of 0		
Red-Zone Scores-Cha	ınces								1-1				0-0		
		VIRC	AINIA							PIT	Т				
Rushing	No.	Gain	Loss	Net	TD	Lg	Avg	Rushing	No.	Gain	Loss	Net	TD	Lg	Avg
Xavier Brown	4	42	2	40	0	28	10.0	Eli Holstein	2	13	0	13	0	9	6.5
Chris Tyree	1	13	0	13	0	13	13.0	Desmond Reid	2	5	1	4	0	5	2.0
Kobe Pace	1	9	0	9	0	9	9.0								
Anthony Colandrea	2	0	5	-5	0	0	-2.5								
Passing	C-A	\-l	Yds	TD	Long		Sack	Passing	C-A	-I Y	'ds	TD	Long		Sack

Anthony Colandrea	2	0	5	-5	0 0	-2.5							
Passing	C-A-	I	Yds	TD	Long	Sack	Passing	C-A-I	Y	ds TC) Lo	ng	Sack
Anthony Colandrea	6-10-	1	53	0	24	1	Eli Holstein	3-7-0	2	28 0	1	7	0
Receiving	TAR	No.	Yard	s YAC	C TD	Long	Receiving	TAR	No.	Yards	YAC	TD	Long
Andre Greene Jr.	2	2	34	6	0	24	Kenny Johnson	2	2	23	6	0	17
Kobe Pace	2	2	9	20	0	7	Raphael Williams Jr.	1	1	5	3	0	5
Chris Tyree	2	1	5	8	0	5	Desmond Reid	1	0	0	0	0	0
Malachi Fields	2	1	5	1	0	5	Konata Mumpfield	1	0	0	0	0	0
Punting	No.	Yds	Avg	Long	g In20	тв	Punting	No.	Yds	Avg	Long	In20	ТВ
Daniel Sparks	1	16	16.0	16	0	0	Caleb Junko	3	130	43.3	47	0	0
Punt Returns	No.		Yards	Т	D	Long	Punt Returns	No.		Yards	TD	L	ong
Ethan Davies	3		18	()	16						•	

	-		-	. •					
Kick Returns	No.	Yards	TD	Long	Kick Returns	No.	Yards	TD	Long
					Tyreek Robinson	1	21	0	21
Tackles	UA-A	Total	Sacks	TFL	Tackles	UA-A	Total	Sacks	TFL
Jermarian Jackson	2-0	2	0.0	0.0	Donovan McMillon	2-2	4	0.0	0.0
Terrell Jones	2-0	2	0.0	1.0	Javon McIntyre	2-2	4	0.0	0.0
Donte Hawthorne	1-0	1	0.0	0.0	Che Nwabuko	3-0	3	0.0	0.0
Jonas Sanker	0-1	1	0.0	0.0	Kyle Louis	1-2	3	0.0	0.0
Qtr Time Scoring F	Play								V-H



R9

R2

P4



2nd Quarter

1-10 Pitt28	(14:56) No Huddle-Shotgun #1 S.Harrison pass complete deep right to #10 A.Colandrea caught at Pitt05, for 27 yards to the	P8
	Pitt01 (#10 R.Gandy), 1ST DOWN.	

1-G Pitt01 (14:17) No Huddle-Shotgun #0 X.Brown rush right for 1 yard gain to the Pitt00 TOUCHDOWN, clock 14:17 PENALTY Pitt Illegal Substitution declined.

Pitt03 #41 W.Bettridge kick attempt good (H: #38 D.Sparks, LS: #81 P.Bunch).

Virginia 7, Pitt 0.

6 plays, 78 yards, 02:31

(14:17) #38 D.Sparks kickoff 65 yards to the Pitt00 #24 T.Robinson return 10 yards to the Pitt10 (#40 R.Keys; #82 E.Wood). Pitt drive starts at 14:10

1-10 Pitt10 (14:07) No Huddle-Shotgun #10 E.Holstein pass complete short left to #86 G.Bartholomew caught at Pitt16, for 5 yards to the Pitt15 (#29 K.Shine).

2-5 Pitt15 (13:39) No Huddle-Shotgun #4 D.Carter rush right for 2 yards loss to the Pitt13 (#11 D.Jones).

3-7 Pitt13 (13:02) No Huddle-Shotgun #10 E.Holstein pass incomplete short left to #11 C.Lee thrown to Pitt15 broken up by #82 K.Butler QB hurried by #11 D.Jones.

4-7 Pitt13 (12:57) #91 C.Junko punt 45 yards to the UVA42 #26 E.Davies return for loss of 2 yards to the UVA40 (#8 T.Lynum). 3 plays, 3 yards, 01:18

Virginia drive starts at 12:52

- 1-10 UVA40 (12:50) No Huddle-Shotgun #0 X.Brown rush left for 5 yards gain to the UVA45 (#0 B.Lovelace).
 2-5 UVA45 (12:18) Shotgun #0 X.Brown rush left for 9 yards gain to the Pitt46 (#3 D.McMillon), 1ST DOWN.
 1-10 Pitt46 (11:43) Shotgun #0 X.Brown rush left for 3 yards gain to the Pitt43 (#2 N.Matlack).
- 2-7 Pitt43 (10:59) Shotgun #10 A.Colandrea sacked for loss of 1 yard to the Pitt44 (#0 B.Lovelace).
- 3-8 Pitt44 (10:08) Shotgun #10 A.Colandrea sacked for loss of 3 yards to the Pitt47 (#9 K.Louis).
- 4-11 Pitt47 (09:34) #38 D.Sparks punt 47 yards to the Pitt00, Touchback. 5 plays, 13 yards, 03:23

Pitt drive starts at 09:29

1-10 Pitt20

(09:26) No Huddle-Shotgun #10 E.Holstein sacked for loss of 6 yards to the Pitt14 (#5 K.Robinson).

2-16 Pitt14 (08:53) No Huddle-Shotgun #10 E.Holstein pass complete short left to #2 K.Johnson caught at Pitt24, for 10 yards to the Pitt24 (#20 J.Sanker).

3-6 Pitt24 (08:24) No Huddle-Shotgun #10 E.Holstein rush left for 8 yards gain to the Pitt32 (#25 T.Jones), 1ST DOWN. (08:08) Timeout by UVA.

1-10 Pitt32 (08:07) No Huddle-Shotgun #10 E.Holstein pass incomplete short right to #86 G.Bartholomew thrown to Pitt40.

2-10 Pitt32 (08:00) No Huddle-Shotgun #10 E.Holstein pass incomplete short middle to #9 K.Mumpfield thrown to Pitt35 QB hurried by #55 A.Britton.

3-10 Pitt32 (07:56) No Huddle-Shotgun #10 E.Holstein pass incomplete deep left to #9 K.Mumpfield thrown to UVA25 PENALTY UVA X3 Pass Interference (#3 C.Thomas, Jr.) 15 yards from Pitt32 to Pitt47, 1ST DOWN. NO PLAY.

1-10 Pitt47 (07:48) No Huddle-Shotgun #0 D.Reid rush middle for 8 yards gain to the UVA45 (#5 K.Robinson).

2-2 UVA45 (07:33) No Huddle-Shotgun #10 E.Holstein pass complete short right to #9 K.Mumpfield caught at UVA34, for 12 yards to the UVA33 (#29 K.Shine), 1ST DOWN.

1-10 UVA33 (07:12) No Huddle-Shotgun #0 D.Reid rush middle for 3 yards gain to the UVA30 (#25 T.Jones; #18 M.Diatta).

2-7 UVA30 (06:44) No Huddle-Shotgun #10 E.Holstein pass incomplete deep left to #5 R.Williams Jr. thrown to UVA00 PENALTY Pitt Holding (#70 R.Baer) 10 yards from UVA30 to UVA40. NO PLAY.

2-17 UVA40 (06:41) No Huddle-Shotgun #10 E.Holstein pass complete short left to #0 D.Reid caught at UVA45, for 32 yards to the UVA08 (#29 K.Shine), 1ST DOWN.

1-G UVA08 (06:08) No Huddle-Shotgun #0 D.Reid rush middle for 0 yards to the UVA08 (#90 J.Carter; #82 K.Butler).

2-G UVA08 (05:31) No Huddle-Shotgun #10 E.Holstein pass complete short right to #9 K.Mumpfield caught at UVA05, for 7 yards to the UVA01 (#29 K.Shine; #5 K.Robinson).

(04:52) Timeout by PIT.

3-G UVA01 (04:50) No Huddle-Shotgun #4 D.Carter rush middle for 1 yard gain to the UVA00 TOUCHDOWN, clock 04:48. UVA03 #90 B.Sauls kick attempt good (H: #92 C.Guess, LS: #48 N.Crawford).

Virginia 7, Pitt 7.

12 plays, 80 yards, 04:41

(04:48) #90 B.Sauls kickoff 65 yards to the UVA00, Touchback. Virginia drive starts at 04:48

1-10 UVA25 (04:46) No Huddle-Shotgun #0 X.Brown rush middle for 3 yards gain to the UVA28 (#14 C.Borders).

2-7 UVA28 (04:15) No Huddle-Shotgun #0 X.Brown rush right for 1 yard gain to the UVA29 (#14 C.Borders; #55 S.FitzSimmons).

3-6 UVA29 (03:36) Shotgun #10 A.Colandrea pass intercepted by #9 K.Louis at UVA33 #9 K.Louis return 9 yards to the UVA24 (#8 M.Fields).

3 plays, 4 yards, 01:18

Pitt drive starts at 03:30

- 1-10 UVA24 (03:26) No Huddle-Shotgun #10 E.Holstein rush middle for 2 yards gain to the UVA22 (#55 A.Britton).
- 2-8 UVA22 (02:47) No Huddle-Shotgun #10 E.Holstein sacked for loss of 4 yards to the UVA26 (#9 J.Jackson, #55 A.Britton).
- 3-12 UVA26 (02:05) No Huddle-Shotgun #10 E.Holstein pass incomplete short left to #2 K.Johnson thrown to UVA07.
- 4-12 UVA26 (01:59) #90 B.Sauls field goal attempt from 44 yards GOOD (H: #92 C.Guess, LS: #48 N.Crawford), clock 01:59.

Virginia 7, Pitt 10.

4 plays, -2 yards, 01:31

(01:59) #90 B.Sauls kickoff 60 yards to the UVA05 #4 C.Tyree return 22 yards to the UVA27 (#12 C.Brookins).

Virginia drive starts at 01:52

- 1-10 UVA27 (01:49) Shotgun #10 A.Colandrea pass complete short left to #8 M.Fields caught at UVA32, for 6 yards to the UVA33 (#8 T.Lynum), out of bounds.
- 2-4 UVA33 (01:45) Shotgun #10 A.Colandrea sacked for loss of 1 yard to the UVA32 (#8 T.Lynum).
- 3-5 UVA32 (01:40) Shotgun #10 A.Colandrea pass complete short left to #5 K.Pace caught at UVA31, for 1 yard to the UVA33 (#8 T.Lynum).
- 4-4 UVA33 (01:28) #38 D.Sparks punt 35 yards to the Pitt32 #0 D.Reid return 14 yards to the Pitt46 (#32 L.Danley).



3 plays, 6 yards, 00:33

Pitt drive starts at 01:19

1-10 2-3	Pitt46	(01:17) No Huddle-Shotgun #4 D.Carter rush right for 7 yards gain to the UVA47 (#10 B.Smiley III). (00:56) No Huddle-Shotgun #10 E.Holstein pass complete short middle to #4 D.Carter caught at UVA43, for 4 yards to the	P6
_ 0	O 17 117	UVA43 (#5 K.Robinson). 1ST DOWN.	. 0
1-10	UVA43	(00:49) No Huddle-Shotgun #10 E.Holstein pass complete short left to #9 K.Mumpfield caught at UVA35, for 8 yards to the UVA35, End Of Play PENALTY Pitt Holding (#70 R.Baer) 10 yards from UVA43 to Pitt47. NO PLAY.	
1-20	Pitt47	(00:40) No Huddle-Shotgun #10 E.Holstein pass complete deep left to #5 R.Williams Jr. caught at UVA30, for 23 yards to the	P7
		UVA30 QB hurried by #25 T.Jones, End Of Play, 1ST DOWN.	
1-10	UVA30	(00:25) No Huddle-Shotgun #10 E.Holstein pass incomplete deep left to #2 K.Johnson thrown to UVA00.	
2-10	UVA30	(00:24) No Huddle-Shotgun #10 E.Holstein pass incomplete short middle to #11 C.Lee thrown to UVA15 QB hurried by #55	
		A.Britton.	
3-10	UVA30	(00:17) No Huddle-Shotgun #10 E.Holstein pass incomplete short middle to #9 K.Mumpfield thrown to UVA15.	
4-10	UVA30	(00:08) #90 B.Sauls field goal attempt from 48 yards GOOD (H: #92 C.Guess, LS: #48 N.Crawford), clock 00:08.	

Virginia 7, Pitt 13.

7 plays, 24 yards, 01:11

(00:08) #90 B.Sauls kickoff 64 yards to the UVA01 fair catch by #0 A.Clary at UVA01.

Virginia drive starts at 00:08

1-10 UVA25 (00:03) Kneel down by #10 A.Colandrea at UVA24 for loss of 1 yard.

1 plays, -1 yards, 00:08

		Time		1st D	owns		Conve	rsions			
Summary	Score	Poss	R	Р	X	Т	3rd	4td	Rushing	Passing	Penalties
Virginia	7	06:12	1	1	0	2	0-3	0-0	10-16	3-4-1-34	1-15
Pitt	13	08:48	1	4	1	6	2-5	0-0	10-17	7-14-0-93	2-20



2nd 00:08 Pitt - #90 B.Sauls 48 yd FG, 7-24, 01:11

Date: Nov 09, 2024 Site: Pittsburgh, Pennsylvania Stadium: Acrisure Stadium Attendance: 56693

7-13

												Atten	aance	: 5669
SECOND QUARTER								UVA				Pitt		
Score								7				13		
FIRST DOWNS								2				6		
RUSHES-YARDS (NET	Γ)						1	0-16				10-17	•	
PASSING YDS (NET)								34				93		
Passes Cmp-Att-Int								3-4-1				7-14-0)	
TOTAL OFFENSE PLA	AYS-YAR	DS					1	4-50				24-110	0	
Fumble Returns-Yards								0-0				0-0		
Punt Returns-Yards								12				1-14		
Kickoff Returns-Yards								1-22				1-10		
Interception Returns-Ya	ards							0-0				1-9		
Punts (Number-Avg)							2	-41.0				1-45.0)	
Fumbles-Lost								0-0				0-0		
Penalties-Yards								1-15				2-20		
Possession Time							(6:12				08:48	}	
Third-Down Conversion	ıs						C	of 3				2 of 5	5	
Fourth-Down Conversion	ons						C	of 0				0 of 0)	
Red-Zone Scores-Chan	nces							0-0				1-1		
	,	VIRGI	INIA						PI	ГТ				
Rushing	No.	Gain	Loss	Net 1	ΓD Lg	ı Avg	Rushing	No.	Gain	Loss	Net	TD	Lg	A۱
Xavier Brown	6	22	0	22	1 9	3.7	Desmond Reid	3	11	0	11	0	8	3.
TEAM	1	0	1	-1	0 0	-1.0	Daniel Carter	3	8	2	6	1	7	2.
Anthony Colandrea	3	0	5	-5	0 0	-1.7	Eli Holstein	4	10	10	0	0	8	0.
Passing	C-A-I	Υ	′ds TI	D L	ong	Sack	Passing	C-A	-l	Yds	TD	Long	3	Sacl
Suderian Harrison	1-1-0	- 2	27 0)	27	0	Eli Holstein	7-14	-0	93	0	32		2
Anthony Colandrea	2-3-1		7 0)	6	3								
Receiving	TAR	No.	Yards	YAC	TD	Long	Receiving	TAR	No.	Yards	YA	C .	TD	Lon
Anthony Colandrea	1	1	27	4	0	27	Konata Mumpfield	4	2	19	5	5	0	12
Malachi Fields	2	1	6	1	0	6	Desmond Reid	1	1	32	3	7	0	32
Kobe Pace	1	1	1	2	0	1	Raphael Williams Jr.	1	1	23	C)	0	23
							Kenny Johnson	3	1	10	C)	0	10
Punting	No.	Yds	Avg	Long	In20	ТВ	Punting	No.	Yds	Avg	Lor	ng	In20	TI
Daniel Sparks	2	82	41.0	47	0	1	Caleb Junko	1	45	45.0	45	5	0	0
Punt Returns	No.		Yards	TD		Long	Punt Returns	No.		Yards		TD	L	ong
Ethan Davies			-2	0		0	Desmond Reid	1		14		0		14
	1					Long	Kick Returns	No.		Yards	•	TD	L	ong
	1 No.		Yards	TD		Long				· u. uo				
Kick Returns Chris Tyree			Yards 22	TD		22	Tyreek Robinson	1		10		0		10
Kick Returns	No.								A		;	0 Sacks		
Kick Returns Chris Tyree Tackles	No.		22	0	cks	22	Tyreek Robinson	1		10	,			
Kick Returns Chris Tyree Tackles Kam Robinson	No. 1 UA-A		22 Total	0 Sad	cks .0	22 TFL	Tyreek Robinson Tackles	1 UA -)	10 Total	,	Sacks		TFL
Kick Returns Chris Tyree Tackles Kam Robinson Kempton Shine	No. 1 UA-A 3-1		22 Total	0 Sa d	0 .0	22 TFL 1.0	Tyreek Robinson Tackles Tamon Lynum	1 UA- 4-0)	10 Total	;	Sacks 1.0		1.0 1.0
Kick Returns Chris Tyree Tackles Kam Robinson Kempton Shine Anthony Britton	No. 1 UA-A 3-1 3-1		22 Total 4 4	0 Sac 1. 0.	cks .0 .0	22 TFL 1.0 0.0	Tyreek Robinson Tackles Tamon Lynum Braylan Lovelace	1 UA- 4-(2-()	10 Total 4 2		1.0 1.0		1.0 1.0 0.0
Kick Returns Chris Tyree Tackles Kam Robinson Kempton Shine Anthony Britton Terrell Jones	No. 1 UA-A 3-1 3-1 1-1		22 Total 4 4 2	0 Sac 1. 0.	cks .0 .0	22 TFL 1.0 0.0 0.5	Tyreek Robinson Tackles Tamon Lynum Braylan Lovelace Chief Borders	1 UA- 4-0 2-0 1-1)	10 Total 4 2 2		1.0 1.0 0.0		1.0 1.0 0.0 0.0
Kick Returns Chris Tyree Tackles Kam Robinson Kempton Shine Anthony Britton Terrell Jones Qtr Time Scoring P	No. 1 UA-A 3-1 3-1 1-1 1-1		22 Total 4 4 2 2	0 Sac 1. 0. 0.	0 .0 .0 .5	22 TFL 1.0 0.0 0.5 0.0	Tyreek Robinson Tackles Tamon Lynum Braylan Lovelace Chief Borders	1 UA- 4-0 2-0 1-1)	10 Total 4 2 2	,	1.0 1.0 0.0		1.0 1.0 0.0 0.0 V-I
Kick Returns Chris Tyree	No. 1 UA-A 3-1 3-1 1-1 1-1 Play X.Brown 1	yd rus	22 Total 4 4 2 2 2 sh (#41 W	0 Sac 1. 0. 0.	0 0 0 .5 .0	1.0 0.0 0.5 0.0	Tyreek Robinson Tackles Tamon Lynum Braylan Lovelace Chief Borders	1 UA- 4-0 2-0 1-1)	10 Total 4 2 2	,	1.0 1.0 0.0		TFL 1.0



R8

R13

R11



3rd Quarter

(15:00) #90 B.Sauls kickoff 61 yards to the UVA04 #4 C.Tyree return 13 yards to the UVA17 (#0 B.Lovelace).

Virginia drive starts at 14:54

- 1-10 UVA17 (14:53) No Huddle-Shotgun #10 A.Colandrea rush middle for 6 yards gain to the UVA23 (#11 N.James).
- (14:16) No Huddle-Shotgun #0 X.Brown rush left for 1 yard gain to the UVA24 (#8 T.Lynum) UVA23 2-4
- UVA24 (13:38) No Huddle-Shotgun #10 A.Colandrea sacked for loss of 5 yards to the UVA19 (#31 R.Biles).
- 4-8 UVA19 (12:56) #38 D.Sparks punt 66 yards to the Pitt15.

Pitt drive starts at 12:45

3 plays, 2 yards, 02:09

- 1-10 Pitt15 (12:42) No Huddle-Shotgun #0 D.Reid rush right for 1 yard gain to the Pitt16 (#8 T.McDonald).
- (12:18) No Huddle-Shotgun #10 E.Holstein pass incomplete short middle to #9 K.Mumpfield thrown to Pitt35. 2-9 Pitt16 (12:13) No Huddle-Shotgun #10 E.Holstein pass incomplete short middle to #9 K.Mumpfield thrown to Pitt33. Pitt16 3-9
- 4-9 Pitt16 (12:07) #91 C.Junko punt 54 yards to the UVA30 #26 E.Davies return for loss of 7 yards to the UVA23 (#21 C.Nwabuko).

3 plays, 1 yards, 00:45

Virginia drive starts at 12:00

- 1-10 UVA23 (11:52) No Huddle-Shotgun #10 A.Colandrea rush right for 4 yards gain to the UVA27 (#9 K.Louis), out of bounds.
- UVA27 (11:29) No Huddle-Shotgun #10 A.Colandrea rush left for 1 yard gain to the UVA28 (#44 J.Scott). 2-6
- UVA28 (10:47) No Huddle-Shotgun #10 A.Colandrea pass incomplete deep middle to #16 T.Neville thrown to UVA49 broken up by 3-5 #12 C.Brookins.
- UVA28 (10:43) #38 D.Sparks punt 56 yards to the Pitt16 #0 D.Reid return 14 yards to the Pitt30 (#20 J.Sanker). 4-5

3 plays, 5 yards, 01:28

Pitt drive starts at 10:32

- 1-10 Pitt30 (10:29) No Huddle-Shotgun #0 D.Reid rush middle for 3 yards gain to the Pitt33 (#18 M.Diatta).
- 2-7 Pitt33 (10:06) No Huddle-Shotgun #0 D.Reid rush middle for 8 yards gain to the Pitt41 (#18 M.Diatta), 1ST DOWN.
- 1-10 Pitt41 (09:48) No Huddle-Shotgun #0 D.Reid rush left for 6 yards gain to the Pitt47, End Of Play
- (09:27) No Huddle-Shotgun #10 E.Holstein rush right for 5 yards gain to the UVA48, End Of Play, 1ST DOWN, PENALTY 2-4 Pitt47 RX10 UVA Targeting (#8 T.McDonald) 15 yards from UVA48 to UVA33, 1ST DOWN.
- 1-10 UVA33 (09:07) No Huddle-Shotgun #0 D.Reid rush middle for 4 yards gain to the UVA29 (#25 T.Jones).
- 2-6 UVA29 (08:41) No Huddle-Shotgun #19 N.Yarnell rush middle for 4 yards gain to the UVA25 (#4 K.Smith; #11 D.Jones).
- (08:04) No Huddle-Shotgun #0 D.Reid rush middle for 2 yards loss to the UVA27 (#20 J.Sanker) 3-2 UVA25
- (07:41) #90 B.Sauls field goal attempt from 45 yards NO GOOD blocked by #20 J.Sanker (H: #92 C.Guess, LS: #48 N.Crawford), clock 07:38, out of bounds at UVA00. 4-4 UVA27

8 plays, 43 yards, 02:54

Virginia drive starts at 07:38

- 1-10 UVA27 (07:36) No Huddle-Shotgun #10 A.Colandrea rush middle for 1 yard gain to the UVA28 (#55 S.FitzSimmons).
- (07:07) No Huddle-Shotgun #10 A.Colandrea pass complete short right to #16 T.Neville caught at UVA28, for 10 yards to UVA28 P10 the UVA38 (#9 K.Louis; #38 K.Thompson), 1ST DOWN.
- (06:43) No Huddle-Shotgun #10 A.Colandrea pass complete short right to #4 C.Tyree caught at UVA44, for 9 yards to the 1-10 UVA38 ÙVA47 (#3 D.McMillon), out of bounds.
- UVA47 (06:21) No Huddle-Shotgun #10 A.Colandrea rush right for 29 yards gain to the Pitt24 (#3 D.McMillon), out of bounds, 1ST R11 DOWŃ.
- 1-10 Pitt24 (05:43) No Huddle-Shotgun #10 A.Colandrea pass complete short middle to #0 X.Brown caught at Pitt15, for 24 yards to P12 the Pitt00 TOUCHDOWN, clock 05:39, 1ST DOWN.
 - Pitt03 #41 W.Bettridge kick attempt good (H: #38 D.Sparks, LS: #81 P.Bunch)

Virginia 14, Pitt 13.

5 plays, 73 yards, 01:59 (05:39) #38 D.Sparks kickoff 65 yards to the Pitt00, Touchback.

Pitt drive start's at 05:39

- 1-10 Pitt25 PENALTY Pitt Delay Of Game 5 yards from Pitt25 to Pitt20. NO PLAY.
- (05:36) No Huddle-Shotgun #19 N.Yarnell pass intercepted by #20 J.Sanker at UVA35 #20 J.Sanker return 45 yards to the 1-15 Pitt20 Pitt20 (#11 C.Lee).

Virginia drive starts at 05:22

1-10 Pitt20 (05:20) No Huddle-Shotgun #10 A.Colandrea rush right for 5 yards gain to the Pitt15 (#55 S.FitzSimmons; #3 D.McMillon).

- (04:38) Shotgun #5 K.Pace rush right for 1 yard gain to the Pitt14 (#0 B.Lovelace; #55 S.FitzSimmons). 2-5 Pitt15
- 3-4 Pitt14 (03:57) Shotgun #5 K.Pace rush middle for 11 yards gain to the Pitt03 (#8 T.Lynum), 1ST DOWN.
- (03:36) No Huddle-Shotgun #5 K.Pace rush middle for 3 yards gain to the Pitt00 TOUCHDOWN, clock 03:34. #41 W.Bettridge kick attempt good (H: #38 D.Sparks, LS: #81 P.Bunch). Pitt03 1-G
 - Pitt03

Virginia 21, Pitt 13.

1 plays, -5 yards, 00:17

4 plays, 20 yards, 01:48 (03:34) #38 D.Sparks kickoff 59 yards to the Pitt06 #34 D.Davis Jr. return 9 yards to the Pitt15 (#30 E.Minter).

Pitt drive starts at 03:27

- 1-10 Pitt15 (03:24) No Huddle-Shotgun #0 D.Reid rush middle for 2 yards gain to the Pitt17 (#5 K.Robinson).
- (02:57) No Huddle-Shotgun #19 N.Yarnell rush middle for 8 yards gain to the Pitt25 (#11 D.Jones), 1ST DOWN. 2-8 Pitt17

1-10 Pitt25 (02:38) No Huddle-Shotgun #19 N.Yarnell pass incomplete short left to #0 D.Reid thrown to Pitt20.

- 2-10 Pitt25 (02:33) No Huddle-Shotgun #19 N. Yarnell sacked for loss of 1 yard to the Pitt24 (#55 A.Britton). 3-11 Pitt24 (02:04) No Huddle-Shotgun #19 N.Yarnell pass incomplete short middle to #3 D.Reynolds thrown to Pitt42 broken up by #29 K.Shine.
- (01:55) #91 C.Junko punt 47 yards to the UVA29 #26 E.Davies return 16 yards to the UVA45 (#91 C.Junko). 4-11 Pitt24

Virginia drive starts at 01:45

- 1-10 UVA45 (01:43) No Huddle-Shotgun #0 X.Brown rush right for 1 yard gain to the UVA46 (#30 B.George).
- 2-9 UVA46 (01:04) No Huddle-Shotgun #10 A.Colandrea pass complete short left to #4 C.Tyree caught at UVA42, for 3 yards to the UVA49 (#9 K.Louis)
- UVA49 (00:10) No Huddle-Shotgun #10 A.Colandrea sacked for loss of 1 yard to the UVA48 (#44 J.Scott).



5 plays, 9 yards, 01:42



		Time		1st D	owns		Conve	rsions			
Summary	Score	Poss	R	Р	X	Т	3rd	4td	Rushing	Passing	Penalties
Virginia	14	09:15	2	2	0	4	1-4	0-0	13-57	4-5-0-46	1-15
Pitt	0	05:45	3	0	1	4	0-3	0-0	11-38	0-5-1-0	1-5



7-0

14-0

THIRD QUARTER								UVA				Pitt		
Score								14				0		
FIRST DOWNS								4				4		
RUSHES-YARDS (NE	T)							13-57				11-38		
PASSING YDS (NET)								46				0		
Passes Cmp-Att-Int								4-5-0				0-5-1		
TOTAL OFFENSE PL	AYS-YAF	RDS						18-103				16-38		
Fumble Returns-Yards	;							0-0				0-0		
Punt Returns-Yards								2-9				1-14		
Kickoff Returns-Yards								1-13				1-9		
Interception Returns-Y	'ards							1-45				0-0		
Punts (Number-Avg)								2-61.0				2-50.5	;	
Fumbles-Lost								0-0				0-0		
Penalties-Yards								1-15				1-5		
Possession Time								09:15				05:45		
Third-Down Conversio	ns							1 of 4				0 of 3		
Fourth-Down Conversi	ons							0 of 0				0 of 0		
Red-Zone Scores-Cha	nces							1-1				0-0		
		VIRG	INIA						PIT	т				
Rushing		Gain	Loss	Net	TD L	g Avg	Rushing	No.	Gain	Loss	Net	TD	Lg	Δ
Anthony Colandrea	8	46	6	40	0 29		Desmond Reid	7	24	2	22	0	8	- (
Kobe Pace	3	15	0	15	1 1	5.0	Nate Yarnell	3	12	1	11	0	8	3
Xavier Brown	2	2	0	2	0 1	1.0	Eli Holstein	1	5	0	5	0	5	į
Passing	C-A-I	Y	/ds T	D L	ong	Sack	Passing	C-A-I	Υ	ds T	D	Long		Sac
Anthony Colandrea	4-5-0		46	1	24	2	Eli Holstein	0-2-0		0	0	0		0
•							Nate Yarnell	0-3-1		0	0	0		1
Receiving	TAR	No.	Yards	YAC	TD	Long	Receiving	TAR	No.	Yards	YA	с т	ΓD	Lo
Chris Tyree	2	2	12	10	0	9	Konata Mumpfield	2	0	0	0		0	(
Xavier Brown	1	1	24	15	1	24	Raphael Williams Jr.	1	0	0	0		0	(
Tyler Neville	2	1	10	10	0	10	Desmond Reid	1	0	0	0		0	(
							Daejon Reynolds	1	0	0	0		0	(
Punting	No.	Yds	Avg	Long	In20) ТВ	Punting	No.	Yds	Avg	Long	g	ln20	
Daniel Sparks	2	122	61.0	66	1	0	Caleb Junko	2	101	50.5	54		0	
Punt Returns	No.		Yards	TD)	Long	Punt Returns	No.		Yards	Т	D	L	.ong
Ethan Davies	2		9	0		16	Desmond Reid	1		14	()		14
Kick Returns	No.		Yards	TD)	Long	Kick Returns	No.		Yards	Т	D	L	.ong
Chris Tyree	1		13	0		13	Derrick Davis Jr.	1		9	()		9
Tackles	UA-A	4	Total	Sa	cks	TFL	Tackles	UA-	Ą	Total	S	acks		TF
Dorian Jones	1-1		2	0	0.0	0.0	Donovan McMillon	2-1		3		0.0		0.
Jonas Sanker	2-0		2	0	0.0	1.0	Kyle Louis	2-1		3		0.0		0.
Michael Diatta	2-0		2		0.0	0.0	Sean FitzSimmons	1-2		3		0.0		0.
Anthony Britton	1-0		1		.0	1.0	Braylan Lovelace	1-1		2		0.0		0.0
Qtr Time Scoring I														٧



3rd 05:39 UVA - #0 X.Brown 24 yd pass from #10 A.Colandrea (#41 W.Bettridge kick), 5-73, 01:59

3rd 03:34 UVA - #5 K.Pace 3 yd rush (#41 W.Bettridge kick), 4-20, 01:48

Pitt drive starts at 14:53

Virginia drive starts at 10:32

Date: Nov 09, 2024 Site: Pittsburgh, Pennsylvania Stadium: Acrisure Stadium Attendance: 56693

R18

R19

4th Quarter

UVA48 (14:59) #38 D.Sparks punt 38 yards to the Pitt14 fair catch by #0 D.Reid at Pitt14.

(10:32) #90 B.Sauls kickoff 65 yards to the UVA00, Touchback.

3 plays, 3 yards, 01:52

		ito at 1 noo	
-	Pitt14 Pitt14	(14:51) No Huddle-Shotgun #19 N.Yarnell pass incomplete short right to #5 R.Williams Jr. thrown to Pitt20. (14:47) No Huddle-Shotgun #0 D.Reid rush middle for 34 yards gain to the Pitt48, out of bounds at Pitt48, 1ST DOWN.	R12
1-10	Pitt48	(14:25) No Huddle-Shotgun #19 N.Yarnell pass complete short left to #3 D.Reynolds caught at Pitt45, for 9 yards to the UVA43 (#9 J.Jackson).	
	UVA43	(14:09) No Huddle-Shotgun #0 D.Reid rush middle for 4 yards gain to the UVA39 (#11 D.Jones), 1ST DOWN.	R13
		(13:44) No Huddle-Shotgun #19 N.Yarnell pass incomplete short right to #11 C.Lee thrown to UVA34.	
		(13:41) No Huddle-Shotgun #19 N.Yarnell pass incomplete deep left to #5 R.Williams Jr. thrown to UVA09.	
3-10	UVA39	(13:33) No Huddle-Shotgun #19 N.Yarnell rush right for 11 yards gain to the UVA28 (#29 K.Shine), 1ST DOWN.	R14
1-10	UVA28	(13:08) No Huddle-Shotgun #0 D.Reid rush right for 1 yard loss to the UVA29 (#25 T.Jones; #15 C.Bennett Jr.).	
2-11	UVA29	(12:39) No Huddle-Shotgun #19 N.Yarnell pass complete short left to #86 G.Bartholomew caught at UVA11, for 20 yards to	P15
		the UVA09 (#2 C.Hardy), 1ST DOWN.	
1-G	UVA09	(11:59) No Huddle-Shotgun #0 D.Reid rush middle for 6 yards gain to the UVA03 (#82 K.Butler).	
2-G	UVA03	(11:19) No Huddle-Shotgun #19 N.Yarnell rush left for 1 yard loss to the UVA04 (#20 J.Sanker).	
		(10:36) Timeout by PIT.	
3-G	UVA04	(10:34) No Huddle-Shotgun #19 N.Yarnell pass complete short right to #86 G.Bartholomew caught at UVA06, for 4 yards to	
		the UVA00 TOUCHDOWN, clock 10:32.	
	UVA03	#19 N.Yarnell pass attempt failed PENALTY Pitt Holding (#70 R.Baer) 10 yards from UVA03 to UVA13. NO PLAY.	
	UVA13	#19 N.Yarnell pass attempt failed.	

Virginia 21, Pitt 19.

12 plays, 86 yards, 04:21

1-10 UVA25 (10:30) No Huddle-Shotgun #0 X.Brown rush middle for 1 yard gain to the UVA26 (#0 B.Lovelace; #95 F.Brewu). UVA26 (09:39) No Huddle-Shotgun #10 A.Colandrea rush middle for 16 yards gain to the UVA42 (#44 J.Scott) PENALTY UVA Holding (#55 B.Stevens) 10 yards from UVA26 to UVA16. NO PLAY. 2-19 UVA16 (09:12) No Huddle-Shotgun #10 A.Colandrea pass complete short left to #0 X.Brown caught at UVA15, for 4 yards to the UVA20 (#0 B.Lovelace; #10 R.Gandy), out of bounds. 3-15 UVA20 (08:41) No Huddle-Shotgun #10 A.Colandrea pass complete deep middle to #4 C.Tyree caught at UVA44, for 25 yards to P14 the UVA45 QB hurried by #9 K.Louis (#8 T.Lynum), 1ST DOWN. 1-10 UVA45 (08:04) No Huddle-Shotgun #10 A.Colandrea rush right for 10 yards gain to the Pitt45 (#5 P.O'Brien Jr.), out of bounds, R15 1ST DOWN 1-10 Pitt45 (07:23) No Huddle-Shotgun #10 A.Colandrea pass complete short right to #5 K.Pace caught at Pitt46, for 12 yards to the P16 Pitt33 (#30 B.George), 1ST DOWN. 1-10 Pitt33 (07:06) No Huddle-Shotgun #5 K.Pace rush left for 6 yards gain to the Pitt27 (#2 N.Matlack). (07:01) No Huddle-Shotgun #5 K.Pace rush right for 2 yards gain to the Pitt25 (#3 D.McMillón; #55 S.FitzSimmons). 2-4 Pitt27 (06:43) No Huddle-Shotgun #5 K.Pace rush middle for 1 yard gain to the Pitt24 (#0 B.Lovelace; #55 S.FitzSimmons). 3-2 Pitt25 4-1 Pitt24 (06:06) Shotgun #5 K.Pace rush left for 3 yards gain to the Pitt21 (#12 C.Brookins), 1ST DOWN. R17 1-10 Pitt21 (05:18) Shotgun #10 A.Colandrea pass complete short right to #4 C.Tyree caught at Pitt16, for 8 yards to the Pitt13 (#3 D.McMillon), out of bounds PENALTY Pitt Offside (#2 N.Matlack) 5 yards from Pitt21 to Pitt16. NO PLAY. (05:05) Shotgun #10 A.Colandrea pass incomplete short middle to #2 A.Greene Jr. thrown to Pitt04. 1-5 Pitt16 2-5 Pitt16 (05:05) Shotgun #5 K.Pace rush right for 4 yards gain to the Pitt12 (#2 N.Matlack).

1-10 Pitt11 (03:46) Shotgun #0 X.Brown rush left for 0 yards to the Pitt11 (#11 N.James). (02:59) Shotgun #10 A.Colandrea pass incomplete short left to #44 S.Wood Jr. thrown to Pitt00 broken up by #3 2-10 Pitt11

D.McMillon.

3-10 Pitt11 (02:52) No Huddle-Shotgun #10 A.Colandrea pass complete short left to #2 A.Greene Jr. caught at Pitt15, for 4 yards loss to the Pitt15 (#0 B.Lovelace). (02:08) Timeout by UVA.

4-14 Pitt15 (02:06) #41 W.Bettridge field goal attempt from 32 yards GOOD (H: #38 D.Sparks, LS: #81 P.Bunch), clock 02:06.

Virginia 24, Pitt 19.

(04:27) Shotgun #5 K.Pace rush middle for 1 yard gain to the Pitt11 (#30 B.George; #0 B.Lovelace), 1ST DOWN.

16 plays, 60 yards, 08:26 (02:04) #38 D.Sparks kickoff 65 yards to the Pitt00, Touchback.

Pitt drive starts at 02:04

3-1

Pitt12

1-10 Pitt25 (02:02) Shotgun #19 N.Yarnell rush right for 2 yards gain to the Pitt27 (#15 C.Bennett Jr.).

(01:58) Timeout by PIT.

(01:57) No Huddle-Shotgun #19 N. Yarnell pass complete short left to #0 D. Reid caught at Pitt30, for 11 yards to the Pitt38 2-8 Pitt27 QB hurried by #82 K.Butler and #15 C.Bennett Jr. (#4 K.Smith), out of bounds, 1ST DOWN, PENALTY UVA Roughing The Passer (#82 K.Butler) 15 yards from Pitt38 to UVA47, 1ST DOWN.

1-10 UVA47 (01:48) No Huddle-Shotgun #19 N.Yarnell pass incomplete short right to #86 G.Bartholomew thrown to UVA41.

(01:42) No Huddle-Shotgun #19 N.Yarnell pass intercepted by #3 C.Thomas, Jr. at UVA14 #3 C.Thomas, Jr. return 0 yards 2-10 UVA47 to the UVA14 (#5 R.Williams Jr.).

4 plays, 28 yards, 00:24

Virginia drive starts at 01:40

- 1-10 UVA14 (01:38) No Huddle-Shotgun #0 X.Brown rush middle for 3 yards gain to the UVA17 (#11 N.James). (01:34) Timeout by PIT.
- UVA17 (01:32) No Huddle-Shotgun #5 K.Pace rush middle for 9 yards gain to the UVA26 (#3 D.McMillon), 1ST DOWN.
- 1-10 UVA26 (00:54) Shotgun #5 K.Pace rush middle for 2 yards gain to the UVA28 (#9 K.Louis). (00:51) Timeout by UVA.
- 2-8 UVA28 (00:46) Kneel down by #10 A.Colandrea at UVA27 for loss of 1 yard.
- 3-9 UVA27 (00:14) Kneel down by #10 A.Colandrea at UVA26 for loss of 1 yard. 5 plays, 12 yards, 01:40





		Time 1st Downs Conversions									
Summary	Score	Poss	R	Р	Χ	Т	3rd	4td	Rushing	Passing	Penalties
Virginia	3	10:13	4	2	0	6	2-5	1-1	14-40	4-6-0-37	2-25
Pitt	6	04:47	3	2	1	6	2-2	0-0	7-55	4-9-1-44	2-15



FOURTH QUARTER									UVA				Pitt		
Score									3				6		
FIRST DOWNS									6				6		
RUSHES-YARDS (NE	T)								14-40				7-55		
PASSING YDS (NET)									37				44		
Passes Cmp-Att-Int									4-6-0				4-9-1		
TOTAL OFFENSE PL	AYS-YA	RDS							20-77				16-99		
Fumble Returns-Yards	3								0-0				0-0		
Punt Returns-Yards									0-0				0-0		
Kickoff Returns-Yards	i								0-0				0-0		
Interception Returns-Y	'ards								1-0				0-0		
Punts (Number-Avg)									1-38.0				0-0.0		
Fumbles-Lost									0-0				0-0		
Penalties-Yards									2-25				2-15		
Possession Time									10:13				04:47		
Third-Down Conversio	ns								2 of 5				2 of 2		
Fourth-Down Conversi	ions								1 of 1				0 of 0		
Red-Zone Scores-Cha	inces								1-1				1-1		
		VIRG	INIA							PIT	Т				
Rushing	No.	Gain	Loss	Net	TD	Lg	Avg	Rushing	No.	Gain	Loss	Net	TD	Lg	Avg
Kobe Pace	8	28	0	28	0	9	3.5	Desmond Reid	4	44	1	43	0	34	10.8
Anthony Colandrea	1	10	0	10	0	10	10.0	Nate Yarnell	3	13	1	12	0	11	4.0
Xavier Brown	3	4	0	4	0	3	1.3								
TEAM	2	0	2	-2	0	0	-1.0								
Passing	C-A-	Y	/ds	TD	Long		Sack	Passing	C-A-	-I Y	'ds	TD	Long		Sack

I LAW	_	U	2	-2 () 0	-1.0						
Passing	C-A-I	Y	ds Ti	D Lo	ong	Sack	Passing	C-A-I	Y	ds TD) Lo	n
Anthony Colandrea	4-6-0	3	37 C	1	25	0	Nate Yarnell	4-9-1	4	4 1	2	20
Receiving	TAR	No.	Yards	YAC	TD	Long	Receiving	TAR	No.	Yards	YAC	
Chris Tyree	1	1	25	1	0	25	Gavin Bartholomew	3	2	24	8	
Cobe Pace	1	1	12	13	0	12	Desmond Reid	1	1	11	8	
Xavier Brown	1	1	4	5	0	4	Daejon Reynolds	1	1	9	12	
Andre Greene Jr.	2	1	-4	0	0	0	Raphael Williams Jr.	3	0	0	0	
Punting	No.	Yds	Avg	Long	In20	ТВ	Punting	No.	Yds	Avg	Long	
Daniel Sparks	- 1	20	20 N	20	- 1	0						

Daniel Sparks	1 3	38.0	38	1 0
Punt Returns	No.	Yards	TD	Long
Kick Returns	No.	Yards	TD	Long
Tackles	UA-A	Total	Sacks	TFL
Chico Bennett Jr.	1-1	2	0.0	0.5
Caleb Hardy	1-0	1	0.0	0.0
Dorian Jones	1-0	1	0.0	0.0
Jermarian Jackson	1-0	1	0.0	0.0
Qtr Time Scoring Pl	lay			
4th 10:32 Pitt - #86 G	a.Bartholom	ew 4 yd pass f	from #19 N.Y	arnell (#5 R.\
4th 02:06 UVA - #41	W.Bettridge	e 32 yd FG, 16-	-60, 08:26	



SCORE BY QUARTERS

Team	1st	2nd	3rd	4th	Total
Virginia	0	0	7	7	14
Notre Dame	7	21	7	0	35

SCORING SUMMARY

Qtr	Time	Scoring Play	V-H
1st	13:04	UND - #4 J.Love 4 yd rush (#98 M.Jeter kick), 4-25, 01:52	0-7
2nd	06:34	UND - #2 J.Harrison 8 yd pass from #13 R.Leonard (#98 M.Jeter kick), 9-88, 03:42	0-14
2nd	02:20	UND - #87 C.Flanagan 2 yd pass from #13 R.Leonard (#98 M.Jeter kick), 1-2, 00:03	0-21
2nd	00:49	UND - #88 M.Evans 16 yd pass from #13 R.Leonard (#98 M.Jeter kick), 3-32, 00:34	0-28
3rd	09:38	UND - #4 J.Love 76 yd rush (#92 Z.Yoakam kick), 3-88, 01:21	0-35
3rd	07:52	UVA - #7 T.Muskett 18 yd rush (#41 W.Bettridge kick), 5-75, 01:46	7-35
4th	00:18	UVA - #7 T.Muskett 2 yd rush (#41 W.Bettridge kick), 16-80, 05:42	14-35

TIME DETAILS

Kickoff time: 03:33 PM End of Game: 07:00 PM Total elapsed: 03:26

OFFICIALS

Referee: Justin Elliott Umpire: Sean Geraghty Linesman: Todd Riddick Line judge: Deon Lawrence Back judge: Antony Little Field judge: Jace Carlson Side judge: Wayne Rundell Center judge: Ryan Wingers Replay Official: James Northcott

WEATHER

Weather: Cloudy 54 F Wind: South East 9 mph



FULL GAME

VIRGINIA

RUSHING			No.	G	ain	Loss	Ne	T	D	Lg	Avg
Xavier Brown			11	į	54	2	52	()	15	4.7
Kobe Pace			6	;	31	0	31	()	14	5.2
Anthony Colandrea			4	:	23	0	23	()	14	5.8
Noah Vaughn			5		13	1	12	()	7	2.4
Tony Muskett			5	:	26	17	9	2	2	18	1.8
Davis Lane Jr.			1		1	0	1	()	1	1.0
	Tota	ls:	32	1	48	20	128	3 2	2	18	4.0
PASSING		·	С	-A	-I	Yds	TD	L	on	g :	Sack
Anthony Colandrea			8-	21	-3	69	0		27		0
Tony Muskett			9-	14	-0	103	0		38		2
Malachi Fields			0-	-1-	0	0	0		0		0
	Tot	als:	17-	-36	6-3	172	0		38		2
RECEIVING			TAI	R	No.	Yard	s \	'AC	T	D	Long
Malachi Fields			8		4	81		28	-	0	38
Tyler Neville			7		4	27		14		0	17
Jaden Gibson			2		2	22		9		0	16
JR Wilson			2		2	5		4		0	4
Noah Vaughn			1		1	13		15		0	13
Dakota Twitty			2		1	12		8		0	12
TyLyric Coleman			1		1	5		3		0	5
Suderian Harrison			1		1	4		5	1	0	4
Chris Tyree			6		1	3		6		0	3
Xavier Brown			3		0	0		0		0	0
Andre Greene Jr.			1		0	0		0		0	0
Kobe Pace			1		0	0		0		0	0
Sackett Wood Jr.			1		0	0		0		0	0
	Tot	als:	36		17	172	:	92		0	38
PUNTING			No.		Yds	Avg	L	ong	ı	n20	ТВ
Daniel Sparks			7		280	40.0		51		1	0
	Tot	als:			280			51		1	0
RETURNS		Pur	-			Kicko				terce	-
	No	Yds		_	No		Lg		_	Yds	
Ethan Davies	4	10			0	0	0	(0	0
Chris Tyree	0	0	0		1	10	10			0	0
Trey McDonald	0	0	0		0	0	0	1		0	0
Totals:	4	10	7	•	1	10	10	1	ı	0	0

FIELD GOALS	Qtr	ııme	DIST	Result

KICKOFFS	No.	Yard	s	Avg	ТВ	ОВ
Daniel Sparks	3	183		61.0	1	0
ALL-PURPOSE	Rush	Rcv	KR	PR	IR	Total
Malachi Fields	0	81	0	0	0	81
Xavier Brown	52	0	0	0	0	52
Kobe Pace	31	0	0	0	0	31
Tyler Neville	0	27	0	0	0	27
FUMBLES						

Virginia - Chris Tyree 1-1,Ethan Davies 2-0,Kobe Pace 1-1,Malachi Fields 1-0 Notre Dame - Max Hurleman 1-1

NOTRE DAME

RUSHING	No.	Gain	Loss	Net	TD	Lg	Avg
Jeremiyah Love	16	147	10	137	2	76	8.6
Jadarian Price	6	44	0	44	0	20	7.3
Riley Leonard	8	34	2	32	0	14	4.0
Aneyas Williams	7	24	1	23	0	9	3.3
TEAM	1	0	2	-2	0	0	-2.0
Totals:	38	249	15	234	2	76	6.2

PASSING	C-A-I	Yds	TD	Long	Sack
Riley Leonard	22-33-1	214	3	25	1
Totals:	22-33-1	214	3	25	1

RECEIVING	TAR	No.	Yards	YAC	TD	Long
Mitchell Evans	7	4	34	11	1	16
Jayden Harrison	3	3	41	12	1	25
Aneyas Williams	3	3	35	19	0	17
Jordan Faison	4	2	25	13	0	14
Deion Colzie	2	2	16	16	0	15
Jayden Thomas	3	2	14	3	0	7
Kris Mitchell	3	2	12	3	0	8
Jaden Greathouse	1	1	17	10	0	17
Beaux Collins	3	1	16	18	0	16
Cooper Flanagan	2	1	2	0	1	2
Jeremiyah Love	1	1	2	7	0	2
Totals:	32	22	214	112	3	25

PUNTING			No.	Yds	Avg	Lo	ng	In20	ТВ
James Rendell			5	238	47.6	6	4	4	0
	Tot	als:	5	238	47.6	6	4	4	0
RETURNS		Pun	t	ı	Kickof	f		Interd	ept
	No	Yds	. Lg	No	Yds	Lg	No	Yd:	s Lg
Max Hurleman	5	0	3	0	0	0	0	0	0
Jayden Harrison	0	0	0	2	27	16	0	0	0
Adon Shuler	0	0	0	0	0	0	1	46	46
Leonard Moore	0	0	0	0	0	0	1	6	6
Xavier Watts	0	0	0	0	0	0	1	2	2
Totals:	5	0	3	2	27	16	3	54	46
FIELD GOALS		-	Qtr	Ti	me	Dist		Res	ult
Marcello Diomede			2nd	00	:00	54		MIS	SED
Zac Yoakam			4th	06	:00	36		MIS	SED
KICKOFFS			No.	Ya	rds	Avg	l	ТВ	ОВ
Eric Goins			6	3	73	62.2	2	3	0
ALL-PURPOSE			Rush	Rc	v KF	P	R	IR	Total
Jeremiyah Love			137	2	0	C)	0	139
Jayden Harrison			0	41	27	C)	0	68
Aneyas Williams			23	35	0	C)	0	58
Adon Shuler			0	0	0	C)	46	46



FULL GAME	UVA	UND
FIRST DOWNS	15	21
Rushing	7	10
Passing	6	9
Penalty	2	2
NET YARDS RUSHING	128	234
Rushing Attempts	32	38
Average Per Rush	4.0	6.2
Rushing Touchdowns	2	2
Yards Gained Rushing	148	249
Yards Lost Rushing	20	15
NET YARDS PASSING	172	214
Completions-Attempts-Int	17-36-3	22-33-1
Average Per Attempt	4.8	6.5
Average Per Completion	10.1	9.7
Passing Touchdowns	0	3
TOTAL OFFENSE YARDS	300	448
Total offense plays	68	71
Average Gain Per Play	4.4	6.3
Fumbles: Number-Lost	5-2	1-1
Penalties: Number-Yards	6-40	9-89
PUNTS-YARDS	7-280	5-238
Average Yards Per Punt	40.0	47.6
Net Yards Per Punt	40	45.6
Inside 20	1	4
50+ Yards	1	2
Touchbacks	0	0
Fair catch	2	1
KICKOFF-YARDS	3-183	6-373
Average Yards Per Kickoff	61.0	62.2
Net Yards Per Kickoff	43.7	40
Touchbacks	1	3
Fair Catch Yards	0	48
Punt returns: Number-Yards-TD	4-10-0	5-0-0
Average Per Return	2.5	0.0
Kickoff returns: Number-Yds-TD	1-10-0	2-27-0
Average Per Return	10.0	13.5
nterceptions: Number-Yds-TD	1-0-0	3-54-0
Fumble Returns: Number-Yds-TD	0-0-0	0-0-0
Miscellaneous Yards	0	0
Possession Time	25:24	34:36
1st Quarter	07:49	07:11
2nd Quarter	06:22	08:38
3rd Quarter	02:55	12:05
4th Quarter	08:18	06:42
Third-Down Conversions	6-18	1-12
Fourth-Down Conversions	2-3	3-4
Red-Zone Scores-Chances	2-2	4-6
Touchdowns	2	4
Field goals	0	0
-	1-1	2-17
Sacks By: Number-Yards PAT Kicks	1-1 2-2	2-17 5-5
PAT KICKS Pts Conversions		
	0-0	0-0
Field Goals	0-0	0-2
Points off Turnover	0	28



FULL GAME **VIRGINIA**

#	Name		Solo	Ast	Total	Sacks-Yds	TFL-Yds	FF	FR-Yds	Int-Yds	BrUp	Blks	QBH
20	Jonas Sanker		8	5	13	1.0-1	2.0-11	0	1-0	0-0	0	0	0
4	Kendren Smith		7	1	8	0.0-0	0.0-0	0	0-0	0-0	0	0	0
29	Kempton Shine		5	1	6	0.0-0	1.0-1	0	0-0	0-0	1	0	0
5	Kam Robinson		3	2	5	0.0-0	0.0-0	0	0-0	0-0	0	0	0
8	Trey McDonald		2	3	5	0.0-0	0.0-0	0	0-0	1-0	0	0	0
11	Dorian Jones		3	1	4	0.0-0	0.0-0	0	0-0	0-0	1	0	0
9	Jermarian Jackson		2	2	4	0.0-0	0.0-0	0	0-0	0-0	1	0	0
55	Anthony Britton		2	2	4	0.0-0	0.0-0	0	0-0	0-0	0	0	0
18	Michael Diatta		3	0	3	0.0-0	1.0-1	0	0-0	0-0	1	0	0
82	Kameron Butler		0	3	3	0.0-0	0.0-0	0	0-0	0-0	0	0	0
32	Landon Danley		0	3	3	0.0-0	0.0-0	0	0-0	0-0	1	0	0
3	Corey Thomas, Jr.		2	0	2	0.0-0	0.0-0	0	0-0	0-0	0	0	0
15	Chico Bennett Jr.		1	1	2	0.0-0	0.0-0	0	0-0	0-0	0	0	0
82	Eli Wood		1	1	2	0.0-0	0.0-0	0	0-0	0-0	0	0	0
90	Jahmeer Carter		1	1	2	0.0-0	0.0-0	0	0-0	0-0	0	0	1
2	Caleb Hardy		1	1	2	0.0-0	0.0-0	0	0-0	0-0	0	0	0
7	James Jackson		0	2	2	0.0-0	0.0-0	0	0-0	0-0	0	0	0
81	Payton Bunch		0	2	2	0.0-0	0.0-0	0	0-0	0-0	0	0	0
0	Xavier Brown		1	0	1	0.0-0	0.0-0	0	0-0	0-0	0	0	0
8	Malachi Fields		1	0	1	0.0-0	0.0-0	0	0-0	0-0	0	0	0
44	Sackett Wood Jr.		1	0	1	0.0-0	0.0-0	0	0-0	0-0	0	0	0
25	Terrell Jones		0	1	1	0.0-0	0.0-0	0	0-0	0-0	0	0	0
30	Ethan Minter		0	1	1	0.0-0	0.0-0	0	0-0	0-0	0	0	0
25	Davis Lane Jr.		0	1	1	0.0-0	0.0-0	0	0-0	0-0	0	0	0
10	Ben Smiley III		0	0	0	0.0-0	0.0-0	0	0-0	0-0	0	0	1
		Totals	44	34	78	1.0-1	4.0-13	0	1-0	1-0	5	0	2

NOTRE DAME

#	Name	Solo	Ast	Total	Sacks-Yds	TFL-Yds	FF	FR-Yds	Int-Yds	BrUp	Blks	QBH
41	Donovan Hinish	2	2	4	1.0-8	1.0-8	0	0-0	0-0	0	0	1
99	Rylie Mills	1	3	4	0.0-0	0.0-0	0	0-0	0-0	0	0	0
8	Adon Shuler	0	4	4	0.0-0	0.0-0	0	0-0	1-46	0	0	0
15	Leonard Moore	3	0	3	0.0-0	0.0-0	0	0-0	1-6	1	0	1
2	Rod Heard II	3	0	3	0.0-0	0.0-0	1	0-0	0-0	1	0	0
29	Christian Gray	2	1	3	0.0-0	0.0-0	1	0-0	0-0	1	0	0
24	Jack Kiser	2	1	3	1.0-9	1.0-9	0	0-0	0-0	1	0	0
0	Xavier Watts	1	2	3	0.0-0	0.0-0	0	1-0	1-2	1	0	0
3	Jaylen Sneed	1	2	3	0.0-0	0.0-0	0	0-0	0-0	0	0	0
1	Jordan Clark	0	3	3	0.0-0	0.0-0	0	0-0	0-0	0	0	0
9	RJ Oben	0	3	3	0.0-0	0.5-1	0	0-0	0-0	0	0	0
30	Bryce Young	2	0	2	0.0-0	1.0-1	0	0-0	0-0	0	0	0
44	Junior Tuihalamaka	2	0	2	0.0-0	0.0-0	0	0-0	0-0	0	0	0
28	Luke Talich	2	0	2	0.0-0	0.0-0	0	0-0	0-0	0	0	0
37	Max Hurleman	2	0	2	0.0-0	0.0-0	0	1-0	0-0	0	0	0
21	Karson Hobbs	2	0	2	0.0-0	0.0-0	0	0-0	0-0	0	0	0
4	Jaiden Ausberry	1	1	2	0.0-0	0.0-0	0	0-0	0-0	0	0	0
23	Kennedy Urlacher	1	1	2	0.0-0	1.0-1	0	0-0	0-0	0	0	0
40	Joshua Burnham	0	2	2	0.0-0	0.5-0	0	0-0	0-0	0	0	0
27	Kyngstonn Viliamu-Asa	0	2	2	0.0-0	0.0-0	0	0-0	0-0	0	0	0
2	Jayden Harrison	1	0	1	0.0-0	0.0-0	0	0-0	0-0	0	0	0
96	Joseph Vinci	1	0	1	0.0-0	0.0-0	0	0-0	0-0	0	0	0
34	Drayk Bowen	1	0	1	0.0-0	0.0-0	1	0-0	0-0	0	0	0
25	Preston Zinter	1	0	1	0.0-0	0.0-0	0	0-0	0-0	0	0	0





	Totals	36	28	64	2.0-17	5.0-20	2	2-0	3-54	F	0	0
97 Gabriel Rubio		0	1	1	0.0-0	0.0-0	0	0-0	0-0	0	0	0
58 Grant Ristoff		1	0	1	0.0-0	0.0-0	0	0-0	0-0	0	0	0
17 Brenan Vernon		1	0	1	0.0-0	0.0-0	0	0-0	0-0	0	0	0
98 Devan Houstan		1	0	1	0.0-0	0.0-0	0	0-0	0-0	0	0	0
36 Bodie Kahoun		1	0	1	0.0-0	0.0-0	0	0-0	0-0	0	0	0
16 Tae Johnson		1	0	1	0.0-0	0.0-0	0	0-0	0-0	0	0	0



VIRGINIA

NOTRE DAME

Pos	##	OFFENSE	Pos	##	OFFENSE
QB	10	Colandrea, Anthony	WR	1	Greathouse, Jaden
TE	16	Neville, Tyler	WR	10	Mitchell, Kris
WR	2	Greene Jr., Andre	QB	13	Leonard, Riley
WR	4	Tyree, Chris	RB	4	Love, Jeremiyah
RB	5	Pace, Kobe	WR	5	Collins, Beaux
OL	52	Boley, McKale	OL	50	Spindler, Rocco
OL	54	Steen, Blake	OL	54	Knapp, Anthonie
OL	55	Stevens, Brian	OL	59	Wagner, Aamil
OL	71	Nnanna, Ugonna	OL	74	Schrauth, Billy
OL	77	Josey, Noah	OL	78	Coogan, Pat
WR	8	Fields, Malachi	TE	88	Evans, Mitchell
Pos	##	DEFENSE	Pos	##	DEFENSE
DE	15	Bennett Jr., Chico	S	0	Watts, Xavier
DE S	15 20	Bennett Jr., Chico Sanker, Jonas	S S	0 1	Watts, Xavier Clark, Jordan
		•			·
S	20	Sanker, Jonas	S	1	Clark, Jordan
S CB	20 29	Sanker, Jonas Shine, Kempton	S CB	1 15	Clark, Jordan Moore, Leonard
S CB S	20 29 3	Sanker, Jonas Shine, Kempton Thomas, Jr., Corey	S CB LB	1 15 24	Clark, Jordan Moore, Leonard Kiser, Jack
S CB S DB	20 29 3 4	Sanker, Jonas Shine, Kempton Thomas, Jr., Corey Smith, Kendren	S CB LB CB	1 15 24 29	Clark, Jordan Moore, Leonard Kiser, Jack Gray, Christian
S CB S DB LB	20 29 3 4 5	Sanker, Jonas Shine, Kempton Thomas, Jr., Corey Smith, Kendren Robinson, Kam	S CB LB CB	1 15 24 29 34	Clark, Jordan Moore, Leonard Kiser, Jack Gray, Christian Bowen, Drayk
S CB S DB LB	20 29 3 4 5 55	Sanker, Jonas Shine, Kempton Thomas, Jr., Corey Smith, Kendren Robinson, Kam Britton, Anthony	S CB LB CB LB	1 15 24 29 34 40	Clark, Jordan Moore, Leonard Kiser, Jack Gray, Christian Bowen, Drayk Burnham, Joshua
S CB S DB LB DT LB	20 29 3 4 5 55 7	Sanker, Jonas Shine, Kempton Thomas, Jr., Corey Smith, Kendren Robinson, Kam Britton, Anthony Jackson, James	S CB LB CB LB LB	1 15 24 29 34 40 41	Clark, Jordan Moore, Leonard Kiser, Jack Gray, Christian Bowen, Drayk Burnham, Joshua Hinish, Donovan

Virginia

0-Brown, Xavier, 1-Harrison, Suderian, 10-Smiley III, Ben, 11-Jones, Dorian, 13-Brown, Myles, 17-Coleman, TyLyric, 18-Diatta, Michael, 2-Hardy, Caleb, 21-Adams, Keke, 23-Gray, Kevon, 25-Lane Jr., Davis, 25-Jones, Terrell, 26-Davies, Ethan, 27-Baker-Booker, Trent, 28-Vaughn, Noah, 3-Hawthorne, Donte, 30-Minter, Ethan, 31-Gaffney, Micah, 32-Danley, Landon, 38-Sparks, Daniel, 40-Keys, Rob, 41-Bettridge, Will, 42-Cross, Kendall, 44-Wood Jr., Sackett, 51-Furnish, Ty, 6-Wilson, JR, 60-Patterson, Charlie, 68-Witmer, Jack, 7-Muskett, Tony, 8-McDonald, Trey, 81-Bunch, Payton, 82-Wood, Eli, 83-Twitty, Dakota, 85-Hayes, Jewett, 85-Courtney, Kameron, 9-Gibson, Jaden, 96-Carter, Bryce

Notre Dame

0-Colzie, Deion, 10-Thomas, Loghan, 11-Smith, KK, 13-Minich, Ben, 16-Rendell, James, 16-Johnson, Tae, 17-Williams, Cam, 17-Vernon, Brenan, 18-Angeli, Steve, 2-Heard II, Rod, 2-Harrison, Jayden, 20-Williams, Aneyas, 21-Hobbs, Karson, 23-Urlacher, Kennedy, 24-Price, Jadarian, 25-Zinter, Preston, 26-Salerno, Chris, 27-Viliamu-Asa, Kyngstonn, 28-Talich, Luke, 3-Sneed, Jaylen, 30-Young, Bryce, 35-Tafelski, Jake, 36-Kahoun, Bodie, 37-Hurleman, Max, 38-Sherwood, Davis, 39-Monteforte, Rino, 4-Ausberry, Jaiden, 44-Tuihalamaka, Junior, 45-Onyiuke, Kobi, 48-Diomede, Marcello, 55-Terek, Chris, 58-Ristoff, Grant, 59-Sevillano Jr., Sean, 6-Faison, Jordan, 64-Otting, Joe, 72-Pendleton, Sam, 75-Absher, Sullivan, 77-Chan, Ty, 79-Baker, Tosh, 81-Polian, Jack, 83-Thomas, Jayden, 84-Bauman, Kevin, 87-Flanagan, Cooper, 88-Mukam, Armel, 89-Selna, Charlie, 9-Raridon, Eli, 90-Goins, Eric, 92-Yoakam, Zac, 96-Vinci, Joseph, 97-Rubio, Gabriel, 98-Jeter, Mitch, 98-Houstan, Devan



VIRGINIA

			Drive	Started		Drive I	Ended	Consumed		
Team	Qtr	Spot	Time	Obtained	Spot	Time	How lost	PI - Yds	TOP	
UVA	1st	UVA25	13:04	Kickoff	UVA32	11:11	Punt	3 - 7	01:53	
UVA		UVA11	10:16	Punt	UVA46	07:47	Downs	5 - 35	02:29	
UVA		UVA14	05:27	Punt	UVA19	03:56	Punt	3 - 5	01:31	
UVA		UVA17	01:52	Punt	UVA39	14:39	Punt	6 - 22	02:13	
UVA	2nd	UVA15	12:40	Punt	UVA17	11:34	Punt	3 - 2	01:06	
UVA		UND42	11:34	Punt	UND12	10:16	Fumble	4 - 30	01:18	
UVA		UVA25	06:34	Kickoff	UVA32	05:11	Punt	3 - 7	01:23	
UVA		UVA33	03:08	Punt	UVA35	02:23	Interception	3 - 2	00:45	
UVA		UVA25	02:20	Kickoff	UVA31	01:23	Interception	4 - 6	00:57	
UVA		UVA25	00:49	Kickoff	UVA42	00:17	Interception	4 - 17	00:32	
UVA	3rd	UVA45	12:08	Interception	UVA50	10:59	Punt	3 - 5	01:09	
UVA		UVA25	09:38	Kickoff	UND00	07:52	*TOUCHDOWN	5 - 75	01:46	
UVA	4th	UVA05	14:48	Downs	UVA10	12:12	Punt	6 - 5	02:36	
UVA		UVA20	06:00	FieldGoalMissed	UND00	00:18	*TOUCHDOWN	16 - 80	05:42	

Virginia	Q1	Q2	Q3	Q4	H1	H2	Total
Time of possession	07:49	06:22	02:55	08:18	14:11	11:13	25:24
3rd down conversions	1-5	1-5	0-2	4-6	2-10	4-8	6-18
Average field position	UVA17	UVA30	UVA35	UVA13	UVA25	UVA24	UVA25
4th down conversions	0-1	0-0	1-1	1-1	0-1	2-2	2-3

NOTRE DAME

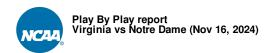
			Drive Sta	rted		Drive E	Ended	Consui	med
Team	Qtr	Spot	Time	Obtained	Spot	Time	How lost	PI - Yds	TOP
UND	1st	UVA25	14:56	Kickoff	UVA00	13:04	*TOUCHDOWN	4 - 25	01:52
UND		UND20	11:11	Punt	UND26	10:16	Punt	3 - 6	00:55
UND		UVA46	07:47	Downs	UVA45	05:27	Punt	3 - 1	02:20
UND		UND37	03:56	Punt	UND44	01:52	Punt	3 - 7	02:04
UND	2nd	UND29	14:39	Punt	UND35	12:40	Punt	3 - 6	01:59
UND		UND12	10:16	Fumble	UVA00	06:34	*TOUCHDOWN	9 - 88	03:42
UND		UND23	05:11	Punt	UND22	03:08	Punt	31	02:03
UND		UVA02	02:23	Interception	UVA00	02:20	*TOUCHDOWN	1 - 2	00:03
UND		UVA32	01:23	Interception	UVA00	00:49	*TOUCHDOWN	3 - 32	00:34
UND		UND50	00:17	Interception	UVA36	00:00	Missed FG	4 - 14	00:17
UND	3rd	UND16	14:55	Kickoff	UVA49	12:08	Interception	7 - 35	02:47
UND		UND12	10:59	Punt	UVA00	09:38	*TOUCHDOWN	3 - 88	01:21
UND		UND23	07:46	Kickoff	UVA05	14:48	Downs	14 - 72	07:58
UND	4th	UVA42	12:12	Punt	UVA18	06:00	Missed FG	12 - 24	06:12
UND		UND25	00:18	Kickoff	UND23	00:00	End of half	12	00:18

Notre Dame	Q1	Q2	Q3	Q4	H1	H2	Total
Time of possession	07:11	08:38	12:05	06:42	15:49	18:47	34:36
3rd down conversions	0-3	0-2	1-4	0-3	0-5	1-7	1-12
Average field position	UND47	UND47	UND17	UND42	UND47	UND27	UND40
4th down conversions	0-0	0-0	1-2	2-2	0-0	3-4	3-4



			Drive	Started		Drive I	Ended	Consumed		
Team	Qtr	Spot	Time	Obtained	Spot	Time	How lost	PI - Yds	TOP	
UND	1st	UVA25	14:56	Kickoff	UVA00	13:04	*TOUCHDOWN	4 - 25	01:52	
UVA		UVA25	13:04	Kickoff	UVA32	11:11	Punt	3 - 7	01:53	
UND		UND20	11:11	Punt	UND26	10:16	Punt	3 - 6	00:55	
UVA		UVA11	10:16	Punt	UVA46	07:47	Downs	5 - 35	02:29	
UND		UVA46	07:47	Downs	UVA45	05:27	Punt	3 - 1	02:20	
UVA		UVA14	05:27	Punt	UVA19	03:56	Punt	3 - 5	01:31	
UND		UND37	03:56	Punt	UND44	01:52	Punt	3 - 7	02:04	
UVA		UVA17	01:52	Punt	UVA39	14:39	Punt	6 - 22	02:13	
UND	2nd	UND29	14:39	Punt	UND35	12:40	Punt	3 - 6	01:59	
UVA		UVA15	12:40	Punt	UVA17	11:34	Punt	3 - 2	01:06	
UVA		UND42	11:34	Punt	UND12	10:16	Fumble	4 - 30	01:18	
UND		UND12	10:16	Fumble	UVA00	06:34	*TOUCHDOWN	9 - 88	03:42	
UVA		UVA25	06:34	Kickoff	UVA32	05:11	Punt	3 - 7	01:23	
UND		UND23	05:11	Punt	UND22	03:08	Punt	31	02:03	
UVA		UVA33	03:08	Punt	UVA35	02:23	Interception	3 - 2	00:45	
UND		UVA02	02:23	Interception	UVA00	02:20	*TOUCHDOWN	1 - 2	00:03	
UVA		UVA25	02:20	Kickoff	UVA31	01:23	Interception	4 - 6	00:57	
UND		UVA32	01:23	Interception	UVA00	00:49	*TOUCHDOWN	3 - 32	00:34	
UVA		UVA25	00:49	Kickoff	UVA42	00:17	Interception	4 - 17	00:32	
UND		UND50	00:17	Interception	UVA36	00:00	Missed FG	4 - 14	00:17	
UND	3rd	UND16	14:55	Kickoff	UVA49	12:08	Interception	7 - 35	02:47	
UVA		UVA45	12:08	Interception	UVA50	10:59	Punt	3 - 5	01:09	
UND		UND12	10:59	Punt	UVA00	09:38	*TOUCHDOWN	3 - 88	01:21	
UVA		UVA25	09:38	Kickoff	UND00	07:52	*TOUCHDOWN	5 - 75	01:46	
UND		UND23	07:46	Kickoff	UVA05	14:48	Downs	14 - 72	07:58	
UVA	4th	UVA05	14:48	Downs	UVA10	12:12	Punt	6 - 5	02:36	
UND		UVA42	12:12	Punt	UVA18	06:00	Missed FG	12 - 24	06:12	
UVA		UVA20	06:00	FieldGoalMissed	UND00	00:18	*TOUCHDOWN	16 - 80	05:42	
UND		UND25	00:18	Kickoff	UND23	00:00	End of half	12	00:18	





X2

1st Quarter

Notre Dame wins toss and defers; UVA will receive; UND will defend South end-zone.

(15:00) #90 E.Goins kickoff 50 yards to the UVA15 muffed by #4 C.Tyree at UVA15 recovered by UND #37 M.Hurleman at UVA25, End Of Play.

Notre Dame drive starts at 14:56

1-10 UVA25 (14:53) Shotgun #4 J.Love rush middle for 10 yards gain to the UVA15 (#20 J.Sanker), 1ST DOWN.

1-10 UVA15 (14:24) No Huddle-Shotgun #13 R.Leonard rush left for 4 yards gain to the UVA11 (#4 K.Smith), out of bounds. 2-6 UVA11 (13:50) No Huddle-Shotgun #13 R.Leonard rush middle for 2 yards gain to the UVA09 (#5 K.Robinson).

UVA11 (13:50) No Huddle-Shotgun #13 R.Leonard rush middle for 2 yards gain to the UVA09 (#5 K.Robinson).
 UVA09 (13:12) No Huddle-Shotgun #13 R.Leonard pass incomplete short middle to #5 B.Collins thrown to UVA00 PENALTY UVA

Roughing The Passer (#5 K.Robinson) 5 yards from UVA09 to UVA04, 1ST DOWN. NO PLAY.

1-G UVA04 (13:09) No Huddle-Shotgun #4 J.Love rush right for 4 yards gain to the UVA00 TOUCHDOWN, clock 13:04.

UVA03 #98 M.Jeter kick attempt good (H: #26 C.Salerno, LS: #39 R.Monteforte) Virginia 0, Notre Dame 7.

4 plays, 25 yards, 01:52

(13:04) Timeout.

(13:04) #90 E.Goins kickoff 64 yards to the UVA01 fair catch by #4 C.Tyree at UVA01.

Virginia drive starts at 13:04

- 1-10 UVA25 (13:04) Shotgun #10 A.Colandrea pass complete short right to #16 T.Neville caught at UVA24, for 3 yards to the UVA28 (#15 L.Moore).
- 2-7 UVA28 (12:33) Shotgun #5 K.Pace rush middle for 3 yards gain to the UVA31 (#41 D.Hinish).
- 3-4 UVA31 (11:58) No Huddle-Shotgun #10 A.Colandrea rush left for 1 yard gain to the UVA32 (#29 C.Gray).
- 4-3 UVA32 (11:20) #38 D.Sparks punt 51 yards to the UND17 #37 M.Hurleman return 3 yards to the UND20 (#5 K.Robinson; #20 J.Sanker), out of bounds.

3 plays, 7 yards, 01:53

Notre Dame drive starts at 11:11

- (11:11) Timeout.
- 1-10 UND20 (11:11) Shotgun #13 R.Leonard pass incomplete short middle thrown to UND20 broken up by #18 M.Diatta QB hurried by #90 J.Carter.
- 2-10 UND20 (11:07) No Huddle-Shotgun #4 J.Love rush middle for 6 yards gain to the UND26 (#7 J.Jackson; #82 K.Butler).
- 3-4 UND26 (10:31) No Huddle-Shotgun #13 R.Leonard pass incomplete short right to #5 B.Collins thrown to UND35 broken up by #9 J.Jackson.
- 4-4 UND26 (10:28) #16 J.Rendell punt 64 yards to the UVA10 #26 E.Davies return 1 yard to the UVA11 (#2 J.Harrison).

 3 plays, 6 yards, 00:55

Virginia drive starts at 10:16

- 1-10 UVA11 (10:14) Shotgun #10 A.Colandrea pass complete short middle to #8 M.Fields caught at UVA19, for 27 yards to the UVA38 P1 (#8 A.Shuler; #1 J.Clark), 1ST DOWN.
- 1-10 UVA38 PENALTY UVA False Start (#26 E.Davies) 5 yards from UVA38 to UVA33. NO PLAY.
- 1-15 UVA33 (09:21) No Huddle-Shotgun #10 A.Colandrea pass incomplete deep left to #4 C.Tyree thrown to UND11.
- 2-15 UVA33 (09:14) No Huddle-Shotgun #0 X.Brown rush left for 1 yard loss to the UVA32 (#30 B.Young).
- 3-16 UVA32 (08:35) No Huddle-Shotgun #10 A.Colandrea rush middle for 14 yards gain to the UVA46 (#0 X.Watts).
- 4-2 UVA46 (07:50) Shotgun #10 A.Colandrea pass incomplete short right to #16 T.Neville thrown to UVA50 broken up by #24 J.Kiser, TURNOVER ON DOWNS.

5 plays, 35 yards, 02:29

Notre Dame drive starts at 07:47

- (07:47) Timeout.
- 1-10 UVA46 (07:47) Shotgun #4 J.Love rush middle for 5 yards gain to the UVA41 (#20 J.Sanker; #3 C.Thomas, Jr.) PENALTY UND Holding (#78 P.Coogan) 10 yards from UVA46 to UND44. NO PLAY.
- 1-20 UND44 (07:27) No Huddle-Shotgun #13 R.Leonard rush right for 1 yard loss to the UND43 (#29 K.Shine).
- 2-21 UND43 (06:50) No Huddle-Shotgun #13 R.Leonard rush right for 5 yards gain to the UND48 (#5 K.Robinson), out of bounds.
- 3-16 UND48 (06:12) No Huddle-Shotgun #13 R.Leonard pass complete short middle to #88 M.Evans caught at UVA48, for 7 yards to the UVA45 (#3 C.Thomas, Jr.).
- 4-9 UVA45 (05:32) #16 J.Rendell punt 31 yards to the UVA14 fair catch by #26 E.Davies at UVA14. 3 plays, 1 yards, 02:20

Virginia drive starts at 05:27

- 1-10 UVA14 (05:27) #5 K.Pace rush left for 2 yards gain to the UVA16 (#9 R.Oben; #24 J.Kiser).
- 2-8 UVA16 (04:54) No Huddle-Shotgun #5 K.Pace rush middle for 3 yards gain to the UVA19 (#40 J.Burnham; #3 J.Sneed).
- 3-5 UVA19 (04:13) No Huddle-Shotgun #10 A.Colandrea pass incomplete short right to #16 T.Neville thrown to UVA23 broken up by #0 X.Watts QB hurried by #41 D.Hinish.
- 4-5 UVA19 (04:07) #38 D.Sparks punt 41 yards to the UND40 #37 M.Hurleman return for loss of 3 yards to the UND37 (#20 J.Sanker; #81 P.Bunch).

3 plays, 5 yards, 01:31

Notre Dame drive starts at 03:56

- (03:56) Timeout.
- 1-10 UND37 (03:54) Shotgun #24 J.Price rush middle for 3 yards gain to the UND40 (#5 K.Robinson).
- 2-7 UND40 (03:22) No Huddle-Shotgun #13 R.Leonard pass incomplete short right to #5 B.Collins thrown to UVA47 PENALTY UND Holding (#9 E.Raridon) 10 yards from UND40 to UND30. NO PLAY.
- 2-17 UND30 (03:18) No Huddle-Shotgun #13 R.Leonard pass complete short right to #10 K.Mitchell caught at UND34, for 4 yards to the UND34 (#4 K.Smith).
- 3-13 UND34 (02:40) No Huddle-Shotgun #13 R.Leonard pass complete short middle to #20 A.Williams caught at UND38, for 10 yards to the UND44 (#3 C.Thomas, Jr.).
- 4-3 UND44 (02:00) #16 J.Rendell punt 46 yards to the UVA10 #26 E.Davies return 7 yards to the UVA17 (#96 J.Vinci). 3 plays, 7 yards, 02:04

Virginia drive starts at 01:52

- 1-10 UVA17 (01:50) Shotgun #10 A.Colandrea rush middle for 6 yards gain to the UVA23 (#44 J.Tuihalamaka).
- 2-4 UVA23 (01:34) No Huddle-Shotgun #0 X.Brown rush left for 0 yards to the UVA23 (#97 G.Rubio; #41 D.Hinish).





UVA23 (00:58) No Huddle-Shotgun #10 A.Colandrea pass complete short right to #83 D.Twitty caught at UVA27, for 12 yards to the P2 UVA35 (#29 C.Gray; #0 X.Watts), 1ST DOWN.

1-10 UVA35 (#29 C.Gray; #0 X.Watts), 1ST DOWN.

1-10 UVA35 (00:38) No Huddle-Shotgun #0 X.Brown rush middle for 4 yards gain to the UVA39 (#44 J.Tuihalamaka).

		Time		1st D	owns		Conve	ersions					
Summary	Score	Poss	R	Р	X	Т	3rd	4td	Rushing	Passing	Penalties		
Virginia	0	07:49	0	2	0	2	1-4	0-1	9-32	3-6-0-42	2-10		
Notre Dame	7	07:11	1	0	1	2	0-3	0-0	8-33	3-5-0-21	2-20		



FIRST QUARTER	UVA	UND
Score	0	7
FIRST DOWNS	2	2
RUSHES-YARDS (NET)	9-32	8-33
PASSING YDS (NET)	42	21
Passes Cmp-Att-Int	3-6-0	3-5-0
TOTAL OFFENSE PLAYS-YARDS	15-74	13-54
Fumble Returns-Yards	0-0	0-0
Punt Returns-Yards	2-8	2-0
Kickoff Returns-Yards	1-10	0-0
Interception Returns-Yards	0-0	0-0
Punts (Number-Avg)	2-46.0	3-47.0
Fumbles-Lost	1-1	0-0
Penalties-Yards	2-10	2-20
Possession Time	07:49	07:11
Third-Down Conversions	1 of 4	0 of 3
Fourth-Down Conversions	0 of 1	0 of 0
Red-Zone Scores-Chances	0-0	1-1
VIRGINIA	NOTRE DAMI	=

VIRGINIA											
Rushing	No.	Gain	Loss	Net	TD	Lg	Avg				
Anthony Colandrea	3	21	0	21	0	14	7.0				
Kobe Pace	3	8	0	8	0	3	2.7				
Xavier Brown	3	4	1	3	0	4	1.0				
Passing	C-A-I	Υ	'ds	TD	Long	g	Sack				
Anthony Colandrea	3-6-0		42	0	27		0				
Receiving	TAR	No.	Yards	s YA	C	TD	Long				
Malachi Fields	1	1	27	19	9	0	27				
Dakota Twitty	1	1	12	8		0	12				
Tyler Neville	3	1	3	4		0	3				
Chris Tyree	1	0	0	0		0	0				
Punting	No.	Yds	Avg	Lon	g	In20	ТВ				
Daniel Sparks	2	92	46.0	51		0	0				
Daniel Sparks Punt Returns	2 No .	92	46.0 Yards		ΓD	-	0 . ong				
•		92		1		-					
Punt Returns	No.	92	Yards	1	ΓD	L	.ong				
Punt Returns Ethan Davies	No.	92	Yards 8		Γ D 0	L	ong 7				
Punt Returns Ethan Davies Kick Returns	No. 2 No.		Yards 8 Yards	1	Γ D 0 Γ D	L	ong 7				
Punt Returns Ethan Davies Kick Returns Chris Tyree	No. 2 No. 1		Yards 8 Yards	1	0 FD 0	L	ong 7 ong 10				
Punt Returns Ethan Davies Kick Returns Chris Tyree Tackles	No. 2 No. 1 UA-A	Δ.	Yards 8 Yards 10 Total	1	O O O O Sacks	L	.ong 7 .ong 10 TFL				
Punt Returns Ethan Davies Kick Returns Chris Tyree Tackles Kam Robinson	No. 2 No. 1 UA-7	Δ.	Yards 8 Yards 10 Total 4	1	O O O O O O O O O O O O O O O O O O O	L	ong 7 ong 10 TFL 0.0				
Punt Returns Ethan Davies Kick Returns Chris Tyree Tackles Kam Robinson Jonas Sanker	No. 2 No. 1 UA-A 3-1 1-2	Δ	Yards 8 Yards 10 Total 4 3	1	0 FD 0 Sacks 0.0 0.0	L	.ong 7 .ong 10 TFL 0.0 0.0				

	NO	OTRE	DAME				
Rushing	No.	Gain	Loss	Net	TD	Lg	Avg
Jeremiyah Love	3	20	0	20	1	10	6.7
Riley Leonard	4	11	1	10	0	5	2.5
Jadarian Price	1	3	0	3	0	3	3.0
Passing	C-A-I	١	/ds	TD	Lon	g	Sack
Riley Leonard	3-5-0		21	0	10		0
Receiving	TAR	No.	Yard	s Y	AC	TD	Long
Aneyas Williams	1	1	10	(3	0	10
Mitchell Evans	1	1	7	3	3	0	7
Kris Mitchell	1	1	4	()	0	4
Beaux Collins	1	0	0	()	0	0
Punting	No.	Yds	Avg	Loi	ng	In20	ТВ
James Rendell	3	141	47.0	64	1	3	0
Punt Returns	No.		Yards	,	TD	L	.ong
Max Hurleman	2		0		0		3
Kick Returns	No.		Yards		TD	L	.ong
Tackles	UA-	A	Total		Sacks	;	TFL
Christian Gray	1-1		2		0.0		0.0
Donovan Hinish	1-1		2		0.0		0.0
Junior Tuihalamaka	2-0		2		0.0		0.0
Xavier Watts	1-1		2		0.0		0.0

1st 13:04 UND - #4 J.Love 4 yd rush (#98 M.Jeter kick), 4-25, 01:52

0-7

V-H



Date: Nov 16, 2024 Site: Notre Dame, Indiana

Stadium: Notre Dame Stadium Attendance: 77622

2nd Quarter

- UVA39 (14:58) Shotgun #8 M.Fields pass incomplete deep middle to #83 D.Twitty thrown to UND35 broken up by #2 R.Heard II. 2-6
- 3-6 UVA39 (14:52) No Huddle-Shotgun #10 A.Colandrea pass incomplete short left to #4 C.Tyree thrown to UVA43.
- 4-6 UVA39 (14:48) #38 D.Sparks punt 33 yards to the UND28 #37 M.Hurleman return 1 yard to the UND29 (#25 T.Jones; #4 K.Smith).

6 plays, 22 yards, 02:13

Notre Dame drive starts at 14:39

- 1-10 UND29 (14:37) Shotgun #4 J.Love rush middle for 5 yards gain to the UND34 (#18 M.Diatta).
- UND34 (14:03) No Huddle-Shotgun #4 J.Love rush middle for 10 yards loss to the UND24 (#20 J.Sanker).
- 3-15 UND24 (13:08) No Huddle-Shotgun #13 R.Leonard pass complete short middle to #6 J.Faison caught at UND28, for 11 yards to the UND35 (#15 C.Bennett Jr.).
- #3 C.Thomas, Jr. injured on the play.

(12:55) Timeout.

UND35 (12:49) #16 J.Rendell punt 50 yards to the UVA15 muffed by #26 E.Davies at UVA15 recovered by UVA #26 E.Davies at UVA15, End Of Play.

3 plays, 6 yards, 01:59

Virginia drive starts at 12:40

- 1-10 UVA15 PENALTY UVA False Start (#71 U.Nnanna) 5 yards from UVA15 to UVA10. NO PLAY.
- 1-15 UVA10 (12:40) No Huddle-Shotgun #0 X.Brown rush middle for 3 yards gain to the UVA13 (#4 J.Ausberry).
- 2-12 UVA13 (12:20) No Huddle-Shotgun #10 A.Colandrea pass incomplete short right to #0 X.Brown thrown to UVA10.
- 3-12 UVA13 (12:17) No Huddle-Shotgun #0 X.Brown rush middle for 4 yards gain to the UVA17 (#27 K.Viliamu-Asa; #3 J.Sneed). (11:40) #38 D.Sparks punt 41 yards to the UND42 muffed by #37 M.Hurleman at UND42 recovered by UVA #20 J.Sanker at 4-8 UVA17

UND42, End Of Play.

3 plays, 2 yards, 01:06

- Virginia drive starts at 11:34 1-10 UND42 (11:34) Shotgun #10 A.Colandrea pass incomplete deep right to #8 M.Fields thrown to UND10.
- 2-10 UND42 (11:29) No Huddle-Shotgun #0 X.Brown rush left for 15 yards gain to the UND27 (#2 R.Heard II), out of bounds, 1ST R3 DOWN.
- 1-10 UND27 (11:08) No Huddle-Shotgun #0 X.Brown rush left for 1 yard gain to the UND26 (#27 K.Viliamu-Asa; #1 J.Clark)
- UND26 (10:29) No Huddle-Shotgun #5 K.Pace rush right for 14 yards gain to the UND12 fumbled by #5 K.Pace at UND12 forced by 2-9 #2 R.Heard II recovered by UND #0 X.Watts at UND12, End Of Play.

Notre Dame drive starts at 10:16

- 1-10 UND12 (10:16) Shotgun #4 J.Love rush left for 8 yards gain to the UND20 (#7 J.Jackson; #30 E.Minter).
- UND20 (09:51) No Huddle-Shotgun #4 J.Love rush middle for 3 yards gain to the UND23 (#82 K.Butler; #5 K.Robinson), 1ST R3 DOWN.

4 plays, 30 yards, 01:18

- 1-10 UND23 (09:24) No Huddle-Shotgun #13 R.Leonard pass complete short left to #88 M.Evans caught at UND25, for 3 yards to the UND26 (#20 J.Sanker), out of bounds.
- #7 J.Jackson injured on the play.
- (09:09) Timeout. UND26 (09:01) Shotgun #24 J.Price rush middle for 20 yards gain to the UND46 (#20 J.Sanker), 1ST DOWN, PENALTY UVA RX5 Holding (#18 M.Diatta) 10 yards from UND46 to UVA44, 1ST DOWN.
- 1-10 UVA44 (08:43) Shotgun #13 R.Leonard pass complete short middle to #1 J.Greathouse caught at UVA37, for 17 yards to the P6 UVA27 (#18 M.Diatta), 1ST DOWN.
- #1 J.Greathouse injured on the play.
 - (08:30) Timeout.
- 1-10 UVA27 (08:23) Shotgun #13 R.Leonard pass complete short left to #2 J.Harrison caught at UVA29, for 8 yards to the UVA19 (#29 K.Shine), out of bounds.
- 2-2 UVA19 (07:55) No Huddle-Shotgun #13 R.Leonard pass complete short left to #10 K.Mitchell caught at UVA14, for 8 yards to the P7 UVA11 (#9 J.Jackson; #20 J.Sanker), 1ST DOWN.
- 1-10 UVA11 (07:14) No Huddle-Shotgun #4 J.Love rush middle for 3 yards gain to the UVA08 (#4 K.Smith).
- 2-7 UVA08 (06:37) No Huddle-Shotgun #13 R.Leonard pass complete short middle to #2 J.Harrison caught at UVA01, for 8 yards to P8 the UVA00 TOUCHDOWN, clock 06:34, 1ST DOWN.
 - UVA03 #98 M.Jeter kick attempt good (H: #26 C.Salerno, LS: #39 R.Monteforte)

Virginia 0, Notre Dame 14.

9 plays, 88 yards, 03:42 (06:34) #90 E.Goins kickoff 65 yards to the UVA00, Touchback.

Virginia drive starts at 06:34

- 1-10 UVA25 (06:32) Shotgun #10 A.Colandrea pass incomplete short right to #4 C.Tyree thrown to UVA21.
- 2-10 UVA25 (06:29) No Huddle-Shotgun #10 A Colandrea pass complete short middle to #16 T Neville caught at UVA23, for 3 yards to the UVA28 (#9 R.Oben; #99 R.Mills)
- UVA28 (05:49) No Huddle-Shotgun #10 A.Colandrea pass complete short left to #16 T.Neville caught at UVA32, for 4 yards to the UVA32 (#2 R.Heard II).
- 4-3 UVA32 (05:16) #38 D.Sparks punt 45 yards to the UND23 fair catch by #37 M.Hurleman at UND23.

3 plays, 7 yards, 01:23

Notre Dame drive starts at 05:11

- 1-10 UND23 (05:11) Shotgun #13 R.Leonard pass incomplete deep right to #6 J.Faison thrown to UVA35 broken up by #29 K.Shine.
- 2-10 UND23 (05:04) No Huddle-Shotgun #13 R.Leonard sacked for loss of 1 yard to the UND22 (#20 J.Sanker)
- (04:23) No Huddle-Shotgun #13 R.Leonard pass complete deep middle to #2 J.Harrison caught at UND50, for 78 yards to 3-11 UND22 the UVA00 TOUCHDOWN nullified by penalty, clock 04:13 PENALTY UND Personal Foul (#78 P.Coogan) 11 yard from UND22 to UND11. NO PLAY.
- 3-22 UND11 (04:13) Shotgun #13 R.Leonard pass complete short left to #5 B.Collins caught at UND09, for 16 yards to the UND27 (#11 D.Jones)
- UND27 (03:19) Shotgun #6 J.Faison rush left for 73 yards gain to the UVA00 TOUCHDOWN nullified by penalty, clock 03:19 PENALTY UND Illegal Formation 5 yards from UND27 to UND22. NO PLAY. (03:19) Timeout by UND.



P4

R5

4-11 UND22 (03:16) #16 J.Rendell punt 47 yards to the UVA31 #26 E.Davies return 2 yards to the UVA31 fumbled by #26 E.Davies at UVA31 forced by #34 D.Bowen recovered by UVA #23 K.Gray at UVA33, End Of Play.

3 plays, -1 yards, 02:03

Virginia drive starts at 03:08

- 1-10 UVA33 (03:05) Shotgun #10 A.Colandrea pass incomplete short middle to #8 M.Fields thrown to UVA37 broken up by #15 L.Moore.
- 2-10 UVA33 (03:05) No Huddle-Shotgun #10 A.Colandrea rush middle for 2 yards gain to the UVA35 (#41 D.Hinish; #99 R.Mills).
- 3-8 UVA35 (02:34) No Huddle-Shotgun #10 A.Colandrea pass intercepted by #8 A.Shuler at UVA48 #8 A.Shuler return 46 yards to the UVA02 (#0 X.Brown).

3 plays, 2 yards, 00:45

Notre Dame drive starts at 02:23

1-G UVA02 (02:23) Shotgun #13 R.Leonard pass complete short middle to #87 C.Flanagan caught at UVA00, for 2 yards to the UVA00 TOUCHDOWN, clock 02:20.

UVA03 #98 M.Jeter kick attempt good (H: #26 C.Salerno, LS: #39 R.Monteforte).

Virginia 0, Notre Dame 21.

1 plays, 2 yards, 00:03

(02:20) #90 E.Goins kickoff 65 yards to the UVA00, Touchback.

Virginia drive starts at 02:20

- 1-10 UVA25 (02:17) Shotgun #10 A.Colandrea pass complete short left to #1 S.Harrison caught at UVA24, for 4 yards to the UVA29 (#30 B.Young).
- 2-6 UVA29 (01:58) No Huddle-Shotgun #10 A.Colandrea pass incomplete short right to #2 A.Greene Jr. thrown to UVA42 broken up by #29 C.Gray.

(01:56) Timeout.

- 3-6 UVA29 (01:56) Shotgun #10 A.Colandrea pass complete short middle to #8 M.Fields caught at UVA41, for 12 yards to the UVA41 (#15 L.Moore), 1ST DOWN.
- 1-10 UVA41 (01:41) No Huddle-Shotgun #10 A.Colandrea pass incomplete short left thrown to UND48 PENALTY UVA Holding (#54 B.Steen) 10 yards from UVA41 to UVA31. NO PLAY.
- 1-20 UVA31 (01:35) No Huddle-Shotgun #10 A.Colandrea pass intercepted by #15 L.Moore at UVA38 #15 L.Moore return 6 yards to the UVA32 (#82 E.Wood).

Notre Dame drive starts at 01:23

- 1-10 UVA32 (01:23) Shotgun #13 R.Leonard pass complete short right to #88 M.Evans caught at UVA26, for 8 yards to the UVA24 (#9 J.Jackson), out of bounds.
- 2-2 UVA24 (01:18) No Huddle-Shotgun #13 R.Leonard pass complete short left to #20 A.Williams caught at UVA19, for 8 yards to the P9 UVA16 (#32 L.Danley; #20 J.Sanker), 1ST DOWN.
- 1-10 UVA16 (01:00) No Huddle-Shotgun #13 R.Leonard pass complete short right to #88 M.Evans caught at UVA05, for 16 yards to the P10 UVA00 TOUCHDOWN, clock 00:49, 1ST DOWN.

4 plays, 6 yards, 00:57

UVA03 #98 M.Jeter kick attempt good (H: #26 C.Salerno, LS: #39 R.Monteforte).

Virginia 0, Notre Dame 28.

3 plays, 32 yards, 00:34

(00:49) Timeout.

(00:49) #90 E.Goins kickoff 64 yards to the UVA01 fair catch by #4 C.Tyree at UVA01.

Virginia drive starts at 00:49

- 1-10 UVA25 (00:45) Shotgun #0 X.Brown rush right for 13 yards gain to the UVA38 (#3 J.Sneed), 1ST DOWN.
- 1-10 UVA38 (00:33) No Huddle-Shotgun #10 A.Colandrea pass incomplete deep left to #4 C.Tyree thrown to UND25.
- 2-10 UVA38 (00:29) No Huddle-Shotgun #10 A.Colandrea pass complete short right to #8 M.Fields caught at UVA38, for 4 yards to the UVA42 (#24 J.Kiser).
 (00:23) Timeout by UVA.
- 3-6 UVA42 (00:21) Shotgun #10 A.Colandrea pass intercepted by #0 X.Watts at UND48 #0 X.Watts return 2 yards to the UND50 (#8 M.Fields).

 4 plays, 17 yards, 00:32

Notre Dame drive starts at 00:17

1-10 UND50 (00:17) Shotgun #13 R.Leonard pass complete short right to #83 J.Thomas caught at UVA44, for 7 yards to the UVA43 (#4 K.Smith), out of bounds.

2-3 UVA43 (00:07) No Huddle-Shotgun #13 R.Leonard pass complete short right to #83 J.Thomas caught at UVA38, for 7 yards to the P1 UVA36 (#11 D.Jones), out of bounds, 1ST DOWN.

1-10 UVA36 (00:07) Shotgun #13 R.Leonard pass incomplete deep right to #88 M.Evans thrown to UVA07 broken up by #32 L.Danley. #20 J.Sanker injured on the play.

2-10 UVA36 (00:01) #48 M.Diomede field goal attempt from 54 yards NO GOOD (H: #26 C.Salerno, LS: #39 R.Monteforte), clock 00:00. 4 plays, 14 yards, 00:17

		Time		1st Downs			Conve	ersions			
Summary	Score	Poss	R	Р	X	Т	3rd	4td	Rushing	Passing	Penalties
Virginia	0	06:22	2	1	0	3	1-6	0-0	7-52	5-16-3-27	3-25
Notre Dame	21	08:38	2	6	1	9	0-2	0-0	7-28	13-15-0-119	2-16



0-14

0-21

SECOND QUARTER									UVA				UND		
Score									0				21		
FIRST DOWNS									3				9		
RUSHES-YARDS (NE	Τ)								7-52				7-28		
PASSING YDS (NET)									27				119		
Passes Cmp-Att-Int								5	-16-3				13-15	-0	
TOTAL OFFENSE PL	AYS-YAF	RDS						2	23-79				22-14	7	
Fumble Returns-Yards									0-0				0-0		
Punt Returns-Yards									2-2				2-1		
Kickoff Returns-Yards									0-0				0-0		
Interception Returns-Y	ards								0-0				3-54		
Punts (Number-Avg)								3	-39.7				2-48.	5	
Fumbles-Lost									3-1				1-1		
Penalties-Yards									3-25				2-16		
Possession Time								(06:22				08:38	3	
Third-Down Conversion	ns							1	of 6				0 of 2	2	
Fourth-Down Conversion	ons							(of 0				0 of 0)	
Red-Zone Scores-Char	nces								0-0				3-3		
		VIRG	INIA						N	OTRE	DAME				
Rushing	No.	Gain	Loss	Net	TD	Lg	Avg	Rushing	No.	Gain	Loss	Net	TD	Lg	Α١
Xavier Brown	5	36	0	36	0	15	7.2	Jadarian Price	1	20	0	20	0	20	20
Kobe Pace	1	14	0	14	0	14	14.0	Jeremiyah Love	5	19	10	9	0	8	1.
Anthony Colandrea	1	2	0	2	0	2	2.0	Riley Leonard	1	0	1	-1	0	0	-1.
Passing	C-A-	l	Yds	TD	Lon	g	Sack	Passing	C-A	\-l	Yds	TD	Lon	g	Sac
Anthony Colandrea	5-15-	3	27	0	12		0	Riley Leonard	13-1	5-0	119	3	17	•	1
Malachi Fields	0-1-0)	0	0	0		0								
Receiving	TAR	No.	Yards	YA	AC	TD	Long	Receiving	TAR	No.	Yards	YA	C	TD	Lon
Malachi Fields	5	2	16	4	1	0	12	Mitchell Evans	4	3	27	8	}	1	16
Tyler Neville	3	2	7	Ę	5	0	4	Jayden Harrison	2	2	16	1	1	1	8
Suderian Harrison	1	1	4	Ę	5	0	4	Jayden Thomas	2	2	14	3	3	0	7
Dakota Twitty	1	0	0	()	0	0	Jaden Greathouse	1	1	17	10	0	0	17
Punting	No.	Yds	Avg	Lor	ng	In20	ТВ	Punting	No.	Yds	Avg	Lor	ng	In20	TI
Daniel Sparks	3	119	39.7	45	5	0	0	James Rendell	2	97	48.5	50)	1	0
Punt Returns	No.		Yards		TD		Long	Punt Returns	No.		Yards	•	TD	L	ong
Ethan Davies	2		2		0		2	Max Hurleman	2		1		0		1
Kick Returns	No.		Yards		TD		Long	Kick Returns	No.		Yards		TD	L	ong
Tackles	UA-A	4	Total	,	Sacks		TFL	Tackles	UA	-A	Total		Sacks		TFL
Jonas Sanker	4-2		6		1.0		2.0	Rod Heard II	3-	0	3		0.0		0.0
Kendren Smith	2-1		3		0.0		0.0	Jaylen Sneed	1-	1	2		0.0		0.0
Dorian Jones	2-0		2		0.0		0.0	Kyngstonn Viliamu-As	sa 0-	2	2		0.0		0.0
larmarian laskaan	1-1		0							^	0		0.0		0.0
Jermarian Jackson	1-1		2		0.0		0.0	Rylie Mills	0-	2	2		0.0		0.0



2nd 02:20 UND - #87 C.Flanagan 2 yd pass from #13 R.Leonard (#98 M.Jeter kick), 1-2, 00:03

2nd 00:49 UND - #88 M.Evans 16 yd pass from #13 R.Leonard (#98 M.Jeter kick), 3-32, 00:34

Attendance: 77622

RR

R19

3rd Quarter

(15:00) #38 D.Sparks kickoff 65 yards to the UND00 #2 J.Harrison return 16 yards to the UND16 (#44 S.Wood Jr.).

Notre Dame drive starts at 14:55

- 1-10 UND16 (14:55) Shotgun #13 R.Leonard pass incomplete short left to #10 K.Mitchell thrown to UND17.
- 2-10 UND16 (14:49) No Huddle-Shotgun #13 R.Leonard pass complete short middle to #6 J.Faison caught at UND24, for 14 yards to the P12 UND30 (#4 K.Smith), 1ST DOWN.
- 1-10 UND30 (14:27) No Huddle-Shotgun #4 J.Love rush left for 8 yards gain to the UND38 (#29 K.Shine), out of bounds
- UND38 (14:02) No Huddle-Shotgun #13 R.Leonard rush middle for 6 yards gain to the UND44, End Of Play, 1ST DOWN. 2-2 R13
- 1-10 UND44 (13:25) No Huddle-Shotgun #13 R.Leonard pass complete short left to #4 J.Love caught at UND39, for 2 yards to the UND46 (#8 T.McDonald).
- 2-8 UND46 (12:49) No Huddle-Shotgun #24 J.Price rush left for 5 yards gain to the UVA49 (#9 J.Jackson).
- UVA49 (12:12) No Huddle-Shotgun #13 R.Leonard pass intercepted by #8 T.McDonald at UVA45, End Of Play. 3-3

7 plays, 35 yards, 02:47

Virginia drive starts at 12:08

- (12:08) Timeout.
- 1-10 UVA45 (12:05) Shotgun #0 X.Brown rush right for 2 yards gain to the UVA47 (#15 L.Moore), out of bounds.
- (11:35) No Huddle-Shotgun #7 T.Muskett pass complete short middle to #4 C.Tyree caught at UVA44, for 3 yards to the 2-8 UVA47 UVA50 (#8 A.Shuler; #4 J.Ausberry).
- 3-5 UVA50 (11:10) No Huddle-Shotgun #7 T.Muskett pass incomplete short left to #0 X.Brown thrown to UND44 QB hurried by #15 L.Moore.
- UVA50 (11:07) #38 D.Sparks punt 37 yards to the UND13 #37 M.Hurleman return for loss of 1 yard to the UND12 (#25 D.Lane Jr.; 4-5 #81 P.Bunch).

3 plays, 5 yards, 01:09

Notre Dame drive starts at 10:59

- 1-10 UND12 (10:59) Shotgun #24 J.Price rush middle for 8 yards gain to the UND20 (#20 J.Sanker).
- (10:26) No Huddle-Shotgun #4 J.Love rush middle for 4 yards gain to the UND24 (#55 A.Britton), 1ST DOWN. UND20 R14
- 1-10 UND24 (09:48) No Huddle-Shotgun #4 J.Love rush middle for 76 yards gain to the UVA00 TOUCHDOWN, clock 09:38, 1ST DOWN. R15 UVA03 #92 Z.Yoakam kick attempt good (H: #26 C.Salerno, LS: #39 R.Monteforte).

Virginia 0, Notre Dame 35.

3 plays, 88 yards, 01:21

(09:38) Timeout.

(09:38) #90 E.Goins kickoff 65 vards to the UVA00. Touchback.

Virginia drive starts at 09:38

- 1-10 UVA25 (09:38) Shotgun #7 T.Muskett pass incomplete deep right to #8 M.Fields thrown to UVA45 PENALTY UND Holding (#15 X6 L.Moore) 10 yards from UVA25 to UVA35, 1ST DOWN. NO PLAY.
- 1-10 UVA35 P7 (09:31) No Huddle-Shotgun #7 T.Muskett pass complete deep right to #8 M.Fields caught at UND32, for 38 yards to the UND27 fumbled by #8 M.Fields at UND30 forced by #29 C.Gray recovered by UVA #8 M.Fields at UND27, End Of Play, 1ST DOWN.
- 1-10 UND27 (08:22) No Huddle-Shotgun #7 T.Muskett sacked for loss of 8 yards to the UND35 (#41 D.Hinish)
- (08:12) No Huddle-Shotgun #7 T.Muskett pass incomplete short right to #5 K.Pace thrown to UND32. 2-18 UND35
- 3-18 UND35 (08:12) No Huddle-Shotgun #7 T.Muskett pass complete short left to #16 T.Neville caught at UND23, for 17 yards to the ÙND18 (#8 A.Shuler; #1 J.Clark).

#54 B.Steen injured on the play.

(08:12) Timeout.

(07:55) Shotgun #7 T.Muskett rush right for 18 yards gain to the UND00 TOUCHDOWN, clock 07:52, 1ST DOWN. 4-1 LIND18

#41 W.Bettridge kick attempt good (H: #38 D.Sparks, LS: #81 P.Bunch). UND03

Virginia 7, Notre Dame 35.

5 plays, 75 yards, 01:46

(07:52) #38 D.Sparks kickoff 53 yards to the UND12 #2 J.Harrison return 11 yards to the UND23 (#82 E.Wood; #11 D.Jones).

Notre Dame drive starts at 07:46

- 1-10 UND23 (07:46) Shotgun #24 J.Price rush left for 11 yards gain (7) to the UND34 (#4 K.Smith) PENALTY UND Holding (#2 J.Harrison) 10 yards from UND30 to UND20.
- 1-13 UND20 (07:15) No Huddle-Shotgun #20 A.Williams rush middle for 4 yards gain to the UND24 (#90 J.Carter; #20 J.Sanker). #87 C.Flanagan injured on the play.
- (06:54) Shotgun #13 R.Leonard pass complete short left to #0 D.Colzie caught at UND23, for 1 yard to the UND25 (#15 UND24 2-9 C.Bennett Jr.; #9 J.Jackson).
- PENALTY UND False Start (#20 A.Williams) 5 yards from UND25 to UND20. NO PLAY. UND25
- (06:02) No Huddle-Shotgun #13 R.Leonard pass complete deep middle to #2 J.Harrison caught at UND44, for 25 yards to 3-13 UND20 P16 the UND45 (#29 K.Shine), 1ST DOWN.
- 1-10 UND45 (05:22) No Huddle-Shotgun #13 R.Leonard pass complete short middle to #20 A.Williams caught at UVA48, for 17 yards to P17 the UVA38 (#29 K.Shine; #8 T.McDonald), 1ST DOWN.
- 1-10 UVA38 (04:36) No Huddle-Shotgun #13 R.Leonard rush right for 14 yards gain to the UVA24 (#20 J.Sanker), out of bounds, 1ST **R18** DOWŃ.
- 1-10 UVA24 (04:03) No Huddle-Shotgun #24 J.Price rush middle for 1 yard gain to the UVA23 (#20 J.Sanker)
- UVA23 (03:17) No Huddle-Shotgun #4 J.Love rush middle for 5 yards gain to the UVA18 (#8 T.McDonald) 2-9
- 3-4 UVA18 (02:39) No Huddle-Shotgun #13 R.Leonard rush right for 3 yards gain to the UVA15 (#8 T.McDonald; #32 L.Danley).
- (01:57) Shotgun #4 J.Love rush left for 5 yards gain to the UVA10 (#4 K.Smith), 1ST DOWN. 4-1 UVA15 UVA10 (01:14) Shotgun #4 J.Love rush right for 1 yard gain to the UVA09 (#55 A.Britton; #32 L.Danley). 1-G
- 2-G UVA09 (00:26) Shotgun #4 J.Love rush left for 4 yards gain to the UVA05 (#55 A.Britton; #82 K.Butler).

		Time			owns		Conve	ersions			
Summary	Score	Poss	R	Р	X	Т	3rd	4td	Rushing	Passing	Penalties
Virginia	7	02:55	1	1	1	3	0-2	1-1	3-12	3-5-0-58	0-0





7 12:05 5 0 8 Notre Dame 3 1-3 1-1 15-151 5-7-1-59 3-25



THIRD QUARTER	UVA	UND
Score	7	7
FIRST DOWNS	3	8
RUSHES-YARDS (NET)	3-12	15-151
PASSING YDS (NET)	58	59
Passes Cmp-Att-Int	3-5-0	5-7-1
TOTAL OFFENSE PLAYS-YARDS	8-70	22-210
Fumble Returns-Yards	0-0	0-0
Punt Returns-Yards	0-0	11
Kickoff Returns-Yards	0-0	2-27
Interception Returns-Yards	1-0	0-0
Punts (Number-Avg)	1-37.0	0-0.0
Fumbles-Lost	1-0	0-0
Penalties-Yards	0-0	3-25
Possession Time	02:55	12:05
Third-Down Conversions	0 of 2	1 of 3
Fourth-Down Conversions	1 of 1	1 of 1
Red-Zone Scores-Chances	1-1	0-1
VIRGINIA	NOTRE DAI	ИΕ

Rushing

Passing

Receiving

Jeremiyah Love

Riley Leonard

Jadarian Price

Riley Leonard

Jayden Harrison

Donovan Hinish

Jaiden Ausberry

Aneyas Williams

		VINGI	MIM				
Rushing	No.	Gain	Loss	Net	TD	Lg	Avg
Tony Muskett	2	18	8	10	1	18	5.0
Xavier Brown	1	2	0	2	0	2	20

Passing	C-A-I	Y	ds TI) Lo	ng	Sack
Tony Muskett	3-5-0	5	8 0	3	8	1
Receiving	TAR	No.	Yards	YAC	TD	Long
Malachi Fields	1	1	38	5	0	38
Tyler Neville	1	1	17	5	0	17
Chris Tyree	1	1	3	6	0	3
Xavier Brown	1	0	0	0	0	0
Punting	No.	Yds	Avg	Long	In20	ТВ
Daniel Sparks	1	37	37.0	37	1	0
Punt Returns	No.		Yards	TD	L	ona

Kick Returns	No.	Yards	TD	Long
Tackles	UA-A	Total	Sacks	TFL
Jonas Sanker	3-1	4	0.0	0.0
Trey McDonald	2-2	4	0.0	0.0
Anthony Britton	1-2	3	0.0	0.0
Kempton Shine	2-1	3	0.0	0.0
Qtr Time Scoring Pla	y			

Aneyas Williams	1	1	17	10	0	17
Jordan Faison	1	1	14	6	0	14
Jeremiyah Love	1	1	2	7	0	2
Punting	No.	Yds	Avg	Long	In20	TB
Punt Returns	No.		Yards	TD	Lo	ong
Max Hurleman	1		-1	0		0
Max Hurleman Kick Returns	1 No.		-1 Yards	0 TD		0 ong
	•		•	•	Lo	-
Kick Returns	No.		Yards	TD	Lo	ong
Kick Returns Jayden Harrison	No.		Yards 27	TD 0	Lo	ong 16

1

1-0

0-1

No.

7

3

4

1

C-A-I

5-7-1

TAR

Gain

103

23

21

4

No.

1

Loss

0

0

0

0

Yards

25

Yds

59

Net

103

23

21

4

TD

0

TD

1

0

0

0

Long

25

1.0

0.0

TD

0

YAC

1

Lg

76

14

8

4

Avg

14.7

7.7

5.2

4.0

Sack

0

Long

25

1.0

0.0 **V-H** 0-7 7-7

Qtr	Time	Scoring Play
3rd	09:38	UND - #4 J.Love 76 yd rush (#92 Z.Yoakam kick), 3-88, 01:21
3rd	07:52	UVA - #7 T.Muskett 18 vd rush (#41 W.Bettridae kick). 5-75. 01:46



4th Quarter

3-G UVA05 (14:58) Shotgun #13 R.Leonard pass incomplete short left to #87 C.Flanagan thrown to UVA00.

4-G UVA05 (14:53) No Huddle-Shotgun #13 R.Leonard pass incomplete short right to #88 M.Evans thrown to UVA00 broken up by #11 D.Jones TURNOVER ON DOWNS

4-G	UVAUS	#11 D.Jones, TURNOVER ON DOWNS.	
		14 plays, 72 yards, 07:58	
Virgir	nia drive	starts at 14:48	
1-10	UVA05	(14:44) Shotgun #7 T.Muskett pass incomplete short left to #8 M.Fields thrown to UVA10.	
2-10	UVA05	(14:45) No Huddle-Shotgun #0 X.Brown rush left for 1 yard loss to the UVA04 (#9 R.Oben; #40 J.Burnham).	
3-11	UVA04	(13:58) Shotgun #0 X.Brown rush middle for 12 yards gain to the UVA16 (#8 A.Shuler; #0 X.Watts), 1ST DOWN.	R9
1-10	UVA16	(13:34) No Huddle-Shotgun #7 T.Muskett pass incomplete deep right to #4 C.Tyree thrown to UVA45.	
2-10	UVA16	(13:30) No Huddle-Shotgun #5 K.Pace rush middle for 3 yards gain to the UVA19 (#99 R.Mills).	
3-7	UVA19	(12:53) No Huddle-Shotgun #7 T.Muskett sacked for loss of 9 yards to the UVA10 (#24 J.Kiser).	
		(12:19) Timeout by UVA.	
4-16	UVA10	(12:17) #38 D.Sparks punt 32 yards to the UVA42 fair catch by #37 M.Hurleman at UVA42.	
		6 plays, 5 yards, 02:36	
Notre	Dame d	rive starts at 12:12	
	10/4/6	(12:12) Timeout.	
1-10	UVA42	(12:08) No Huddle-Shotgun #13 R.Leonard pass incomplete short middle to #4 J.Love thrown to UVA45 PENALTY UND	
4.05	LINIDAG	Personal Foul (#59 A.Wagner) 15 yards from UVA42 to UND43. NO PLAY.	
		(12:05) No Huddle-Shotgun #20 A.Williams rush middle for 9 yards gain to the UVA48 (#2 C.Hardy; #8 T.McDonald).	
_	UVA48	(11:33) No Huddle-Shotgun #13 R.Leonard pass incomplete short left to #6 J.Faison thrown to UVA45.	
3-16	UVA48	(11:27) No Huddle-Shotgun #13 R.Leonard pass complete short right to #0 D.Colzie caught at UVA47, for 15 yards to the	
4 1	111//00	UVA33 (#2 C.Hardy).	R20
4-1	UVA33 UVA30	(10:44) No Huddle-Shotgun #20 A.Williams rush middle for 3 yards gain to the UVA30 (#11 D.Jones), 1ST DOWN. (10:02) No Huddle-Shotgun #4 J.Love rush middle for 5 yards gain to the UVA25 (#55 A.Britton).	n20
2-5	UVA25		
2-5	UVAZS	(09:16) No Huddle-Shotgun #13 R.Leonard pass incomplete short right to #83 J.Thomas thrown to UVA15 QB hurried by #10 B.Smiley III.	
3-5	UVA25	(09:08) No Huddle-Shotgun #20 A.Williams rush middle for 4 yards gain to the UVA21 (#4 K.Smith).	
4-1	UVA21	(08:25) No Huddle-Shotgun #20 A.Williams rush middle for 3 yards gain to the UVA18 (#90 J.Carter), 1ST DOWN.	R21
	UVA18	(07:40) No Huddle-Shotgun #20 A.Williams rush middle for 1 yard loss to the UVA19 (#18 M.Diatta).	1121
	UVA19	(06:57) No Huddle-Shotgun #20 A.Williams rush right for 1 yard gain to the UVA18 (#29 K.Shine).	
	UVA18	(06:09) No Huddle-Shotgun #13 R.Leonard pass incomplete short right to #88 M.Evans thrown to UVA00.	
	UVA18	(06:06) #92 Z. Yoakam field goal attempt from 36 yards NO GOOD (H: #26 C.Salerno, LS: #39 R.Monteforte), clock 06:00.	
	0 17 110	12 plays, 24 yards, 06:12	
Virgir	nia drive	starts at 06:00	
1-10	UVA20	(06:00) Shotgun #7 T.Muskett pass complete short right to #6 J.Wilson caught at UVA22, for 4 yards to the UVA24 (#28	
		L.Talich).	
2-6	UVA24	(05:37) No Huddle-Shotgun #7 T.Muskett pass incomplete short middle to #44 S.Wood Jr. thrown to UVA34.	
3-6	UVA24	(05:33) No Huddle-Shotgun #28 N.Vaughn rush left for 7 yards gain to the UVA31 (#37 M.Hurleman), 1ST DOWN.	R10
1-10	UVA31	(05:04) No Huddle-Shotgun #7 T.Muskett pass complete short middle to #9 J.Gibson caught at UVA42, for 16 yards to the	P11
		UVA47 (#23 K.Urlacher; #99 R.Mills), 1ST DOWN.	
		(04:43) No Huddle-Shotgun #7 T.Muskett rush left for 6 yards gain to the UND47 (#25 P.Zinter).	
2-4	UND47	(04:27) No Huddle-Shotgun #7 T.Muskett pass complete short left to #6 J.Wilson caught at UND48, for 1 yard to the	
		UND46 (#16 T.Johnson).	
3-3		(03:59) No Huddle-Shotgun #28 N.Vaughn rush right for 1 yard gain to the UND45 (#36 B.Kahoun).	D.1.0
4-2		(03:25) Shotgun #28 N.Vaughn rush middle for 3 yards gain to the UND42 (#28 L.Talich), 1ST DOWN.	R12
		PENALTY UVA False Start (#44 S.Wood Jr.) 5 yards from UND42 to UND47. NO PLAY.	
		(02:37) No Huddle-Shotgun #25 D.Lane Jr. rush middle for 1 yard gain to the UND46 (#98 D.Houstan).	
2-14	UND46	(02:02) No Huddle-Shotgun #7 T.Muskett pass complete short middle to #28 N.Vaughn caught at UND48, for 13 yards to	
		the UND33 (#37 M.Hurleman).	
3-1	LINIDaa	(01:57) Timeout. (01:57) Shotgun #5 K.Pace rush middle for 6 yards gain to the UND27 (#17 B.Vernon), 1ST DOWN, PENALTY UND	RX14
3-1	UNDSS	Personal Foul (#45 K.Onyiuke) 13 yards from UND27 to UND14, 1ST DOWN, PENALTY OND	NA14
1_10	LIND14	(01:49) No Huddle-Shotgun #7 T.Muskett pass complete short middle to #17 T.Coleman caught at UND12, for 5 yards to	
1-10	OIND 14	the UND09 (#21 K.Hobbs).	
2-5	LINIDO	(01:10) No Huddle-Shotgun #7 T.Muskett pass complete short middle to #9 J.Gibson caught at UND07, for 6 yards to the	P15
_ 0	3,1000	UND03 (#21 K.Hobbs), 1ST DOWN.	. 15
1-G	UND03	(01:00) No Huddle-Shotgun #28 N.Vaughn rush middle for 2 yards gain to the UND01 (#58 G.Ristoff).	
2 G	LINDO	(00:20) No Huddle Shetgun #29 N Vaughn rush middle for 1 yard less to the UND02 (#22 K Helesber)	

#41 W.Bettridge kick attempt good (H: #38 D.Sparks, LS: #81 P.Bunch). Virginia 14, Notre Dame 35.

2-G UND01 (00:29) No Huddle-Shotgun #28 N. Vaughn rush middle for 1 yard loss to the UND02 (#23 K. Urlacher).

(00:22) Shotgun #7 T.Muskett rush left for 2 yards gain to the UND00 TOUCHDOWN, clock 00:18.

16 plays, 80 yards, 05:42

(00:18) Timeout.

(00:24) Timeout by UVA.

(00:18) #38 D.Sparks kickoff 65 yards to the UND00, Touchback.

Notre Dame drive starts at 00:18

3-G

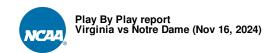
UND02

1-10 UND25 (00:16) Kneel down by #18 S.Angeli at UND23 for loss of 2 yards.

1 plays, -2 yards, 00:18

		Time		1st D	owns		Conve	ersions			
Summary	Score	Poss	R	Р	X	Т	3rd	4td	Rushing	Passing	Penalties
Virginia	7	08:18	4	2	1	7	4-6	1-1	13-32	6-9-0-45	1-5
Notre Dame	0	06:42	2	0	0	2	0-4	2-3	8-22	1-6-0-15	2-28





POWERED BY genius sports

FOURTH QUARTER	UVA	UND
Score	7	0
FIRST DOWNS	7	2
RUSHES-YARDS (NET)	13-32	8-22
PASSING YDS (NET)	45	15
Passes Cmp-Att-Int	6-9-0	1-6-0
TOTAL OFFENSE PLAYS-YARDS	22-77	14-37
Fumble Returns-Yards	0-0	0-0
Punt Returns-Yards	0-0	0-0
Kickoff Returns-Yards	0-0	0-0
Interception Returns-Yards	0-0	0-0
Punts (Number-Avg)	1-32.0	0-0.0
Fumbles-Lost	0-0	0-0
Penalties-Yards	1-5	2-28
Possession Time	08:18	06:42
Third-Down Conversions	4 of 6	0 of 4
Fourth-Down Conversions	1 of 1	2 of 3
Red-Zone Scores-Chances	1-1	0-1
VIRGINIA	NOTRE DAM	E

	VIRGINIA								
Rushing	No.	Gain	Loss	Net	TD	Lg	Avg		
Noah Vaughn	5	13	1	12	0	7	2.4		
Xavier Brown	2	12	1	11	0	12	5.5		
Kobe Pace	2	9	0	9	0	6	4.5		
Davis Lane Jr.	1	1	0	1	0	1	1.0		
Passing	C-A-I	Y	′ds	TD	Long		Sack		
Tony Muskett	6-9-0)	45	0	16		1		
Receiving	TAR	No.	Yard	s YA	C .	TD	Long		
Jaden Gibson	2	2	22	9)	0	16		
JR Wilson	2	2	5	4	ļ	0	4		
Noah Vaughn	1	1	13	1	5	0	13		
TyLyric Coleman	1	1	5	3	3	0	5		
Punting	No.	Yds	Avg	Lor	ng	In20	ТВ		
Daniel Sparks	1	32	32.0	32	2	0	0		
Punt Returns	No.		Yards	•	TD	L	ong		
Kick Returns	No.		Yards	•	TD	L	ong		
Tackles	UA-	A	Total	;	Sacks		TFL		
Caleb Hardy	1-1		2		0.0		0.0		
Anthony Britton	1-0)	1		0.0		0.0		

Rushing	No.	Gain	Loss	Net	TD	Lg	Avg
Aneyas Williams	6	20	1	19	0	9	3.2
Jeremiyah Love	1	5	0	5	0	5	5.0
TEAM	1	0	2	-2	0	0	-2.0

Passing	C-A-I	Y	ds T[) Lo	ng	Sack
Riley Leonard	1-6-0	1	5 0	1	5	0
Receiving	TAR	No.	Yards	YAC	TD	Long
Deion Colzie	1	1	15	14	0	15
Cooper Flanagan	1	0	0	0	0	0
Mitchell Evans	2	0	0	0	0	0
Jordan Faison	1	0	0	0	0	0
Punting	No.	Yds	Avg	Long	In20	ТВ

Punt Returns	No.	Yards	TD	Long
Kick Returns	No.	Yards	TD	Long
Tackles	UA-A	Total	Sacks	TFL
Karson Hobbs	2-0	2	0.0	0.0
Kennedy Urlacher	1-1	2	0.0	1.0
Luke Talich	2-0	2	0.0	0.0
Max Hurleman	2-0	2	0.0	0.0
				V-H

4th $\,$ 00:18 $\,$ UVA - #7 T.Muskett 2 yd rush (#41 W.Bettridge kick), 16-80, 05:42 $\,$

1

0.0

0.0

0.0

0.0

1-0

1-0

Dorian Jones

Jahmeer Carter

Qtr Time Scoring Play

7-0



SCORE BY QUARTERS

Team	1st	2nd	3rd	4th	Total
SMU	7	10	3	13	33
Virginia	0	0	0	7	7

SCORING SUMMARY

Qtr	Time	Scoring Play	V-H
1st	07:58	SMU - #1 B.Smith 4 yd rush (#41 C.Rogers kick), 7-78, 01:52	7-0
2nd	05:52	SMU - #8 J.Hudson 17 yd pass from #7 K.Jennings (#41 C.Rogers kick), 9-76, 03:22	14-0
2nd	01:25	SMU - #41 C.Rogers 35 yd FG, 10-58, 02:39	17-0
3rd	10:12	SMU - #41 C.Rogers 39 yd FG, 6-6, 02:35	20-0
4th	12:21	SMU - #7 K.Jennings 1 yd rush (#13 R.Daniels, Jr. pass from #7 K.Jennings failed), 14-74, 07:17	26-0
4th	04:16	UVA - #8 M.Fields 4 yd pass from #10 A.Colandrea (#41 W.Bettridge kick), 9-27, 04:25	26-7
4th	01:42	SMU - #88 M.Hibner 16 yd pass from #7 K.Jennings (#41 C.Rogers kick), 5-42, 02:33	33-7

TIME DETAILS

Kickoff time: 12:02 PM End of Game: 03:17 PM Total elapsed: 03:15

OFFICIALS

Referee: Jerry Magallanes Umpire: Jeremy Epps Linesman: Dan Harrington Line judge: Colin Formulak Back judge: Frederick Dimpfel Field judge: Steve Currie Side judge: Rick Santilli Center judge: Art Brown Replay Official: Keith Roden

WEATHER

Weather: Sunny 56 F Wind: North West 9 mph





FULL GAME

SMU

RUSHING		No.	Gain	Loss	Net	TD	Lç	g Avg
Brashard Smith		19	64	1	63	1	11	3.3
LJ Johnson Jr.		11	43	0	43	0	17	3.9
Roderick Daniels, Jr.		1	3	0	3	0	3	3.0
Kelvontay Dixon		1	2	0	2	0	2	2.0
Kevin Jennings		3	1	1	0	1	1	0.0
	Totals:	35	113	2	111	2	17	7 3.2
PASSING		C-	-A-I	Yds	TD	Lo	ng	Sack
Kevin Jennings		25-	33-1	323	2	5	2	1
	Totals:	25-	33-1	323	2	5	2	1
RECEIVING		TAF	R No.	Yard	s Y	VC	TD	Long
Jordan Hudson		7	6	56	1	4	1	17
Roderick Daniels, Jr.		5	5	F0	0	_		40
		_	9	58	3	2	0	19
Kelvontay Dixon		5	4	89		3	0	19 52
Kelvontay Dixon LJ Johnson Jr.		_	_		6	_	•	
•		5	4	89	6	3	0	52
LJ Johnson Jr.		5 4	4	89 49	6 3	3	0	52 31
LJ Johnson Jr. Key'Shawn Smith		5 4 5	4 4 3	89 49 36	6 3	3 2 3	0 0	52 31 22
LJ Johnson Jr. Key'Shawn Smith Matthew Hibner		5 4 5 4	4 4 3 3	89 49 36 35	6 3	3 2 3	0 0 0 1	52 31 22 20

PUNTING	No.	Yds	Avg	Lo	ng	In20	ТВ		
Isaac Pearson			2	83	41.5	5	5	0	0
	Tot	als:	2	83	41.5	5	5	0	0
RETURNS		Punt		ŀ	Cickof	f	ı	nterce	pt
	No	Yds	Lg	No	Yds	Lg	No	Yds	Lg
Roderick Daniels, Jr.	3	49	48	0	0	0	0	0	0
Totals:	3	49	48	0	0	0	0	0	0

FIELD GOALS	Qtr	Time	е	Dist	Re	sult
Collin Rogers	2nd	14:5	5	48	MIS	SSED
Collin Rogers	2nd	01:2	25 35		GC	OOD
Collin Rogers	3rd	10:1	2 39		G	OOD
KICKOFFS	No.	Yard	s	Avg		ОВ
Collin Rogers	7	426		60.9	4	0
ALL-PURPOSE	Rush	Rcv	KR	PR	IR	Total
Roderick Daniels, Jr.	3	58	0	49	0	110
LJ Johnson Jr.	43	49	0	0	0	92
Kelvontay Dixon	2	89	0	0	0	91
Brashard Smith	63	0	0	0	0	63

FUMBLES

SMU - Kevin Jennings 1-1 Virginia - Anthony Colandrea 1-0

VIRGINIA

RUSHING	No.	Gain	Loss	Net	TD	Lg	Avg
Noah Vaughn	10	44	0	44	0	12	4.4
Kobe Pace	8	26	0	26	0	6	3.2
Xavier Brown	1	0	0	0	0	0	0.0
Anthony Colandrea	20	65	70	-5	0	13	-0.2
Totals:	39	135	70	65	0	13	1.7

PASSING			C-A	\-l	Yds	TD	Lo	ong	Sack
Anthony Colandrea			18-2	7-0	108	1		15	9
	Tot	als:	18-2	7-0	108	1	-	15	9
RECEIVING			TAR	No.	Yard	s Y	AC	TD	Long
Malachi Fields			6	4	42		7	1	15
Tyler Neville			4	4	35	2	25	0	12
Noah Vaughn			3	3	16	1	0	0	8
Suderian Harrison			2	2	2	4	4	0	3
Kobe Pace			2	1	5	9	Э	0	5
Xavier Brown			2	1	4	(6	0	4
Sackett Wood Jr.			1	1	3	-	1	0	3
Donte Hawthorne			1	1	2	4	4	0	2
Kameron Courtney			2	1	-1	()	0	0
JR Wilson			1	0	0	()	0	0
Andre Greene Jr.			1	0	0	(0	0	0
Chris Tyree			1	0	0	(0	0	0
	Tot	als:	26	18	108	6	6	1	15
PUNTING			No.	Yds	Avg	Lo	ng	In20	ТВ
Daniel Sparks			7	333	47.6	5	7	1	0
	Tot	als:	7	333	47.6	5	7	1	0
RETURNS		Pun	t		Kickot	f		Inter	cept
	No	Yds	Lg	No	Yds	Lg	No	Yd	s Lg
Ethan Davies	1	13	13	0	0	0	0	0	0
Chris Tyree	0	0	0	1	0	0	0	0	0
Corey Thomas, Jr.	0	0	0	0	0	0	1	0	0
Totals:	1	13	13	1	0	0	1	0	0
FIELD GOALS			Qtr	Ti	me	Dist	t _	Re	sult
Will Bettridge			2nd	09	9:14	41	ļ	MIS	SED

KICKOFFS	OFFS No. Yards		s .	Avg	ТВ	ОВ
Daniel Sparks	1	65		0.26	1	0
ALL-PURPOSE	Rush	Rcv	KR	PR	IR	Total
Noah Vaughn	44	16	0	0	0	60
Malachi Fields	0	42	0	0	0	42
Tyler Neville	0	35	0	0	0	35
Kobe Pace	26	5	0	0	0	31





FULL GAME	SMU	UVA
FIRST DOWNS	20	14
Rushing	4	9
Passing	16	4
Penalty	0	1
NET YARDS RUSHING	111	65
Rushing Attempts	35	39
Average Per Rush	3.2	1.7
Rushing Touchdowns	2	0
Yards Gained Rushing	113	135
Yards Lost Rushing	2	70
NET YARDS PASSING	323	108
Completions-Attempts-Int	25-33-1	18-27-0
Average Per Attempt	9.8	4.0
Average Per Completion	12.9	6.0
Passing Touchdowns	2	1
TOTAL OFFENSE YARDS	434	173
Total offense plays	68	66
Average Gain Per Play	6.4	2.6
Fumbles: Number-Lost	1-1	1-0
Penalties: Number-Yards	6-48	3-20
PUNTS-YARDS	2-83	7-333
Average Yards Per Punt	41.5	47.6
Net Yards Per Punt	35	40.6
Inside 20	0	1
50+ Yards	1	3
Touchbacks	0	0
Fair catch	0	4
KICKOFF-YARDS	7-426	1-65
Average Yards Per Kickoff	60.9	65.0
Net Yards Per Kickoff	42	40
Touchbacks	4	1
Fair Catch Yards	32	0
Punt returns: Number-Yards-TD	3-49-0	1-13-0
Average Per Return	16.3	13.0
Kickoff returns: Number-Yds-TD	0-0-0	1-0-0
Average Per Return	0.0	0.0
nterceptions: Number-Yds-TD	0-0-0	1-0-0
Fumble Returns: Number-Yds-TD	0-0-0	0-0-0
Miscellaneous Yards	0	0
Possession Time	28:25	31:35
1st Quarter	07:33	07:27
2nd Quarter	06:24	08:36
3rd Quarter	07:36	07:24
4th Quarter	06:52	08:08
Third-Down Conversions	8-14	3-15
Fourth-Down Conversions	0-0	2-4
Red-Zone Scores-Chances	6-6	1-3
Touchdowns	4	1-3
	2	0
Field goals		
Sacks By: Number-Yards	9-69	1-1
PAT Kicks	3-3	1-1
2Pts Conversions	0-1	0-0
Field Goals	2-3	0-1
Points off Turnover	0	0



FULL GAME **SMU**

#	Name	Solo	Ast	Total	Sacks-Yds	TFL-Yds	FF	FR-Yds	Int-Yds	BrUp	Blks	QBH
34	Ahmad Walker	5	5	10	0.5-4	1.0-5	0	0-0	0-0	0	0	0
24	Kobe Wilson	3	6	9	0.0-0	0.0-0	0	0-0	0-0	0	0	0
23	Isaiah Nwokobia	6	2	8	0.0-0	1.0-1	0	0-0	0-0	0	0	0
3	Ahmaad Moses	4	1	5	0.0-0	1.0-1	0	0-0	0-0	0	0	0
58	Isaiah Smith	2	3	5	2.0-17	2.0-17	0	0-0	0-0	0	0	1
2	Jonathan McGill	0	5	5	0.0-0	0.0-0	0	0-0	0-0	1	0	0
15	Cameron Robertson	3	0	3	2.0-8	2.0-8	0	0-0	0-0	0	0	0
81	Jared Harrison-Hunte	3	0	3	2.0-17	2.0-17	0	0-0	0-0	0	0	0
1	Brandon Crossley	3	0	3	0.0-0	0.0-0	0	0-0	0-0	0	0	0
54	Alexander Kilgore	2	1	3	1.0-1	1.0-1	0	0-0	0-0	0	0	0
9	Mike Lockhart	2	1	3	0.0-0	0.0-0	0	0-0	0-0	0	0	0
32	Billy Walton III	2	1	3	0.0-0	0.0-0	0	0-0	0-0	0	0	0
6	Jahfari Harvey	1	1	2	0.5-4	0.5-4	0	0-0	0-0	0	0	1
22	Cale Sanders Jr.	1	1	2	0.0-0	0.5-0	0	0-0	0-0	0	0	0
7	Deuce Harmon	1	0	1	0.0-0	0.0-0	0	0-0	0-0	1	0	0
5	Elijah Roberts	1	0	1	0.0-0	0.0-0	0	0-0	0-0	1	0	0
1	Brashard Smith	1	0	1	0.0-0	0.0-0	0	0-0	0-0	0	0	0
98	Mike Yoan Sandjo-Njiki	1	0	1	1.0-18	1.0-18	1	0-0	0-0	0	0	0
16	David Abiara	0	1	1	0.0-0	0.0-0	0	0-0	0-0	0	0	0
	Totals	41	28	69	9.0-69	12.0-72	1	0-0	0-0	3	0	2

VIRGINIA

#	Name		Solo	Ast	Total	Sacks-Yds	TFL-Yds	FF	FR-Yds	Int-Yds	BrUp	Blks	QBH
											•		
9	Jermarian Jackson		6	3	9	0.0-0	0.0-0	0	0-0	0-0	0	0	0
20	Jonas Sanker		6	1	7	0.0-0	0.0-0	0	0-0	0-0	1	0	0
8	Trey McDonald		6	0	6	0.0-0	0.0-0	0	0-0	0-0	0	0	0
30	Ethan Minter		2	4	6	0.0-0	0.0-0	0	0-0	0-0	0	0	0
11	Dorian Jones		3	2	5	0.0-0	0.0-0	0	0-0	0-0	0	0	0
3	Corey Thomas, Jr.		3	2	5	0.0-0	1.0-1	0	0-0	1-0	0	0	0
15	Chico Bennett Jr.		3	2	5	0.0-0	1.0-1	0	1-0	0-0	0	0	0
4	Kendren Smith		3	1	4	0.0-0	1.0-2	0	0-0	0-0	1	0	0
55	Anthony Britton		3	1	4	0.0-0	0.0-0	0	0-0	0-0	0	0	0
82	Kameron Butler		2	1	3	0.0-0	0.0-0	0	0-0	0-0	0	0	2
29	Kempton Shine		2	1	3	0.0-0	0.0-0	0	0-0	0-0	1	0	0
93	Billy Koudelka		2	0	2	1.0-1	1.0-1	1	0-0	0-0	0	0	0
18	Michael Diatta		1	1	2	0.0-0	0.0-0	0	0-0	0-0	0	0	0
25	Davis Lane Jr.		1	1	2	0.0-0	0.0-0	0	0-0	0-0	0	0	0
90	Jahmeer Carter		0	2	2	0.0-0	0.0-0	0	0-0	0-0	0	0	0
40	Rob Keys		1	0	1	0.0-0	0.0-0	0	0-0	0-0	0	0	0
31	Micah Gaffney		0	1	1	0.0-0	0.0-0	0	0-0	0-0	0	0	0
5	Kam Robinson		0	1	1	0.0-0	0.0-0	0	0-0	0-0	0	0	0
32	Landon Danley		0	1	1	0.0-0	0.0-0	0	0-0	0-0	0	0	0
85	Jewett Hayes		0	1	1	0.0-0	0.0-0	0	0-0	0-0	0	0	0
		Totals	44	26	70	1.0-1	4.0-5	1	1-0	1-0	3	0	2



٧	IR	G	IN	IΑ
---	-----------	---	----	----

Pos	##	OFFENSE	Pos	##	OFFENSE
RB	1	Smith, Brashard	QB	10	Colandrea, Anthony
WR	13	Daniels, Jr., Roderick	TE	16	Neville, Tyler
WR	5	Dixon, Kelvontay	WR	2	Greene Jr., Andre
OL	51	Osborne, Justin	TE	44	Wood Jr., Sackett
OL	53	Clark, Jakai	RB	5	Pace, Kobe
OL	54	Byrd, Savion	OL	51	Furnish, Ty
OL	59	Williams, PJ	OL	52	Boley, McKale
QB	7	Jennings, Kevin	OL	54	Steen, Blake
OL	71	Parr, Logan	OL	55	Stevens, Brian
TE	88	Hibner, Matthew	OL	77	Josey, Noah
WR	9	Smith, Key'Shawn	WR	8	Fields, Malachi
Pos	##	DEFENSE	Pos	##	DEFENSE
Pos CB	## 1	DEFENSE Crossley, Brandon	Pos LB	## 11	DEFENSE Jones, Dorian
СВ	1	Crossley, Brandon	LB	11	Jones, Dorian
CB DL	1 10	Crossley, Brandon Booker Jr., Anthony	LB DE	11 15	Jones, Dorian Bennett Jr., Chico
CB DL S	1 10 2	Crossley, Brandon Booker Jr., Anthony McGill, Jonathan	LB DE S	11 15 20	Jones, Dorian Bennett Jr., Chico Sanker, Jonas
CB DL S DB	1 10 2 22	Crossley, Brandon Booker Jr., Anthony McGill, Jonathan Sanders Jr., Cale	LB DE S CB	11 15 20 29	Jones, Dorian Bennett Jr., Chico Sanker, Jonas Shine, Kempton
CB DL S DB	1 10 2 22 23	Crossley, Brandon Booker Jr., Anthony McGill, Jonathan Sanders Jr., Cale Nwokobia, Isaiah	LB DE S CB S	11 15 20 29 3	Jones, Dorian Bennett Jr., Chico Sanker, Jonas Shine, Kempton Thomas, Jr., Corey
CB DL S DB S LB	1 10 2 22 23 24	Crossley, Brandon Booker Jr., Anthony McGill, Jonathan Sanders Jr., Cale Nwokobia, Isaiah Wilson, Kobe	LB DE S CB S DB	11 15 20 29 3 4	Jones, Dorian Bennett Jr., Chico Sanker, Jonas Shine, Kempton Thomas, Jr., Corey Smith, Kendren
CB DL S DB LB LB	1 10 2 22 23 24 34	Crossley, Brandon Booker Jr., Anthony McGill, Jonathan Sanders Jr., Cale Nwokobia, Isaiah Wilson, Kobe Walker, Ahmad	LB DE S CB S DB	11 15 20 29 3 4 5	Jones, Dorian Bennett Jr., Chico Sanker, Jonas Shine, Kempton Thomas, Jr., Corey Smith, Kendren Robinson, Kam
CB DL S DB S LB LB DL	1 10 2 22 23 24 34 5	Crossley, Brandon Booker Jr., Anthony McGill, Jonathan Sanders Jr., Cale Nwokobia, Isaiah Wilson, Kobe Walker, Ahmad Roberts, Elijah	LB DE S CB S DB LB DT	11 15 20 29 3 4 5	Jones, Dorian Bennett Jr., Chico Sanker, Jonas Shine, Kempton Thomas, Jr., Corey Smith, Kendren Robinson, Kam Britton, Anthony

SMU

SMU

0-Nettles, William, 11-Johnson Jr., LJ, 13-Davis-Robinson, Jaelyn, 14-Davis, AJ, 15-Robertson, Cameron, 16-Abiara, David, 21-Chambers, Kyron, 25-Celestine, Davaughn, 26-Moses, Jaylen, 27-Muhammad, Abdul, 28-Booker, Brandon, 3-Moses, Ahmaad, 30-Campbell, Carter, 32-Walton III, Billy, 40-Lee Jr., Tarian, 41-Rogers, Collin, 44-Eby, Stone, 48-Benton, Will, 49-Pearson, Isaac, 54-Kilgore, Alexander, 58-Smith, Isaiah, 69-Anderson, Nate, 74-Chamblee, Andrew, 75-Sparks, Ben, 78-Patterson, Paris, 8-Medlock, Justin, 8-Hudson, Jordan, 9-Lockhart, Mike, 91-Burris, Blake, 93-Allen, Kevin, 94-Jefferson, Jonathan, 98-Yoan Sandjo-Njiki, Mike

Virginia

0-Brown, Xavier, 1-Harrison, Suderian, 18-Diatta, Michael, 2-Hardy, Caleb, 22-Gaines, Elijah, 25-Lane Jr., Davis, 26-Davies, Ethan, 28-Vaughn, Noah, 3-Hawthorne, Donte, 30-Minter, Ethan, 31-Gaffney, Micah, 32-Danley, Landon, 38-Sparks, Daniel, 4-Tyree, Chris, 40-Keys, Rob, 41-Bettridge, Will, 42-Cross, Kendall, 6-Wilson, JR, 60-Patterson, Charlie, 68-Witmer, Jack, 71-Nnanna, Ugonna, 72-York, Ben, 8-McDonald, Trey, 81-Bunch, Payton, 82-Wood, Eli, 83-Twitty, Dakota, 85-Hayes, Jewett, 85-Courtney, Kameron, 93-Koudelka, Billy





SMU

			Drive	Started		Drive E	Ended	Consumed		
Team	Qtr	Spot	Time	Obtained	Spot	Time	How lost	PI - Yds	TOP	
SMU	1st	SMU25	15:00	Kickoff	UVA48	13:08	Punt	5 - 27	01:52	
SMU		SMU22	09:50	Punt	UVA00	07:58	*TOUCHDOWN	7 - 78	01:52	
SMU		SMU03	05:33	Punt	SMU12	04:13	Punt	3 - 9	01:20	
SMU		SMU48	02:29	Downs	UVA31	14:55	Missed FG	6 - 21	02:34	
SMU	2nd	SMU24	09:14	FieldGoalMissed	UVA00	05:52	*TOUCHDOWN	9 - 76	03:22	
SMU		SMU24	04:04	Punt	UVA18	01:25	*FIELD GOAL	10 - 58	02:39	
SMU		SMU23	00:18	Punt	SMU22	00:00	End of half	11	00:18	
SMU	3rd	UVA28	12:47	Punt	UVA22	10:12	*FIELD GOAL	6 - 6	02:35	
SMU		SMU21	80:80	Punt	SMU29	07:45	Interception	2 - 8	00:23	
SMU		SMU26	04:38	Downs	UVA00	12:21	*TOUCHDOWN	14 - 74	07:17	
SMU	4th	SMU26	10:20	Punt	SMU27	08:41	Fumble	3 - 1	01:39	
SMU		UVA42	04:15	Kickoff	UVA00	01:42	*TOUCHDOWN	5 - 42	02:33	

SMU	Q1	Q2	Q3	Q4	H1	H2	Total
Time of possession	07:33	06:24	07:36	06:52	13:57	14:28	28:25
3rd down conversions	1-4	2-3	4-5	1-2	3-7	5-7	8-14
Average field position	SMU25	SMU24	SMU40	SMU42	SMU24	SMU41	SMU31
4th down conversions	0-0	0-0	0-0	0-0	0-0	0-0	0-0

VIRGINIA

	ĺ	Drive Started		Started		Drive E	Consu	med	
Team	Qtr	Spot	Time	Obtained	Spot	Time	How lost	PI - Yds	TOP
UVA	1st	UVA20	13:08	Punt	UVA41	09:50	Punt	6 - 21	03:18
UVA		UVA25	07:58	Kickoff	UVA40	05:33	Punt	4 - 15	02:25
UVA		UVA46	04:13	Punt	SMU48	02:29	Downs	5 - 6	01:44
UVA	2nd	UVA31	14:55	FieldGoalMissed	SMU24	09:14	Missed FG	13 - 45	05:41
UVA		UVA25	05:52	Kickoff	UVA25	04:04	Punt	3 - 0	01:48
UVA		UVA25	01:25	Kickoff	UVA28	00:18	Punt	5 - 3	01:07
UVA	3rd	UVA25	15:00	Kickoff	UVA33	12:47	Punt	4 - 8	02:13
UVA		UVA11	10:12	Kickoff	UVA35	08:08	Punt	6 - 24	02:04
UVA		SMU34	07:45	Interception	SMU26	04:38	Downs	6 - 8	03:07
UVA	4th	UVA25	12:21	Kickoff	UVA23	10:20	Punt	32	02:01
UVA		SMU27	08:41	Fumble	SMU00	04:16	*TOUCHDOWN	9 - 27	04:25
UVA		UVA25	01:42	Kickoff	UVA36	00:00	End of half	3 - 11	01:42

Virginia	Q1	Q2	Q3	Q4	H1	H2	Total
Time of possession	07:27	08:36	07:24	08:08	16:03	15:32	31:35
3rd down conversions	0-3	1-5	0-3	2-4	1-8	2-7	3-15
Average field position	UVA30	UVA27	UVA34	UVA41	UVA29	UVA38	UVA33
4th down conversions	0-1	1-1	0-1	1-1	1-2	1-2	2-4



			Drive S	Started		Drive I	Ended	Consu	med
Team	Qtr	Spot	Time	Obtained	Spot	Time	How lost	PI - Yds	TOP
SMU	1st	SMU25	15:00	Kickoff	UVA48	13:08	Punt	5 - 27	01:52
UVA		UVA20	13:08	Punt	UVA41	09:50	Punt	6 - 21	03:18
SMU		SMU22	09:50	Punt	UVA00	07:58	*TOUCHDOWN	7 - 78	01:52
UVA		UVA25	07:58	Kickoff	UVA40	05:33	Punt	4 - 15	02:25
SMU		SMU03	05:33	Punt	SMU12	04:13	Punt	3 - 9	01:20
UVA		UVA46	04:13	Punt	SMU48	02:29	Downs	5 - 6	01:44
SMU		SMU48	02:29	Downs	UVA31	14:55	Missed FG	6 - 21	02:34
UVA	2nd	UVA31	14:55	FieldGoalMissed	SMU24	09:14	Missed FG	13 - 45	05:41
SMU		SMU24	09:14	FieldGoalMissed	UVA00	05:52	*TOUCHDOWN	9 - 76	03:22
UVA		UVA25	05:52	Kickoff	UVA25	04:04	Punt	3 - 0	01:48
SMU		SMU24	04:04	Punt	UVA18	01:25	*FIELD GOAL	10 - 58	02:39
UVA		UVA25	01:25	Kickoff	UVA28	00:18	Punt	5 - 3	01:07
SMU		SMU23	00:18	Punt	SMU22	00:00	End of half	11	00:18
UVA	3rd	UVA25	15:00	Kickoff	UVA33	12:47	Punt	4 - 8	02:13
SMU		UVA28	12:47	Punt	UVA22	10:12	*FIELD GOAL	6 - 6	02:35
UVA		UVA11	10:12	Kickoff	UVA35	80:80	Punt	6 - 24	02:04
SMU		SMU21	08:08	Punt	SMU29	07:45	Interception	2 - 8	00:23
UVA		SMU34	07:45	Interception	SMU26	04:38	Downs	6 - 8	03:07
SMU		SMU26	04:38	Downs	UVA00	12:21	*TOUCHDOWN	14 - 74	07:17
UVA	4th	UVA25	12:21	Kickoff	UVA23	10:20	Punt	32	02:01
SMU		SMU26	10:20	Punt	SMU27	08:41	Fumble	3 - 1	01:39
UVA		SMU27	08:41	Fumble	SMU00	04:16	*TOUCHDOWN	9 - 27	04:25
SMU		UVA42	04:15	Kickoff	UVA00	01:42	*TOUCHDOWN	5 - 42	02:33
UVA		UVA25	01:42	Kickoff	UVA36	00:00	End of half	3 - 11	01:42



P1

X1

P2

R3

1st Quarter

Virginia wins toss and defers; SMU will receive; UVA will defend North end-zone.

(15:00) #38 D.Sparks kickoff 65 yards to the SMU00, Touchback.

SMU drive starts at 15:00

- 1-10 SMU25 (14:59) No Huddle-Shotgun #13 R.Daniels, Jr. rush right for 3 yards gain to the SMU28 (#9 J.Jackson; #11 D.Jones), out of bounds.
- 2-7 SMU28 (14:35) No Huddle-Shotgun #7 K.Jennings pass complete short right to #5 K.Dixon caught at SMU42, for 19 yards to the SMU47 (#9 J.Jackson; #3 C.Thomas, Jr.), 1ST DOWN.
- 1-10 SMU47 (14:04) No Huddle-Shotgun #1 B.Smith rush middle for 2 yards gain to the SMU49 (#9 J.Jackson).
- SMU49 (13:48) No Huddle-Shotgun #1 B.Smith rush middle for 3 yards gain to the UVA48 (#82 K.Butler). 2-8
- (13:21) No Huddle-Shotgun #7 K.Jennings pass incomplete deep left to #9 K.Smith thrown to UVA10 broken up by #29 3-5 UVA48 K.Shine.
- 4-5 UVA48 (13:14) #49 I.Pearson punt 28 yards to the UVA20, out of bounds at UVA20. 5 plays, 27 yards, 01:52

Virginia drive starts at 13:08

- 1-10 UVA20 (13:06) No Huddle-Shotgun #10 A.Colandrea rush middle for 1 yard loss to the UVA19 (#23 I.Nwokobia).
- 2-11 UVA19 (12:38) No Huddle-Shotgun #5 K.Pace rush left for 4 yards gain to the UVA23 (#7 D.Harmon), out of bounds.
- UVA23 (11:56) No Huddle-Shotgun #10 A.Colandrea rush left for 18 yards gain (6) to the UVA41 (#23 I.Nwokobia), out of bounds PENALTY UVA Holding (#16 T.Neville) 10 yards from UVA29 to UVA19.
- 3-11 UVA19 (11:42) No Huddle-Shotgun #10 A.Colandrea pass incomplete short left to #8 M.Fields thrown to UVA35, 1ST DOWN, PENALTY SMU Pass Interference (#7 D.Harmon) 13 yards from UVA19 to UVA32, 1ST DOWN. NO PLAY.
- 1-10 UVA32 (11:35) No Huddle-Shotgun #5 K.Pace rush middle for 6 yards gain to the UVA38 (#34 A.Walker).
- UVA38 (11:18) No Huddle-Shotgun #10 A.Colandrea rush middle for 1 yard gain to the UVA39 (#15 C.Robertson). 2-4
- 3-3 UVA39 (10:40) No Huddle-Shotgun #5 K.Pace rush left for 2 yards gain to the UVA41 (#58 I.Smith; #24 K.Wilson).
- 4-1 UVA41 (09:54) #38 D.Sparks punt 37 yards to the SMU22 fair catch by #13 R.Daniels, Jr. at SMU22. 6 plays, 21 yards, 03:18

SMU drive starts at 09:50

- (09:50) Timeout.
- 1-10 SMU22 (09:48) No Huddle-Shotgun #7 K.Jennings pass incomplete short left to #1 B.Smith thrown to SMU16 QB hurried by #82
- 2-10 SMU22 (09:42) No Huddle-Shotgun #1 B.Smith rush middle for 3 yards gain to the SMU25 (#15 C.Bennett Jr.).
- SMU25 (09:23) No Huddle-Shotgun #7 K.Jennings pass complete short right to #13 R.Daniels, Jr. caught at SMU37, for 12 yards to P2 3-7 the SMU37 (#20 J.Sanker), 1ST DOWN.
- 1-10 SMU37 PENALTY SMU False Start (#53 J.Clark) 5 yards from SMU37 to SMU32. NO PLAY.
- 1-15 SMU32 (08:57) No Huddle-Shotgun #1 B.Smith rush right for 6 yards gain to the SMU38 (#9 J.Jackson).
- PENALTY SMU False Start (#59 P.Williams) 5 yards from SMU38 to SMU33. NO PLAY. 2-9 SMU38
- 2-14 SMU33 (08:29) No Huddle-Shotgun #7 K.Jennings pass complete short left to #5 K.Dixon caught at SMU31, for 52 yards to the P3 ÙVA15 (#20 J.Sanker), out of bounds, 1ST DOWN. R4
- 1-10 UVA15 (08:17) No Huddle-Shotgun #1 B.Smith rush middle for 11 yards gain to the UVA04 (#8 T.McDonald), 1ST DOWN. 1-G UVA04
- (07:58) No Huddle-Shotgun #1 B.Smith rush middle for 4 yards gain to the UVA00 TOUCHDOWN, clock 07:58.
- #41 C.Rogers kick attempt good (H: #49 I.Pearson, LS: #48 W.Benton)
 SMU 7, Virginia 0. UVA03

7 plays, 78 yards, 01:52

(07:58) Timeout.

(07:58) #41 C.Rogers kickoff 65 yards to the UVA00, Touchback.

Virginia drive starts at 07:58

- 1-10 UVA25 (07:55) No Huddle-Shotgun #10 A.Colandrea pass complete short right to #16 T.Neville caught at UVA26, for 12 yards to the UVA37 (#24 K.Wilson; #2 J.McGill), 1ST DOWN.
- 1-10 UVA37 (07:20) No Huddle-Shotgun #10 A.Colandrea pass incomplete short right to #0 X.Brown thrown to UVA37 broken up by #2 J.McGill.
- 2-10 UVA37 (07:11) No Huddle-Shotgun #10 A.Colandrea pass complete short left to #85 K.Courtney caught at UVA36, for 1 yard loss to the UVA36 (#3 A.Moses).
- 3-11 UVA36 PENALTY UVÀ False Start (#54 B.Steen) 5 yards from UVA36 to UVA31. NO PLAY.
- 3-16 UVA31 (06:21) No Huddle-Shotgun #10 A.Colandrea rush right for 9 yards gain to the UVA40 (#3 A.Moses).
- UVA40 (05:41) #38 D.Sparks punt 57 yards to the SMU03 #13 R.Daniels, Jr. return 0 yards to the SMU03 (#25 D.Lane Jr.; #31 M.Gaffney).

4 plays, 15 yards, 02:25

SMU drive starts at 05:33

- (05:33) Timeout.
- 1-10 SMU03 (05:31) No Huddle-Shotgun #7 K.Jennings pass incomplete deep right to #8 J.Hudson thrown to SMU33.
- 2-10 SMU03 (05:23) No Huddle-Shotgun #7 K.Jennings pass complete short right to #8 J.Hudson caught at SMU05, for 6 yards to the SMU09 (#11 D.Jones; #4 K.Smith). (04:42) Timeout by SMU.
- 3-4 SMU09 (04:38) No Huddle-Shotgun #1 B.Smith rush left for 3 yards gain to the SMU12 (#55 A.Britton).
- 4-1 SMU12 (04:20) #49 I.Pearson punt 55 yards to the UVA33 #26 E.Davies return 13 yards to the UVA46 (#24 K.Wilson; #54 A.Kilgore).

Virginia drive starts at 04:13

- 1-10 UVA46 (04:11) No Huddle-Shotgun #10 A.Colandrea rush right for 11 yards gain to the SMU43 (#9 M.Lockhart), 1ST DOWN.
- 1-10 SMU43 (03:47) No Huddle-Shotgun #5 K.Pace rush middle for 1 yard gain to the SMU42 (#9 M.Lockhart).
- (03:17) No Huddle-Shotgun #5 K.Pace rush middle for 3 yards gain to the SMU39 (#34 A.Walker). 2-9 SMU42
- SMU39 (02:35) No Huddle-Shotgun #10 A.Colandrea pass incomplete short left to #5 K.Pace thrown to SMU37. 3-6
- SMU39 (02:31) No Huddle-Shotgun #10 A.Colandrea sacked for loss of 9 yards to the SMU48 (#81 J.Harrison-Hunte), TURNOVER 4-6 ON DÓWNS.

5 plays, 6 yards, 01:44

3 plays, 9 yards, 01:20



SMU drive starts at 02:29

1-10 SMU48 (02:27) No Huddle-Shotgun #5 K.Dixon rush left for 2 yards gain to the SMU50 (#15 C.Bennett Jr.).

SMU50 (02:06) No Huddle-Shotgun #7 K.Jennings pass complete short left to #9 K.Smith caught at UVA37, for 16 yards to the P5

ÙVA34 (#9 J.Jackson), 1ST DOWN.

1-10 UVA34 (01:47) No Huddle-Shotgun #11 L.Johnson Jr. rush middle for 4 yards gain to the UVA30 (#93 B.Koudelka).

2-6 UVA30

PENALTY SMU False Start 5 yards from UVA30 to UVA35. NO PLAY. (00:53) No Huddle-Shotgun #11 L.Johnson Jr. rush middle for 1 yard gain to the UVA34 (#18 M.Diatta). 2-11 UVA35

3-10 UVA34 (00:17) No Huddle-Shotgun #7 K.Jennings pass complete short right to #11 L.Johnson Jr. caught at UVA33, for 3 yards to the UVA31 (#3 C.Thomas, Jr.).

		Time		1st D	owns		Conve	rsions			
Summary	Score	Poss	R	Р	X	Т	3rd	4td	Rushing	Passing	Penalties
SMU	7	07:33	1	4	0	5	1-4	0-0	11-42	6-9-0-108	4-28
Virginia	0	07:27	1	1	1	3	0-3	0-1	11-33	2-4-0-11	2-15



FIRST QUARTER	SMU	UVA
Score	7	0
FIRST DOWNS	5	3
RUSHES-YARDS (NET)	11-42	11-33
PASSING YDS (NET)	108	11
Passes Cmp-Att-Int	6-9-0	2-4-0
TOTAL OFFENSE PLAYS-YARDS	20-150	15-44
Fumble Returns-Yards	0-0	0-0
Punt Returns-Yards	1-0	1-13
Kickoff Returns-Yards	0-0	0-0
Interception Returns-Yards	0-0	0-0
Punts (Number-Avg)	2-41.5	2-47.0
Fumbles-Lost	0-0	0-0
Penalties-Yards	4-28	2-15
Possession Time	07:33	07:27
Third-Down Conversions	1 of 4	0 of 3
Fourth-Down Conversions	0 of 0	0 of 1
Red-Zone Scores-Chances	1-1	0-0
SMU	VIRGINIA	

Rushing	No.	Gain	Loss	Net	TD	Lg	Avg
Brashard Smith	7	32	0	32	1	11	4.6
LJ Johnson Jr.	2	5	0	5	0	4	2.5
Roderick Daniels, Jr.	1	3	0	3	0	3	3.0
Kelvontay Dixon	1	2	0	2	0	2	2.0
Passing	C-A-I	,	/ds	TD	Long	g	Sack
Kevin Jennings	6-9-0		108	0	52		0
Receiving	TAR	No.	Yard	s Y	AC	TD	Long
Kelvontay Dixon	2	2	71	5	i9	0	52
Key'Shawn Smith	2	1	16	;	3	0	16
Roderick Daniels, Jr.	1	1	12	()	0	12
Jordan Hudson	2	1	6		4	0	6
Punting	No.	Yds	Avg	Lo	ng	In20	ТВ
Isaac Pearson	2	83	41.5	5	5	0	0
Punt Returns	No.		Yards		TD	L	.ong
Roderick Daniels, Jr.	1		0		0		0
Kick Returns	No.		Yards		TD	L	.ong
Tackles	UA-	A	Total		Sacks	3	TFL
Kobe Wilson	0-3		3		0.0		0.0
Ahmaad Moses	2-0		2		0.0		1.0
Ahmad Walker	2-0		2		0.0		0.0

Rushing	No.	Gain	Loss	Net	TD	Lg	Avg
Anthony Colandrea	6	27	10	17	0	11	2.8
Kobe Pace	5	16	0	16	0	6	3.2

Passing	C-A-I	Υ	ds TI) Lo	ng	Sack
Anthony Colandrea	2-4-0		11 0	1:	2	1
Receiving	TAR	No.	Yards	YAC	TD	Long
Tyler Neville	1	1	12	11	0	12
Kameron Courtney	1	1	-1	0	0	0
Xavier Brown	1	0	0	0	0	0
Kobe Pace	1	0	0	0	0	0
Punting	No.	Yds	Avg	Long	In20	ТВ
Daniel Sparks	2	94	47.0	57	1	0
Punt Returns	No.		Yards	TD	L	ong.
Ethan Davies	1		13	0		13
Kick Returns	No.		Yards	TD	L	ong.
Tackles	UA-A	١	Total	Sack	s	TFL
Jermarian Jackson	3-2		5	0.0		0.0
Chico Bennett Jr.	2-0		2	0.0		0.0
Corey Thomas, Jr.	1-1		2	0.0		0.0
Dorian Jones	0-2		2	0.0		0.0
						V-H

1st 07:58 SMU - #1 B.Smith 4 yd rush (#41 C.Rogers kick), 7-78, 01:52

2

0.0

0.0

2-0

Mike Lockhart

Qtr Time Scoring Play

7-0



P4

R5



2nd Quarter

UVA31 (14:58) #41 C.Rogers field goal attempt from 48 yards NO GOOD (H: #49 I.Pearson, LS: #48 W.Benton), clock 14:55. 4-7 6 plays, 21 yards, 02:34

Virginia drive starts at 14:55

- (14:52) No Huddle-Shotgun #0 X.Brown rush left for 0 yards to the UVA31 (#24 K.Wilson; #23 I.Nwokobia). 1-10 UVA31 2-10 UVA31 (14:13) No Huddle-Shotgun #10 A.Colandrea pass incomplete short left to #6 J.Wilson thrown to UVA37.
- (14:08) No Huddle-Shotgun #10 A.Colandrea pass complete short left to #8 M.Fields caught at UVA37, for 11 yards to the 3-10 UVA31 UVA42 (#23 I.Nwokobia; #2 J.McGill), 1ST DOWN.
- 1-10 UVA42 (13:44) No Huddle-Shotgun #10 A.Colandrea pass complete short left to #16 T.Neville caught at UVA47, for 5 yards to the UVA47 (#23 I.Nwokobia), out of bounds.
- 2-5 UVA47 (13:23) No Huddle-Shotgun #5 K.Pace rush left for 6 yards gain to the SMU47 (#24 K.Wilson), 1ST DOWN.
- (13:01) No Huddle-Shotgun #10 A.Colandrea pass incomplete deep left to #8 M.Fields thrown to SMU16. 1-10 SMU47
- 2-10 SMU47 (12:54) No Huddle-Shotgun #10 A.Colandrea pass complete short left to #0 X.Brown caught at SMU49, for 4 yards to the SMU43 (#58 I.Smith; #2 J.McGill).
- (12:44) Timeout. 3-6 SMU43 (12:28) No Huddle-Shotgun #5 K.Pace rush middle for 3 yards gain to the SMU40 (#5 E.Roberts).
- SMU40 4-3 (11:53) No Huddle-Shotgun #10 A.Colandrea pass complete short right to #16 T.Neville caught at SMU34, for 12 yards to P6 the SMU28 (#24 K.Wilson; #34 A.Walker), 1ST DOWN.
- 1-10 SMU28 (11:11) No Huddle-Shotgun #5 K.Pace rush right for 1 yard gain to the SMU27 (#24 K.Wilson).
- 2-9 SMU27 (10:24) No Huddle-Shotgun #10 A.Colandrea pass complete short right to #5 K.Pace caught at SMU31, for 5 yards to the SMU22 (#23 I.Nwokobia).
- SMU22 (09:43) No Huddle-Shotgun #28 N.Vaughn rush middle for 3 yards gain to the SMU19 (#34 A.Walker). 3-4 (09:23) Timeout by UVA.
- SMU19 (09:20) No Huddle-Shotgun #5 K.Pace rush middle for 2 yards gain to the SMU17 (#34 A.Walker; #94 J.Jefferson) 4-1 PENALTY UVA Illegal Substitution 5 yards from SMU19 to SMU24. NO PLAY
- 4-6 SMU24 (09:15) #41 W.Bettridge field goal attempt from 41 yards NO GOOD (H: #38 D.Sparks, LS: #81 P.Bunch), clock 09:14. 13 plays, 45 yards, 05:41

SMU drive starts at 09:14

- (09:19) Timeout.
- 1-10 SMU24 (09:16) No Huddle-Shotgun #11 L.Johnson Jr. rush middle for 2 yards gain to the SMU26 (#3 C.Thomas, Jr.; #82 K.Butler).
- 2-8 SMU₂₆ (08:58) No Huddle-Shotgun #7 K.Jennings pass complete short right to #8 J.Hudson caught at SMU34, for 8 yards to the P6 SMU34 (#29 K.Shine), 1ST DOWN.
- 1-10 SMU34 (08:32) No Huddle-Shotgun #7 K.Jennings pass complete short right to #8 J.Hudson caught at SMU44, for 11 yards to the P7 SMU45 (#29 K.Shine), 1ST DOWN.
- 1-10 SMU45 (08:14) No Huddle-Shotgun #7 K.Jennings pass complete short middle to #11 L.Johnson Jr. caught at UVA48, for 9 yards to the UVA46 (#11 D.Jones).
- UVA46 2-1 (07:58) No Huddle-Shotgun #11 L.Johnson Jr. rush middle for 0 yards to the UVA46 (#8 T.McDonald).
- 3-1 UVA46 (07:24) No Huddle-Shotgun #11 L.Johnson Jr. rush middle for 7 yards gain to the UVA39 (#20 J.Sanker; #30 E.Minter), 1ST R8
- 1-10 UVA39 (06:49) No Huddle-Shotgun #11 L.Johnson Jr. rush middle for 3 yards gain to the UVA36 (#29 K.Shine; #30 E.Minter).
- UVA36 P9 2-7 (06:31) No Huddle-Shotgun #7 K.Jennings pass complete short right to #13 R.Daniels, Jr. caught at UVA25, for 19 yards to the UVA17 (#8 T.McDonald), 1ST DOWN. (06:07) Timeout.
- 1-10 UVA17 (05:56) No Huddle-Shotgun #7 K.Jennings pass complete short middle to #8 J.Hudson caught at UVA04, for 17 yards to the P10 UVA00 TOUCHDOWN, clock 05:52, 1ST DOWN.
 - #41 C.Rogers kick attempt good (H: #49 I.Pearson, LS: #48 W.Benton) UVA03

SMU 14, Virginia 0.

9 plays, 76 yards, 03:22 (05:52) #41 C.Rogers kickoff 65 yards to the UVA00, Touchback.

Virginia drive starts at 05:52

- 1-10 UVA25 (05:49) No Huddle-Shotgun #28 N.Vaughn rush middle for 2 yards gain to the UVA27 (#54 A.Kilgore).
- UVA27 (05:19) No Huddle-Shotgun #10 A.Colandrea pass complete short right to #44 S.Wood Jr. caught at UVA29, for 3 yards to 2-8 the UVA30 (#23 I.Nwokobia)
- UVA30 (04:41) No Huddle-Shotgun #10 A.Colandrea sacked for loss of 5 yards to the UVA25 (#58 I.Smith).
- 4-10 UVA25 (04:08) #38 D.Sparks punt 51 yards to the SMU24 fair catch by #13 R.Daniels, Jr. at SMU24.

SMU drive starts at 04:04

- 1-10 SMU24 (04:00) No Huddle-Shotgun #7 K.Jennings pass complete short middle to #8 J.Hudson caught at SMU22, for 1 yard to the SMU25 (#4 K.Smith).
- 2-9 SMU25 (03:43) No Huddle-Shotgun #7 K.Jennings pass complete short left to #13 R.Daniels, Jr. caught at SMU20, for 15 yards to P11 the SMU40 (#8 T.McDonald), out of bounds, 1ST DOWN.

3 plays, 0 yards, 01:48

- 1-10 SMU40 P12 (03:22) No Huddle-Shotgun #7 K.Jennings pass complete short middle to #9 K.Smith caught at UVA41, for 22 yards to the UVA38 (#11 D.Jones), 1ST DOWN.
- 1-10 UVA38 (03:00) No Huddle-Shotgun #1 B.Smith rush right for 4 yards gain to the UVA34 (#9 J.Jackson).
- UVA34 (02:38) No Huddle-Shotgun #1 B.Smith rush middle for 2 yards gain to the UVA32 (#20 J.Sanker). 2-6
 - (02:00) Timeout.
- P13 UVA32 (01:57) No Huddle-Shotgun #7 K.Jennings pass complete short right to #8 J.Hudson caught at UVA21, for 13 yards to the 3-4 UVA19 (#3 C.Thomas, Jr.), 1ST DOWN.
- 1-10 UVA19 (01:47) No Huddle-Shotgun #7 K.Jennings pass incomplete short middle to #88 M.Hibner thrown to UVA00.
- 2-10 UVA19 (01:44) No Huddle-Shotgun #1 B.Smith rush right for 2 yards gain to the UVA17 (#20 J.Sanker).
 - (01:36) Timeout by UVA.
- UVA17 3-8 (01:35) No Huddle-Shotgun #7 K.Jennings pass complete short right to #88 M.Hibner caught at UVA18, for 1 yard loss to the UVA18, out of bounds at UVA18.
- (01:25) #41 C.Rogers field goal attempt from 35 yards GOOD (H: #49 I.Pearson, LS: #48 W.Benton), clock 01:25 4-9 U<u>VA18</u> SMU 17, Virginia 0.



R7

10 plays, 58 yards, 02:39

(01:25) #41 C.Rogers kickoff 65 yards to the UVA00, Touchback.

Virginia drive starts at 01:25

1-10 UVA25 (01:23) No Huddle-Shotgun #10 A.Colandrea rush right for 0 yards to the UVA25, out of bounds at UVA25.

2-10 UVA25 (01:16) No Huddle-Shotgun #10 A.Colandrea rush middle for 13 yards gain to the UVA38 (#24 K.Wilson), 1ST DOWN.

1-10 UVA38 (00:59) No Huddle-Shotgun #10 A.Colandrea pass incomplete short left to #2 A.Greene Jr. thrown to UVA45 QB hurried by #6 J.Harvey.

2-10 UVA38 (00:54) No Huddle-Shotgun #10 A.Colandrea pass complete short left to #3 D.Hawthorne caught at UVA36, for 2 yards to the UVA40 (#3 A.Moses).

3-8 UVA40 (00:28) No Huddle-Shotgun #10 A.Colandrea sacked for loss of 12 yards to the UVA28 (#58 I.Smith).

4-20 UVA28 (00:23) #38 D.Sparks punt 49 yards to the SMU23 fair catch by #13 R.Daniels, Jr. at SMU23.

5 plays, 3 yards, 01:07

SMU drive starts at 00:18

1-10 SMU23 (00:15) No Huddle-Shotgun #1 B.Smith rush middle for 1 yard loss to the SMU22 (#15 C.Bennett Jr.).

1 plays, -1 yards, 00:18

		Time	1st Downs Conversions								
Summary	Score	Poss	R	Р	X	Т	3rd	4td	Rushing	Passing	Penalties
SMU	10	06:24	1	7	0	8	2-3	0-0	8-19	10-11-0-114	0-0
Virginia	0	08:36	2	2	0	4	1-5	1-1	10-11	7-10-0-42	1-5





SECOND QUARTER	SMU	UVA
Score	10	0
FIRST DOWNS	8	4
RUSHES-YARDS (NET)	8-19	10-11
PASSING YDS (NET)	114	42
Passes Cmp-Att-Int	10-11-0	7-10-0
TOTAL OFFENSE PLAYS-YARDS	19-133	20-53
Fumble Returns-Yards	0-0	0-0
Punt Returns-Yards	0-0	0-0
Kickoff Returns-Yards	0-0	0-0
Interception Returns-Yards	0-0	0-0
Punts (Number-Avg)	0-0.0	2-50.0
Fumbles-Lost	0-0	0-0
Penalties-Yards	0-0	1-5
Possession Time	06:24	08:36
Third-Down Conversions	2 of 3	1 of 5
Fourth-Down Conversions	0 of 0	1 of 1
Red-Zone Scores-Chances	2-2	0-1
SMU	VIRGINIA	

Punting

Daniel Sparks

		Civi	0				
Rushing	No.	Gain	Loss	Net	TD	Lg	Avg
LJ Johnson Jr.	4	12	0	12	0	7	3.0
Brashard Smith	4	8	1	7	0	4	1.8

Passing	C-A	-I	Yds	TD	Long	Sack
Kevin Jennings	10-11	I-0	114	1	22	0
Receiving	TAR	No.	Yards	YAC	TD	Long
Jordan Hudson	5	5	50	10	1	17
Roderick Daniels, Jr.	2	2	34	28	0	19
Key'Shawn Smith	1	1	22	3	0	22
LJ Johnson Jr.	1	1	9	2	0	9
Punting	No.	Yds	Avg	Long	In20	ТВ

Punt Returns	No.	Yards	TD	Long
Kick Returns	No.	Yards	TD	Long
Tackles	UA-A	Total	Sacks	TFL
Isaiah Nwokobia	3-2	5	0.0	0.0
Kobe Wilson	3-2	5	0.0	0.0
Isaiah Smith	2-1	3	2.0	2.0
Ahmad Walker	1-1	2	0.0	0.0

Qtr	Time	Scoring Play
2nd	05:52	SMU - #8 J.Hudson 17 yd pass from #7 K.Jennings (#41 C.Rogers kick), 9-76, 03:22
2nd	01.25	SMIL - #41 C Bogers 35 vd FG 10-58 02:39

		VIRG	INIA				
Rushing	No.	Gain	Loss	Net	TD	Lg	Avg
Kobe Pace	3	10	0	10	0	6	3.3
Noah Vaughn	2	5	0	5	0	3	2.5
Xavier Brown	1	0	0	0	0	0	0.0
Anthony Colandrea	4	13	13 17		0	13	-1.0
Passing	C-A	-I	Yds	TD	Long	3	Sack
Anthony Colandrea	7-10	-0	42	0	12		2
Receiving	TAR	No.	Yards	s YA	C .	ΤD	Long
Tyler Neville	2	2	17	6	;	0	12
Malachi Fields	2	1	11	5	j	0	11
Kobe Pace	1	1	5	9)	0	5
Xavier Brown	1	1	4	6	;	0	4

Punt Returns	No.	Yards	TD	Long	
Kick Returns	No.	Yards	TD	Long	
Tackles	UA-A	Total	Sacks	TFL	
Jonas Sanker	2-1	3	0.0	0.0	
Kempton Shine	2-1	3	0.0	0.0	
Trey McDonald	3-0	3	0.0	0.0	
Corey Thomas, Jr.	1-1	2	0.0	0.0	
				V-H	

Yds

100

Avg

50.0

Long

No.

2

7-0 10-0

In20

0

ΤВ

0



R9

R10



3rd Quarter

(15:00) #41 C.Rogers kickoff 52 yards to the UVA13 fair catch by #4 C.Tyree at UVA13.

Virginia drive starts at 15:00

- 1-10 UVA25 (14:57) No Huddle-Shotgun #10 A.Colandrea pass complete short right to #8 M.Fields caught at UVA37, for 12 yards to the P8 UVA37 (#1 B.Crossley), out of bounds, 1ST DOWN.
- 1-10 UVA37 (14:30) No Huddle-Shotgun #28 N. Vaughn rush middle for 2 yards gain to the UVA39 (#6 J. Harvey).
- 2-8 UVA39 (14:13) No Huddle-Shotgun #10 A.Colandrea pass complete short right to #28 N.Vaughn caught at UVA38, for 2 yards to the UVA41 (#1 B.Crossley), out of bounds.
- 3-6 UVA41 (13:40) No Huddle-Shotgun #10 A.Colandrea sacked for loss of 8 yards to the UVA33 (#6 J.Harvey, #34 A.Walker).
- 4-14 UVA33 (12:59) #38 D.Sparks punt 43 yards to the SMU24 #13 R.Daniels, Jr. return 48 yards to the UVA28 (#20 J.Sanker). 4 plays, 8 yards, 02:13

SMU drive starts at 12:47

- 1-10 UVA28 (12:42) No Huddle-Shotgun #7 K.Jennings pass complete short middle to #13 R.Daniels, Jr. caught at UVA32, for 1 yard loss to the UVA29 (#3 C.Thomas, Jr.).
- 2-11 UVA29 (12:11) No Huddle-Shotgun #7 K.Jennings pass complete short left to #88 M.Hibner caught at UVA13, for 20 yards to the UVA09 (#20 J.Sanker), 1ST DOWN.
- 1-G UVA09 (11:50) No Huddle-Shotgun #1 B.Smith rush middle for 1 yard gain to the UVA08 (#55 A.Britton).
- 2-G UVA08 (11:19) PENALTY SMU False Start (#59 P.Williams) 5 yards from UVA08 to UVA13. NO PLAY.
- 2-G UVA13 (11:01) No Huddle-Shotgun #1 B.Smith rush right for 13 yards gain to the UVA00 TOUCHDOWN nullified by penalty, clock
- 10:56 PENALTY SMU Tripping (#51 J.Osborne) 15 yards from UVA13 to UVA28. NO PLAY. 2-G UVA28 (10:51) No Huddle-Shotgun #7 K.Jennings pass incomplete deep middle to #1 B.Smith thrown to UVA06.
- 3-G UVA28 (10:48) No Huddle-Shotgun #7 K.Jennings pass complete short middle to #11 L.Johnson Jr. caught at UVA24, for 6 yards to the UVA22 (#11 D.Jones).
- 4-G UVA22 (10:15) #41 C.Rogers field goal attempt from 39 yards GOOD (H: #49 I.Pearson, LS: #48 W.Benton), clock 10:12.

SMU 20, Virginia 0.

6 plays, 6 yards, 02:35

(10:12) Timeout.

(10:12) #41 C.Rogers kickoff 54 yards to the UVA11 #4 C.Tyree return 0 yards to the UVA11, End Of Play.

Virginia drive starts at 10:12

- 1-10 UVA11 (10:08) No Huddle-Shotgun #10 A.Colandrea pass incomplete deep left to #8 M.Fields thrown to SMU48 broken up by #7 D.Harmon.
- 2-10 UVA11 (10:00) No Huddle-Shotgun #28 N. Vaughn rush middle for 12 yards gain to the UVA23 (#23 I.Nwokobia), 1ST DOWN.
- 1-10 UVA23 (09:30) No Huddle-Shotgun #10 A.Colandrea rush right for 12 yards gain to the UVA35 (#3 A.Moses), out of bounds, 1ST DOWN.

(09:17) Timeout.

1-10 UVA35 (09:07) No Huddle-Shotgun #10 A.Colandrea pass incomplete short left to #85 K.Courtney thrown to UVA31 broken up by #5 E.Roberts.

6 plays, 24 yards, 02:04

- 2-10 UVA35 (09:05) No Huddle-Shotgun #10 A.Colandrea pass incomplete short right thrown to UVA33 QB hurried by #58 I.Smith.
- 3-10 UVA35 (08:57) No Huddle-Shotgun #10 A.Colandrea rush middle for 0 yards to the UVA35 (#58 I.Smith; #34 A.Walker).
- 4-10 UVA35 (08:17) #38 D.Sparks punt 45 yards to the SMU20 #13 R.Daniels, Jr. return 1 yard to the SMU21 (#25 D.Lane Jr.).

SMU drive starts at 08:08

(08:08) Timeout.

- 1-10 SMU21 (08:06) No Huddle-Shotgun #7 K.Jennings pass complete short right to #5 K.Dixon caught at SMU27, for 8 yards to the SMU29 (#9 J.Jackson).
- 2-2 SMU29 (07:47) No Huddle-Shotgun #7 K.Jennings pass intercepted by #3 C.Thomas, Jr. at SMU34 #3 C.Thomas, Jr. return 0 yards to the SMU34 (#1 B.Smith).

Virginia drive starts at 07:45

- 1-10 SMU34 (07:43) No Huddle-Shotgun #10 A.Colandrea pass complete short left to #16 T.Neville caught at SMU36, for 6 yards to the SMU28 (#2 J.McGill; #24 K.Wilson).
- 2-4 SMU28 (07:16) No Huddle-Shotgun #28 N. Vaughn rush middle for 8 yards gain to the SMU20 (#81 J. Harrison-Hunte), 1ST DOWN. R11

2 plays, 8 yards, 00:23

- 1-10 SMU20 (06:35) No Huddle-Shotgun #28 N.Vaughn rush middle for 0 yards to the SMU20 (#34 A.Walker).
- 2-10 SMU20 (06:00) No Huddle-Shotgun #10 A.Colandrea pass complete short right to #1 S.Harrison caught at SMU20, for 3 yards to the SMU17 (#23 I.Nwokobia).
- 3-7 SMU17 (05:23) No Huddle-Shotgun #10 A.Colandrea pass complete short left to #1 S.Harrison caught at SMU19, for 1 yard loss to the SMU18 (#34 A.Walker; #22 C.Sanders Jr.).
- 4-8 SMU18 (04:42) No Huddle-Shotgun #10 A.Colandrea sacked for loss of 8 yards to the SMU26 (#81 J.Harrison-Hunte), TURNOVER ON DOWNS.

SMU drive starts at 04:38

1-10 SMU26 (04:37) No Huddle-Shotgun #1 B.Smith rush middle for 5 yards gain to the SMU31 (#30 E.Minter).

2-5 SMU31 (04:00) No Huddle-Shotgun #1 B.Smith rush middle for 6 yards gain to the SMU37 (#15 C.Bennett Jr.; #30 E.Minter), 1ST R15 DOWN.

6 plays, 8 yards, 03:07

- 1-10 SMU37 (03:19) No Huddle-Shotgun #1 B.Smith rush middle for 0 yards to the SMU37 (#8 T.McDonald).
- 2-10 SMU37 (02:45) No Huddle-Shotgun #7 K.Jennings pass incomplete short left to #44 S.Eby thrown to SMU41 broken up by #20 J.Sanker.
- 3-10 SMU37 (02:41) No Huddle-Shotgun #7 K.Jennings pass complete short middle to #13 R.Daniels, Jr. caught at SMU49, for 13 yards P16 to the SMU50 (#4 K.Smith), 1ST DOWN.
- 1-10 SMU50 (01:56) No Huddle-Shotgun #1 B.Smith rush middle for 4 yards gain to the UVA46 (#82 K.Butler).
- 2-6 UVA46 (01:10) No Huddle-Shotgun #7 K.Jennings pass incomplete deep right to #5 K.Dixon thrown to UVA16 broken up by #4 K.Smith QB hurried by #82 K.Butler. The previous play is under automatic review "Incomplete pass". PLAY STANDS.
- 3-6 UVA46 (01:02) No Huddle-Shotgun #7 K.Jennings pass complete short right to #5 K.Dixon caught at UVA38, for 10 yards to the P17 UVA36, out of bounds at UVA36, 1ST DOWN.
- 1-10 UVA36 (00:17) No Huddle-Shotgun #7 K.Jennings rush right for 0 yards to the UVA36 (#15 C.Bennett Jr.; #9 J.Jackson).





		Time		1st D	owns		Conve	rsions			
Summary	Score	Poss	R	Р	X	Т	3rd	4td	Rushing	Passing	Penalties
SMU	3	07:36	1	3	0	4	2-3	0-0	6-16	6-10-1-56	2-20
Virginia	0	07:24	3	1	0	4	0-3	0-1	8-18	5-8-0-22	0-0



THIRD QUARTER	SMU	UVA
Score	3	0
FIRST DOWNS	4	4
RUSHES-YARDS (NET)	6-16	8-18
PASSING YDS (NET)	56	22
Passes Cmp-Att-Int	6-10-1	5-8-0
TOTAL OFFENSE PLAYS-YARDS	16-72	16-40
Fumble Returns-Yards	0-0	0-0
Punt Returns-Yards	2-49	0-0
Kickoff Returns-Yards	0-0	1-0
Interception Returns-Yards	0-0	1-0
Punts (Number-Avg)	0-0.0	2-44.0
Fumbles-Lost	0-0	0-0
Penalties-Yards	2-20	0-0
Possession Time	07:36	07:24
Third-Down Conversions	2 of 3	0 of 3
Fourth-Down Conversions	0 of 0	0 of 1
Red-Zone Scores-Chances	2-2	0-1
SMU	VIRGINIA	

SMU									
Rushing	No.	Gain	Loss	Net	TD	Lg	Avg		
Brashard Smith	5	16	0	16	0	6	3.2		
Kevin Jennings	1	0	0	0	0	0	0.0		
Passing	C-A	-I	Yds	TD	Long	l	Sack		
Kevin Jennings	6-10	-1	56	0	20		0		
Receiving	TAR	No.	Yards	S YA	C 1	D	Long		
Kelvontay Dixon	3	2	18	4		0	10		
Roderick Daniels, Jr.	2	2	12	4	ļ	0	13		
Matthew Hibner	1	1	20	4		0	20		
LJ Johnson Jr.	1	1	6	2	2	0	6		
Punting	No.	Yds	Avg	Lor	ıg l	ln20	ТВ		

Punt Returns	No.	Yards	TD	Long
Roderick Daniels, Jr.	2	49	0	48
Kick Returns	No.	Yards	TD	Long

Tackles	UA-A	Total	Sacks	TFL
Ahmad Walker	1-3	4	0.5	1.0
Brandon Crossley	2-0	2	0.0	0.0
Isaiah Nwokobia	2-0	2	0.0	0.0
Jahfari Harvey	1-1	2	0.5	0.5
Qtr Time Scoring P	lay			

		V L					
Rushing	No.	Gain	Loss	Net	TD	Lg	Avg
Noah Vaughn	4	22	0	22	0	12	5.5
Anthony Colandrea	4	12	16	-4	0	12	-1.0
Passing	C-A-I	Y	'ds	TD	Long	ĺ	Sack
Anthony Colandrea	5-8-0)	22	0	12		2
Receiving	TAR	No.	Yard	s YA	C .	TD	Long
Suderian Harrison	2	2	2	2	ļ	0	3
Malachi Fields	2	1	12	()	0	12
Tyler Neville	1	1	6	8	3	0	6
Noah Vaughn	1	1	2	3	3	0	2
Punting	No.	Yds	Avg	Lor	ng	In20	ТВ
Daniel Sparks	2	88	44.0	45	5	0	0
Punt Returns	No.		Yards		TD	L	ong

Kick Returns	No.	Yards	TD	Long
Chris Tyree	1	0	0	0
Tackles	UA-A	Total	Sacks	TFL
Chico Bennett Jr.	0-2	2	0.0	0.0
Ethan Minter	1-1	2	0.0	0.0
Jermarian Jackson	1-1	2	0.0	0.0
Jonas Sanker	2-0	2	0.0	0.0
				V-H

3rd 10:12 SMU - #41 C.Rogers 39 yd FG, 6-6, 02:35

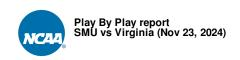
3-0



R13

P20

R14



4th Quarter

2-10	UVA36	(14:58) No Huddle-Shotgun #1 B.Smith rush middle for 4 yards gain to the UVA32 (#55 A.Britton).	
3-6	UVA32	(14:16) No Huddle-Shotgun #7 K.Jennings pass complete short middle to #11 L.Johnson Jr. caught at UVA27, for 31 yards	P18
		to the UVA01 (#30 E.Minter), out of bounds, 1ST DOWN.	
1-G	UVA01	(13:50) No Huddle-Shotgun #11 L.Johnson Jr. rush middle for 0 yards to the UVA01 (#55 A.Britton; #90 J.Carter).	
2-G	UVA01	(13:08) No Huddle-Shotgun #1 B.Smith rush middle for 0 yards to the UVA01 (#90 J.Carter; #5 K.Robinson).	
3-G	UVA01	(12:22) No Huddle-Shotgun #7 K.Jennings rush middle for 1 yard gain to the UVA00 TOUCHDOWN, clock 12:21.	
	UVA03	#7 K.Jennings pass attempt failed.	

SMU 26, Virginia 0.

14 plays, 74 yards, 07:17

3 plays, -2 yards, 02:01

(12:21) Timeout.

(12:21) #41 C.Rogers kickoff 65 yards to the UVA00, Touchback.

Virginia drive starts at 12:21

- 1-10 UVA25 (12:19) No Huddle-Shotgun #10 A.Colandrea sacked for loss of 5 yards to the UVA20 (#15 C.Robertson).
- 2-15 UVA20 (11:45) No Huddle-Shotgun #10 A.Colandrea sacked for loss of 3 yards to the UVA17 (#15 C.Robertson).
- 3-18 UVA17 (11:03) No Huddle-Shotgun #10 A.Colandrea pass complete short left to #28 N.Vaughn caught at UVA18, for 6 yards to the UVA23 (#2 J.McGill; #34 A.Walker), out of bounds.
- 4-12 UVA23 (10:25) #38 D.Sparks punt 51 yards to the SMU26 fair catch by #13 R.Daniels, Jr. at SMU26.

SMU drive starts at 10:20

- 1-10 SMU26 (10:18) No Huddle-Shotgun #1 B.Smith rush middle for 4 yards gain to the SMU30 (#30 E.Minter; #18 M.Diatta).
 - (09:32) Timeout by SMU.
- 2-6 SMU30 (09:29) No Huddle-Shotgun #7 K.Jennings pass complete short left to #9 K.Smith caught at SMU26, for 2 yards loss to the SMU28 (#4 K.Smith).
- 3-8 SMU28 (08:47) No Huddle-Shotgun #7 K.Jennings sacked for loss of 1 yard to the SMU27 (#93 B.Koudelka), fumble by #7 K.Jennings recovered by UVA #15 C.Bennett Jr. at SMU27, End Of Play.

Virginia drive starts at 08:41

- 1-10 SMU27 (08:36) No Huddle-Shotgun #10 A.Colandrea pass incomplete short left to #4 C.Tyree thrown to SMU31.
- 2-10 SMU27 (08:33) No Huddle-Shotgun #10 A.Colandrea rush right for 10 yards gain to the SMU17, out of bounds at SMU17, 1ST R12 DOWN.

3 plays, 1 yards, 01:39

- 1-10 SMU17 (07:59) No Huddle-Shotgun #10 A.Colandrea pass complete short left to #28 N.Vaughn caught at SMU11, for 8 yards to the SMU09 (#1 B.Crossley).
- 2-2 SMU09 (07:23) No Huddle-Shotgun #10 A.Colandrea sacked for loss of 1 yard to the SMU10 (#54 A.Kilgore).
- 3-3 SMU10 (06:42) No Huddle-Shotgun #28 N.Vaughn rush middle for 6 yards gain to the SMU04 (#34 A.Walker), 1ST DOWN.
- 1-G SMU04 (06:24) No Huddle-Shotgun #10 A.Colandrea sacked for loss of 18 yards to the SMU22 (#98 M.Yoan Sandjo-Njiki), fumble by #10 A.Colandrea recovered by UVA #10 A.Colandrea at SMU22, End Of Play.
- 2-G SMU22 (05:32) No Huddle-Shotgun #10 A.Colandrea pass complete short right to #8 M.Fields caught at SMU09, for 15 yards to the SMU07 (#22 C.Sanders Jr.).
- 3-G SMU07 (04:57) No Huddle-Shotgun #10 A.Colandrea rush right for 3 yards gain to the SMU04 (#3 A.Moses; #9 M.Lockhart). (04:25) Timeout by SMU.
- 4-G SMU04 (04:22) No Huddle-Shotgun #10 A.Colandrea pass complete short right to #8 M.Fields caught at SMU00, for 4 yards to the SMU00 TOUCHDOWN, clock 04:16.
 - SMU03 #41 W.Bettridge kick attempt good (H: #38 D.Sparks, LS: #81 P.Bunch)

SMU 26, Virginia 7.

9 plays, 27 yards, 04:25 (04:16) #38 D.Sparks onside kickoff 7 yards to the UVA42, End Of Play.

SMU drive starts at 04:15

- 1-10 UVA42 (04:13) No Huddle-Shotgun #11 L.Johnson Jr. rush middle for 1 yard gain to the UVA41 (#9 J.Jackson).
- 2-9 UVA41 (03:30) No Huddle-Shotgun #11 L.Johnson Jr. rush middle for 17 yards gain to the UVA24 (#40 R.Keys), 1ST DOWN.
- 1-10 UVA24 (02:43) No Huddle-Shotgun #11 L.Johnson Jr. rush middle for 3 yards gain to the UVA21 (#32 L.Danley; #85 J.Hayes). (02:00) Timeout.
- 2-7 UVA21 (01:57) No Huddle-Shotgun #11 L.Johnson Jr. rush middle for 5 yards gain to the UVA16 (#8 T.McDonald).
 - (01:45) Timeout by UVA.
- 3-2 UVA16 (01:42) No Huddle-Shotgun #7 K.Jennings pass complete short middle to #88 M.Hibner caught at UVA02, for 16 yards to the UVA00 TOUCHDOWN, clock 01:42, 1ST DOWN.
 - UVA03 #41 C.Rogers kick attempt good (H: #49 I.Pearson, LS: #48 W.Benton).

SMU 33, Virginia 7.

5 plays, 42 yards, 02:33

(01:42) #41 C.Rogers kickoff 60 yards to the UVA05 fair catch by #4 C.Tyree at UVA05.

Virginia drive starts at 01:42

- 1-10 UVA25 (01:39) No Huddle-Shotgun #28 N. Vaughn rush middle for 4 yards gain to the UVA29 (#32 B. Walton III).
- 2-6 UVA29 (01:04) No Huddle-Shotgun #28 N.Vaughn rush middle for 4 yards gain to the UVA33 (#16 D.Abiara; #32 B.Walton III).
- 3-2 UVA33 (00:24) No Huddle-Shotgun #28 N.Vaughn rush right for 3 yards gain to the UVA36 (#32 B.Walton III), 1ST DOWN.

 3 plays, 11 yards, 01:42

		Time		1st D	owns		Conve	ersions			
Summary	Score	Poss	R	Р	X	Т	3rd	4td	Rushing	Passing	Penalties
SMU	13	06:52	1	2	0	3	3-4	0-0	10-34	3-3-0-45	0-0
Virginia	7	80:80	3	0	0	3	2-4	1-1	10-3	4-5-0-33	0-0





FOURTH QUARTER									SMU				UVA		
Score									13				7		
FIRST DOWNS									3				3		
RUSHES-YARDS (N	ET)								10-34				10-3		
PASSING YDS (NET	Γ)								45				33		
Passes Cmp-Att-Int									3-3-0				4-5-0		
TOTAL OFFENSE P	LAYS-YAF	RDS							13-79				15-36		
Fumble Returns-Yard	ls								0-0				0-0		
Punt Returns-Yards									0-0				0-0		
Kickoff Returns-Yard	s								0-0				0-0		
Interception Returns-	Yards								0-0				0-0		
Punts (Number-Avg)									0-0.0				1-51.0		
Fumbles-Lost									1-1				1-0		
Penalties-Yards									0-0				0-0		
Possession Time									06:52				08:08		
Third-Down Conversion	ons								3 of 4				2 of 4		
Fourth-Down Convers	sions								0 of 0				1 of 1		
Red-Zone Scores-Ch	ances								1-1				1-1		
		SMI	U							VIRG	AINIA				
Rushing	No.	Gain	Loss	Net	TD	Lg	Avg	Rushing	No.	Gain	Loss	Net	TD	Lg	Avg
LJ Johnson Jr.	5	26	0	26	0	17	5.2	Noah Vaughn	4	17	0	17	0	6	4.2
Brashard Smith	3	8	0	8	0	4	2.7	Anthony Colandrea	6	13	27	-14	0	10	-2.3
Kevin Jennings	2	1	1	0	1	1	0.0								
Passing	C-A-I	Y	ds	TD	Long		Sack	Passing	C-A-	ı	Yds	TD	Long		Sack
Keyin Jennings	3-3-0	1	15	1	21		1	Anthony Colandrea	1-5-0	1	33	1	15		1

2.40.14.6 0.1.11.1	ŭ	•	•	•	•	
Kevin Jennings	2	1	1	0	1 1	0.0
Passing	C-A-I	Yo	ds TI) Lo	ong	Sack
Kevin Jennings	3-3-0	4	5 1	;	31	1
Receiving	TAR	No.	Yards	YAC	TD	Long
LJ Johnson Jr.	1	1	31	26	0	31
Matthew Hibner	1	1	16	2	1	16
Key'Shawn Smith	1	1	-2	2	0	0
Punting	No.	Yds	Avg	Long	In20	ТВ

Punt Returns	No.	Yards	TD	Long	Punt Returns	ı
Kick Returns	No.	Yards	TD	Long	Kick Returns	ı
Tackles	UA-A	Total	Sacks	TFL	Tackles	
Billy Walton III	2-1	3	0.0	0.0	Anthony Britton	
Ahmad Walker	1-1	2	0.0	0.0	Ethan Minter	
Cameron Robertson	2-0	2	2.0	2.0	Jahmeer Carter	
Ahmaad Moses	0-1	1	0.0	0.0	Billy Koudelka	
Qtr Time Scoring P	lay					
4th 12:21 SMU - #7 k	K.Jennings 1	yd rush (#13	R.Daniels, Jr.	pass from #	7 K.Jennings failed), 14-74	, 07:17

Passing	C-A-I	Y	as II) Lo	ng	Sack
Anthony Colandrea	4-5-0	;	33 1	1	5	4
Receiving	TAR	No.	Yards	YAC	TD	Long
Malachi Fields	2	2	19	2	1	15
Noah Vaughn	2	2	14	7	0	8
Chris Tyree	1	0	0	0	0	0
Punting	No.	Yds	Avg	Long	In20	ТВ
Daniel Sparks	1	51	51.0	51	0	0
Punt Returns	No.		Yards	TD	L	_ong
Kick Returns	No.		Yards	TD	L	_ong
Tackles	UA-A	١	Total	Sacl	(S	TFL
Anthony Britton	1-1		2	0.0)	0.0
Ethan Minter	1-1		2	0.0)	0.0
Jahmeer Carter	0-2		2	0.0)	0.0
Billy Koudelka	1-0		1	1.0		1.0
						V-H

4th	12:21	SMU - #7 K.Jennings 1 yd rush (#13 R.Daniels, Jr. pass from #7 K.Jennings failed), 14-74, 07:17	6-0
4th	04:16	UVA - #8 M.Fields 4 yd pass from #10 A.Colandrea (#41 W.Bettridge kick), 9-27, 04:25	6-7
4th	01:42	SMU - #88 M.Hibner 16 yd pass from #7 K.Jennings (#41 C.Rogers kick), 5-42, 02:33	13-7



SCORE BY QUARTERS

Team	1st	2nd	3rd	4th	Total
Virginia	0	3	8	6	17
Virginia Tech	10	10	10	7	37

SCORING SUMMARY

Qtr	Time	Scoring Play	V-H
1st	09:06	Hokies - #33 B.Tuten 6 yd rush (#17 J.Love kick), 11-90, 05:49	0-7
1st	01:16	Hokies - #17 J.Love 44 yd FG, 12-44, 06:51	0-10
2nd	02:46	Hoos - #41 W.Bettridge 37 yd FG, 6-34, 02:49	3-10
2nd	01:50	Hokies - #83 J.Lane 66 yd pass from #18 W.Watson III (#17 J.Love kick), 2-75, 00:56	3-17
2nd	00:00	Hokies - #17 J.Love 31 yd FG, 5-32, 00:54	3-20
3rd	10:05	Hokies - #18 W.Watson III 5 yd rush (#17 J.Love kick), 5-45, 02:13	3-27
3rd	05:23	Hoos - #7 T.Muskett 2 yd rush (#16 T.Neville pass from #7 T.Muskett), 10-75, 04:42	11-27
3rd	03:08	Hokies - #17 J.Love 28 yd FG, 7-64, 02:15	11-30
4th	13:12	Hoos - #7 T.Muskett 5 yd rush (#1 S.Harrison pass from #7 T.Muskett failed), 11-75, 04:56	17-30
4th	06:12	Hokies - #33 B.Tuten 58 yd rush (#17 J.Love kick), 4-77, 02:28	17-37

TIME DETAILS

Kickoff time: 08:06 PM End of Game: 11:21 PM Total elapsed: 03:14

OFFICIALS

Referee: Mike Roche Umpire: Michael Prowell Linesman: Baron Ballester Line judge: Benjamin Keller Back judge: Larry Whaley Field judge: Tony Tarantini Side judge: Jerry Hocker Center judge: Anthony Calabrese Replay Official: Rimas Kozica

WEATHER

Weather: Clear 31 F Wind: South West 4 mph



FULL GAME

VIRGINIA

RUSHING	No.	Gain	Loss	Net	TD	Lg	Avg
Tony Muskett	18	86	24	62	2	15	3.4
Chris Tyree	8	19	1	18	0	7	2.2
Noah Vaughn	6	18	2	16	0	6	2.7
Totals:	32	123	27	96	2	15	3.0

PASSING			C-A	I	Yds	TD	Lo	ng	Sack
Tony Muskett			19-3	6-2	178	0	2	24	5
	Tot	als:	19-3	6-2	178	0	2	4	5
RECEIVING			TAR	No.	Yard	s Y	AC	TD	Long
Suderian Harrison			9	5	54	1	6	0	24
Dakota Twitty			4	3	27	- 2	2	0	10
Kameron Courtney			2	2	25	2	20	0	19
Trell Harris			6	2	20	- (6	0	11
Malachi Fields			5	2	20	(0	0	16
Noah Vaughn			3	2	16	2	21	0	13
Tyler Neville			4	2	7	1	2	0	5
Chris Tyree			3	1	9	1	0	0	9
	Tot	als:	36	19	178	8	7	0	24
PUNTING			No.	Yds	Avg	Lo	ng	In20	ТВ
Daniel Sparks			4	208	52.0	5	9	2	0
	Tot	als:	4	208	52.0	5	9	2	0
RETURNS		Pun	t		Kickof	f	I	nter	cept
	No	Yds	Lg	No	Yds	Lg	No	Yd	s Lg
Ethan Davies	1	0	0	0	0	0	0	0	0
Chris Tyree	0	0	0	2	29	16	0	0	0
Totals:	1	0	0	2	29	16	0	0	0

FIELD GOALS	Qtr	Time	Dist	Result
Will Bettridge	2nd	02:46	37	GOOD

KICKOFFS	No.	Yard	s .	Avg	ТВ	ОВ
Daniel Sparks	3	194		64.7	2	0
ALL-PURPOSE	Rush	Rcv	KR	PR	IR	Total
Tony Muskett	62	0	0	0	0	62
Chris Tyree	18	9	29	0	0	56
Suderian Harrison	0	54	0	0	0	54
Noah Vaughn	16	16	0	0	0	32

FUMBLES Virginia - Tony Muskett 1-0 Virginia Tech - Ayden Greene 1-0,Jaylen Jones 1-0

VIRGINIA TECH

RUSHING		No.	Gain	Loss	Net	TD	Lg	Avg
Bhayshul Tuten		18	126	2	124	2	58	6.9
William Watson III		11	65	17	48	1	15	4.4
Jaylin Lane		3	17	0	17	0	14	5.7
Jeremiah Coney		2	8	0	8	0	8	4.0
Tyler Mason		3	6	0	6	0	6	2.0
Ayden Greene		1	1	0	1	0	1	1.0
TEAM		2	0	2	-2	0	0	-1.0
	Totals:	40	223	21	202	3	58	5.0
PASSING		С	-A-I	Yds	TD	Lor	ng	Sack
William Watson III		14	-21-0	254	1	66	3	2
	Totals:	14	-21-0	254	1	66	6	2
RECEIVING		TA	R No.	Yard	s Y	VC .	TD	Long
Jaylin Lane		4	4	91	3	8	1	66
Ayden Greene		3	3	36	1	7	0	15
Ali Jennings		2	2	51	1	0	0	40
Da'Quan Felton		3	2	50	8	3	0	42
Stephen Gosnell		5	2	17	(6	0	9
Benji Gosnell		1	1	9	(0	0	9
Bhayshul Tuten		2	0	0	()	0	0
	Totals:	20	14	254	7	9	1	66

PUNTING			No.	Yds	1	Avg	Lo	ng	In2	0	ТВ
Peter Moore			4	166	4	11.5	4	9	1		0
	Tot	als:	4	166	4	11.5	4	9	1		0
RETURNS		Pun	t		Kic	ckoff			Inter	ntercept	
	No	Yds	. Lg	No	Υ	ds	Lg	No	Y	İs	Lg
Thomas Williams	0	0	0	1		9	9	0	()	0
Jaylen Jones	0	0	0	0		0	0	1	2	7	27
Mansoor Delane	0	0	0	0		0	0	1	()	0
Totals:	0	0	0	1		9	9	2	2	7	27
FIELD GOALS			Qtr	1	im	ie	Di	st	R	esi	ult
John Love			1st	C	1:1	16	4	4	G	00	OD
John Love			2nd	C	0:0	00	3	1	GOO		DD
John Love			3rd	C	3:0	08	28	8	G	00	DD
KICKOFFS		,	No.	Ya	rd	s	Avg	ı	ТВ		ОВ
Kyle Lowe			7	4	39		62.7	7	2		0
ALL-PURPOSE		,	Rush	Ro	v	KR	P	R	IR	Т	otal
Bhayshul Tuten			124	C		0	C)	0		124
Jaylin Lane			17	9	1	0	C)	0	-	108
Ali Jennings			0	5	1	0	C)	0		51
Da'Quan Felton			0	50)	0	C)	0		50



FULL GAME	Hoos	Hokies
FIRST DOWNS	19	21
Rushing	9	12
Passing	8	8
Penalty	2	1
NET YARDS RUSHING	96	202
Rushing Attempts	32	40
Average Per Rush	3.0	5.0
Rushing Touchdowns	2	3
Yards Gained Rushing	123	223
Yards Lost Rushing	27	21
NET YARDS PASSING	178	254
Completions-Attempts-Int	19-36-2	14-21-0
Average Per Attempt	4.9	12.1
Average Per Completion	9.4	18.1
Passing Touchdowns	0	1
TOTAL OFFENSE YARDS	274	456
Total offense plays	68	61
Average Gain Per Play	4.0	7.5
Fumbles: Number-Lost	1-0	2-0
Penalties: Number-Yards	7-55	5-61
PUNTS-YARDS	4-208	4-166
Average Yards Per Punt	52.0	41.5
Net Yards Per Punt	52	41.5
Inside 20	2	1
50+ Yards	3	0
Touchbacks	0	0
Fair catch	3	2
KICKOFF-YARDS	3-194	7-439
Average Yards Per Kickoff	64.7	62.7
Net Yards Per Kickoff	45	41.9
Touchbacks	2	2
Fair Catch Yards	0	67
Punt returns: Number-Yards-TD	1-0-0	0-0-0
Average Per Return	0.0	0.0
Kickoff returns: Number-Yds-TD	2-29-0	1-9-0
Average Per Return	14.5	9.0
nterceptions: Number-Yds-TD	0-0-0	2-27-0
Fumble Returns: Number-Yds-TD	0-0-0	0-0-0
Miscellaneous Yards	0	0
Possession Time	28:42	31:18
1st Quarter	02:15	12:45
2nd Quarter	09:55	05:05
3rd Quarter	10:32	04:28
4th Quarter Third-Down Conversions	06:00	09:00
	5-13	6-13
Fourth-Down Conversions	1-3	0-0
Red-Zone Scores-Chances	3-3	4-5
Touchdowns Field goals	2	2
Field goals	1	2
Sacks By: Number-Yards	2-17	5-24
PAT Kicks	0-0	4-4
Pts Conversions	1-2	0-0
Field Goals	1-1	3-3
Points off Turnover	0	3



FULL GAME VIRGINIA

#	Name		Solo	Ast	Total	Sacks-Yds	TFL-Yds	FF	FR-Yds	Int-Yds	BrUp	Blks	QBH
20	Jonas Sanker		5	4	9	0.0-0	0.0-0	0	0-0	0-0	0	0	0
5	Kam Robinson		4	5	9	1.0-10	1.0-10	1	0-0	0-0	0	0	1
8	Trey McDonald		2	5	7	0.0-0	1.0-2	0	0-0	0-0	0	0	0
3	Corey Thomas, Jr.		2	4	6	0.0-0	0.0-0	0	0-0	0-0	0	0	0
4	Kendren Smith		2	3	5	0.0-0	0.0-0	0	0-0	0-0	0	0	0
82	Kameron Butler		1	4	5	0.5-4	0.5-4	0	0-0	0-0	0	0	0
9	Jermarian Jackson		2	2	4	0.0-0	0.0-0	0	0-0	0-0	0	0	0
18	Michael Diatta		1	3	4	0.5-3	0.5-3	0	0-0	0-0	0	0	0
15	Chico Bennett Jr.		2	1	3	0.0-0	0.0-0	0	0-0	0-0	0	0	0
90	Jahmeer Carter		0	3	3	0.0-0	0.0-0	0	0-0	0-0	0	0	0
29	Kempton Shine		2	0	2	0.0-0	0.0-0	0	0-0	0-0	1	0	0
55	Anthony Britton		0	2	2	0.0-0	0.0-0	0	0-0	0-0	0	0	0
32	Landon Danley		0	2	2	0.0-0	0.0-0	0	0-0	0-0	0	0	0
26	Ethan Davies		1	0	1	0.0-0	0.0-0	0	0-0	0-0	0	0	0
8	Malachi Fields		1	0	1	0.0-0	0.0-0	1	0-0	0-0	0	0	0
93	Billy Koudelka		0	1	1	0.0-0	0.0-0	0	0-0	0-0	0	0	0
11	Dorian Jones		0	1	1	0.0-0	0.0-0	0	0-0	0-0	0	0	0
		Totals	25	40	65	2.0-17	3.0-19	2	0-0	0-0	1	0	1

VIRGINIA TECH

# Name	Solo	Ast	Total	Sacks-Yds	TFL-Yds	FF	FR-Yds	Int-Yds	BrUp	Blks	QBH
20 Caleb Woodson	2	7	9	0.0-0	0.0-0	0	0-0	0-0	0	0	0
24 Jaden Keller	2	6	8	0.0-0	0.0-0	0	0-0	0-0	0	0	0
7 Keonta Jenkins	4	1	5	0.0-0	0.0-0	0	0-0	0-0	1	0	0
15 Jaylen Jones	3	2	5	0.0-0	0.0-0	0	0-0	1-27	1	0	0
44 Dorian Strong	2	3	5	0.0-0	0.0-0	0	0-0	0-0	1	0	0
4 Mansoor Delane	3	1	4	0.0-0	0.0-0	0	0-0	1-0	1	0	0
3 Sam Brumfield	1	3	4	0.0-0	0.0-0	0	0-0	0-0	0	0	0
52 Antwaun Powell-Ryland	3	0	3	3.0-12	3.0-12	1	0-0	0-0	0	0	0
18 Mose Phillips III	2	1	3	0.0-0	0.0-0	0	0-0	0-0	0	0	0
16 Aeneas Peebles	1	2	3	0.0-0	1.5-3	0	0-0	0-0	0	0	1
21 Quentin Reddish	1	2	3	0.0-0	0.0-0	0	0-0	0-0	0	0	0
22 Kelvin Gilliam Jr.	0	2	2	0.0-0	0.5-0	0	0-0	0-0	0	0	1
6 Josh Fuga	0	2	2	0.5-4	0.5-4	0	0-0	0-0	0	0	0
42 Aycen Stevens	1	0	1	0.0-0	0.0-0	0	0-0	0-0	0	0	0
91 Wilfried Pene	1	0	1	0.0-0	0.0-0	0	0-0	0-0	0	0	0
14 Jonathan Pennix	1	0	1	0.0-0	0.0-0	0	0-0	0-0	0	0	0
17 Cole Nelson	1	0	1	1.0-5	1.0-5	0	0-0	0-0	0	0	0
2 Keyshawn Burgos	0	1	1	0.0-0	0.0-0	0	0-0	0-0	0	0	0
0 Keli Lawson	0	1	1	0.0-0	0.0-0	0	0-0	0-0	0	0	0
1 Dante Lovett	0	1	1	0.0-0	0.0-0	0	0-0	0-0	0	0	0
31 Jason Abbey	0	1	1	0.5-3	0.5-3	0	0-0	0-0	0	0	0
23 Thomas Williams	0	0	0	0.0-0	0.0-0	0	0-0	0-0	1	0	0
Totals	s 28	36	64	5.0-24	7.0-27	1	0-0	2-27	5	0	2



VIRGINIA

VIRGINIA TECH

Pos	##	OFFENSE	Pos	##	OFFENSE
WR	11	Harris, Trell	WR	12	Gosnell, Stephen
TE	16	Neville, Tyler	QB	18	Watson III, William
RB	28	Vaughn, Noah	RB	33	Tuten, Bhayshul
TE	44	Wood Jr., Sackett	OC	61	Moore, Braelin
OL	51	Furnish, Ty	ОТ	65	Chaplin, Xavier
OL	52	Boley, McKale	OG	68	Moore, Kaden
OL	54	Steen, Blake	OT	70	Clements, Parker
OL	55	Stevens, Brian	OG	75	Schick, Bob
QB	7	Muskett, Tony	TE	82	Gosnell, Benji
OL	77	Josey, Noah	WR	83	Lane, Jaylin
WR	8	Fields, Malachi	WR	9	Felton, Da'Quan
Pos	##	DEFENSE	Pos	##	DEFENSE
DE	15	Bennett Jr., Chico	S	15	Jones, Jaylen
S	20	Sanker, Jonas	DT	16	Peebles, Aeneas
СВ	29	Shine, Kempton	S	18	Phillips III, Mose
S	3	Thomas, Jr., Corey	DE	2	Burgos, Keyshawn
DB	4	Smith, Kendren	LB	20	Woodson, Caleb
LB	5	Robinson, Kam	DT	22	Gilliam Jr., Kelvin
DT	55	Britton, Anthony	LB	24	Keller, Jaden
LB	8	McDonald, Trey	СВ	4	Delane, Mansoor
DE	82	Butler, Kameron	СВ	44	Strong, Dorian
CB	9	Jackson, Jermarian	DE	52	Powell-Ryland, Antwaun
DT	90	Carter, Jahmeer	LB	7	Jenkins, Keonta

Virginia

1-Harrison, Suderian, 10-Smiley III, Ben, 11-Jones, Dorian, 13-Brown, Myles, 18-Diatta, Michael, 25-Lane Jr., Davis, 25-Jones, Terrell, 26-Davies, Ethan, 27-Baker-Booker, Trent, 3-Hawthorne, Donte, 30-Minter, Ethan, 31-Gaffney, Micah, 32-Danley, Landon, 38-Sparks, Daniel, 4-Tyree, Chris, 40-Keys, Rob, 41-Bettridge, Will, 42-Cross, Kendall, 43-Kotter, Logan, 6-Wilson, JR, 60-Patterson, Charlie, 68-Witmer, Jack, 71-Nnanna, Ugonna, 72-York, Ben, 81-Bunch, Payton, 82-Wood, Eli, 83-Twitty, Dakota, 85-Hayes, Jewett, 85-Courtney, Kameron, 93-Koudelka, Billy

Virginia Tech

0-Lawson, Keli, 0-Jennings, Ali, 1-Lovet, Dante, 11-Alves, Devin, 13-Hairston, Ja'Ricous, 14-Pennix, Jonathan, 17-Nelson, Cole, 17-Love, John, 19-Locklear, Ben, 21-Reddish, Quentin, 21-Coney, Jeremiah, 23-Williams, Thomas, 23-Mason, Tyler, 25-Moore, Peter, 26-Greene, Ayden, 29-Spencer, Kaleb, 3-Brumfield, Sam, 30-Williams, Krystian, 31-Abbey, Jason, 35-Buetow, John, 36-Jones, Brody, 38-Lowe, Kyle, 39-McDonald, Jorden, 4-Fitzgerald, Chance, 42-Stevens, Aycen, 43-Hand, Josh, 5-Turner-Bradshaw, Xayvion, 52-Smedley, Tyler, 53-Ricard, Tommy, 53-Johnson, Will, 56-McCray, C.J., 57-Jennette, James, 6-Fuga, Josh, 6-Adams, Keylen, 63-Duggan, Griffin, 66-Cunningham, Montavious, 7-Wiggins, Chanz, 77-Meadows, Brody, 79-Garrett, Johnny, 86-Gallo, Nick, 87-Saint Germain, Harrison, 88-Wimbush, Zeke, 91-Pene, Wilfried, 96-Epling, Christian, 99-Laws, Emmett



VIRGINIA

			Drive Starte	ed		Drive En	nded	Consui	med
Team	Qtr	Spot	Time	Obtained	Spot	Time	How lost	PI - Yds	TOP
Hoos	1st	Hoos25	09:06	Kickoff	Hoos19	08:07	Punt	36	00:59
Hoos		Hoos07	01:11	Kickoff	Hoos34	12:42	Punt	7 - 27	03:29
Hoos	2nd	Hoos23	11:31	Punt	Hoos40	07:39	Punt	6 - 17	03:52
Hoos		Hoos47	05:35	Punt	Hokies19	02:46	*FIELD GOAL	6 - 34	02:49
Hoos		Hoos25	01:50	Kickoff	Hokies48	00:54	Interception	6 - 27	00:56
Hoos	3rd	Hoos25	15:00	Kickoff	Hoos45	12:18	Downs	6 - 20	02:42
Hoos		Hoos25	10:05	Kickoff	Hokies00	05:23	*TOUCHDOWN	10 - 75	04:42
Hoos		Hoos25	03:08	Kickoff	Hokies00	13:12	*TOUCHDOWN	11 - 75	04:56
Hoos	4th	Hoos19	09:42	Punt	Hoos18	08:40	Punt	31	01:02
Hoos		Hoos23	06:06	Kickoff	Hoos45	04:00	Interception	7 - 22	02:06
Hoos		Hoos24	02:46	Punt	Hoos21	01:48	Downs	43	00:58

Virginia	Q1	Q2	Q3	Q4	H1	H2	Total
Time of possession	02:15	09:55	10:32	06:00	12:10	16:32	28:42
3rd down conversions	1-3	2-4	2-3	0-3	3-7	2-6	5-13
Average field position	Hoos16	Hoos32	Hoos25	Hoos22	Hoos25	Hoos24	Hoos24
4th down conversions	0-0	0-0	0-1	1-2	0-0	1-3	1-3

VIRGINIA TECH

		Drive Started			Drive Started Drive Ended				med
Team	Qtr	Spot	Time	Obtained	Spot	Time	How lost	PI - Yds	TOP
Hokies	1st	Hokies10	14:55	Kickoff	Hoos00	09:06	*TOUCHDOWN	11 - 90	05:49
Hokies		Hokies29	08:07	Punt	Hoos27	01:16	*FIELD GOAL	12 - 44	06:51
Hokies	2nd	Hokies19	12:42	Punt	Hokies28	11:31	Punt	3 - 9	01:11
Hokies		Hokies10	07:39	Punt	Hokies19	05:35	Punt	3 - 9	02:04
Hokies		Hokies25	02:46	Kickoff	Hoos00	01:50	*TOUCHDOWN	2 - 75	00:56
Hokies		Hoos46	00:54	Interception	Hoos14	00:00	*FIELD GOAL	5 - 32	00:54
Hokies	3rd	Hoos45	12:18	Downs	Hoos00	10:05	*TOUCHDOWN	5 - 45	02:13
Hokies		Hokies25	05:23	Kickoff	Hoos11	03:08	*FIELD GOAL	7 - 64	02:15
Hokies	4th	Hokies41	13:11	Kickoff	Hokies41	09:42	Punt	6 - 0	03:29
Hokies		Hokies23	08:40	Punt	Hoos00	06:12	*TOUCHDOWN	4 - 77	02:28
Hokies		Hokies26	04:00	Interception	Hokies23	02:46	Punt	3 - 7	01:14
Hokies		Hoos21	01:48	Downs	Hoos17	00:00	End of half	3 - 4	01:48

Virginia Tech	Q1	Q2	Q3	Q4	H1	H2	Total
Time of possession	12:45	05:05	04:28	09:00	17:50	13:28	31:18
3rd down conversions	3-4	1-3	0-1	2-5	4-7	2-6	6-13
Average field position	Hokies20	Hokies27	Hokies40	Hokies42	Hokies25	Hokies42	Hokies33
4th down conversions	0-0	0-0	0-0	0-0	0-0	0-0	0-0



			Drive Started			Drive Ended			Consumed		
Team	Qtr	Spot	Time	Obtained	Spot	Time	How lost	PI - Yds	TOP		
Hokies	1st	Hokies10	14:55	Kickoff	Hoos00	09:06	*TOUCHDOWN	11 - 90	05:49		
Hoos		Hoos25	09:06	Kickoff	Hoos19	08:07	Punt	36	00:59		
Hokies		Hokies29	08:07	Punt	Hoos27	01:16	*FIELD GOAL	12 - 44	06:51		
Hoos		Hoos07	01:11	Kickoff	Hoos34	12:42	Punt	7 - 27	03:29		
Hokies	2nd	Hokies19	12:42	Punt	Hokies28	11:31	Punt	3 - 9	01:11		
Hoos		Hoos23	11:31	Punt	Hoos40	07:39	Punt	6 - 17	03:52		
Hokies		Hokies10	07:39	Punt	Hokies19	05:35	Punt	3 - 9	02:04		
Hoos		Hoos47	05:35	Punt	Hokies19	02:46	*FIELD GOAL	6 - 34	02:49		
Hokies		Hokies25	02:46	Kickoff	Hoos00	01:50	*TOUCHDOWN	2 - 75	00:56		
Hoos		Hoos25	01:50	Kickoff	Hokies48	00:54	Interception	6 - 27	00:56		
Hokies		Hoos46	00:54	Interception	Hoos14	00:00	*FIELD GOAL	5 - 32	00:54		
Hoos	3rd	Hoos25	15:00	Kickoff	Hoos45	12:18	Downs	6 - 20	02:42		
Hokies		Hoos45	12:18	Downs	Hoos00	10:05	*TOUCHDOWN	5 - 45	02:13		
Hoos		Hoos25	10:05	Kickoff	Hokies00	05:23	*TOUCHDOWN	10 - 75	04:42		
Hokies		Hokies25	05:23	Kickoff	Hoos11	03:08	*FIELD GOAL	7 - 64	02:15		
Hoos		Hoos25	03:08	Kickoff	Hokies00	13:12	*TOUCHDOWN	11 - 75	04:56		
Hokies	4th	Hokies41	13:11	Kickoff	Hokies41	09:42	Punt	6 - 0	03:29		
Hoos		Hoos19	09:42	Punt	Hoos18	08:40	Punt	31	01:02		
Hokies		Hokies23	08:40	Punt	Hoos00	06:12	*TOUCHDOWN	4 - 77	02:28		
Hoos		Hoos23	06:06	Kickoff	Hoos45	04:00	Interception	7 - 22	02:06		
Hokies		Hokies26	04:00	Interception	Hokies23	02:46	Punt	3 - 7	01:14		
Hoos		Hoos24	02:46	Punt	Hoos21	01:48	Downs	43	00:58		
Hokies		Hoos21	01:48	Downs	Hoos17	00:00	End of half	3 - 4	01:48		



R3

R8

1st Quarter

Virginia wins toss and defers; VT will receive; UVA will defend South end-zone.

(15:00) #38 D.Sparks kickoff 64 yards to the Hokies01 #23 T.Williams return 9 yards to the Hokies10 (#26 E.Davies).

Virginia Tech drive starts at 14:55

- 1-10 Hokies10 (14:54) Shotgun #33 B.Tuten rush middle for 3 yards gain to the Hokies13 (#20 J.Sanker; #90 J.Carter).
- 2-7 Hokies13 (14:16) No Huddle-Shotgun #18 W.Watson III rush left for 6 yards gain to the Hokies19, out of bounds at Hokies19.
- 3-1 Hokies19 (13:47) No Huddle-Shotgun #33 B.Tuten rush middle for 1 yard gain to the Hokies20 (#3 C.Thomas, Jr.; #8 T.McDonald), R1 1ST DOWN.
- 1-10 Hokies20 (13:17) No Huddle-Shotgun #18 W.Watson III pass complete short right to #12 S.Gosnell caught at Hokies26, for 9 yards to the Hokies29 (#29 K.Shine), out of bounds.
- 2-1 Hokies29 (12:47) No Huddle-Shotgun #18 W.Watson III pass complete short left to #83 J.Lane caught at Hokies28, for 4 yards to P2 the Hokies33 (#5 K.Robinson), 1ST DOWN.

#82 B.Gosnell injured on the play.

- 1-10 Hokies33 (12:12) Shotgun #18 W.Watson III rush left for 8 yards gain to the Hokies41 (#20 J.Sanker), out of bounds.
- 2-2 Hokies41 (11:42) No Huddle-Shotgun #83 J.Lane rush left for 0 yards to the Hokies41 (#8 T.McDonald; #15 C.Bennett Jr.).
- 3-2 Hokies41 (11:03) No Huddle-Shotgun #83 J.Lane rush right for 3 yards gain to the Hokies44 (#3 C.Thomas, Jr.; #8 T.McDonald),
- 1-10 Hokies44 (10:19) No Huddle-Shotgun #18 W.Watson III pass complete deep middle to #9 D.Felton caught at Hoos14, for 42 yards to the Hoos14, End Of Play, 1ST DOWN.
- 1-10 Hoos14 (09:47) No Huddle-Shotgun #18 W.Watson III pass complete short right to #9 D.Felton caught at Hoos14, for 8 yards to
- the Hoos06 (#55 A.Britton; #82 K.Butler).

 2-2 Hoos06 (09:09) No Huddle-Shotgun #33 B.Tuten rush middle for 6 yards gain to the Hoos00 TOUCHDOWN, clock 09:06, 1ST R5 DOWN.

Hoos03 #17 J.Love kick attempt good (H: #25 P.Moore, LS: #96 C.Epling)

Virginia 0, Virginia Tech 7.

11 plays, 90 yards, 05:49

(09:06) #38 K.Lowe kickoff 62 yards to the Hoos03 fair catch by #4 C.Tyree at Hoos03.

Virginia drive starts at 09:06

- 1-10 Hoos25 (09:05) Shotgun #7 T.Muskett sacked for loss of 6 yards to the Hoos19 (#52 A.Powell-Ryland).
- 2-16 Hoos19 (08:26) No Huddle-Shotgun #7 T.Muskett pass incomplete short left to #11 T.Harris thrown to Hoos25.
- 3-16 Hoos19 (08:22) No Huddle-Shotgun #7 T.Muskett pass incomplete deep middle to #1 S.Harrison thrown to Hoos48 broken up by #15 J.Jones.
- 4-16 Hoos19 (08:15) #38 D.Sparks punt 52 yards to the Hokies29 fair catch by #83 J.Lane at Hokies29. 3 plays, -6 yards, 00:59

Virginia Tech drive starts at 08:07

- 1-10 Hokies29 (08:05) Shotgun #33 B.Tuten rush middle for 5 yards gain to the Hokies34 (#18 M.Diatta; #3 C.Thomas, Jr.).
- 2-5 Hokies34 (07:35) No Huddle-Shotgun #18 W.Watson III rush left for 5 yards gain to the Hokies39 (#4 K.Smith; #5 K.Robinson), 1ST R6 DOWN.
- 1-10 Hokies39 (06:53) No Huddle-Shotgun #33 B.Tuten rush middle for 0 yards to the Hokies39 (#3 C.Thomas, Jr.).
- 2-10 Hokies39 (06:17) No Huddle-Shotgun #18 W.Watson III pass complete short right to #26 A.Greene caught at Hokies35, for 10 yards P7 to the Hokies49 (#29 K.Shine), 1ST DOWN.
- 1-10 Hokies49 (05:36) No Huddle-Shotgun #26 A.Greene rush middle for 1 yard gain to the Hokies50 fumbled by #26 A.Greene at Hokies48 forced by #5 K.Robinson recovered by Hokies #26 A.Greene at Hokies50, End Of Play.
- 2-9 Hokies50 (05:03) No Huddle-Shotgun #33 B.Tuten rush left for 8 yards gain to the Hoos42 (#3 C.Thomas, Jr.; #20 J.Sanker).
 3-1 Hoos42 (04:19) No Huddle-Shotgun #33 B.Tuten rush middle for 2 yards gain to the Hoos40 (#32 L.Danley; #82 K.Butler), 1ST
- DOWN.

 1-10 Hoos40 (03:40) No Huddle-Shotgun #18 W.Watson III rush left for 15 yards gain to the Hoos25 (#15 C.Bennett Jr.), out of bounds,
- 1-10 Hoos40 (03:40) No Huddle-Shotgun #18 W.Watson III rush left for 15 yards gain to the Hoos25 (#15 C.Bennett Jr.), out of bounds, R9 1ST DOWN.
- 1-10 Hoos25 (03:04) No Huddle-Shotgun #23 T.Mason rush right for 0 yards to the Hoos25 (#4 K.Smith).
- 2-10 Hoos25 (02:29) No Huddle-Shotgun #33 B.Tuten rush left for 1 yard loss to the Hoos26 (#20 J.Sanker) PENALTY Hokies Holding (#82 B.Gosnell) 10 yards from Hoos25 to Hoos35. NO PLAY.
- 2-20 Hoos35 (02:09) No Huddle-Shotgun #18 W.Watson III pass incomplete short right to #33 B.Tuten thrown to Hoos28
- 3-20 Hoos35 (01:57) No Huddle-Shotgun #21 J.Coney rush middle for 8 yards gain to the Hoos27 (#20 J.Sanker; #32 L.Danley).
- 4-12 Hoos27 (01:16) #17 J.Love field goal attempt from 44 yards GOOD (H: #25 P.Moore, LS: #96 C.Epling), clock 01:16.

Virginia 0, Virginia Tech 10.

12 plays, 44 yards, 06:51
(01:16) #38 K.Lowe kickoff 64 yards to the Hoos01 #4 C.Tyree return 19 yards to the Hoos20 (#7 K.Jenkins; #53 W.Johnson) PENALTY Hoos Illegal Block in Back (#32 L.Danley) 7 yards from Hoos14 to Hoos07.

Virginia drive starts at 01:11

- 1-10 Hoos07 (01:05) Shotgun #28 N.Vaughn rush middle for 2 yards gain to the Hoos09 (#2 K.Burgos; #15 J.Jones).
- 2-8 Hoos09 (00:40) No Huddle-Shotgun #28 N. Vaughn rush middle for 2 yards loss to the Hoos07 (#16 A. Peebles).

#77 N.Josey injured on the play.

		Time		1st D	owns		Conve	ersions			
Summary	Score	Poss	R	Р	X	Т	3rd	4td	Rushing	Passing	Penalties
Virginia	0	02:15	0	0	0	0	0-1	0-0	36	0-2-0-0	1-7
Virginia Tech	10	12:45	6	3	0	9	3-4	0-0	16-71	5-6-0-73	1-10



FIRST QUARTER									Hoos				Hokies		
Score									0				10		
FIRST DOWNS									0				9		
RUSHES-YARDS ((NET)								36				16-71		
PASSING YDS (NE	ET)								0				73		
Passes Cmp-Att-In	t								0-2-0				5-6-0		
TOTAL OFFENSE	PLAYS-YAI	RDS							56				22-144		
Fumble Returns-Ya	ards								0-0				0-0		
Punt Returns-Yards	3								0-0				0-0		
Kickoff Returns-Ya	rds								1-13				1-9		
Interception Return	s-Yards								0-0				0-0		
Punts (Number-Avg	g)								1-52.0				0-0.0		
Fumbles-Lost									0-0				1-0		
Penalties-Yards									1-7				1-10		
Possession Time									02:15				12:45		
Third-Down Conver	sions								0 of 1				3 of 4		
Fourth-Down Conve	ersions								0 of 0				0 of 0		
Red-Zone Scores-C	Chances								0-0				1-1		
		VIRG	INIA						VIF	RGINI	IA TECH	1			
Rushing	No.	Gain	Loss	Net	TD	Lg	Avg	Rushing	No.	Gain	Loss	Net	TD	Lg	Avg
Noah Vaughn	2	2	2	0	0	2	0.0	William Watson III	4	34	0	34	0	15	8.5
Tony Muskett	1	0	6	-6	0	0	-6.0	Bhayshul Tuten	7	25	0	25	1	8	3.6
								Jeremiah Coney	1	8	0	8	0	8	8.0
								Jaylin Lane	2	3	0	3	0	3	1.5
Passing	C-A-I	٧	/ds	TD	Long		Sack	Passing	C-A-I		Yds	TD	Long		Sack

Passing	C-A-I	l Yds TD		Lo	ng	Sack
Tony Muskett	0-2-0	0	0	()	1
Receiving	TAR	No.	Yards	YAC	TD	Long
Trell Harris	1	0	0	0	0	0
Suderian Harrison	1	0	0	0	0	0

Punting	No.	Yds	Avg	Long	In20	ТВ
Daniel Sparks	1	52	52.0	52	0	0
Punt Returns	No.		Yards	TD	Lo	ng
Kick Returns	No.	No. Yards		TD	Lo	ng
Chris Tyree	1		13	0	1	3
Tackles	UA-A		Total	Sacks		TFL
Corey Thomas, Jr.	1-4		5	0.0		0.0
Jonas Sanker	1-3		4	0.0		0.0
Kam Robinson	2-1		3	0.0		0.0
Trey McDonald	0-3		3	0.0		0.0
Qtr Time Scoring Pl	ay					

Rushing	No.	Gain	Loss	Net	TD	Lg	Avg
William Watson III	4	34	0	34	0	15	8.5
Bhayshul Tuten	7	25	0	25	1	8	3.6
Jeremiah Coney	1	8	0	8	0	8	8.0
Jaylin Lane	2	3	0	3	0	3	1.5
Passing	C-A-I	Υ	'ds T	ΓD	Long	l	Sack
William Watson III	5-6-0	-	73	0	42		0
Receiving	TAR	No.	Yards	YA	C.	TD	Long
Da'Quan Felton	2	2	50	8	}	0	42
Ayden Greene	1	1	10	14	4	0	10
Stephen Gosnell	1	1	9	3	}	0	9
Jaylin Lane	Jaylin Lane 1 1		4	5	;	0	4
Punting	No.	Yds	Avg	Lon	ıg	In20	ТВ

Punt Returns	No.	Yards	TD	Long
Kick Returns	No.	Yards	TD	Long
Thomas Williams	1	9	0	9
Tackles	UA-A	Total	Sacks	TFL
Aeneas Peebles	1-0	1	0.0	1.0
Antwaun Powell-Ryland	1-0	1	1.0	1.0
Jaylen Jones	0-1	1	0.0	0.0
Keyshawn Burgos	0-1	1	0.0	0.0
				V-H

0-7

0-10

1st 09:06 Hokies - #33 B.Tuten 6 yd rush (#17 J.Love kick), 11-90, 05:49

1st 01:16 Hokies - #17 J.Love 44 yd FG, 12-44, 06:51



2nd Quarter

3-10	Hoos07	(14:58) No Huddle-Shotgun #7 T.Muskett pass complete short left to #28 N.Vaughn caught at Hoos02, for 13 yards to the	P1
		Hoos20 (#20 C.Woodson; #24 J.Keller), 1ST DOWN.	
1-10	Hoos20	(14:21) No Huddle-Shotgun #7 T.Muskett rush middle for 15 yards gain to the Hoos35, End Of Play, 1ST DOWN.	R2
1-10	Hoos35	(13:36) No Huddle-Shotgun #4 C.Tyree rush middle for 1 yard loss to the Hoos34 (#16 A.Peebles; #22 K.Gilliam Jr.).	
2-11	Hoos34	(13:01) No Huddle-Shotgun #7 T.Muskett pass incomplete short left to #16 T.Neville thrown to Hoos30 broken up by #7	
		K.Jenkins.	
3-11	Hoos34	(12:55) No Huddle-Shotgun #7 T.Muskett pass incomplete deep right to #4 C.Tyree thrown to Hokies34 broken up by #4	
		M.Delane.	
4-11	Hoos34	(12:48) #38 D.Sparks punt 47 yards to the Hokies19 fair catch by #83 J.Lane at Hokies19.	
		7 plays, 27 yards, 03:29	

Virginia Tech drive starts at 12:42

- 1-10 Hokies19 (12:37) Shotgun #18 W.Watson III pass incomplete short left thrown to Hokies25 QB hurried by #5 K.Robinson.
- (12:33) No Huddle-Shotgun #18 W.Watson III pass incomplete deep right to #12 S.Gosnell thrown to Hoos50. 2-10 Hokies19
- (12:29) No Huddle-Shotgun #18 W.Watson III rush middle for 9 yards gain to the Hokies28 (#93 B.Koudelka; #8 3-10 Hokies19 T.McDonald)
- Hokies28 (11:36) #25 P.Moore punt 49 yards to the Hoos23 fair catch by #26 E.Davies at Hoos23. 4-1 3 plays, 9 yards, 01:11

Virginia drive starts at 11:31

(11:30) Shotgun #28 N.Vaughn rush middle for 3 yards gain to the Hoos26 (#42 A.Stevens). 1-10 Hoos23

- Hoos26 (10:50) No Huddle-Shotgun #7 T.Muskett pass complete short middle to #85 K.Courtney caught at Hoos22, for 6 yards to 2-7 the Hoos32 (#4 M.Delane).
- Hoos32 (10:05) No Huddle-Shotgun #28 N. Vaughn rush middle for 5 yards gain to the Hoos37 (#20 C. Woodson; #21 Q. Reddish), R3 1ST DÓWN.
- (09:20) Shotgun #4 C.Tyree rush right for 3 yards gain to the Hoos40 (#20 C.Woodson). 1-10 Hoos37
- (08:38) No Huddle-Shotgun #4 C.Tyree rush right for 0 yards to the Hoos40 (#20 C.Woodson; #0 K.Lawson). 2-7 Hoos40
- Hoos40 (07:50) No Huddle-Shotgun #7 T.Muskett pass incomplete deep left to #11 T.Harris thrown to Hokies25. 3-7
- 4-7 Hoos40 (07:39) #38 D.Sparks punt 50 yards to the Hokies10 fair catch by #83 J.Lane at Hokies10. 6 plays, 17 yards, 03:52

Virginia Tech drive starts at 07:39

- 1-10 Hokies10 (07:37) Shotgun #18 W.Watson III pass complete short right to #83 J.Lane caught at Hokies08, for 7 yards to the Hokies17 (#4 K.Smith; #5 K.Robinson).
- Hokies17 (07:02) No Huddle-Shotgun #33 B.Tuten rush left for 1 yard gain to the Hokies18 (#3 C.Thomas, Jr.).
- 3-2 Hokies18 (06:24) No Huddle-Shotgun #33 B.Tuten rush middle for 1 yard gain to the Hokies19 (#55 A.Britton; #11 D.Jones).
- 4-1 Hokies19 (05:40) #25 P.Moore punt 34 yards to the Hoos47 fair catch by #26 E.Davies at Hoos47.

Virginia drive starts at 05:35

1-10 Hoos47 (05:34) Shotgun #7 T.Muskett rush middle for 2 yards gain to the Hoos49 (#16 A.Peebles; #20 C.Woodson).

Hoos49 (04:57) No Huddle-Shotgun #7 T.Muskett pass complete deep right to #1 S.Harrison caught at Hokies28, for 24 yards to 2-8 the Hokies27, End Of Play, 1ST DOWN.

3 plays, 9 yards, 02:04

P4

P10

P5

1-10 Hokies27 (04:19) No Huddle-Shotgun #7 T.Muskett pass incomplete deep middle to #16 T.Neville thrown to Hokies05.

(04:16) No Huddle-Shotgun #7 T.Muskett rush middle for 6 yards gain to the Hokies21 (#24 J.Keller). 2-10 Hokies27

(03:31) No Huddle-Shotgun #7 T.Muskett pass complete short middle to #16 T.Neville caught at Hokies24, for 2 yards to 3-4 Hokies21 the Hokies19 (#20 C.Woodson; #24 J.Keller).

(02:49) #41 W.Bettridge field goal attempt from 37 yards GOOD (H: #38 D.Sparks, LS: #81 P.Bunch), clock 02:46.

Virginia 3, Virginia Tech 10.

6 plays, 34 yards, 02:49 (02:46) #38 D.Sparks kickoff 65 yards to the Hokies00, Touchback.

Virginia Tech drive starts at 02:46

1-10 Hokies25 (02:45) Shotgun #33 B.Tuten rush left for 4 yards gain to the Hokies29 (#20 J.Sanker).

Hokies29 (02:06) No Huddle-Shotgun #33 B.Tuten rush left for 1 yard gain to the Hokies30 (#9 J.Jackson; #90 J.Carter) PENALTY Hoos Offside (#15 C.Bennett Jr.) 5 yards from Hokies29 to Hokies34. NO PLAY. (02:00) Timeout.

Hoosoo TOUCHDOWN, clock 01:50, 1ST DOWN.

#17 J.Love kick attempt good (H: #25 P.Moore, LS: #96 C.Epling).

Virginia 3, Virginia Tech 17.

(01:57) Shotgun #18 W.Watson III pass complete deep middle to #83 J.Lane caught at Hoos24, for 66 yards to the

2 plays, 75 yards, 00:56

(01:50) #38 K.Lowe kickoff 65 yards to the Hoos00, Touchback.

Virginia drive starts at 01:50

Hokies34

- 1-10 Hoos25 (01:49) Shotgun #7 T.Muskett pass complete short left to #8 M.Fields caught at Hoos29, for 4 yards to the Hoos29 (#44 D.Strong).
- (01:42) Timeout by VT . (01:38) Shotgun #7 T.Muskett rush middle for 3 yards gain to the Hoos32 (#7 K.Jenkins). 2-6 Hoos29 (01:35) Timeout by VT
- (01:29) Shotgun #7 T.Muskett pass complete short middle to #28 N.Vaughn caught at Hoos32, for 3 yards to the Hoos35 3-3 Hoos32
- (#20 C.Woodson; #44 D.Strong), 1ST DOWN.
 (01:21) No Huddle-Shotgun #7 T.Muskett pass incomplete short left to #11 T.Harris thrown to Hoos48. 1-10 Hoos35
- (01:20) No Huddle-Shotgun #7 T.Muskett pass complete short middle to #1 S.Harrison caught at Hoos36, for 2 yards to 2-10 Hoos35 the Hoos37 (#15 J.Jones). (01:15) Timeout by VT.
- Hoos37 (01:14) Shotgun #7 T.Muskett pass incomplete deep left to #83 D.Twitty thrown to Hokies29 PENALTY Hokies Pass X6
- Interference (#18 M.Phillips III) 15 yards from Hoos37 to Hokies48, 1ST DOWN. NO PLAY. (01:05) No Huddle-Shotgun #7 T.Muskett pass intercepted by #15 J.Jones at Hokies27 #15 J.Jones return 27 yards to 1-10 Hokies48 the Hoos48 fumbled by #15 J.Jones at Hoos48 forced by #8 M.Fields, out of bounds at Hoos46.



6 plays, 27 yards, 00:56

1	I-10	Hoos46	(00:50) Shotgun #18 W.Watson III pass complete short right to #82 B.Gosnell caught at Hoos37, for 9 yards to the	
			Hoos37, out of bounds at Hoos37.	
2	2-1	Hoos37	(00:45) No Huddle-Shotgun #18 W.Watson III pass incomplete short right to #12 S.Gosnell thrown to Hoos20.	
3	3-1	Hoos37	(00:39) No Huddle-Shotgun #18 W.Watson III rush middle for 2 yards gain to the Hoos35 (#18 M.Diatta), 1ST DOWN.	R11
- 1	I-10	Hoos35	(00:30) PENALTY Hokies False Start 5 yards from Hoos35 to Hoos40. NO PLAY.	
- 1	I-15	Hoos40	(00:14) No Huddle-Shotgun #18 W.Watson III pass complete short left to #26 A.Greene caught at Hoos29, for 11 yards to	X12
			the Hoos29 (#4 K.Smith) PENALTY Hoos Illegal Use Of Hands (#93 B.Koudelka) 15 yards from Hoos29 to Hoos14, 1ST	
			DOMN	

1-10 Hoos14 (00:00) #17 J.Love field goal attempt from 31 yards GOOD (H: #25 P.Moore, LS: #96 C.Epling), clock 00:00 PENALTY

<u>Hoos Óffside declined.</u>

Virginia 3, Virginia Tech 20.

5 plays, 32 yards, 00:54

		Time		1st D	owns		Conve	ersions			
Summary	Score	Poss	R	Р	X	Т	3rd	4td	Rushing	Passing	Penalties
Virginia	3	09:55	2	3	1	6	3-6	0-0	9-36	7-13-1-54	2-20
Virginia Tech	10	05:05	1	1	1	3	1-3	0-0	5-17	4-7-0-93	2-20



3-7

3-10

SECOND QUARTER									Hoos				Hokie	es	
Score									3				10		
FIRST DOWNS									6				3		
RUSHES-YARDS (NE	ET)								9-36				5-17	7	
PASSING YDS (NET)								54				93		
Passes Cmp-Att-Int									7-13-1				4-7-	0	
TOTAL OFFENSE P	LAYS-YAI	RDS							22-90				12-11	10	
Fumble Returns-Yard	S								0-0				0-0		
Punt Returns-Yards									0-0				0-0		
Kickoff Returns-Yards	6								0-0				0-0		
Interception Returns-	⁄ards								0-0				1-27	7	
Punts (Number-Avg)									2-48.5				2-41.	.5	
Fumbles-Lost									0-0				1-0		
Penalties-Yards									2-20				2-20)	
Possession Time									09:55				05:0	5	
Third-Down Conversion	ons								3 of 6				1 of	3	
Fourth-Down Convers	ions								0 of 0				0 of	0	
Red-Zone Scores-Cha	ances								1-1				1-1		
		VIRG	AINIA						VIE	GINIA	TECH				
Rushing	No.	Gain	Loss	Net	TD	Lg	Avg	Rushing	No.	Gain	Loss	Net	TD	Lg	A۱
Tony Muskett	4	26	0	26	0	15	6.5	William Watson III	2	11	0	11	0	9	5.
Noah Vaughn	2	8	0	8	0	5	4.0	Bhayshul Tuten	3	6	0	6	0	4	2.
Chris Tyree	3	3	1	2	0	3	0.7								
Passing	C-A-	1	Yds	TD	Lon	g	Sack	Passing	C-A-I	Υ	ds T	D	Lon	g	Sack
Tony Muskett	7-13-	1	54	0	24		0	William Watson III	4-7-0	9	93	1	66		0
Receiving	TAR	No.	Yards	s YA	C	TD	Long	Receiving	TAR	No.	Yards	YA	C	TD	Lon
Suderian Harrison	3	2	26	2	2	0	24	Jaylin Lane	2	2	73	3	3	1	66
Noah Vaughn	2	2	16	2	1	0	13	Ayden Greene	1	1	11	C)	0	11
Kameron Courtney	1	1	6	1	0	0	6	Benji Gosnell	1	1	9	C)	0	9
Malachi Fields	1	1	4	C)	0	4	Stephen Gosnell	2	0	0	C)	0	0
Punting	No.	Yds	Avg	Lor	ng	In20	ТВ	Punting	No.	Yds	Avg	Lor	ng	In20	TI
Daniel Sparks	2	97	48.5	50)	2	0	Peter Moore	2	83	41.5	49)	0	C
	No.		Yards		TD	L	.ong	Punt Returns	No.		Yards		TD	L	ong
Punt Returns			Yards	•	TD	L	.ong	Kick Returns	No.		Yards	-	TD	L	ong
Punt Returns Kick Returns	No.				Sacks		TFL	Tackles	UA-	١	Total		Sacks		TFL
Kick Returns	No. UA-	4	Total	•	Jacks										
			Total 2	•	0.0		0.0	Caleb Woodson	1-6		7		0.0		0.0
Kick Returns Tackles	UA-			`			0.0	Caleb Woodson Jaden Keller	1-6 1-2		7 3		0.0		
Kick Returns Tackles Kendren Smith	UA- /		2	•	0.0										0.0
Kick Returns Tackles Kendren Smith Anthony Britton	UA-7 1-1 0-1		2	•	0.0		0.0	Jaden Keller	1-2		3		0.0		0.0 0.0 0.5 0.0



2nd 01:50 Hokies - #83 J.Lane 66 yd pass from #18 W.Watson III (#17 J.Love kick), 2-75, 00:56

2nd 00:00 Hokies - #17 J.Love 31 yd FG, 5-32, 00:54

R7

R15

R12

3rd Quarter

(15:00) #38 K.Lowe kickoff 62 yards to the Hoos03 fair catch by #4 C.Tyree at Hoos03.

Virgin	ia	drive	starts	at	15:0	0

1-10 Hoos25 (14:59) Shotgun #7 T.Muskett pass complete short right to #11 T.Harris caught at Hoos28, for 9 yards to the Hoos34 (#4 M.Delane).

2-1 Hoos34 (14:34) No Huddle-Shotgun #28 N. Vaughn rush middle for 2 yards gain to the Hoos36 (#18 M. Phillips III), 1ST DOWN.

1-10 Hoos36 (13:58) No Huddle-Shotgun #4 C.Tyree rush left for 7 yards gain to the Hoos43 (#20 C.Woodson).

2-3 Hoos43 (13:26) No Huddle-Shotgun #4 C.Tyree rush middle for 0 yards to the Hoos43, End Of Play. #54 B.Steen injured on the play.

(13:03) Shotgun #7 T.Muskett rush middle for 2 yards gain to the Hoos45 (#15 J.Jones). Hoos43 3-3

(12:21) No Huddle-Shotgun #4 C.Tyree rush middle for 0 yards to the Hoos45 (#18 M.Phillips III; #24 J.Keller), 4-1 Hoos45

TURNOVER ON DOWNS.

6 plays, 20 yards, 02:42

Virginia Tech drive starts at 12:18

(12:16) Shotgun #18 W.Watson III pass complete short right to #83 J.Lane caught at Hoos31, for 14 yards to the Hoos31, P13 1-10 Hoos45 End Of Play, 1ST DOWN.

1-10 Hoos31 (11:41) No Huddle-Shotgun #18 W.Watson III pass incomplete deep right to #9 D.Felton thrown to Hoos00.

2-10 Hoos31 (11:37) No Huddle-Shotgun #33 B.Tuten rush middle for 12 yards gain to the Hoos19 (#20 J.Sanker; #9 J.Jackson), 1ST R14 DOWŃ.

1-10 Hoos19 (10:57) No Huddle-Shotgun #83 J.Lane rush right for 14 yards gain to the Hoos05 (#5 K.Robinson; #9 J.Jackson), 1ST DOWN.

1-G Hoos05 (10:09) No Huddle-Shotgun #18 W.Watson III rush middle for 5 yards gain to the Hoos00 TOUCHDOWN, clock 10:05.

#17 J.Love kick attempt good (H: #25 P.Moore, LS: #96 C.Epling) Hoos03

Virginia 3, Virginia Tech 27.

5 plays, 45 yards, 02:13

(10:05) #38 K.Lowe kickoff 65 yards to the Hoos00, Touchback.

Virginia drive starts at 10:05

1-10 Hoos25 (10:04) Shotgun #7 T.Muskett pass complete short right to #16 T.Neville caught at Hoos23, for 5 yards to the Hoos30 (#20 C.Woodson; #3 S.Brumfield). Hoos30

(09:23) Shotgun #28 N.Vaughn rush left for 6 yards gain to the Hoos36 (#44 D.Strong), out of bounds, 1ST DOWN. R8 1-10 Hoos36 (08:48) No Huddle-Shotgun #7 T.Muskett pass complete short middle to #8 M.Fields caught at Hokies48, for 16 yards to P9 the Hokies48 (#44 D.Strong; #15 J.Jones), 1ST DOWN.

(08:05) No Huddle-Shotgun #7 T.Muskett pass incomplete short right to #28 N.Vaughn thrown to Hokies40 QB hurried by 1-10 Hokies48 #16 A.Peebles.

#22 K.Gilliam Jr., #15 J.Jones injured on the play.

2-10 Hokies48 (07:58) Shotgun #7 T.Muskett pass incomplete short left to #4 C.Tyree thrown to Hokies48.

(07:54) No Huddle-Shotgun #7 T.Muskett rush middle for 10 yards gain to the Hokies38 (#91 W.Pene), 1ST DOWN. 3-10 Hokies48 R10 (07:09) No Huddle-Shotgun #7 T.Muskett sacked for loss of 1 yard to the Hokies39 (#52 A.Powell-Ryland), fumble by #7 1-10 Hokies38 X11 T.Muskett recovered by Hoos #16 T.Neville at Hokies39, End Of Play PENALTY Hokies UNS: Unsportsmanlike Conduct

(#42 A.Stevens) 16 yards from Hokies39 to Hokies23, 1ST DOWN.

1-10 Hokies23 (06:42) No Huddle-Shotgun #4 C.Tyree rush left for 6 yards gain to the Hokies17 (#44 D.Strong; #21 Q.Reddish).

(06:00) No Huddle-Shotgun #7 T.Muskett rush left for 15 yards gain to the Hokies02 (#24 J.Keller), out of bounds, 1ST 2-4 Hokies17 DOWN.

1-G Hokies02 (05:24) No Huddle-Shotgun #7 T.Muskett rush middle for 2 yards gain to the Hokies00 TOUCHDOWN, clock 05:23.

Hokies03 #16 T.Neville pass attempt Successful.

Virginia 11, Virginia Tech 27.

10 plays, 75 yards, 04:42 (05:23) #38 D.Sparks kickoff 65 yards to the Hokies00, Touchback.

Virginia Tech drive starts at 05:23

1-10 Hokies25 (05:22) Shotgun #18 W.Watson III pass complete short right to #0 A.Jennings caught at Hokies31, for 11 yards to the P16 Hokies36 (#9 J.Jackson), 1ST DOWN.

1-10 Hokies36 (04:50) No Huddle-Shotgun #18 W.Watson III pass complete deep left to #0 A.Jennings caught at Hoos29, for 40 yards to P17 the Hoos24 (#9 J.Jackson), out of bounds, 1ST DOWN, PENALTY Hoos Offside declined. 1-10 Hoos24 P18

(04:37) No Huddle-Shotgun #18 W.Watson III pass complete short middle to #26 A.Greene caught at Hoos12, for 15 yards to the Hoos09 (#20 J.Sanker), 1ST DOWN. 1-G (04:03) No Huddle-Shotgun #33 B.Tuten rush left for 2 yards loss to the Hoos11 (#8 T.McDonald). Hoos09

2-G Hoos11 (03:23) No Huddle-Shotgun #18 W.Watson III pass incomplete short left to #33 B.Tuten thrown to Hoos01. (03:18) No Huddle-Shotgun #18 W.Watson III pass incomplete short middle to #12 S.Gosnell thrown to Hoos00 broken up 3-G Hoos11

by #29 K.Shine.

(03:08) #17 J.Love field goal attempt from 28 yards GOOD (H: #25 P.Moore, LS: #96 C.Epling), clock 03:08 4-G Hoos11

Virginia 11, Virginia Tech 30.

7 plays, 64 yards, 02:15 (03:08) #38 K.Lowe kickoff 63 yards to the Hoos02 fair catch by #4 C.Tyree at Hoos02.

Virginia drive starts at 03:08

1-10 Hoos25 (03:06) Shotgun #7 T.Muskett rush right for 8 yards gain to the Hoos33, End Of Play.

Hoos33 (02:36) No Huddle-Shotgun #4 C.Tyree rush middle for 3 yards gain to the Hoos36 (#24 J.Keller; #6 J.Fuga), 1ST DOWN. R13 1-10 Hoos36 (01:57) Shotgun #7 T.Muskett pass complete short left to #85 K.Courtney caught at Hoos45, for 19 yards to the Hokies45 P14

#21 Q.Reddish), 1ST DOWN.

1-10 Hokies45 (01:19) No Huddle-Shotgun #7 T.Muskett pass incomplete short left thrown to Hokies40 QB hurried by #22 K.Gilliam Jr..

2-10 Hokies45 (01:15) No Huddle-Shotgun #7 T.Muskett rush middle for 11 yards gain to the Hokies34 (#7 K.Jenkins), 1ST DOWN. R15 P16

1-10 Hokies34 (00:33) No Huddle-Shotgun #7 T.Muskett pass complete short left to #1 S.Harrison caught at Hokies17, for 18 yards to the Hokies16 (#15 J.Jones), 1ST DOWN.

> 1st Downs Time Conversions





Summary	Score	Poss	R	Р	X	T	3rd	4td	Rushing	Passing	Penalties
Virginia	8	10:32	6	3	1	10	1-2	0-1	14-71	5-8-0-67	0-0
Virginia Tech	10	04:28	2	4	Ω	6	0-1	0-0	4-29	4-7-0-80	1-16



8-7

8-10

THIRD QUARTER									Hoos				Hokie	es		
Score									8				10			
FIRST DOWNS									10				6			
RUSHES-YARDS (NE	T)								14-71			4-29				
PASSING YDS (NET))								67			80				
Passes Cmp-Att-Int									5-8-0			4-7-0				
TOTAL OFFENSE PL	_AYS-YAF	RDS							22-138				11-10)9		
Fumble Returns-Yards	3								0-0				0-0			
Punt Returns-Yards									0-0				0-0			
Kickoff Returns-Yards	1								0-0							
Interception Returns-\	′ards								0-0				0-0			
Punts (Number-Avg)									0-0.0				0-0.0)		
Fumbles-Lost									1-0				0-0			
Penalties-Yards									0-0				1-16	6		
Possession Time									10:32				04:2	8		
Third-Down Conversion	ns								1 of 2				0 of	1		
Fourth-Down Convers	ions								0 of 1				0 of	0		
Red-Zone Scores-Cha	ınces								2-2				2-2			
		VIRGI	NIA						VIR	GINI	A TECH					
Rushing	No.	Gain	Loss	Net	TD	Lg	Avg	Rushing	No.	Gain	Loss	Net	TD	Lg	Αv	
Tony Muskett	7	48	1	47	1	15	6.7	Jaylin Lane	1	14	0	14	0	14	14.	
Chris Tyree	5	16	0	16	0	7	3.2	Bhayshul Tuten	2	12	2	10	0	12	5.0	
Noah Vaughn	2	8	0	8	0	6	4.0	William Watson III	1	5	0	5	1	5	5.0	
Tyler Neville	0	0	0	0	0	0	0.0									
Passing	C-A-I	Y	ds	TD	Long	3	Sack	Passing	C-A-I	1	/ds ⁻	ΓD	Long	g	Sack	
Tony Muskett	5-8-0	6	67	0	19		1	William Watson III	4-7-0		80	0	40		0	
Receiving	TAR	No.	Yards	s YA	AC	TD	Long	Receiving	TAR	No.	Yards	Y	AC	TD	Long	
Kameron Courtney	1	1	19	1	0	0	19	Ali Jennings	2	2	51	1	0	0	40	
Suderian Harrison	1	1	18		1	0	18	Ayden Greene	1	1	15	;	3	0	15	
Malachi Fields	1	1	16	()	0	16	Jaylin Lane	1	1	14	(0	0	14	
Trell Harris	1	1	9	(3	0	9	Da'Quan Felton	1	0	0	(0	0	0	
Punting	No.	Yds	Avg	Loi	ng	In20	ТВ	Punting	No.	Yds	Avg	Lo	ng	In20	TB	
Punt Returns	No.		Yards	,	TD	l	ong_	Punt Returns	No.		Yards		TD	L	Long	
Kick Returns	No.		Yards	,	TD	L	ong	Kick Returns	No.		Yards		TD	L	Long	
Tackles	UA-A	4	Total		Sacks		TFL	Tackles	UA-	4	Total		Sacks	1	TFL	
Jermarian Jackson	2-2		4		0.0		0.0	Dorian Strong	1-2		3		0.0		0.0	
Jonas Sanker	1-1		2		0.0		0.0	Jaden Keller	1-2		3		0.0		0.0	
Kam Robinson	0-1		1		0.0		0.0	Jaylen Jones	2-1		3		0.0		0.0	
	AcDonald 1-0 1 0.0 1.0					_				0.0						
Trey McDonald	1-0		1		0.0		1.0	Caleb Woodson	1-1		2		0.0		0.0	



3rd 05:23 Hoos - #7 T.Muskett 2 yd rush (#16 T.Neville pass from #7 T.Muskett), 10-75, 04:42

3rd 03:08 Hokies - #17 J.Love 28 yd FG, 7-64, 02:15

R19

R20

4th Quarter

1-10 Hokies16	(14:59) Shotgun #7	T.Muskett pass complete short right to #1	S.Harrison caught at Hokies1	5, for 8 yards to the Hokies08
	(#7 K.Jenkins).			

2-2 Hokies08 (14:14) Shotgun #7 T.Muskett pass incomplete short middle to #8 M.Fields thrown to Hokies00.

(14:07) No Huddle-Shotgun #7 T.Muskett rush middle for 3 yards gain to the Hokies05 (#24 J.Keller; #22 K.Gilliam Jr.), R17 3-2 Hokies08 1ST DOWN.

(13:17) Shotgun #7 T.Muskett pass incomplete short middle to #8 M.Fields thrown to Hokies00 broken up by #44 1-G Hokies05 D.Strong.

2-G Hokies05 (13:15) No Huddle-Shotgun #7 T.Muskett rush middle for 5 yards gain to the Hokies00 TOUCHDOWN, clock 13:12.

Hokies03 #7 T.Muskett pass attempt failed.

Virginia 17, Virginia Tech 30.

11 plays, 75 yards, 04:56

(13:12) #38 D.Sparks onside kickoff 24 yards to the Hokies41, End Of Play.

Virginia Tech drive starts at 13:11

1-10 Hokies41 (13:10) Shotgun #33 B.Tuten rush middle for 0 yards to the Hokies41 (#15 C.Bennett Jr.).

(12:35) No Huddle-Shotgun #33 B.Tuten rush right for 3 yards gain to the Hokies44 (#82 K.Butler; #90 J.Carter) 2-10 Hokies41

(11:55) No Huddle-Shotgun #18 W.Watson III rush middle for 8 yards gain to the Hoos48 (#20 J.Sanker), 1ST DOWN. 3-7 Hokies44 1-10 Hoos48 (11:30) No Huddle-Shotgun #18 W.Watson III sacked for loss of 7 yards to the Hokies45 (#82 K.Butler, #18 M.Diatta).

2-17 Hokies45 (10:50) No Huddle-Shotgun #33 B.Tuten rush middle for 3 yards gain to the Hokies48 (#18 M.Diatta; #5 K.Robinson)

PENALTY Hokies UNR: Unnecessary Roughness (#12 S.Gosnell) 15 yards from Hokies48 to Hokies33.

3-29 Hokies33 (10:31) No Huddle-Shotgun #18 W.Watson III pass complete short middle to #12 S.Gosnell caught at Hokies38, for 8 yards to the Hokies41 (#82 K.Butler).

4-21 Hokies41 (09:49) #25 P.Moore punt 40 yards to the Hoos19 #26 E.Davies return 0 yards to the Hoos19 (#14 J.Pennix). 6 plays, 0 yards, 03:29

Virginia drive starts at 09:42

(09:41) Shotgun #7 T.Muskett pass incomplete short right to #1 S.Harrison thrown to Hoos22. 1-10 Hoos19

(09:35) No Huddle-Shotgun #7 T.Muskett rush right for 4 yards gain to the Hoos23 (#7 K.Jenkins). 2-10 Hoos19

Hoos23 (08:57) No Huddle-Shotgun #7 T.Muskett pass incompleté deep left to #11 T.Harris thrown to Hokies50. 3-6

Hoos23 PENALTY Hoos Delay Of Game 5 yards from Hoos23 to Hoos18. NO PLAY. 4-6

(08:50) #38 D.Sparks punt 59 yards to the Hokies23. 4-11 Hoos18

Virginia Tech drive starts at 08:40

3 plays, -1 yards, 01:02

9							
1-10	Hokies23	(08:35) Shoto	iun #33 R Tuten	rush left for 14 vards	gain to the Hokies3	7 (#20 J Sanker)	1ST DOWN

(07:50) Shotgun #33 B.Tuten rush right for 5 yards gain to the Hokies42 (#8 T.McDonald). 1-10 Hokies37

(07:04) Shotgun #21 J.Coney rush middle for 0 yards to the Hokies42, End Of Play. 2-5 Hokies42

3-5 Hokies42 (06:22) No Huddle-Shotgun #33 B.Tuten rush middle for 58 yards gain to the Hoos00 TOUCHDOWN, clock 06:12, 1ST R21 DOWN.

Hoos03 #17 J.Love kick attempt good (H: #25 P.Moore, LS: #96 C.Epling).

Virginia 17, Virginia Tech 37.

4 plays, 77 yards, 02:28 (06:12) #38 K.Lowe kickoff 58 yards to the Hoos07 #4 C.Tyree return 16 yards to the Hoos23 (#3 S.Brumfield; #7 K.Jenkins)

Virginia drive starts at 06:06

1-10 Hoos23 (06:06) Shotgun #7 T.Muskett pass complete short right to #1 S.Harrison caught at Hoos19, for 2 yards to the Hoos25 (#4 M.Delane), out of bounds.

(05:40) No Huddle-Shotgun #7 T.Muskett pass complete short right to #4 C.Tyree caught at Hoos24, for 9 yards to the P18 2-8 Hoos25 Hoos34 (#18 M.Phillips III), out of bounds, 1ST DOWN.

#52 M.Boley injured on the play.

1-10 Hoos34 (05:24) Shotgun #7 T.Muskett sacked for loss of 5 yards to the Hoos29 (#52 A.Powell-Ryland).

2-15 Hoos29 (04:58) No Huddle-Shotgun #7 T.Muskett pass complete short left to #83 D.Twitty caught at Hoos36, for 10 yards to the Hoos39 (#1 D.Lovett; #24 J.Keller).

#16 A.Peebles injured on the play.

(04:32) Shotgun #7 T.Muskett pass incomplete short right to #83 D.Twitty thrown to Hoos43 QB hurried by #17 C.Nelson Hoos39 PENALTY Hoos Intentional Grounding (#7 T.Muskett).

(04:19) Shotgun #7 T.Muskett pass complete short right to #11 T.Harris caught at Hoos45, for 11 yards to the Hoos45 (#4 P19 4-10 Hoos34 M.Delane; #3 S.Brumfield), 1ST DOWN

1-10 Hoos45 (03:59) No Huddle-Shotgun #7 T.Muskett pass intercepted by #4 M.Delane at Hokies26, End Of Play.

7 plays, 22 yards, 02:06

Virginia Tech drive starts at 04:00

1-10 Hokies26 (03:58) Shotgun #23 T.Mason rush middle for 0 yards to the Hokies26 (#4 K.Smith; #90 J.Carter).

(03:12) Shotgun #18 W.Watson III rush left for 7 yards gain to the Hokies33 (#8 T.McDonald; #5 K.Robinson). 2-10 Hokies26 (03:02) Timeout by UVA

(02:57) Shotgun #18 W.Watson III sacked for loss of 10 yards to the Hokies23 (#5 K.Robinson). 3-3 Hokies33 (02:57) Timeout by UVA.

(02:55) #25 P.Moore punt 43 yards to the Hoos34 PENALTY Hoos Illegal Block in Back (#27 T.Baker-Booker) 10 yards 4-13 Hokies23 from Hoos34 to Hoos24.

Virginia drive starts at 02:46

(02:46) Shotgun #7 T.Muskett pass complete short right to #83 D.Twitty caught at Hoos34, for 9 yards to the Hoos33 (#3 1-10 Hoos24 S.Brumfield).

3 plays, 7 yards, 01:14

(02:17) No Huddle-Shotgun #7 T.Muskett sacked for loss of 7 yards to the Hoos26 (#6 J.Fuga, #31 J.Abbey) PENALTY Hoos33 2-1 Hoos UNR: Unnecessary Roughness (#54 B.Steen) 13 yards from Hoos26 to Hoos13.

(01:55) No Huddle-Shotgun #7 T.Muskett pass complete short left to #83 D.Twitty caught at Hoos21, for 8 yards to the 3-21 Hoos13 Hoos21, out of bounds at Hoos21. (01:55) Timeout.



4-13 Hoos21 (01:50) Shotgun #7 T.Muskett pass incomplete short left to #8 M.Fields thrown to Hoos37 broken up by #23 T.Williams,

TURNÓVER ON DOWNS.

4 plays, -3 yards, 00:58

Virginia Tech drive starts at 01:48

1-10 Hoos21 (01:45) Shotgun #23 T.Mason rush middle for 6 yards gain to the Hoos15 (#5 K.Robinson).

2-4 Hoos15 (01:01) Kneel down by #19 B.Locklear at Hoos16 for loss of 1 yard.

3-5 Hoos16 (00:19) Kneel down by #19 B.Locklear at Hoos17 for loss of 1 yard.
3 plays, 4 yards, 01:48

		Time		1st D	owns		Conve	ersions			
Summary	Score	Poss	R	Р	X	Т	3rd	4td	Rushing	Passing	Penalties
Virginia	6	06:00	1	2	0	3	1-4	1-2	65	7-13-1-57	4-28
Virginia Tech	7	09:00	3	0	0	3	2-5	0-0	15-85	1-1-0-8	1-15



Kam Robinson

Kameron Butler

Jahmeer Carter

Qtr Time Scoring Play

Jonas Sanker

2-2

1-2

0-2

2-0

4

3

2

2

4th 06:12 Hokies - #33 B.Tuten 58 yd rush (#17 J.Love kick), 4-77, 02:28

1.0

0.5

0.0

0.0

13:12 Hoos - #7 T.Muskett 5 yd rush (#1 S.Harrison pass from #7 T.Muskett failed), 11-75, 04:56

1.0

0.5

0.0

0.0

Keonta Jenkins

Sam Brumfield

Mansoor Delane

Jaden Keller

2-1

1-2

0-2

1-1

3

3

2

2

0.0

0.0

0.0

0.0

0.0

0.0

0.0

0.0

V-H 6-0

6-7

Date: Nov 30, 2024 Site: Blacksburg, Virginia Stadium: Lane Stadium Attendance: 65632

FOURTH QUARTER								Hoos				Hoki	es	
Score								6				7		
FIRST DOWNS								3				3		
RUSHES-YARDS (N	ET)							65				15-8	35	
PASSING YDS (NET	Γ)							57				8		
Passes Cmp-Att-Int								7-13-1				1-1-	0	
TOTAL OFFENSE P	LAYS-YA	RDS						19-52				16-9	3	
Fumble Returns-Yard	ds							0-0				0-0)	
Punt Returns-Yards								1-0				0-0)	
Kickoff Returns-Yard	s							1-16				0-0)	
Interception Returns-	Yards							0-0				1-0)	
Punts (Number-Avg)								1-59.0				2-41	.5	
Fumbles-Lost								0-0				0-0)	
Penalties-Yards								4-28				1-1	5	
Possession Time								06:00				09:0	00	
Third-Down Conversi	ons							1 of 4				2 of	5	
Fourth-Down Convers	sions							1 of 2				0 of	0	
Red-Zone Scores-Ch	ances							0-0				0-1		
		VIRG	INIA					VIF	RGINIA	A TECH				
Rushing	No.	Gain	Loss	Net	TD Lo	g Avg	Rushing	No.	Gain	Loss	Net	TD	Lg	Av
Tony Muskett	6	12	17	-5	1 5	-0.8	Bhayshul Tuten	6	83	0	83	1	58	13.
							Tyler Mason	2	6	0	6	0	6	3.0
							Jeremiah Coney	1	0	0	0	0	0	0.0
							William Watson III	4	15	17	-2	0	8	-0.
Passing	C-A-	I	Yds T	ΓD	Long	Sack	Passing	C-A-	l Y	'ds T	D.	Lon	g	Sack
Tony Muskett	7-13-	1	57	0	11	3	William Watson III	1-1-0)	8	0	8		2
Receiving	TAR	No.	Yards	YAC	; TD	Long	Receiving	TAR	No.	Yards	Y	AC	TD	Long
Dakota Twitty	4	3	27	2	0	10	Stephen Gosnell	1	1	8		3	0	8
Suderian Harrison	4	2	10	13	0	8								
Trell Harris	2	1	11	0	0	11								
Chris Tyree	1	1	9	10	0	9								
Punting	No.	Yds	Avg	Long	In20	ТВ	Punting	No.	Yds	Avg	Lo	ng	In20	TE
Daniel Sparks	1	59	59.0	59	0	0	Peter Moore	2	83	41.5	4	3	1	0
Punt Returns	No.		Yards	TI)	Long	Punt Returns	No.		Yards		TD	L	_ong
Ethan Davies	1		0	0		0								
Kick Returns	No.		Yards	TI)	Long	Kick Returns	No.		Yards		TD	L	_ong
Chris Tyree	1		16	0		16								
Tackles	UA-	_	Total	_	acks	TFL	Tackles	UA-	_	Total		Sacks		TFL

