

SCORE BY QUARTERS

Team	1st	2nd	3rd	4th	Total
Richmond	7	3	7	0	17
Virginia	14	14	0	6	34

SCORING SUMMARY

Qtr 1	Time	Scoring Play	V-H
1st (06:27	RICH - #31 S.Smith 8 yd rush (#42 J.Larson kick), 11-80, 04:40	7-0
1st C	05:56	UVA - #1 L.Davis Jr. 56 yd pass from #5 B.Armstrong (#40 B.Farrell kick), 2-75, 00:31	7-7
1st (00:05	UVA - #2 P.Jones 15 yd rush (#40 B.Farrell kick), 14-83, 04:27	7-14
2nd 1	13:00	UVA - #5 B.Armstrong 64 yd rush (#40 B.Farrell kick), 4-75, 01:18	7-21
2nd (09:36	RICH - #42 J.Larson 45 yd FG, 11-47, 03:24	10-21
2nd (04:10	UVA - #7 M.Hollins 3 yd rush (#40 B.Farrell kick), 12-69, 05:26	10-28
3rd 1	10:51	RICH - #31 S.Smith 5 yd pass from #2 R.Udinski (#42 J.Larson kick), 8-34, 03:07	17-28
4th 1	11:51	UVA - #2 P.Jones 11 yd pass from #5 B.Armstrong (#40 B.Farrell kick missed), 9-64, 03:55	17-34

TIME DETAILS

Kickoff time: 12:35 PM End of Game: 03:29 PM Total elapsed: 02:53

OFFICIALS

Referee: Adam Savoie Umpire: Michael Wooten Linesman: Josiah Ford Line judge: Steve Matarante Back judge: Peter Buchanan Field judge: Karina Tovar Side judge: Tony Tarantini Center judge: Joe Baden Replay Official: Bob Welch

WEATHER

Weather: Sunny





FULL GAME

RICHMOND

RUSHING	No.	Gain	Loss	Net	TD	Lg	Avg
Savon Smith	13	89	1	88	1	17	6.8
Aaron Dykes	17	76	0	76	0	20	4.5
Reece Udinski	5	12	6	6	0	5	1.2
Totals:	35	177	7	170	1	20	4.9

PASSING		C-A	-1	Yds	TD	L	ong	Sack
Reece Udinski		23-34	4-0	160	1		17	2
	Totals:	23-34	4-0	160	1		17	2
RECEIVING		TAR	No.	Yard	s Y	AC	TD	Long
Jasiah Williams		11	9	67		48	0	17
Leroy Henley		8	5	24		4	0	6
Savon Smith		5	4	26		19	1	12
Jakob Herres		5	3	29		15	0	13
Aaron Dykes		3	1	9		8	0	9
Nick DeGennaro		2	1	5		5	0	5
	Totals:	34	23	160		99	1	17

PUNTING			No.	Yds	Avg	Lo	ng	In2) ТВ
Aaron Trusler			5	212	42.4	- 4	5	2	0
	Tot	als:	5	212	42.4	4	5	2	0
RETURNS		Pun	t	ł	Kicko	ff		Inter	cept
	No	Yds	s Lg	No	Yds	Lg	No	o Yo	ls Lg
Aaron Dykes	0	0	0	1	15	15	0	C	0
Aaron Banks	0	0	0	0	0	0	1	C	0
Totals	0	0	0	1	15	15	1	C	0
FIELD GOALS		-	Qtr	Ti	me	Dis	t	Re	sult
Jake Larson			2nd	09	:36	45		GC	DOD
Jake Larson			3rd	09	:03	48		MIS	SED
KICKOFFS			No.	Ya	rds	Avç	1	тв	OB
Jake Larson			4	24	49	62.2	2	1	0
ALL-PURPOSE			Rush	Rc	v K	R P	R	IR	Total
Savon Smith			88	26	5 C)	0	114
Aaron Dykes			76	9	1	5 (C	0	100
Jasiah Williams			0	67	' C	()	0	67
Jakob Herres			0	29	0	(C	0	29

FUMBLES

Richmond - None

Virginia - Mike Hollins 1-0, Dontayvion Wicks 1-1

VIRGINIA

RUSHING		I	No.	G	ain	Loss	Net	TC) L	g	Avg
Brennan Armstrong			10	1	09	4	105	1	6	4	10.5
Perris Jones			19	1	80	4	104	1	1	7	5.5
Xavier Brown			4	2	25	0	25	0	1	2	6.2
Mike Hollins			8	2	25	1	24	1	6	5	3.0
Jay Woolfolk			1		1	0	1	0		1	1.0
	Total	s:	42	2	868	9	259	3	6	4	6.2
PASSING			C)-A	- I	Yds	TD	L	ong	5	Sack
Brennan Armstrong			21	1-33	3-1	246	2		56		1
	Tot	als:	21	1-3:	3-1	246	2		56		1
RECEIVING			ТА	R	No.	Yard	ls Y	AC	TD	L	.ong
Dontayvion Wicks			12	2	6	47		11	0		13
Lavel Davis Jr.			6	5	4	89		39	1		56
Keytaon Thompson			6	5	4	55		23	0		25
Billy Kemp			3	}	3	25		21	0		10
Perris Jones			2	2	2	14		5	1		11
Grant Misch			2	2	1	11		8	0		11
Luke Wentz			1		1	5		1	0		5
Sackett Wood Jr.			1		0	0		0	0		0
	Tot	als:	33	3	21	246	; ·	108	2		56
PUNTING			No).	Yds	Avg	Le	ong	In2	20	ТВ
Daniel Sparks			3		146	48.7	·	50	1		2
	Tot	als:	3		146	48.7	'	50	1		2
RETURNS		Pur	nt			Kicko	ff		Inte	rce	pt
	No	Yd	s L	.g	No	Yds	Lg	N	οY	ds	Lg
Billy Kemp	2	1		1	0	0	0	0		0	0
Mike Hollins	0	0	1	0	3	74	25	0		0	0
Totals:	2	1		1	3	74	25	0		0	0
FIELD GOALS			Q)tr	1	Гime	D	ist	F	les	ult

KICKOFFS	No.	Yard	s	Avg	тв	OB
Brendan Farrell	6	387		64.5	5	0
ALL-PURPOSE	Rush	Rcv	KR	PR	IR	Total
Perris Jones	104	14	0	0	0	118
Brennan Armstrong	105	0	0	0	0	105
Mike Hollins	24	0	74	0	0	98
Lavel Davis Jr.	0	89	0	0	0	89





FULL GAME	RICH	UVA
FIRST DOWNS	20	29
Rushing	9	11
Passing	10	14
Penalty	1	4
NET YARDS RUSHING	170	259
Rushing Attempts	35	42
Average Per Rush	4.9	6.2
Rushing Touchdowns	1	3
Yards Gained Rushing	177	268
Yards Lost Rushing	7	9
NET YARDS PASSING	160	246
Completions-Attempts-Int	23-34-0	21-33-1
Average Per Attempt	4.7	7.5
Average Per Completion	7.0	11.7
Passing Touchdowns	1	2
TOTAL OFFENSE YARDS	330	505
Total offense plays	69	75
Average Gain Per Play	4.8	6.7
Fumbles: Number-Lost	0-0	2-1
Penalties: Number-Yards	4-55	6-50
PUNTS-YARDS	5-212	3-146
Average Yards Per Punt	42.4	48.7
Net Yards Per Punt	42.2	35.3
Inside 20	2	1
50+ Yards	0	2
Touchbacks	0	2
Fair catch	2	0
KICKOFF-YARDS	4-249	6-387
Average Yards Per Kickoff	62.2	64.5
Net Yards Per Kickoff	37.5	41.2
Touchbacks	1	5
Fair Catch Yards	0	0
Punt returns: Number-Yards-TD	0-0-0	2-1-0
Average Per Return	0.0	0.5
Kickoff returns: Number-Yds-TD	1-15-0	3-74-0
Average Per Return	15.0	24.7
Interceptions: Number-Yds-TD	1-0-0	0-0-0
Fumble Returns: Number-Yds-TD	0-0-0	0-0-0
Miscellaneous Yards	0	0
Possession Time	27:12	32:48
1st Quarter	07:39	07:21
2nd Quarter	06:54	08:06
3rd Quarter	09:47	05:13
4th Quarter	02:52	12:08
Third-Down Conversions	5-14	7-12
Fourth-Down Conversions	0-2	0-0
Red-Zone Scores-Chances	2-2	3-3
Touchdowns	2-2	3-3
Field goals	0-2	0-3
Sacks By: Number-Yards	1-4	2-6
PAT Kicks	2-2	4-5
2Pts Conversions	0-0	0-0
Field Goals	1-2	0-0
Points off Turnover	7	0





FULL GAME RICHMOND

# Name		Solo	Ast	Total	Sacks-Yds	TFL-Yds	FF	FR-Yds	Int-Yds	BrUp	Blks	QBH
30 Tristan Wheeler		8	11	19	0.5-2	0.5-2	0	0-0	0-0	0	0	1
4 Bryson Parker		6	5	11	0.0-0	0.0-0	0	0-0	0-0	2	0	0
10 Philip O'Connor		3	4	7	0.0-0	0.0-0	1	0-0	0-0	0	0	0
16 Aamir Hall		3	3	6	0.5-2	0.5-2	1	0-0	0-0	0	0	1
13 Gio Seigler		4	1	5	0.0-0	0.0-0	0	0-0	0-0	0	0	0
44 Jeremiah Grant		3	2	5	0.0-0	2.0-5	0	0-0	0-0	0	0	0
90 Zander Barnett		2	3	5	0.0-0	0.0-0	0	0-0	0-0	0	0	0
8 Aaron Banks		2	3	5	0.0-0	0.0-0	0	1-0	1-0	0	0	0
9 Wayne Galloway		4	0	4	0.0-0	0.0-0	0	0-0	0-0	0	0	0
23 Angelo Rankin		2	1	3	0.0-0	0.0-0	0	0-0	0-0	1	0	0
93 Ray Eldridge		1	2	3	0.0-0	0.0-0	0	0-0	0-0	0	0	0
2 Tyrek Funderburk		1	1	2	0.0-0	0.0-0	0	0-0	0-0	0	0	0
32 Marlem Louis		1	1	2	0.0-0	0.0-0	0	0-0	0-0	0	0	1
94 Matei Fitz		1	1	2	0.0-0	0.0-0	0	0-0	0-0	0	0	0
21 Jabril Hayes		0	2	2	0.0-0	0.0-0	0	0-0	0-0	0	0	0
6 Dante Black		1	0	1	0.0-0	0.0-0	0	0-0	0-0	0	0	0
48 Jared Joseph		0	1	1	0.0-0	0.0-0	0	0-0	0-0	0	0	0
37 Chance Graves		0	1	1	0.0-0	0.0-0	0	0-0	0-0	0	0	0
	Totals	42	42	84	1.0-4	3.0-9	2	1-0	1-0	3	0	3
VIRGINIA												

#	Name	Solo	Ast	Total	Sacks-Yds	TFL-Yds	FF	FR-Yds	Int-Yds	BrUp	Blks	QBH
6	Nick Jackson	4	10	14	0.0-0	1.0-1	0	0-0	0-0	0	0	0
0	Antonio Clary	6	2	8	0.0-0	0.0-0	0	0-0	0-0	0	0	0
23	Fentrell Cypress II	4	4	8	0.0-0	0.0-0	0	0-0	0-0	3	0	0
3	Anthony Johnson	4	3	7	0.0-0	0.0-0	0	0-0	0-0	0	0	0
20	Jonas Sanker	3	4	7	0.0-0	0.0-0	0	0-0	0-0	0	0	0
7	James Jackson	2	4	6	0.0-0	0.0-0	0	0-0	0-0	0	0	0
33	Josh Ahern	4	1	5	1.0-3	1.0-3	0	0-0	0-0	0	0	0
8	Darrius Bratton	1	3	4	0.0-0	0.0-0	0	0-0	0-0	0	0	0
94	Aaron Faumui	2	1	3	1.0-3	1.0-3	0	0-0	0-0	0	0	0
82	Kameron Butler	1	2	3	0.0-0	0.0-0	0	0-0	0-0	0	0	1
90	Jahmeer Carter	1	2	3	0.0-0	0.0-0	0	0-0	0-0	0	0	0
15	Chico Bennett, Jr.	0	3	3	0.0-0	0.0-0	0	0-0	0-0	0	0	1
1	Paul Akere	2	0	2	0.0-0	0.0-0	0	0-0	0-0	0	0	0
91	Jack Camper	0	2	2	0.0-0	0.0-0	0	0-0	0-0	0	0	0
29	Dave Herard	0	1	1	0.0-0	0.0-0	0	0-0	0-0	0	0	0
19	Olasunkonmi Agunloye	0	1	1	0.0-0	0.0-0	0	0-0	0-0	0	0	0
10	Ben Smiley III	0	1	1	0.0-0	0.0-0	0	0-0	0-0	0	0	0
	Totals	34	44	78	2.0-6	3.0-7	0	0-0	0-0	3	0	2





RICHMOND

Pos	##	OFFENSE	Pos	##	OFFENSE
QB	2	Udinski, Reece	WR	1	Davis Jr., Lavel
RB	3	Dykes, Aaron	RB	2	Jones, Perris
RB	31	Smith, Savon	WR	3	Wicks, Dontayvion
WR	5	Williams, Jasiah	QB	5	Armstrong, Brennan
OL	56	Elia, Tom	OL	51	Furnish, Ty
OL	66	Gouveia, Keith	OL	52	Boley, McKale
OL	69	Coll, Ryan	OL	67	Devine, Derek
WR	7	Henley, Leroy	OL	68	Taylor, Logan
OL	74	Salyers, Cade	OL	76	Flores, John Paul
OL	78	More, Joe	TE	85	Misch, Grant
TE	83	Deveney, Connor	WR	99	Thompson, Keytaon
Pos	##	DEFENSE	Pos	##	DEFENSE
Pos LB	## 10	DEFENSE O'Connor, Philip	Pos DB	## 0	DEFENSE Clary, Antonio
LB	10	O'Connor, Philip	DB	0	Clary, Antonio
LB DB	10 13	O'Connor, Philip Seigler, Gio	DB DB	0 20	Clary, Antonio Sanker, Jonas
LB DB DB	10 13 16	O'Connor, Philip Seigler, Gio Hall, Aamir	DB DB DB	0 20 23	Clary, Antonio Sanker, Jonas Cypress II, Fentrell
LB DB DB DB	10 13 16 23	O'Connor, Philip Seigler, Gio Hall, Aamir Rankin, Angelo	DB DB DB DB	0 20 23 3	Clary, Antonio Sanker, Jonas Cypress II, Fentrell Johnson, Anthony
LB DB DB DB LB	10 13 16 23 30	O'Connor, Philip Seigler, Gio Hall, Aamir Rankin, Angelo Wheeler, Tristan	DB DB DB LB	0 20 23 3 6	Clary, Antonio Sanker, Jonas Cypress II, Fentrell Johnson, Anthony Jackson, Nick
LB DB DB DB LB DL	10 13 16 23 30 32	O'Connor, Philip Seigler, Gio Hall, Aamir Rankin, Angelo Wheeler, Tristan Louis, Marlem	DB DB DB LB LB	0 20 23 3 6 7	Clary, Antonio Sanker, Jonas Cypress II, Fentrell Johnson, Anthony Jackson, Nick Jackson, James
LB DB DB DB LB DL DL	10 13 16 23 30 32 44	O'Connor, Philip Seigler, Gio Hall, Aamir Rankin, Angelo Wheeler, Tristan Louis, Marlem Grant, Jeremiah	DB DB DB DB LB LB DB	0 20 23 3 6 7 8	Clary, Antonio Sanker, Jonas Cypress II, Fentrell Johnson, Anthony Jackson, Nick Jackson, James Bratton, Darrius
LB DB DB DB LB DL DL DL	10 13 16 23 30 32 44 54	 O'Connor, Philip Seigler, Gio Hall, Aamir Rankin, Angelo Wheeler, Tristan Louis, Marlem Grant, Jeremiah Stocklinski, Carsen 	DB DB DB DB LB LB DB DL	0 20 23 3 6 7 8 8 82	Clary, Antonio Sanker, Jonas Cypress II, Fentrell Johnson, Anthony Jackson, Nick Jackson, James Bratton, Darrius Butler, Kameron

VIRGINIA

Richmond

10-Hughes, Braxton, 11-DeGennaro, Nick, 14-Herres, Jakob, 2-Funderburk, Tyrek, 21-Hayes, Jabril, 22-Tomlinson, Trae, 34-Hoilette, Donovan, 35-Trusler, Aaron, 37-Graves, Chance, 4-Parker, Bryson, 42-Larson, Jake, 48-Joseph, Jared, 57-Catanzarite, Brian, 6-Black, Dante, 60-Snavely, James, 80-Garcia Jr., Jerry, 90-Barnett, Zander, 94-Fitz, Matei

Virginia

1-Akere, Paul, 10-Smiley III, Ben, 13-Rayman, Jared, 15-Bennett, Jr., Chico, 16-Woolfolk, Jay, 18-Diatta, Michael, 18-Clifford, Josh, 19-Agunloye, Olasunkonmi, 2-Bracey, Stevie, 20-Brown, Xavier, 21-Johnson, Donovan, 22-Gaines, Elijah, 27-Long, Langston, 29-Herard, Dave, 33-Ahern, Josh, 38-Sparks, Daniel, 38-Moore, Sean, 4-Kemp, Billy, 40-Farrell, Brendan, 41-Perry, D'Sean, 44-Wood Jr., Sackett, 45-Livingston, Aidan, 49-McCarron, Josh, 5-Chalmers, Chayce, 51-Attaway, Ryan, 7-Hollins, Mike, 77-Josey, Noah, 79-McGhee, Colby, 80-Wentz, Luke, 89-Rawlings, Joshua, 93-Horton, Jonathan, 95-Davis, Devontae





RICHMOND

			Drive Started	1		Drive End	ed	Cons	umed
Team	Qtr	Spot	Time	Obtained	Spot	Time	How lost	PI - Yds	TOP
RICH	1st	RICH18	14:56	Kickoff	RICH25	13:30	Punt	3 - 7	01:26
RICH		RICH20	11:07	Punt	UVA00	06:27	*TOUCHDOWN	11 - 80	04:40
RICH		RICH25	05:56	Kickoff	RICH46	04:32	Punt	4 - 21	01:24
RICH		RICH25	00:05	Kickoff	RICH31	14:18	Punt	3 - 6	00:47
RICH	2nd	RICH25	13:00	Kickoff	UVA28	09:36	*FIELD GOAL	11 - 47	03:24
RICH		RICH25	04:10	Kickoff	UVA34	01:22	Downs	7 - 41	02:48
RICH	3rd	UVA34	13:58	Fumble	UVA00	10:51	*TOUCHDOWN	8 - 34	03:07
RICH		UVA37	10:07	Interception	UVA30	09:03	Missed FG	4 - 7	01:04
RICH		RICH03	06:22	Punt	UVA36	00:46	Downs	12 - 61	05:36
RICH	4th	RICH25	11:51	Kickoff	RICH38	10:50	Punt	4 - 13	01:01
RICH		RICH20	06:46	Punt	RICH38	04:55	Punt	4 - 18	01:51
Richmone	d		Q1	Q2	Q3	Q4	H1	H2	Total
Time of po	ossession		07:39	06:54	09:47	02:52	14:33	12:39	27:12
3rd down o	conversions	;	1-4	1-3	3-5	0-2	2-7	3-7	5-14
Average fi	eld position	I	RICH22	RICH25	RICH44	RICH23	RICH23	RICH35	RICH29
4th down o	conversions	;	0-0	0-1	0-1	0-0	0-1	0-1	0-2

VIRGINIA

			Driv	e Started			Drive En	ded	Consumed			
Team	Qtr	Spot	Time	Obi	tained	Spot	Time	How lost	PI - Yds	TOP		
UVA	1st	UVA30	13:30	F	Punt	RICH50	11:07	Punt	4 - 20	02:23		
UVA		UVA25	06:27	Ki	Kickoff		05:56	*TOUCHDOWN	2 - 75	00:31		
UVA		UVA17	04:32	F	Punt	RICH00	00:05	*TOUCHDOWN	14 - 83	04:27		
UVA	2nd	UVA25	14:18	F	Punt	RICH00	13:00	*TOUCHDOWN	4 - 75	01:18		
UVA		UVA31	09:36	Ki	Kickoff		04:10	*TOUCHDOWN	12 - 69	05:26		
UVA		UVA34	01:22	Do	owns	RICH47	00:00	End of half	5 - 19	01:22		
UVA	3rd	UVA25	15:00	Ki	ckoff	UVA34	13:58	Fumble	2 - 9	01:02		
UVA		UVA29	10:51	Ki	ckoff	UVA32	10:07	Interception	3 - 3	00:44		
UVA		UVA30	09:03	FieldGo	calMissed	UVA47	06:22	Punt	5 - 17	02:41		
UVA		UVA36	00:46	Do	owns	RICH00	11:51	*TOUCHDOWN	9 - 64	03:55		
UVA	4th	UVA22	10:50	F	Punt	RICH46	06:46	Punt	7 - 32	04:04		
UVA		UVA17	04:55	F	Punt	RICH34	00:00	End of half	8 - 49	04:55		
Virginia				Q1	Q2	Q3	Q4	H1	H2	Total		
Time of po	ossession			07:21	08:06	05:13	12:08	15:27	17:21	32:48		
3rd down o	conversion	S		2-3	2-3	2-4	1-2	4-6	3-6	7-12		
Average fi	eld positio	n		UVA24	UVA30	UVA30	UVA20	UVA27	UVA27	UVA27		
4th down o	conversion	S		0-0	0-0	0-0	0-0	0-0	0-0	0-0		





			Drive S	Started		Drive E	inded	Consu	ned
Team	Qtr	Spot	Time	Obtained	Spot	Time	How lost	PI - Yds	TOP
RICH	1st	RICH18	14:56	Kickoff	RICH25	13:30	Punt	3 - 7	01:26
UVA		UVA30	13:30	Punt	RICH50	11:07	Punt	4 - 20	02:23
RICH		RICH20	11:07	Punt	UVA00	06:27	*TOUCHDOWN	11 - 80	04:40
UVA		UVA25	06:27	Kickoff	RICH00	05:56	*TOUCHDOWN	2 - 75	00:31
RICH		RICH25	05:56	Kickoff	RICH46	04:32	Punt	4 - 21	01:24
UVA		UVA17	04:32	Punt	RICH00	00:05	*TOUCHDOWN	14 - 83	04:27
RICH		RICH25	00:05	Kickoff	RICH31	14:18	Punt	3 - 6	00:47
UVA	2nd	UVA25	14:18	Punt	RICH00	13:00	*TOUCHDOWN	4 - 75	01:18
RICH		RICH25	13:00	Kickoff	UVA28	09:36	*FIELD GOAL	11 - 47	03:24
UVA		UVA31	09:36	Kickoff	RICH00	04:10	*TOUCHDOWN	12 - 69	05:26
RICH		RICH25	04:10	Kickoff	UVA34	01:22	Downs	7 - 41	02:48
UVA		UVA34	01:22	Downs	RICH47	00:00	End of half	5 - 19	01:22
UVA	3rd	UVA25	15:00	Kickoff	UVA34	13:58	Fumble	2 - 9	01:02
RICH		UVA34	13:58	Fumble	UVA00	10:51	*TOUCHDOWN	8 - 34	03:07
UVA		UVA29	10:51	Kickoff	UVA32	10:07	Interception	3 - 3	00:44
RICH		UVA37	10:07	Interception	UVA30	09:03	Missed FG	4 - 7	01:04
UVA		UVA30	09:03	FieldGoalMissed	UVA47	06:22	Punt	5 - 17	02:41
RICH		RICH03	06:22	Punt	UVA36	00:46	Downs	12 - 61	05:36
UVA		UVA36	00:46	Downs	RICH00	11:51	*TOUCHDOWN	9 - 64	03:55
RICH	4th	RICH25	11:51	Kickoff	RICH38	10:50	Punt	4 - 13	01:01
UVA		UVA22	10:50	Punt	RICH46	06:46	Punt	7 - 32	04:04
RICH		RICH20	06:46	Punt	RICH38	04:55	Punt	4 - 18	01:51
UVA		UVA17	04:55	Punt	RICH34	00:00	End of half	8 - 49	04:55





1st Quarter

Virgir			
	nia wins to	ess and will kickoff; URI will defend North end-zone. #40 B.Farrell kickoff 62 yards to the RICH03 #3 A.Dykes return 15 yards to the RICH18 (#23 F.Cypress II; #29 D.Herard).	
Rich	nond dri	ve starts at 14:56	
1-10	RICH18	No Huddle-Shotgun #2 R.Udinski pass incomplete short left to #31 S.Smith.	
2-10	RICH18	No Huddle-Shotgun #3 A.Dykes rush middle for 2 yards gain to the RICH20 (#6 N.Jackson).	
3-8		No Huddle-Shotgun #2 R.Udinski rush middle for 5 yards gain to the RICH25 (#7 J.Jackson; #6 N.Jackson).	
4-3	RICH25	#35 A.Trusler punt 45 yards to the UVA30.	
		3 plays, 7 yards, 01:26	
		starts at 13:30	-
1-10	UVA30	No Huddle #5 B.Armstrong pass complete deep left to #3 D.Wicks for 13 yards to the UVA43 (#13 G.Seigler), 1ST DOWN.	P1
1-10	UVA43	No Huddle-Shotgun #5 B.Armstrong pass complete short left to #3 D.Wicks for 4 yards to the UVA47 (#30 T.Wheeler).	
	UVA47	No Huddle-Shotgun #2 P.Jones rush left for 1 yard gain to the UVA48 (#30 T.Wheeler; #16 A.Hall).	
3-5		No Huddle-Shotgun #5 B.Armstrong rush left for 2 yards gain to the UVA50 (#4 B.Parker).	
4-3	RICH50	#38 D.Sparks punt 50 yards to the RICH00, Touchback.	
		4 plays, 20 yards, 02:23	
		ve starts at 11:07	
		No Huddle-Shotgun #2 R.Udinski pass complete short right to #5 J.Williams for 5 yards to the RICH25 (#0 A.Clary).	
2-5		No Huddle-Shotgun #2 R.Udinski sacked for loss of 3 yards to the RICH22 (#94 A.Faumui).	Β.
3-8	RICH22	No Huddle-Shotgun #2 R.Udinski pass complete short left to #5 J.Williams for 9 yards to the RICH31 (#8 D.Bratton), 1ST	P1
		DOWN.	
1-10	RICH31	No Huddle-Shotgun #2 R.Udinski pass complete short left to #7 L.Henley for 6 yards to the RICH37 (#3 A.Johnson), out of	
		bounds.	
2-4	RICH37	No Huddle-Shotgun #2 R.Udinski pass complete short left to #3 A.Dykes for 9 yards to the RICH46 (#3 A.Johnson), 1ST	P2
		DOWN.	
1-10		No Huddle-Shotgun #2 R.Udinski pass complete short left to #7 L.Henley for 4 yards to the RICH50 (#3 A.Johnson).	
2-6	RICH50	No Huddle-Shotgun #2 R.Udinski pass complete short right to #14 J.Herres for 10 yards to the UVA40 (#8 D.Bratton; #23	P3
		F.Cypress II), 1ST DOWN.	
1-10	UVA40	No Huddle-Shotgun #3 A.Dykes rush middle for 20 yards gain to the UVA20 (#0 A.Clary; #23 F.Cypress II), 1ST DOWN.	R4
1-10	UVA20	No Huddle-Shotgun #2 R.Udinski rush right for 3 yards gain to the UVA17 (#7 J.Jackson; #91 J.Camper).	
	UVA17	No Huddle-Shotgun #31 S.Smith rush middle for 9 yards gain to the UVA08 (#0 A.Clary), 1ST DOWN.	R5
1-G	UVA08	No Huddle-Shotgun #31 S.Smith rush middle for 8 yards gain to the UVA00 TOUCHDOWN, clock 06:27.	
	UVA03	#42 J.Larson kick attempt good (H: #10 B.Hughes, LS: #57 B.Catanzarite).	
		Richmond 7, Virginia 0.	
		11 plays, 80 yards, 04:40	
		#42 J.Larson kickoff 65 yards to the UVA00 #7 M.Hollins return 25 yards to the UVA25 (#4 B.Parker).	
Virgiı	nia drive	starts at 06:27	
1-10	UVA25	PENALTY UVA False Start (#76 J.Flores) 5 yards from UVA25 to UVA20. NO PLAY.	
1 10			
	UVA20	No Huddle-Shotgun #5 B.Armstrong pass complete short left to #3 D.Wicks for 9 yards to the UVA29 (#13 G.Seigler)	X2
	UVA20	No Huddle-Shotgun #5 B.Armstrong pass complete short left to #3 D.Wicks for 9 yards to the UVA29 (#13 G.Seigler) PENALTY RICH Face Mask (#13 G.Seigler) 15 yards from UVA29 to UVA44, 1ST DOWN.	X2
1-15	UVA20 UVA44	PENALTY RICH Face Mask (#13 G.Seigler) 15 yards from UVA29 to UVA44, 1ST DOWN.	X2 P3
1-15			
1-15	UVA44	PENALTY RICH Face Mask (#13 G.Seigler) 15 yards from UVA29 to UVA44, 1ST DOWN. No Huddle-Shotgun #5 B.Armstrong pass complete deep middle to #1 L.Davis Jr. for 56 yards to the RICH00 TOUCHDOWN, clock 05:56, 1ST DOWN.	
1-15	UVA44	PENALTY RICH Face Mask (#13 G.Seigler) 15 yards from UVA29 to UVA44, 1ST DOWN. No Huddle-Shotgun #5 B.Armstrong pass complete deep middle to #1 L.Davis Jr. for 56 yards to the RICH00	
1-15	UVA44	PENALTY RICH Face Mask (#13 G.Seigler) 15 yards from UVA29 to UVA44, 1ST DOWN. No Huddle-Shotgun #5 B.Armstrong pass complete deep middle to #1 L.Davis Jr. for 56 yards to the RICH00 TOUCHDOWN, clock 05:56, 1ST DOWN. #40 B.Farrell kick attempt good (H: #13 J.Rayman, LS: #45 A.Livingston). Richmond 7, Virginia 7.	
1-15	UVA44	PENALTY RICH Face Mask (#13 G.Śeigler) 15 yards from UVA29 to UVA44, 1ST DOWN. No Huddle-Shotgun #5 B.Armstrong pass complete deep middle to #1 L.Davis Jr. for 56 yards to the RICH00 TOUCHDOWN, clock 05:56, 1ST DOWN. #40 B.Farrell kick attempt good (H: #13 J.Rayman, LS: #45 A.Livingston). Richmond 7, Virginia 7. 2 plays, 75 yards, 00:31	
1-15 1-10	UVA44 RICH03	PENALTY RICH Face Mask (#13 G.Seigler) 15 yards from UVA29 to UVA44, 1ST DOWN. No Huddle-Shotgun #5 B.Armstrong pass complete deep middle to #1 L.Davis Jr. for 56 yards to the RICH00 TOUCHDOWN, clock 05:56, 1ST DOWN. #40 B.Farrell kick attempt good (H: #13 J.Rayman, LS: #45 A.Livingston). Richmond 7, Virginia 7.	
1-15 1-10 Richi	UVA44 RICH03	PENALTY RICH Face Mask (#13 G.Śeigler) 15 yards from UVA29 to UVA44, 1ST DOWN. No Huddle-Shotgun #5 B.Armstrong pass complete deep middle to #1 L.Davis Jr. for 56 yards to the RICH00 TOUCHDOWN, clock 05:56, 1ST DOWN. #40 B.Farrell kick attempt good (H: #13 J.Rayman, LS: #45 A.Livingston). Richmond 7, Virginia 7. 2 plays, 75 yards, 00:31 #40 B.Farrell kickoff 65 yards to the RICH00, Touchback. ve starts at 05:56	
1-15 1-10 Richi 1-10	UVA44 RICH03 mond dri RICH25	PENALTY RICH Face Mask (#13 G.Śeigler) 15 yards from UVA29 to UVA44, 1ST DOWN. No Huddle-Shotgun #5 B.Armstrong pass complete deep middle to #1 L.Davis Jr. for 56 yards to the RICH00 TOUCHDOWN, clock 05:56, 1ST DOWN. #40 B.Farrell kick attempt good (H: #13 J.Rayman, LS: #45 A.Livingston). Richmond 7, Virginia 7. 2 plays, 75 yards, 00:31 #40 B.Farrell kickoff 65 yards to the RICH00, Touchback. ve starts at 05:56 No Huddle-Shotgun #31 S.Smith rush middle for 17 yards gain to the RICH42 (#20 J.Sanker), 1ST DOWN.	P3
1-15 1-10 Rich i 1-10 1-10	UVA44 RICH03 mond dri RICH25 RICH42	PENALTY RICH Face Mask (#13 G.Śeigler) 15 yards from UVA29 to UVA44, 1ST DOWN. No Huddle-Shotgun #5 B.Armstrong pass complete deep middle to #1 L.Davis Jr. for 56 yards to the RICH00 TOUCHDOWN, clock 05:56, 1ST DOWN. #40 B.Farrell kick attempt good (H: #13 J.Rayman, LS: #45 A.Livingston). Richmond 7, Virginia 7. 2 plays, 75 yards, 00:31 #40 B.Farrell kickoff 65 yards to the RICH00, Touchback. ve starts at 05:56 No Huddle-Shotgun #31 S.Smith rush middle for 17 yards gain to the RICH42 (#20 J.Sanker), 1ST DOWN. No Huddle-Shotgun #31 S.Smith rush middle for 4 yards gain to the RICH46 (#7 J.Jackson).	P3
1-15 1-10 Richu 1-10 1-10 2-6	UVA44 RICH03 mond dri RICH25 RICH42 RICH46	PENALTY RICH Face Mask (#13 G.Śeigler) 15 yards from UVA29 to UVA44, 1ST DOWN. No Huddle-Shotgun #5 B.Armstrong pass complete deep middle to #1 L.Davis Jr. for 56 yards to the RICH00 TOUCHDOWN, clock 05:56, 1ST DOWN. #40 B.Farrell kick attempt good (H: #13 J.Rayman, LS: #45 A.Livingston). Richmond 7, Virginia 7. 2 plays, 75 yards, 00:31 #40 B.Farrell kickoff 65 yards to the RICH00, Touchback. ve starts at 05:56 No Huddle-Shotgun #31 S.Smith rush middle for 17 yards gain to the RICH42 (#20 J.Sanker), 1ST DOWN. No Huddle-Shotgun #31 S.Smith rush middle for 4 yards gain to the RICH46 (#7 J.Jackson). No Huddle-Shotgun #31 S.Smith rush helf for 0 yards to the RICH46 (#82 K.Butler; #6 N.Jackson).	P3
1-15 1-10 Richi 1-10 1-10 2-6 3-6	UVA44 RICH03 mond dri RICH25 RICH42 RICH46 RICH46	PENALTY RICH Face Mask (#13 G.Śeigler) 15 yards from UVA29 to UVA44, 1ST DOWN. No Huddle-Shotgun #5 B.Armstrong pass complete deep middle to #1 L.Davis Jr. for 56 yards to the RICH00 TOUCHDOWN, clock 05:56, 1ST DOWN. #40 B.Farrell kick attempt good (H: #13 J.Rayman, LS: #45 A.Livingston). Richmond 7, Virginia 7. 2 plays, 75 yards, 00:31 #40 B.Farrell kickoff 65 yards to the RICH00, Touchback. ve starts at 05:56 No Huddle-Shotgun #31 S.Smith rush middle for 17 yards gain to the RICH42 (#20 J.Sanker), 1ST DOWN. No Huddle-Shotgun #31 S.Smith rush middle for 4 yards gain to the RICH46 (#7 J.Jackson). No Huddle-Shotgun #31 S.Smith rush helf for 0 yards to the RICH46 (#82 K.Butler; #6 N.Jackson). No Huddle-Shotgun #2 R.Udinski pass incomplete short left to #14 J.Herres.	P3
1-15 1-10 Richu 1-10 1-10 2-6	UVA44 RICH03 mond dri RICH25 RICH42 RICH46 RICH46	PENALTY RICH Face Mask (#13 G.Śeigler) 15 yards from UVA29 to UVA44, 1ST DOWN. No Huddle-Shotgun #5 B.Armstrong pass complete deep middle to #1 L.Davis Jr. for 56 yards to the RICH00 TOUCHDOWN, clock 05:56, 1ST DOWN. #40 B.Farrell kick attempt good (H: #13 J.Rayman, LS: #45 A.Livingston). Richmond 7, Virginia 7. 2 plays, 75 yards, 00:31 #40 B.Farrell kickoff 65 yards to the RICH00, Touchback. ve starts at 05:56 No Huddle-Shotgun #31 S.Smith rush middle for 17 yards gain to the RICH42 (#20 J.Sanker), 1ST DOWN. No Huddle-Shotgun #31 S.Smith rush middle for 4 yards gain to the RICH46 (#7 J.Jackson). No Huddle-Shotgun #31 S.Smith rush middle for 4 yards gain to the RICH46 (#7 J.Jackson). No Huddle-Shotgun #31 S.Smith rush left for 0 yards to the RICH46 (#82 K.Butler; #6 N.Jackson). No Huddle-Shotgun #2 R.Udinski pass incomplete short left to #14 J.Herres. #35 A.Trusler punt 37 yards to the UVA17 fair catch by #4 B.Kemp at UVA17.	P3
1-15 1-10 Richi 1-10 1-10 2-6 3-6 4-6	UVA44 RICH03 mond dri RICH25 RICH42 RICH46 RICH46 RICH46	PENALTY RICH Face Mask (#13 G.Śeigler) 15 yards from UVA29 to UVA44, 1ST DOWN. No Huddle-Shotgun #5 B.Armstrong pass complete deep middle to #1 L.Davis Jr. for 56 yards to the RICH00 TOUCHDOWN, clock 05:56, 1ST DOWN. #40 B.Farrell kick attempt good (H: #13 J.Rayman, LS: #45 A.Livingston). Richmond 7, Virginia 7. 2 plays, 75 yards, 00:31 #40 B.Farrell kickoff 65 yards to the RICH00, Touchback. ve starts at 05:56 No Huddle-Shotgun #31 S.Smith rush middle for 17 yards gain to the RICH42 (#20 J.Sanker), 1ST DOWN. No Huddle-Shotgun #31 S.Smith rush middle for 4 yards gain to the RICH46 (#7 J.Jackson). No Huddle-Shotgun #31 S.Smith rush middle for 4 yards gain to the RICH46 (#7 J.Jackson). No Huddle-Shotgun #21 S.Smith rush left for 0 yards to the RICH46 (#82 K.Butler; #6 N.Jackson). No Huddle-Shotgun #2 R.Udinski pass incomplete short left to #14 J.Herres. #35 A.Trusler punt 37 yards to the UVA17 fair catch by #4 B.Kemp at UVA17. 4 plays, 21 yards, 01:24	P3
1-15 1-10 Richu 1-10 1-10 2-6 3-6 4-6 Virgi	UVA44 RICH03 mond dri RICH25 RICH42 RICH46 RICH46 RICH46 RICH46	PENALTY RICH Face Mask (#13 G.Śeigler) 15 yards from UVA29 to UVA44, 1ST DOWN. No Huddle-Shotgun #5 B.Armstrong pass complete deep middle to #1 L.Davis Jr. for 56 yards to the RICH00 TOUCHDOWN, clock 05:56, 1ST DOWN. #40 B.Farrell kick attempt good (H: #13 J.Rayman, LS: #45 A.Livingston). Richmond 7, Virginia 7. 2 plays, 75 yards, 00:31 #40 B.Farrell kickoff 65 yards to the RICH00, Touchback. ve starts at 05:56 No Huddle-Shotgun #31 S.Smith rush middle for 17 yards gain to the RICH42 (#20 J.Sanker), 1ST DOWN. No Huddle-Shotgun #31 S.Smith rush middle for 4 yards gain to the RICH46 (#7 J.Jackson). No Huddle-Shotgun #31 S.Smith rush middle for 4 yards gain to the RICH46 (#7 J.Jackson). No Huddle-Shotgun #31 S.Smith rush middle for 4 yards to the RICH46 (#82 K.Butler; #6 N.Jackson). No Huddle-Shotgun #31 S.Smith rush left for 0 yards to the RICH46 (#82 K.Butler; #6 N.Jackson). No Huddle-Shotgun #2 R.Udinski pass incomplete short left to #14 J.Herres. #35 A.Trusler punt 37 yards to the UVA17 fair catch by #4 B.Kemp at UVA17. <i>4 plays, 21 yards, 01:24</i>	P3
1-15 1-10 Richu 1-10 1-10 2-6 3-6 4-6 Virgiu 1-10	UVA44 RICH03 mond dri RICH25 RICH42 RICH46 RICH46 RICH46 RICH46 nia drive UVA17	PENALTY RICH Face Mask (#13 G.Śeigler) 15 yards from UVA29 to UVA44, 1ST DOWN. No Huddle-Shotgun #5 B.Armstrong pass complete deep middle to #1 L.Davis Jr. for 56 yards to the RICH00 TOUCHDOWN, clock 05:56, 1ST DOWN. #40 B.Farrell kick attempt good (H: #13 J.Rayman, LS: #45 A.Livingston). Richmond 7, Virginia 7. 2 plays, 75 yards, 00:31 #40 B.Farrell kickoff 65 yards to the RICH00, Touchback. ve starts at 05:56 No Huddle-Shotgun #31 S.Smith rush middle for 17 yards gain to the RICH42 (#20 J.Sanker), 1ST DOWN. No Huddle-Shotgun #31 S.Smith rush middle for 4 yards gain to the RICH46 (#7 J.Jackson). No Huddle-Shotgun #31 S.Smith rush left for 0 yards to the RICH46 (#82 K.Butler; #6 N.Jackson). No Huddle-Shotgun #2 R.Udinski pass incomplete short left to #14 J.Herres. #35 A.Trusler punt 37 yards to the UVA17 fair catch by #4 B.Kemp at UVA17. <i>4 plays, 21 yards, 01:24</i> No Huddle-Shotgun #7 M.Hollins rush middle for 1 yard gain to the UVA18 (#16 A.Hall).	P3
1-15 1-10 Richi 1-10 1-10 2-6 3-6 4-6 Virgi i 1-10 2-9	UVA44 RICH03 mond dri RICH25 RICH42 RICH46 RICH46 RICH46 RICH46 Nia drive UVA17 UVA18	PENALTY RICH Face Mask (#13 G.Śeigler) 15 yards from UVA29 to UVA44, 1ST DOWN. No Huddle-Shotgun #5 B.Armstrong pass complete deep middle to #1 L.Davis Jr. for 56 yards to the RICH00 TOUCHDOWN, clock 05:56, 1ST DOWN. #40 B.Farrell kick attempt good (H: #13 J.Rayman, LS: #45 A.Livingston). Richmond 7, Virginia 7. 2 plays, 75 yards, 00:31 #40 B.Farrell kickoff 65 yards to the RICH00, Touchback. ve starts at 05:56 No Huddle-Shotgun #31 S.Smith rush middle for 17 yards gain to the RICH42 (#20 J.Sanker), 1ST DOWN. No Huddle-Shotgun #31 S.Smith rush middle for 4 yards gain to the RICH46 (#7 J.Jackson). No Huddle-Shotgun #31 S.Smith rush left for 0 yards to the RICH46 (#82 K.Butler; #6 N.Jackson). No Huddle-Shotgun #2 R.Udinski pass incomplete short left to #14 J.Herres. #35 A.Trusler punt 37 yards to the UVA17 fair catch by #4 B.Kemp at UVA17. 4 plays, 21 yards, 01:24 starts at 04:32 No Huddle-Shotgun #7 M.Hollins rush middle for 1 yard gain to the UVA18 (#16 A.Hall). No Huddle-Shotgun #5 B.Armstrong rush left for 9 yards gain to the UVA27 (#30 T.Wheeler), out of bounds, 1ST DOWN.	P3 R6 R4
1-15 1-10 Richi 1-10 1-10 2-6 3-6 4-6 Virgi i 1-10 2-9	UVA44 RICH03 mond dri RICH25 RICH42 RICH46 RICH46 RICH46 RICH46 nia drive UVA17	PENALTY RICH Face Mask (#13 G.Šeigler) 15 yards from UVA29 to UVA44, 1ST DOWN. No Huddle-Shotgun #5 B.Armstrong pass complete deep middle to #1 L.Davis Jr. for 56 yards to the RICH00 TOUCHDOWN, clock 05:56, 1ST DOWN. #40 B.Farrell kick attempt good (H: #13 J.Rayman, LS: #45 A.Livingston). Richmond 7, Virginia 7. 2 plays, 75 yards, 00:31 #40 B.Farrell kickoff 65 yards to the RICH00, Touchback. ve starts at 05:56 No Huddle-Shotgun #31 S.Smith rush middle for 17 yards gain to the RICH42 (#20 J.Sanker), 1ST DOWN. No Huddle-Shotgun #31 S.Smith rush middle for 4 yards gain to the RICH46 (#7 J.Jackson). No Huddle-Shotgun #31 S.Smith rush left for 0 yards to the RICH46 (#82 K.Butler; #6 N.Jackson). No Huddle-Shotgun #2 R.Udinski pass incomplete short left to #14 J.Herres. #35 A.Trusler punt 37 yards to the UVA17 fair catch by #4 B.Kemp at UVA17. 4 plays, 21 yards, 01:24 Starts at 04:32 No Huddle-Shotgun #7 M.Hollins rush middle for 1 yard gain to the UVA18 (#16 A.Hall). No Huddle-Shotgun #5 B.Armstrong rush left for 9 yards gain to the UVA27 (#30 T.Wheeler), out of bounds, 1ST DOWN. No Huddle-Shotgun #5 B.Armstrong pass complete deep right to #1 L.Davis Jr. for 12 yards to the UVA39 (#2	P3
1-15 1-10 Richu 1-10 2-6 3-6 4-6 Virgiu 1-10 2-9 1-10	UVA44 RICH03 mond dri RICH25 RICH42 RICH46 RICH46 RICH46 RICH46 UVA17 UVA17 UVA18 UVA27	PENALTY RICH Face Mask (#13 G.Seigler) 15 yards from UVA29 to UVA44, 1ST DOWN. No Huddle-Shotgun #5 B.Armstrong pass complete deep middle to #1 L.Davis Jr. for 56 yards to the RICH00 TOUCHDOWN, clock 05:56, 1ST DOWN. #40 B.Farrell kick attempt good (H: #13 J.Rayman, LS: #45 A.Livingston). Richmond 7, Virginia 7. 2 plays, 75 yards, 00:31 #40 B.Farrell kickoff 65 yards to the RICH00, Touchback. ve starts at 05:56 No Huddle-Shotgun #31 S.Smith rush middle for 17 yards gain to the RICH42 (#20 J.Sanker), 1ST DOWN. No Huddle-Shotgun #31 S.Smith rush middle for 4 yards gain to the RICH46 (#7 J.Jackson). No Huddle-Shotgun #31 S.Smith rush middle for 0 yards to the RICH46 (#7 J.Jackson). No Huddle-Shotgun #2 R.Udinski pass incomplete short left to #14 J.Herres. #35 A.Trusler punt 37 yards to the UVA17 fair catch by #4 B.Kemp at UVA17. 4 plays, 21 yards, 01:24 starts at 04:32 No Huddle-Shotgun #7 M.Hollins rush middle for 1 yard gain to the UVA27 (#30 T.Wheeler), out of bounds, 1ST DOWN. No Huddle-Shotgun #5 B.Armstrong pass complete deep right to #1 L.Davis Jr. for 12 yards to the UVA39 (#2 T.Funderburk), 1ST DOWN.	P3 R6 R4
1-15 1-10 Richu 1-10 2-6 3-6 4-6 Virgiu 1-10 2-9 1-10 1-10	UVA44 <u>RICH03</u> mond dri RICH25 RICH42 RICH46 RICH46 RICH46 RICH46 UVA17 UVA18 UVA27 UVA39	PENALTY RICH Face Mask (#13 G.Śeigler) 15 yards from UVA29 to UVA44, 1ST DOWN. No Huddle-Shotgun #5 B.Armstrong pass complete deep middle to #1 L.Davis Jr. for 56 yards to the RICH00 TOUCHDOWN, clock 05:56, 1ST DOWN. #40 B.Farrell kick attempt good (H: #13 J.Rayman, LS: #45 A.Livingston). Richmond 7, Virginia 7. 2 plays, 75 yards, 00:31 #40 B.Farrell kickoff 65 yards to the RICH00, Touchback. ve starts at 05:56 No Huddle-Shotgun #31 S.Smith rush middle for 17 yards gain to the RICH42 (#20 J.Sanker), 1ST DOWN. No Huddle-Shotgun #31 S.Smith rush middle for 4 yards gain to the RICH46 (#7 J.Jackson). No Huddle-Shotgun #31 S.Smith rush middle for 4 yards gain to the RICH46 (#7 J.Jackson). No Huddle-Shotgun #31 S.Smith rush left for 0 yards to the RICH46 (#82 K.Butler; #6 N.Jackson). No Huddle-Shotgun #2 R.Udinski pass incomplete short left to #14 J.Herres. #35 A.Trusler punt 37 yards to the UVA17 fair catch by #4 B.Kemp at UVA17. 4 plays, 21 yards, 01:24 starts at 04:32 No Huddle-Shotgun #7 M.Hollins rush middle for 1 yard gain to the UVA27 (#30 T.Wheeler), out of bounds, 1ST DOWN. No Huddle-Shotgun #5 B.Armstrong pass complete deep right to #1 L.Davis Jr. for 12 yards to the UVA39 (#2 T.Funderburk), 1ST DOWN. No Huddle-Shotgun #7 M.Hollins rush middle for 1 yard gain to the UVA27 (#30 T.Wheeler), out of bounds, 1ST DOWN. No Huddle-Shotgun #5 B.Armstrong pass complete deep right to #1 L.Davis Jr. for 12 yards to the UVA39 (#2 T.Funderburk), 1ST DOWN. No Huddle-Shotgun #7 M.Hollins rush middle for 1 yard gain to the UVA40 (#90 Z.Barnett).	P3 R6 R4
1-15 1-10 Richu 1-10 1-10 2-6 3-6 4-6 Virgiu 1-10 2-9 1-10 1-10 2-9	UVA44 <u>RICH03</u> mond dri RICH25 RICH42 RICH46 RICH46 RICH46 RICH46 RICH46 UVA17 UVA18 UVA27 UVA39 UVA39 UVA40	PENALTY RICH Face Mask (#13 G.Šeigler) 15 yards from UVA29 to UVA44, 1ST DOWN. No Huddle-Shotgun #5 B.Armstrong pass complete deep middle to #1 L.Davis Jr. for 56 yards to the RICH00 TOUCHDOWN, clock 05:56, 1ST DOWN. #40 B.Farrell kick attempt good (H: #13 J.Rayman, LS: #45 A.Livingston). Richmond 7, Virginia 7. 2 plays, 75 yards, 00:31 #40 B.Farrell kickoff 65 yards to the RICH00, Touchback. ve starts at 05:56 No Huddle-Shotgun #31 S.Smith rush middle for 17 yards gain to the RICH42 (#20 J.Sanker), 1ST DOWN. No Huddle-Shotgun #31 S.Smith rush middle for 4 yards gain to the RICH46 (#7 J.Jackson). No Huddle-Shotgun #31 S.Smith rush left for 0 yards to the RICH46 (#82 K.Butler; #6 N.Jackson). No Huddle-Shotgun #2 R.Udinski pass incomplete short left to #14 J.Herres. #35 A.Trusler punt 37 yards to the UVA17 fair catch by #4 B.Kemp at UVA17. 4 plays, 21 yards, 01:24 starts at 04:32 No Huddle-Shotgun #5 B.Armstrong rush left for 9 yards gain to the UVA18 (#16 A.Hall). No Huddle-Shotgun #5 B.Armstrong pass complete deep right to #1 L.Davis Jr. for 12 yards to the UVA39 (#2 T.Funderburk), 1ST DOWN. No Huddle-Shotgun #7 M.Hollins rush middle for 1 yard gain to the UVA40 (#90 Z.Barnett). No Huddle-Shotgun #7 M.Hollins rush middle for 1 yard gain to the UVA40 (#90 Z.Barnett).	P3 R6 R4 P5
1-15 1-10 Richu 1-10 1-10 2-6 3-6 4-6 Virgiu 1-10 2-9 1-10 1-10 1-10	UVA44 <u>RICH03</u> mond dri RICH25 RICH42 RICH46 RICH46 RICH46 RICH46 UVA17 UVA18 UVA27 UVA39	PENALTY RICH Face Mask (#13 G.Śeigler) 15 yards from UVA29 to UVA44, 1ST DOWN. No Huddle-Shotgun #5 B.Armstrong pass complete deep middle to #1 L.Davis Jr. for 56 yards to the RICH00 TOUCHDOWN, clock 05:56, 1ST DOWN. #40 B.Farrell kick attempt good (H: #13 J.Rayman, LS: #45 A.Livingston). Richmond 7, Virginia 7. 2 plays, 75 yards, 00:31 #40 B.Farrell kickoff 65 yards to the RICH00, Touchback. ve starts at 05:56 No Huddle-Shotgun #31 S.Smith rush middle for 17 yards gain to the RICH42 (#20 J.Sanker), 1ST DOWN. No Huddle-Shotgun #31 S.Smith rush middle for 4 yards gain to the RICH46 (#7 J.Jackson). No Huddle-Shotgun #31 S.Smith rush middle for 4 yards gain to the RICH46 (#2 K.Butler; #6 N.Jackson). No Huddle-Shotgun #31 S.Smith rush left for 0 yards to the RICH46 (#28 K.Butler; #6 N.Jackson). No Huddle-Shotgun #31 S.Smith rush middle for 1 yards gain to the RICH46 (#28 K.Butler; #6 N.Jackson). No Huddle-Shotgun #31 S.Smith rush left for 0 yards to the RICH46 (#28 K.Butler; #6 N.Jackson). No Huddle-Shotgun #2 R.Udinski pass incomplete short left to #14 J.Herres. #35 A.Trusler punt 37 yards to the UVA17 fair catch by #4 B.Kemp at UVA17. 4 plays, 21 yards, 01:24 starts at 04:32 No Huddle-Shotgun #7 M.Hollins rush middle for 1 yard gain to the UVA27 (#30 T.Wheeler), out of bounds, 1ST DOWN. No Huddle-Shotgun #5 B.Armstrong pass complete deep right to #1 L.Davis Jr. for 12 yards to the UVA39 (#2 T.Funderburk), 1ST DOWN. No Huddle-Shotgun #7 M.Hollins rush middle for 1 yard gain to the UVA40 (#90 Z.Barnett). No Huddle-Shotgun #5 B.Armstrong rush middle for 0 yards to the UVA40 (#90 Z.Barnett). No Huddle-Shotgun #5 B.Armstrong pass complete deep middle to #99 K.Thompson for 14 yards to the RICH46 (#32	P3 R6 R4
1-15 1-10 Richu 1-10 1-10 2-6 3-6 4-6 Virgiu 1-10 2-9 1-10 2-9 3-9	UVA44 <u>RICH03</u> mond dri RICH25 RICH42 RICH46 RICH46 RICH46 RICH46 RICH46 NICH46 RICH46 UVA17 UVA18 UVA27 UVA39 UVA40 UVA40	PENALTY RICH Face Mask (#13 G.Śeigler) 15 yards from UVA29 to UVA44, 1ST DOWN. No Huddle-Shotgun #5 B.Armstrong pass complete deep middle to #1 L.Davis Jr. for 56 yards to the RICH00 TOUCHDOWN, clock 05:56, 1ST DOWN. #40 B.Farrell kick attempt good (H: #13 J.Rayman, LS: #45 A.Livingston). Richmond 7, Virginia 7. 2 plays, 75 yards, 00:31 #40 B.Farrell kickoff 65 yards to the RICH00, Touchback. ve starts at 05:56 No Huddle-Shotgun #31 S.Smith rush middle for 17 yards gain to the RICH42 (#20 J.Sanker), 1ST DOWN. No Huddle-Shotgun #31 S.Smith rush middle for 4 yards gain to the RICH46 (#7 J.Jackson). No Huddle-Shotgun #31 S.Smith rush left for 0 yards to the RICH46 (#82 K.Butler; #6 N.Jackson). No Huddle-Shotgun #2 R.Udinski pass incomplete short left to #14 J.Herres. #35 A.Trusler punt 37 yards to the UVA17 fair catch by #4 B.Kemp at UVA17. 4 plays, 21 yards, 01:24 starts at 04:32 No Huddle-Shotgun #7 M.Hollins rush middle for 1 yard gain to the UVA18 (#16 A.Hall). No Huddle-Shotgun #7 B.Armstrong pass complete deep right to #1 L.Davis Jr. for 12 yards to the UVA39 (#2 T.Funderburk), 1ST DOWN. No Huddle-Shotgun #7 M.Hollins rush middle for 1 yard gain to the UVA40 (#90 Z.Barnett). No Huddle-Shotgun #5 B.Armstrong rush middle for 0 yards to the UVA40 (#90 Z.Barnett). No Huddle-Shotgun #5 B.Armstrong pass complete deep middle to #99 K.Thompson for 14 yards to the RICH46 (#32 M.Louis), 1ST DOWN.	P3 R6 R4 P5
1-15 1-10 Richu 1-10 1-10 2-6 3-6 4-6 Virgiu 1-10 2-9 1-10 2-9 3-9	UVA44 <u>RICH03</u> mond dri RICH25 RICH42 RICH46 RICH46 RICH46 RICH46 RICH46 NICH46 RICH46 UVA17 UVA18 UVA27 UVA39 UVA40 UVA40	PENALTY RICH Face Mask (#13 G.Śeigler) 15 yards from UVA29 to UVA44, 1ST DOWN. No Huddle-Shotgun #5 B.Armstrong pass complete deep middle to #1 L.Davis Jr. for 56 yards to the RICH00 TOUCHDOWN, clock 05:56, 1ST DOWN. #40 B.Farrell kick attempt good (H: #13 J.Rayman, LS: #45 A.Livingston). Richmond 7, Virginia 7. 2 plays, 75 yards, 00:31 #40 B.Farrell kickoff 65 yards to the RICH00, Touchback. ve starts at 05:56 No Huddle-Shotgun #31 S.Smith rush middle for 17 yards gain to the RICH42 (#20 J.Sanker), 1ST DOWN. No Huddle-Shotgun #31 S.Smith rush middle for 4 yards gain to the RICH46 (#7 J.Jackson). No Huddle-Shotgun #31 S.Smith rush middle for 0 yards to the RICH46 (#7 J.Jackson). No Huddle-Shotgun #31 S.Smith rush left for 0 yards to the RICH46 (#82 K.Butler; #6 N.Jackson). No Huddle-Shotgun #2 R.Udinski pass incomplete short left to #14 J.Herres. #35 A.Trusler punt 37 yards to the UVA17 fair catch by #4 B.Kemp at UVA17. 4 plays, 21 yards, 01:24 starts at 04:32 No Huddle-Shotgun #7 M.Hollins rush middle for 1 yard gain to the UVA18 (#16 A.Hall). No Huddle-Shotgun #5 B.Armstrong rush left for 9 yards gain to the UVA17 (#30 T.Wheeler), out of bounds, 1ST DOWN. No Huddle-Shotgun #7 M.Hollins rush middle for 1 yard gain to the UVA18 (#16 A.Hall). No Huddle-Shotgun #7 M.Hollins rush middle for 1 yard gain to the UVA18 (#16 A.Hall). No Huddle-Shotgun #5 B.Armstrong pass complete deep right to #1 L.Davis Jr. for 12 yards to the UVA39 (#2 T.Funderburk), 1ST DOWN. No Huddle-Shotgun #7 M.Hollins rush middle for 1 yard gain to the UVA40 (#90 Z.Barnett). No Huddle-Shotgun #5 B.Armstrong rush middle for 0 yards to the UVA40 (#90 Z.Barnett). No Huddle-Shotgun #5 B.Armstrong pass complete deep middle to #99 K.Thompson for 14 yards to the RICH46 (#32 M.Louis), 1ST DOWN. No Huddle-Shotgun #5 B.Armstrong pass incomplete short left to #1 L.Davis Jr. PENALTY UVA Personal Foul (#68	P3 R6 R4 P5
1-15 1-10 Richi 1-10 1-10 2-6 3-6 4-6 Virgii 1-10 2-9 1-10 2-9 3-9 1-10	UVA44 RICH03 mond dri RICH25 RICH42 RICH46 RICH46 RICH46 RICH46 DVA17 UVA17 UVA18 UVA27 UVA39 UVA39 UVA40 UVA40 RICH46	PENALTY RICH Face Mask (#13 G.Seigler) 15 yards from UVA29 to UVA44, 1ST DOWN. No Huddle-Shotgun #5 B.Armstrong pass complete deep middle to #1 L.Davis Jr. for 56 yards to the RICH00 TOUCHDOWN, clock 05:56, 1ST DOWN. #40 B.Farrell kick attempt good (H: #13 J.Rayman, LS: #45 A.Livingston). Richmond 7, Virginia 7. 2 plays, 75 yards, 00:31 #40 B.Farrell kickoff 65 yards to the RICH00, Touchback. ve starts at 05:56 No Huddle-Shotgun #31 S.Smith rush middle for 17 yards gain to the RICH42 (#20 J.Sanker), 1ST DOWN. No Huddle-Shotgun #31 S.Smith rush middle for 4 yards gain to the RICH46 (#7 J.Jackson). No Huddle-Shotgun #31 S.Smith rush neidle for 4 yards gain to the RICH46 (#7 J.Jackson). No Huddle-Shotgun #31 S.Smith rush left for 0 yards to the RICH46 (#82 K.Butler; #6 N.Jackson). No Huddle-Shotgun #2 R.Udinski pass incomplete short left to #14 J.Herres. #35 A.Trusler punt 37 yards to the UVA17 fair catch by #4 B.Kemp at UVA17. 4 plays, 21 yards, 01:24 starts at 04:32 No Huddle-Shotgun #5 B.Armstrong rush left for 9 yards gain to the UVA27 (#30 T.Wheeler), out of bounds, 1ST DOWN. No Huddle-Shotgun #5 B.Armstrong pass complete deep right to #1 L.Davis Jr. for 12 yards to the UVA39 (#2 T.Funderburk), 1ST DOWN. No Huddle-Shotgun #7 M.Hollins rush middle for 1 yard gain to the UVA40 (#90 Z.Barnett). No Huddle-Shotgun #5 B.Armstrong pass complete deep middle to #99 K.Thompson for 14 yards to the RICH46 (#32 M.Louis), 1ST DOWN. No Huddle-Shotgun #5 B.Armstrong pass complete deep middle to #99 K.Thompson for 14 yards to the RICH46 (#32 M.Louis), 1ST DOWN. No Huddle-Shotgun #5 B.Armstrong pass incomplete short left to #1 L.Davis Jr. PENALTY UVA Personal Foul (#68 L.Taylor) 15 yards from RICH46 to UVA39. NO PLAY.	P3 R6 R4 P5
1-15 1-10 Richi 1-10 2-6 3-6 4-6 Virgin 1-10 2-9 1-10 2-9 1-10 2-9 1-10 2-9 1-10 2-9 1-10 1-20 2-9 1-10 1-10 1-10 2-9 1-10 1-10 2-9 1-10 1-10 2-9 1-10 1-10 2-9 1-10 1-10 2-9 1-10 1-10 2-9 1-10 1-10 2-9 1-10 1-10 2-9 1-10 1-10 2-9 1-10 1-10 2-9 1-10 1-10 2-9 1-10 1-10 2-9 1-10 1-10 2-9 1-10 1-25 1-10 1-10 1-25 1-10 1-10 1-25 1-10 1-10 1-25 1-10 1-25 1-10 1-25 1-10 1-25 1-10 1-25 1-10 1-25 1-10 1-25	UVA44 RICH03 mond dri RICH25 RICH42 RICH46 RICH46 RICH46 RICH46 UVA17 UVA18 UVA27 UVA39 UVA39 UVA40 RICH46 UVA39	PENALTY RICH Face Mask (#13 G.Šeigler) 15 yards from UVA29 to UVA44, 1ST DOWN. No Huddle-Shotgun #5 B.Armstrong pass complete deep middle to #1 L.Davis Jr. for 56 yards to the RICH00 TOUCHDOWN, (dock 05:56, 1ST DOWN. #40 B.Farrell kick attempt good (H: #13 J.Rayman, LS: #45 A.Livingston). Richmond 7, Virginia 7. 2 plays, 75 yards, 00:31 #40 B.Farrell kickoff 65 yards to the RICH00, Touchback. ve starts at 05:56 No Huddle-Shotgun #31 S.Smith rush middle for 17 yards gain to the RICH42 (#20 J.Sanker), 1ST DOWN. No Huddle-Shotgun #31 S.Smith rush middle for 4 yards gain to the RICH42 (#20 J.Sanker), 1ST DOWN. No Huddle-Shotgun #31 S.Smith rush middle for 4 yards gain to the RICH46 (#7 J.Jackson). No Huddle-Shotgun #31 S.Smith rush left for 0 yards to the RICH46 (#7 J.Jackson). No Huddle-Shotgun #2 R.Udinski pass incomplete short left to #14 J.Herres. #35 A.Trusler punt 37 yards to the UVA17 fair catch by #4 B.Kemp at UVA17. 4 plays, 21 yards, 01:24 starts at 04:32 No Huddle-Shotgun #7 M.Hollins rush middle for 1 yard gain to the UVA18 (#16 A.Hall). No Huddle-Shotgun #5 B.Armstrong rush left for 9 yards gain to the UVA27 (#30 T.Wheeler), out of bounds, 1ST DOWN. No Huddle-Shotgun #7 M.Hollins rush middle for 1 yard gain to the UVA27 (#30 T.Wheeler), out of bounds, 1ST DOWN. No Huddle-Shotgun #7 B.Armstrong rush left for 9 yards gain to the UVA20 (#90 Z.Barnett). No Huddle-Shotgun #7 B.Armstrong rush middle for 0 yards to the UVA40 (#90 Z.Barnett). No Huddle-Shotgun #7 B.Armstrong pass complete deep right to #1 L.Davis Jr. for 14 yards to the RICH46 (#32 M.Louis), 1ST DOWN. No Huddle-Shotgun #5 B.Armstrong pass complete short left to #99 K.Thompson for 14 yards to the RICH46 (#32 M.Louis), 1ST DOWN. No Huddle-Shotgun #5 B.Armstrong pass incomplete short left to #1 L.Davis Jr. PENALTY UVA Personal Foul (#68 L.Taylor) 15 yards from RICH46 to UVA39. NO PLAY. No Huddle-Shotgun #5 B.Armstrong pass incomplete short left to #3 D.Wicks.	P3 R6 R4 P5 P6
1-15 1-10 Richi 1-10 1-10 2-6 3-6 4-6 Virgin 1-10 2-9 1-10 2-9 3-9 1-10 1-10 2-9 3-9 1-10 1-25	UVA44 RICH03 mond dri RICH25 RICH42 RICH46 RICH46 RICH46 RICH46 DVA17 UVA17 UVA18 UVA27 UVA39 UVA39 UVA40 UVA40 RICH46	PENALTY RICH Face Mask (#13 G.Seigler) 15 yards from UVA29 to UVA44, 1ST DOWN. No Huddle-Shotgun #5 B.Armstrong pass complete deep middle to #1 L.Davis Jr. for 56 yards to the RICH00 TOUCHDOWN, clock 05:56, 1ST DOWN. #40 B.Farrell kick attempt good (H: #13 J.Rayman, LS: #45 A.Livingston). Richmond 7, Virginia 7. 2 plays, 75 yards, 00:31 #40 B.Farrell kickoff 65 yards to the RICH00, Touchback. ve starts at 05:56 No Huddle-Shotgun #31 S.Smith rush middle for 17 yards gain to the RICH42 (#20 J.Sanker), 1ST DOWN. No Huddle-Shotgun #31 S.Smith rush middle for 1 yards gain to the RICH46 (#7 J.Jackson). No Huddle-Shotgun #31 S.Smith rush left for 0 yards to the RICH46 (#82 K.Butler; #6 N.Jackson). No Huddle-Shotgun #2 R.Udinski pass incomplete short left to #14 J.Herres. #35 A.Trusler punt 37 yards to the UVA17 fair catch by #4 B.Kemp at UVA17. 4 plays, 21 yards, 01:24 starts at 04:32 No Huddle-Shotgun #5 B.Armstrong pass complete deep right to #1 L.Davis Jr. for 12 yards to the UVA39 (#2 T.Funderburk), 1ST DOWN. No Huddle-Shotgun #7 M.Hollins rush middle for 1 yard gain to the UVA40 (#90 Z.Barnett). No Huddle-Shotgun #5 B.Armstrong pass complete deep middle to #99 K.Thompson for 14 yards to the RICH46 (#32 M.Louis), 1ST DOWN. No Huddle-Shotgun #5 B.Armstrong pass complete deep middle to #99 K.Thompson for 14 yards to the RICH46 (#32 M.Louis), 1ST DOWN. No Huddle-Shotgun #5 B.Armstrong pass incomplete short left to #11 L.Davis Jr. PENALTY UVA Personal Foul (#68 L.Taylor) 15 yards form RICH46 to UVA39. NO PLAY. No Huddle-Shotgun #5 B.Armstrong pass incomplete short left to #30 D.Wicks. No Huddle-Shotgun #5 B.Armstrong pass incomplete short left to #30 D.Wicks. No Huddle-Shotgun #5 B.Armstrong pass incomplete short left to #30 D.Wicks. No Huddle-Shotgun #5 B.Armstrong pass complete short left to #30 D.Wicks. No Huddle-Shotgun #5 B.Armstrong pass complete short left to #30 D.Wicks. No Huddle-Shotgun #5 B.Armstrong pass incomplete short left to #30 D.Wicks. No Huddle-Shotgun #5 B.Armstrong pa	P3 R6 R4 P5
1-15 1-10 Richu 1-10 2-6 3-6 4-6 Virgiu 1-10 2-9 1-10 2-9 3-9 1-10 2-9 3-9 1-10 2-25	UVA44 <u>RICH03</u> mond dri RICH25 RICH42 RICH46 RICH46 RICH46 UVA17 UVA18 UVA27 UVA39 UVA39 UVA40 RICH46 UVA39 UVA39 UVA39 UVA39	PENALTY RICH Face Mask (#13 G.Seigler) 15 yards from UVA29 to UVA44, 1ST DOWN. No Huddle-Shotgun #5 B.Armstrong pass complete deep middle to #1 L.Davis Jr. for 56 yards to the RICH00 TOUCHDOWN, clock 05:56, 1ST DOWN. #40 B.Farrell kick attempt good (H: #13 J.Rayman, LS: #45 A.Livingston). Richmond 7, Virginia 7. 2 plays, 75 yards, 00:31 #40 B.Farrell kickoff 65 yards to the RICH00, Touchback. ve starts at 05:56 No Huddle-Shotgun #31 S.Smith rush middle for 17 yards gain to the RICH42 (#20 J.Sanker), 1ST DOWN. No Huddle-Shotgun #31 S.Smith rush left for 0 yards to the RICH46 (#7 J.Jackson). No Huddle-Shotgun #31 S.Smith rush left for 0 yards to the RICH46 (#82 K.Butler; #6 N.Jackson). No Huddle-Shotgun #31 S.Smith rush left for 0 yards to the RICH46 (#82 K.Butler; #6 N.Jackson). No Huddle-Shotgun #37 yards to the UVA17 fair catch by #4 B.Kemp at UVA17. 4 plays, 21 yards, 01:24 starts at 04:32 No Huddle-Shotgun #5 B.Armstrong rush left for 9 yards gain to the UVA18 (#16 A.Hall). No Huddle-Shotgun #5 B.Armstrong rush left for 9 yards gain to the UVA27 (#30 T.Wheeler), out of bounds, 1ST DOWN. No Huddle-Shotgun #5 B.Armstrong pass complete deep right to #1 L.Davis Jr. for 12 yards to the UVA39 (#2 T.Funderburk), 1ST DOWN. No Huddle-Shotgun #7 M.Hollins rush middle for 1 yard gain to the UVA40 (#90 Z.Barnett). No Huddle-Shotgun #5 B.Armstrong pass complete deep middle to #99 K.Thompson for 14 yards to the RICH46 (#32 M.Louis), 1ST DOWN. No Huddle-Shotgun #5 B.Armstrong pass incomplete short left to #10 L.Davis Jr. PENALTY UVA Personal Foul (#68 L.Taylor) 15 yards from RICH46 to UVA39. NO PLAY. No Huddle-Shotgun #5 B.Armstrong pass incomplete short left to #3 D.Wicks. No Huddle-Shotgun #5 B.Armstrong pass incomplete short left to #3 D.Wicks. No Huddle-Shotgun #5 B.Armstrong pass incomplete short left to #3 D.Wicks. No Huddle-Shotgun #5 B.Armstrong pass incomplete short left to #3 D.Wicks. No Huddle-Shotgun #5 B.Armstrong pass incomplete short left to #3 D.Wicks. No Huddle-Shotgun #5 B.Arm	P3 R6 R4 P5 P6
1-15 1-10 Richi 1-10 2-6 3-6 4-6 Virgii 1-10 2-9 1-10 2-9 3-9 1-10 1-25 2-25 1-10	UVA44 <u>RICH03</u> mond dri RICH25 RICH42 RICH46 RICH46 RICH46 UVA17 UVA18 UVA27 UVA39 UVA39 UVA40 UVA39 UVA40 RICH46 UVA39 UVA39 UVA39 RICH41	PENALTY RICH Face Mask (#13 G.Seigler) 15 yards from UVA29 to UVA44, 1ST DOWN. No Huddle-Shotgun #5 B.Armstrong pass complete deep middle to #1 L.Davis Jr. for 56 yards to the RICH00 TOUCHDOWN, clock 05:56, 1ST DOWN. #40 B.Farrell kick attempt good (H: #13 J.Rayman, LS: #45 A.Livingston). Richmond 7, Virginia 7. 2 plays, 75 yards, 00:31 #40 B.Farrell kickoff 65 yards to the RICH00, Touchback. ve starts at 05:56 No Huddle-Shotgun #31 S.Smith rush middle for 17 yards gain to the RICH42 (#20 J.Sanker), 1ST DOWN. No Huddle-Shotgun #31 S.Smith rush middle for 4 yards gain to the RICH46 (#7 J.Jackson). No Huddle-Shotgun #31 S.Smith rush left for 0 yards to the RICH46 (#7 J.Jackson). No Huddle-Shotgun #31 S.Smith rush left for 0 yards to the RICH46 (#82 K.Butler; #6 N.Jackson). No Huddle-Shotgun #31 s.Smith rush left for 0 yards to the RICH46 (#7 J.Jackson). No Huddle-Shotgun #2 R.Udinski pass incomplete short left to #14 J.Herres. #35 A.Trusler punt 37 yards to the UVA17 fair catch by #4 B.Kemp at UVA17. 4 plays, 21 yards, 01:24 starts at 04:32 No Huddle-Shotgun #7 M.Hollins rush middle for 1 yard gain to the UVA18 (#16 A.Hall). No Huddle-Shotgun #5 B.Armstrong rush left for 9 yards gain to the UVA27 (#30 T.Wheeler), out of bounds, 1ST DOWN. No Huddle-Shotgun #7 M.Hollins rush middle for 1 yard gain to the UVA40 (#90 Z.Barnett). No Huddle-Shotgun #7 M.Hollins rush middle for 1 yard gain to the UVA40 (#90 Z.Barnett). No Huddle-Shotgun #5 B.Armstrong pass complete deep right to #1 L.Davis Jr. PENALTY UVA Personal Foul (#68 L.Taylor) 15 yards from RICH46 to UVA39. NO PLAY. No Huddle-Shotgun #5 B.Armstrong pass incomplete short left to #3 D.Wicks. No Huddle-Shotgun #5 B.Armstrong pass incomplete short left to #3 D.Wicks. No Huddle-Shotgun #5 B.Armstrong pass incomplete short left to #3 D.Wicks. No Huddle-Shotgun #5 B.Armstrong pass incomplete short left to #3 D.Wicks. No Huddle-Shotgun #5 B.Armstrong pass incomplete short left to #3 D.Wicks. No Huddle-Shotgun #5 B.Armstrong pass incomplete short left to #3 D.Wicks. No Hu	P3 R6 R4 P5 P6 X7
1-15 1-10 Richu 1-10 1-10 2-6 3-6 4-6 Virgiu 1-10 2-9 1-10 1-29 3-9 1-10 1-25 2-25 1-10 2-10	UVA44 RICH03 mond dri RICH25 RICH42 RICH46 RICH46 RICH46 RICH46 NIA drive UVA17 UVA18 UVA27 UVA39 UVA39 UVA40 UVA39 UVA39 UVA39 RICH46 RICH46 RICH46 RICH46 RICH46 RICH46 RICH46 RICH41 RICH41	PENALTY RICH Face Mask (#13 G.Seigler) 15 yards from UVA29 to UVA44, 1ST DOWN. No Huddle-Shotgun #5 B.Armstrong pass complete deep middle to #1 L.Davis Jr. for 56 yards to the RICH00 TOUCHDOWN, clock 05:56, 1ST DOWN. #40 B.Farrell kick attempt good (H: #13 J.Rayman, LS: #45 A.Livingston). #40 B.Farrell kick attempt good (H: #13 J.Rayman, LS: #45 A.Livingston). #2 plays, 75 yards, 00:31 #40 B.Farrell kickoff 65 yards to the RICH00, Touchback. ve starts at 05:56 No Huddle-Shotgun #31 S.Smith rush middle for 17 yards gain to the RICH42 (#20 J.Sanker), 1ST DOWN. No Huddle-Shotgun #31 S.Smith rush middle for 4 yards gain to the RICH46 (#7 J.Jackson). No Huddle-Shotgun #31 S.Smith rush middle for 0 yards to the RICH46 (#82 K.Butler; #6 N.Jackson). No Huddle-Shotgun #2 R.Udinski pass incomplete short left to #14 J.Herres. #35 A.Trusler punt 37 yards to the UVA17 fair catch by #4 B.Kemp at UVA17. <i>4 plays, 21 yards, 01:24</i> starts at 04:32 No Huddle-Shotgun #5 B.Armstrong rush left for 9 yards gain to the UVA27 (#30 T.Wheeler), out of bounds, 1ST DOWN. No Huddle-Shotgun #5 B.Armstrong rush left for 9 yards gain to the UVA40 (#90 Z.Barnett). No Huddle-Shotgun #5 B.Armstrong pass complete deep right to #1 L.Davis Jr. for 12 yards to the RICH46 (#32 T.Funderburk), 1ST DOWN. No Huddle-Shotgun #5 B.Armstrong pass complete deep middle to #99 K.Thompson for 14 yards to the RICH46 (#32 M.Louis), 1ST DOWN. No Huddle-Shotgun #5 B.Armstrong pass incomplete short left to #3 D.Wicks. No Huddle-Shotgun #5 B.Armstrong pass incomplete short left to #3 D.Wicks. No Huddle-Shotgun #5 B.Armstrong pass incomplete short left to #3 D.Wicks. No Huddle-Shotgun #5 B.Armstrong pass incomplete short left to #3 D.Wicks. No Huddle-Shotgun #5 B.Armstrong pass incomplete short left to #30 L.Wentz for 5 yards to the UVA44 (#2 T.Funderburk; #10 P.O'Connon' PENALTY RICH Personal Foul (#16 A.Hall) 15 yards from UVA44 to RICH41, 1ST DOWN. No Huddle-Shotgun #5 B.Armstrong pass incomplete short left to #30 L.Wentz for 5 yards to the UVA44 (#2 T.Funderburk; #	P3 R6 R4 P5 P6
1-15 1-10 Richi 1-10 1-10 2-6 3-6 4-6 Virgii 1-10 2-9 1-10 1-25 2-25 1-10 2-10 1-10 2-10 1-10	UVA44 RICH03 mond dri RICH25 RICH42 RICH46 RICH46 RICH46 RICH46 NIA drive UVA17 UVA18 UVA27 UVA39 UVA39 UVA40 UVA39 UVA39 UVA39 UVA39 RICH46 RICH46 RICH46 RICH46 RICH46 RICH47 RICH41 RICH41 RICH47	PENALTY RICH Face Mask (#13 G.Seigler) 15 yards from UVA29 to UVA44, 1ST DOWN. No Huddle-Shotgun #5 B.Armstrong pass complete deep middle to #1 L.Davis Jr. for 56 yards to the RICH00 TOUCHDOWN, clock 05:56, 1ST DOWN. #40 B.Farrell kick attempt good (H: #13 J.Rayman, LS: #45 A.Livingston). <i>2 plays, 75 yards, 00:31</i> #40 B.Farrell kickoff 65 yards to the RICH00, Touchback. <i>ve</i> starts at 05:56 No Huddle-Shotgun #31 S.Smith rush middle for 17 yards gain to the RICH42 (#20 J.Sanker), 1ST DOWN. No Huddle-Shotgun #31 S.Smith rush middle for 4 yards gain to the RICH46 (#7 J.Jackson). No Huddle-Shotgun #31 S.Smith rush left for 0 yards to the RICH46 (#7 J.Jackson). No Huddle-Shotgun #2 R.Udinski pass incomplete short left to #14 J.Herres. #35 A.Trusler punt 37 yards to the UVA17 fair catch by #4 B.Kemp at UVA17. <i>4 plays, 21 yards, 01:24</i> starts at 04:32 No Huddle-Shotgun #5 B.Armstrong puss complete deep right to #1 L.Davis Jr. for 12 yards to the UVA39 (#2 T.Funderburk), 1ST DOWN. No Huddle-Shotgun #7 M.Hollins rush middle for 1 yard gain to the UVA40 (#90 Z.Barnett). No Huddle-Shotgun #7 M.Hollins rush middle for 1 yard gain to the UVA40 (#90 Z.Barnett). No Huddle-Shotgun #7 B.Armstrong pass complete deep middle to #99 K.Thompson for 14 yards to the RICH46 (#32 M.Louis), 1ST DOWN. No Huddle-Shotgun #7 B.Armstrong pass incomplete short left to #1 L.Davis Jr. for 12 yards to the RICH46 (#32 M.Louis), 1ST DOWN. No Huddle-Shotgun #5 B.Armstrong pass incomplete short left to #1 L.Davis Jr. PENALTY UVA Personal Foul (#68 L.Taylor) 15 yards from RICH46 to UVA39. NO PLAY. No Huddle-Shotgun #5 B.Armstrong pass incomplete short left to #3 D.Wicks. No Huddle-Shotgun #5 B.Armstrong pass incomplete short left to #3 D.Wicks. No Huddle-Shotgun #5 B.Armstrong pass incomplete short left to #3 D.Wicks. No Huddle-Shotgun #5 B.Armstrong pass incomplete short left to #3 D.Wicks. No Huddle-Shotgun #5 B.Armstrong pass incomplete short left to #3 D.Wicks. No Huddle-Shotgun #5 B.Armstrong pass incomplete short left to #3 D.Wicks. No Huddle-	P3 R6 R4 P5 P6 X7
1-15 1-10 Fichi 1-10 1-10 2-6 3-6 4-6 Virgii 1-10 2-9 1-10 2-9 3-9 1-10 1-25 2-25 1-10 2-10 1-10 2-25	UVA44 RICH03 mond dri RICH25 RICH42 RICH46 RICH46 RICH46 RICH46 UVA17 UVA19 UVA39 UVA39 UVA39 UVA39 UVA39 UVA39 RICH46 UVA39 UVA39 UVA39 RICH46 RICH47 RICH41 RICH41 RICH41 RICH41	PENALTY RICH Face Mask (#13 G.Seigler) 15 yards from UVA29 to UVA44, 1ST DOWN. No Huddle-Shotgun #5 B.Armstrong pass complete deep middle to #1 L.Davis Jr. for 56 yards to the RICH00 TOUCHDOWN, clock 05:56, 1ST DOWN. #40 B.Farrell kick attempt good (H: #13 J.Rayman, LS: #45 A.Livingston). <i>Richmond 7, Virginia 7.</i> <i>2 plays, 75 yards, 00:31</i> #40 B.Farrell kickoff 65 yards to the RICH00, Touchback. ve starts at 05:56 No Huddle-Shotgun #31 S.Smith rush middle for 17 yards gain to the RICH42 (#20 J.Sanker), 1ST DOWN. No Huddle-Shotgun #31 S.Smith rush middle for 4 yards gain to the RICH46 (#7 J.Jackson). No Huddle-Shotgun #31 S.Smith rush middle for 4 yards gain to the RICH46 (#7 J.Jackson). No Huddle-Shotgun #31 S.Smith rush left for 0 yards to the RICH46 (#82 K.Butler; #6 N.Jackson). No Huddle-Shotgun #2 R.Udinski pass incomplete short left to #14 J.Herres. #35 A.Trusler punt 37 yards to the UVA17 fair catch by #4 B.Kemp at UVA17. <i>4 plays, 21 yards, 01:24</i> starts at 04:32 No Huddle-Shotgun #5 B.Armstrong rush left for 9 yards gain to the UVA27 (#30 T.Wheeler), out of bounds, 1ST DOWN. No Huddle-Shotgun #5 B.Armstrong pass complete deep right to #1 L.Davis Jr. for 12 yards to the UVA39 (#2 T.Funderburk), 1ST DOWN. No Huddle-Shotgun #7 M.Hollins rush middle for 1 yard gain to the UVA40 (#90 Z.Barnett). No Huddle-Shotgun #5 B.Armstrong pass complete deep middle to #99 K.Thompson for 14 yards to the RICH46 (#32 M.Louis), 1ST DOWN. No Huddle-Shotgun #5 B.Armstrong pass incomplete short left to #1 L.Davis Jr. PENALTY UVA Personal Foul (#68 L.Taylor) 15 yards from RICH46 to UVA39. NO PLAY. No Huddle-Shotgun #5 B.Armstrong pass incomplete short left to #30 L.Wentz for 5 yards to the UVA44 (#2 T.Funderburk; #10 P.O'Connor) PENALTY RICH Personal Foul (#16 A.Hall) 15 yards from NICH44 (#2 T.Funderburk; #10 P.O'Connor) PENALTY RICH Personal Foul (#16 A.Hall) 15 yards from IUVA44 (#2 T.Funderburk; #10 P.O'Connor) PENALTY RICH Personal Foul (#16 A.Hall) 15 yards from LVA44 (#2 T.Funderburk; #10 P.O'Connor) PENALTY RICH Person	P3 R6 R4 P5 P6 X7 R8
1-15 1-10 Richi 1-10 1-10 2-6 3-6 4-6 Virgii 1-10 2-9 1-10 1-25 2-25 1-10 2-10 1-10 2-10 1-10	UVA44 RICH03 mond dri RICH25 RICH42 RICH46 RICH46 RICH46 RICH46 UVA17 UVA19 UVA39 UVA39 UVA39 UVA39 UVA39 UVA39 RICH46 UVA39 UVA39 UVA39 RICH46 RICH47 RICH41 RICH41 RICH41 RICH41	PENALTY RICH Face Mask (#13 G.Seigler) 15 yards from UVA29 to UVA41, IST DOWN. No Huddle-Shotgun #5 B.Armstrong pass complete deep middle to #1 L.Davis Jr. for 56 yards to the RICH00 TOUCHDOWN, clock 05:56, IST DOWN. #40 B.Farrell kick attempt good (H: #13 J.Rayman, LS: #45 A.Livingston). Richmond 7, Virginia 7. 2 plays, 75 yards, 00:31 #40 B.Farrell kickoff 65 yards to the RICH00, Touchback. ve starts at 05:56 No Huddle-Shotgun #31 S.Smith rush middle for 17 yards gain to the RICH42 (#20 J.Sanker), 1ST DOWN. No Huddle-Shotgun #31 S.Smith rush middle for 17 yards gain to the RICH42 (#20 J.Sanker), 1ST DOWN. No Huddle-Shotgun #31 S.Smith rush middle for 19 yards to the RICH46 (#7 J.Jackson). No Huddle-Shotgun #31 S.Smith rush left for 0 yards to the RICH46 (#7 J.Jackson). No Huddle-Shotgun #31 S.Smith rush left for 0 yards to the RICH46 (#7 J.Jackson). No Huddle-Shotgun #31 S.Smith rush left for 0 yards to the RICH46 (#7 J.Jackson). No Huddle-Shotgun #31 S.Smith rush left for 9 yards gain to the RICH40, (#2 K.Butler; #6 N.Jackson). No Huddle-Shotgun #7 M.Hollins rush middle for 1 yard gain to the UVA17. 4 plays, 21 yards, 01:24 starts at 04:32 No Huddle-Shotgun #5 B.Armstrong rush left for 9 yards gain to the UVA18 (#16 A.Hall). No Huddle-Shotgun #5 B.Armstrong rush left for 9 yards gain to the UVA27 (#30 T.Wheeler), out of bounds, 1ST DOWN. No Huddle-Shotgun #5 B.Armstrong pass complete deep right to #1 L.Davis Jr. for 12 yards to the UVA39 (#2 T.Funderburk), 1ST DOWN. No Huddle-Shotgun #5 B.Armstrong pass complete short left to #30 LWA40 (#90 Z.Barnett). No Huddle-Shotgun #5 B.Armstrong pass incomplete short left to #30 LWats for 5 yards to the RICH46 (#32 M.Louis), 1ST DOWN. No Huddle-Shotgun #5 B.Armstrong pass incomplete short left to #30 LWicks. No Huddle-Shotgun #5 B.Armstrong pass incomplete short left to #30 LWicks. No Huddle-Shotgun #5 B.Armstrong pass incomplete short left to #30 LWicks. No Huddle-Shotgun #2 P.Jones rush middle for 1 yards gain to the RICH27 (#8 A.Banks; #48 J.Joseph), 1ST DOWN. No Hu	P3 R6 R4 P5 P6 X7
1-15 1-10 Fichu 1-10 2-6 3-6 4-6 Virgiu 1-10 2-9 1-10 2-9 3-9 1-10 1-25 2-25 1-10 2-10 2-10 2-10 2-5 3-5	UVA44 RICH03 mond dri RICH25 RICH42 RICH46 RICH46 RICH46 RICH46 UVA17 UVA18 UVA27 UVA39 UVA39 UVA40 RICH46 UVA39 UVA39 UVA39 RICH41 RICH41 RICH27 RICH22 RICH22	PENALTY RICH Face Mask (#13 G.Seigler) 15 yards from UVA29 to UVA44, 1ST DOWN. No Huddle-Shotgun #5 B.Armstrong pass complete deep middle to #1 L.Davis Jr. for 56 yards to the RICH00 TOUCHDOWN, clock 05:56, 1ST DOWN. #40 B.Farrell kick attempt good (H: #13 J.Rayman, LS: #45 A.Livingston). <i>Eplays, 75 yards, 00:31</i> #40 B.Farrell kickoff 65 yards to the RICH00, Touchback. ve starts at 05:56 No Huddle-Shotgun #31 S.Smith rush middle for 17 yards gain to the RICH42 (#20 J.Sanker), 1ST DOWN. No Huddle-Shotgun #31 S.Smith rush middle for 4 yards gain to the RICH46 (#7 J.Jackson). No Huddle-Shotgun #31 S.Smith rush middle for 4 yards gain to the RICH46 (#7 J.Jackson). No Huddle-Shotgun #31 S.Smith rush left for 0 yards to the RICH46 (#7 J.Jackson). No Huddle-Shotgun #21 R.Udinski pass incomplete short left to #14 J.Herres. #35 A.Trusler punt 37 yards to the UVA17 fair catch by #4 B.Kemp at UVA17. <i>4 plays, 21 yards, 01:24</i> starts at 04:32 No Huddle-Shotgun #7 M.Hollins rush middle for 1 yard gain to the UVA27 (#30 T.Wheeler), out of bounds, 1ST DOWN. No Huddle-Shotgun #5 B.Armstrong rush left for 9 yards gain to the UVA20 (#90 Z.Barnett). No Huddle-Shotgun #5 B.Armstrong rush middle for 1 yard gain to the UVA40 (#90 Z.Barnett). No Huddle-Shotgun #5 B.Armstrong pass complete deep middle to #99 K.Thompson for 14 yards to the RICH46 (#32 M.Louis), 1ST DOWN. No Huddle-Shotgun #5 B.Armstrong pass incomplete short left to #1 L.Davis Jr. PENALTY UVA Personal Foul (#68 L.Taylor) 15 yards from RICH46 to UVA39. NO PLAY. No Huddle-Shotgun #5 B.Armstrong pass incomplete short left to #10 J.Davis Jr. PENALTY UVA Personal Foul (#68 L.Taylor) 15 yards from RICH46 to UVA39. NO PLAY. No Huddle-Shotgun #5 B.Armstrong pass incomplete short left to #30 L.Wicks. No Huddle-Shotgun #5 B.Armstrong pass incomplete short left to #10 L.Davis Jr. PENALTY UVA Personal Foul (#68 L.Taylor) 15 yards from RICH46 to UVA39. NO PLAY. No Huddle-Shotgun #5 B.Armstrong pass incomplete short left to #30 L.Wicks. No Huddle-Shotgun #5 B.Armstrong pass incompl	P3 R6 R4 P5 P6 X7 R8 P9
1-15 1-10 Fichu 1-10 2-6 3-6 4-6 Virgiu 1-10 2-9 1-10 2-9 3-9 1-10 1-25 2-25 1-10 2-10 2-10 2-10 2-5 3-5	UVA44 RICH03 mond dri RICH25 RICH42 RICH46 RICH46 RICH46 RICH46 UVA17 UVA18 UVA27 UVA39 UVA39 UVA40 UVA40 RICH46 UVA39 UVA39 UVA39 RICH41 RICH27 RICH22 RICH22 RICH22 RICH22 RICH15	PENALTY RICH Face Mask (#13 G.Seigler) 15 yards from UVA29 to UVA44, 1ST DOWN. No Huddle-Shotgun #5 B.Armstrong pass complete deep middle to #1 L.Davis Jr. for 56 yards to the RICH00 TOUCHDOWN, clock 05:56, 1ST DOWN. #40 B.Farrell kick attempt good (H: #13 J.Rayman, LS: #45 A.Livingston). <i>Bichmond 7, Virginia 7.</i> <i>2 plays, 75 yards, 00:31</i> #40 B.Farrell kickoff 65 yards to the RICH00, Touchback. <i>ve</i> starts at 05:56 No Huddle-Shotgun #31 S.Smith rush middle for 17 yards gain to the RICH42 (#20 J.Sanker), 1ST DOWN. No Huddle-Shotgun #31 S.Smith rush middle for 17 yards gain to the RICH42 (#20 J.Sanker), 1ST DOWN. No Huddle-Shotgun #31 S.Smith rush middle for 17 yards gain to the RICH46 (#7 J.Jackson). No Huddle-Shotgun #31 S.Smith rush middle for 19 yards to the RICH46 (#2 K.Butler; #6 N.Jackson). No Huddle-Shotgun #2 R.Udinski pass incomplete short left to #14 J.Herres. #35 A.Trusler punt 37 yards to the UVA17 fair catch by #4 B.Kemp at UVA17. <i>4 plays, 21 yards, 01:24</i> starts at 04:32 No Huddle-Shotgun #7 M.Hollins rush middle for 1 yard gain to the UVA18 (#16 A.Hall). No Huddle-Shotgun #7 M.Hollins rush middle for 1 yard gain to the UVA27 (#30 T.Wheeler), out of bounds, 1ST DOWN. No Huddle-Shotgun #7 M.Hollins rush middle for 1 yard gain to the UVA40 (#90 Z.Barnett). No Huddle-Shotgun #5 B.Armstrong rush left for 9 yards to the UVA40 (#90 Z.Barnett). No Huddle-Shotgun #5 B.Armstrong pass complete deep middle to #99 K.Thompson for 14 yards to the RICH46 (#32 M.Louis), 1ST DOWN. No Huddle-Shotgun #5 B.Armstrong pass incomplete short left to #3 D.Wicks. No Huddle-Shotgun #5 B.Armstrong pass incomplete short left to #3 D.Wicks. No Huddle-Shotgun #5 B.Armstrong pass incomplete short left to #3 D.Wicks. No Huddle-Shotgun #5 B.Armstrong pass incomplete short left to #3 D.Wicks. No Huddle-Shotgun #5 B.Armstrong pass incomplete short left to #3 D.Wicks. No Huddle-Shotgun #5 B.Armstrong pass incomplete short left to #3 D.Wicks. No Huddle-Shotgun #5 B.Armstrong pass incomplete short left to #3 D.Wicks. No Huddle-Shotgu	P3 R6 R4 P5 P6 X7 R8
1-15 1-10 Richi 1-10 2-6 3-6 4-6 Virgii 1-10 2-9 1-10 2-9 3-9 1-10 1-25 2-25 1-10 2-10 2-10 2-25 3-5	UVA44 RICH03 mond dri RICH25 RICH42 RICH46 RICH46 RICH46 RICH46 UVA17 UVA18 UVA27 UVA39 UVA39 UVA40 UVA40 RICH46 UVA39 UVA39 UVA39 RICH41 RICH27 RICH22 RICH22 RICH22 RICH22 RICH15	PENALTY RICH Face Mask (#13 G.Seigler) 15 yards from UVA29 to UVA44, 1ST DOWN. No Huddle-Shotgun #5 B.Armstrong pass complete deep middle to #1 L.Davis Jr. for 56 yards to the RICH00 TOUCHDOWN, clock 05:56, 1ST DOWN. #40 B.Farrell kick attempt good (H: #13 J.Rayman, LS: #45 A.Livingston). <i>Eplays, 75 yards, 00:31</i> #40 B.Farrell kickoff 65 yards to the RICH00, Touchback. ve starts at 05:56 No Huddle-Shotgun #31 S.Smith rush middle for 17 yards gain to the RICH42 (#20 J.Sanker), 1ST DOWN. No Huddle-Shotgun #31 S.Smith rush middle for 4 yards gain to the RICH46 (#7 J.Jackson). No Huddle-Shotgun #31 S.Smith rush middle for 4 yards gain to the RICH46 (#7 J.Jackson). No Huddle-Shotgun #31 S.Smith rush left for 0 yards to the RICH46 (#7 J.Jackson). No Huddle-Shotgun #21 R.Udinski pass incomplete short left to #14 J.Herres. #35 A.Trusler punt 37 yards to the UVA17 fair catch by #4 B.Kemp at UVA17. <i>4 plays, 21 yards, 01:24</i> starts at 04:32 No Huddle-Shotgun #7 M.Hollins rush middle for 1 yard gain to the UVA27 (#30 T.Wheeler), out of bounds, 1ST DOWN. No Huddle-Shotgun #5 B.Armstrong rush left for 9 yards to the UVA20 (#90 Z.Barnett). No Huddle-Shotgun #7 M.Hollins rush middle for 1 yard gain to the UVA40 (#90 Z.Barnett). No Huddle-Shotgun #5 B.Armstrong pass complete deep middle to #99 K.Thompson for 14 yards to the RICH46 (#32 M.Louis), 1ST DOWN. No Huddle-Shotgun #5 B.Armstrong pass incomplete short left to #1 L.Davis Jr. PENALTY UVA Personal Foul (#68 L.Taylor) 15 yards from RICH46 to UVA39. NO PLAY. No Huddle-Shotgun #5 B.Armstrong pass incomplete short left to #10 J.Davis Jr. PENALTY UVA Personal Foul (#68 L.Taylor) 15 yards from RICH46 to UVA39. NO PLAY. No Huddle-Shotgun #5 B.Armstrong pass incomplete short left to #10 L.Davis Jr. PENALTY UVA Personal Foul (#68 L.Taylor) 15 yards from RICH46 to UVA39. NO PLAY. No Huddle-Shotgun #5 B.Armstrong pass incomplete short left to #10 L.Weeler). No Huddle-Shotgun #5 B.Armstrong pass incomplete short left to #10 L.Weeler). No Huddle-Shotgun #5 B.Armstrong pass incomplete	P3 R6 R4 P5 P6 X7 R8 P9

POWERED BY **Sequences**



Richmond 7, Virginia 14.

#40 B.Farrell kickoff 65 yards to the RICH00, Touchback. **Richmond drive starts at 00:05** 1-10 RICH25 No Herder Content of the RICH00, Touchback. 1-10 RICH25 No Huddle-Shotgun #3 A.Dykes rush middle for 2 yards gain to the RICH27 (#3 A.Johnson; #7 J.Jackson).

		Time		1st D	owns		Conve	ersions			
Summary	Score	Poss	R	Р	Х	Т	3rd	4td	Rushing	Passing	Penalties
Richmond	7	07:39	3	3	0	6	1-3	0-0	11-67	6-8-0-43	2-30
Virginia	14	07:21	3	5	2	10	2-3	0-0	9-48	8-11-0-120	2-20





FIRST QUARTER									RICH				UVA		
Score									7				14		
FIRST DOWNS									6				10		
RUSHES-YARDS (NE	Г)								11-67				9-48		
PASSING YDS (NET)									43				120		
Passes Cmp-Att-Int									6-8-0				8-11-(C	
TOTAL OFFENSE PL	AYS-YAF	RDS							19-110				20-16	8	
Fumble Returns-Yards									0-0				0-0		
Punt Returns-Yards									0-0				0-0		
Kickoff Returns-Yards									1-15				1-25		
Interception Returns-Y	ards								0-0				0-0		
Punts (Number-Avg)									2-41.0				1-50.0	C	
Fumbles-Lost									0-0				0-0		
Penalties-Yards									2-30				2-20		
Possession Time									07:39				07:21		
Third-Down Conversior	IS								1 of 3				2 of 3	3	
Fourth-Down Conversion	ons								0 of 0				0 of 0)	
Red-Zone Scores-Char	nces								1-1				1-1		
	R		IOND							VIRG	INIA				
Rushing	No.	Gain	Loss	Net	TD	Lg	Avg	Rushing	No.	Gain	Loss	Net	TD	Lg	Avç
Savon Smith	5	38	0	38	1	17	7.6	Perris Jones	4	35	0	35	1	15	8.8
Aaron Dykes	3	24	0	24	0	20	8.0	Brennan Armstrong	3	11	0	11	0	9	3.7
Reece Udinski	3	8	3	5	0	5	1.7	Mike Hollins	2	2	0	2	0	1	1.0
Passing	C-A-I	Y	′ds 1	D	Long	I	Sack	Passing	C-A	\-I	Yds	TD	Long	g	Sack
Reece Udinski	6-8-0	4	43	0	10		1	Brennan Armstrong	8-11	-0	120	1	56		0
Receiving	TAR	No.	Yards	YA	C .	TD	Long	Receiving	TAR	No.	Yards	YA	NC 1	TD	Long
Jasiah Williams	2	2	14	3	}	0	9	Dontayvion Wicks	5	4	33	5	5	0	13
Leroy Henley	2	2	10	1		0	6	Lavel Davis Jr.	2	2	68	3	2	1	56
Jakob Herres	2	1	10	5	5	0	10	Keytaon Thompson	2	1	14	4	ł	0	14
Aaron Dykes	1	1	9	8	3	0	9	Luke Wentz	1	1	5	1		0	5
Punting	No.	Yds	Avg	Lon	ıg	In20	тв	Punting	No.	Yds	Avg	Lor	ng	In20	тв
Aaron Trusler	2	82	41.0	45	;	1	0	Daniel Sparks	1	50	50.0	50)	0	1
Punt Returns	No.		Yards	٦	ГD	I	ong	Punt Returns	No.		Yards		TD	L	ong
Kick Returns	No.		Yards		TD	I	ong	Kick Returns	No.		Yards	•	TD	L	ong
Aaron Dykes	1		15		0		15	Mike Hollins	1		25		0		25
Tackles	UA-A	4	Total	ę	Sacks		TFL	Tackles	UA	-A	Total	9	Sacks		TFL
Tristan Wheeler	3-1		4		0.0		0.0	Anthony Johnson	3-	1	4		0.0		0.0
Aamir Hall	1-1		2		0.0		0.0	James Jackson	1-3		4		0.0		0.0
Bryson Parker	2-0		2		0.0		0.0	Antonio Clary	2-		3		0.0		0.0
Tyrek Funderburk	1-1		2		0.0		0.0	Fentrell Cypress II	0-		3		0.0		0.0
Qtr Time Scoring F			_								-				V-H
1st 06:27 RICH - #3	-	n 8 vd i	rush (#42	Jarso	on kick	() 11	-80, 04.40								7-0
1st 05:56 UVA - #1		•	•					rrell kick) 2-75 00:31							7-7
			ush (#40			-		non Nok), 2 70, 00.01							7-14



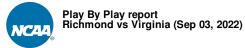
2nd Quarter

- 2-8
- RICH27 No Huddle-Shotgun #3 A.Dykes rush middle for 4 yards gain to the RICH31 (#1 P.Akere). RICH31 No Huddle-Shotgun #2 R.Udinski pass incomplete short middle to #5 J.Williams broken up by #23 F.Cypress II. 3-4

RICH31 #35 A.Trusler punt 44 yards to the UVA25 #4 B.Kemp return 0 yards to the UVA25 (#13 G.Seigler). 3 plays, 6 yards, 00:47 4-4

			3 plays, 6 yards, 00:47	
v	irginia		starts at 14:18	
	-10 U		No Huddle #2 P.Jones rush right for 9 yards gain to the UVA34 (#30 T.Wheeler; #93 R.Eldridge).	
		VA34	No Huddle-Shotgun #2 P.Jones rush middle for 2 yards gain to the UVA36 (#30 T.Wheeler), 1ST DOWN.	R11
	-10 U	VA36	No Huddle #5 B.Armstrong pass incomplete short left to #3 D.Wicks.	D10
2	-10 U			R12
	п		#40 B.Farrell kick attempt good (H: #13 J.Rayman, LS: #45 A.Livingston). Richmond 7, Virginia 21.	
			4 plays, 75 yards, 01:18	
			#40 B.Farrell kickoff 65 yards to the RICH00, Touchback.	
R	ichmo	ond driv	ve starts at 13:00	
1	-10 R	ICH25	No Huddle-Shotgun #2 R.Udinski pass complete short left to #14 J.Herres for 6 yards to the RICH31 (#20 J.Sanker).	
2	-4 R	ICH31	No Huddle-Shotgun #2 R.Udinski pass complete short left to #7 L.Henley for 5 yards to the RICH36 (#23 F.Cypress II), 1ST	P7
			DOWN.	
1			No Huddle-Shotgun #31 S.Smith rush middle for 2 yards gain to the RICH38 (#90 J.Carter).	
2	-8 R	ICH38	No Huddle-Shotgun #2 R.Udinski pass complete short left to #31 S.Smith for 8 yards to the RICH46 (#23 F.Cypress II), 1ST	P8
	40 0			
			No Huddle-Shotgun #31 S.Smith rush middle for 3 yards gain to the RICH49 (#7 J.Jackson).	
			No Huddle-Shotgun #2 R.Udinski pass incomplete short left to #7 L.Henley. No Huddle-Shotgun #2 R.Udinski pass complete deep right to #5 J.Williams for 17 yards to the UVA34 (#6 N.Jackson; #20	P9
3	-/ n	10149	J.Sanker), 1ST DOWN.	гэ
1	-10 U	VA34	No Huddle-Shotgun #3 A.Dykes rush middle for 5 yards gain to the UVA29 (#6 N.Jackson; #20 J.Sanker).	
			No Huddle-Shotgun #3 A.Dykes rush middle for 1 yard gain to the UVA28 (#82 K.Butler).	
		VA28	No Huddle-Shotgun #2 R.Udinski pass incomplete short middle to #14 J.Herres.	
4	-4 Ū		#42 J.Larson field goal attempt from 45 yards GOOD (H: #10 B.Hughes, LS: #57 B.Catanzarite), clock 09:36.	
			Richmond 10, Virginia 21.	
			11 plays, 47 yards, 03:24	
			#42 J.Larson kickoff 59 yards to the UVA06 #7 M.Hollins return 25 yards to the UVA31 (#30 T.Wheeler; #21 J.Hayes).	
	<u> </u>		starts at 09:36	D/O
1	-10 U	VA31		P13
-	-10 U	1/1/1	1ST DOWN. No Huddle-Shotgun #2 P.Jones rush right for 17 yards gain to the RICH42 (#4 B.Parker; #8 A.Banks), 1ST DOWN.	R14
			No Huddle-Shotgun #2 P.Jones rush middle for 2 yards gain to the RICH42 (#4 B.Farker, #6 R.Barks), 131 DOWN.	N14
				R15
			No Huddle-Shotgun #5 B.Armstrong pass incomplete short middle to #3 D.Wicks broken up by #4 B.Parker.	
2	-10 R	ICH26	No Huddle-Shotgun #5 B.Armstrong pass complete short right to #3 D.Wicks for 2 yards to the RICH24 (#23 A.Rankin).	
				X16
			A.Hall) 10 yards from RICH24 to RICH14, 1ST DOWN.	
1	-10 R	ICH14	No Huddle-Shotgun #7 M.Hollins rush right for 4 yards gain to the RICH10 (#9 W.Galloway).	
2	-6 R	ICH10	No Huddle-Shotgun #7 M.Hollins rush middle for 4 yards gain to the RICH06 (#30 T.Wheeler; #4 B.Parker).	
				R17
			No Huddle #2 P.Jones rush middle for 0 yards to the RICH03 (#44 J.Grant).	
2	-G R		No Huddle #7 M.Hollins rush middle for 3 yards gain to the RICH00 fumbled by #7 M.Hollins at RICH01 forced by #16 A.Hall recovered by UVA #7 M.Hollins at RICH00 TOUCHDOWN, clock 04:10.	
	R		#40 B.Farrell kick attempt good (H: #13 J.Rayman, LS: #45 A.Livingston).	
		101105	Richmond 10, Virginia 28.	
ļ			12 plays, 69 yards, 05:26	
			#40 B.Farrell kickoff 65 yards to the RICH00, Touchback.	
			ve starts at 04:10	
			No Huddle-Shotgun #31 S.Smith rush middle for 15 yards gain to the RICH40 (#0 A.Clary), 1ST DOWN.	R10
1			No Huddle-Shotgun #31 S.Smith rush right for 9 yards gain to the RICH49 (#0 A.Clary).	
2	-1 R	ICH49		P11
	40	1/4 40	DOWN.	
	-10 U		No Huddle-Shotgun #31 S.Smith rush middle for 1 yard loss to the UVA43 (#6 N.Jackson).	
	-11 U		No Huddle-Shotgun #2 R. Udinski pass complete short middle to #5 J. Williams for 6 yards to the UVA37 (#0 A.Clary).	
3	-5 U	VA37	No Huddle-Shotgun #2 R.Udinski pass complete short left to #7 L.Henley for 3 yards to the UVA34 (#23 F.Cypress II; #7 J.Jackson).	
4	-2 U	VA34	No Huddle-Shotgun #2 R.Udinski pass incomplete short left to #7 L.Henley broken up by #23 F.Cypress II QB hurried by	
	2 0	1101	#82 K.Butler.	
			7 plays, 41 yards, 02:48	
V	irginia	a drive	starts at 01:22	
	-10 U		No Huddle #2 P.Jones rush middle for 5 yards gain to the UVA39 (#30 T.Wheeler).	
	-5 U		No Huddle #2 P.Jones rush left for 4 yards gain to the UVA43 (#94 M.Fitz).	
		VA43		R18
1	-10 U	VA49	No Huddle-Shotgun #5 B.Armstrong pass incomplete short middle to #1 L.Davis Jr. broken up by #23 A.Rankin QB hurried	
0	10 11	1/1/0	by #32 M.Louis. No Huddle Shataun #2 B. Janes rush middle for 4 yards gain to the BICH47 (#30 T.Wheeler)	
2	-10 0	VA49	No Huddle-Shotgun #2 P.Jones rush middle for 4 yards gain to the RICH47 (#30 T.Wheeler). 5 plays, 19 yards, 01:22	
			5 plays, 13 yalus, 01.22	
			Time 1st Downs Conversions	

POWERED BY genius sports



Summary	Score	Poss	R	Ρ	Х	т	3rd	4td	Rushing	Passing	Penalties
Richmond	3	06:54	1	4	0	5	1-4	0-1	8-38	7-11-0-54	1-10
Virginia	14	08:06	6	1	1	8	2-3	0-0	16-141	2-5-0-12	0-0





SECOND QUARTER								RICH				UVA	<u>۱</u>	
Score								3				14		
FIRST DOWNS								5				8		
RUSHES-YARDS (N	ET)							8-38				16-14	1	
PASSING YDS (NET)							54				12		
Passes Cmp-Att-Int							7	'-11-0				2-5-0)	
TOTAL OFFENSE P	LAYS-YA	RDS						19-92				21-15	3	
Fumble Returns-Yard	ls							0-0				0-0		
Punt Returns-Yards								0-0				1-0		
Kickoff Returns-Yard	s							0-0				1-25	;	
Interception Returns-	Yards							0-0				0-0		
Punts (Number-Avg)							1	-44.0				0-0.0)	
Fumbles-Lost								0-0				1-0		
Penalties-Yards								1-10				0-0		
Possession Time								06:54				08:00	6	
Third-Down Conversion	ons							of 4				2 of 3	3	
Fourth-Down Convers	sions						() of 1				0 of (0	
Red-Zone Scores-Ch	ances							0-0				1-1		
	F	RICHN	IOND						VIRG	INIA				
Rushing	No.	Gain	Loss	Net 7	ſD Lg	Avg	Rushing	No.	Gain	Loss	Net	TD	Lg	Avg
Savon Smith	5	29	1	28	0 15		Brennan Armstrong	3	78	0	78	1	64	26.0
Aaron Dykes	3	10	0	10	0 5	3.3	Perris Jones	10	52	0	52	0	17	5.2
							Mike Hollins	3	11	0	11	1	4	3.7
Passing	C-A-	l	Yds	TD L	.ong	Sack	Passing	C-A-	I Y	′ds ¯	ГD	Long	3	Sack
Reece Udinski	7-11-	0	54	0	17	0	Brennan Armstrong	2-5-0	C	12	0	10		0
Receiving	TAR	No.	Yards	YAC	TD	Long	Receiving	TAR	No.	Yards	S YA	C	TD	Long
Jasiah Williams	4	3	32	25	0	17	Billy Kemp	1	1	10	1	0	0	10
Leroy Henley	4	2	8	3	0	5	Dontayvion Wicks	3	1	2	e	6	0	2
Savon Smith	1	1	8	6	0	8	Lavel Davis Jr.	1	0	0	()	0	0
Jakob Herres	2	1	6	1	0	6								
Punting	No.	Yds	Avg	Long	In20	тв	Punting	No.	Yds	Avg	Lor	ng	In20	ТВ
Aaron Trusler	1	44	44.0	44	0	0								
Punt Returns	No.		Yards	TD	I	_ong	Punt Returns	No.		Yards		TD	L	ong
							Billy Kemp	1		0		0		0
Kick Returns	No.		Yards	TD	I	ong	Kick Returns	No.		Yards	•	TD	L	ong
							Mike Hollins	1		25		0		25
Tackles	UA-	A	Total	Sad	cks	TFL	Tackles	UA-	-A	Total	;	Sacks		TFL
Bryson Parker	2-4		6	0.	.0	0.0	Jonas Sanker	2-2	2	4		0.0		0.0
	3-3		6	0.	.0	0.0	Antonio Clary	3-0	C	3		0.0		0.0
Tristan Wheeler			2	0.		0.0	Fentrell Cypress II	2-1		3		0.0		0.0
Tristan Wheeler Jeremiah Grant	1-1		_		•		••							
	1-1 2-0		2	0.		0.0	Nick Jackson	1-2	2	3		0.0		1.0
Jeremiah Grant Wayne Galloway	2-0					0.0	Nick Jackson	1-2	2	3		0.0		
Jeremiah Grant Wayne Galloway Qtr Time Scoring	2-0 Play		2	0.	.0			1-2	2	3		0.0		V-H
Jeremiah Grant Wayne Galloway	2-0 Play 5 B.Armstr	ong 64	2 yd rush (0. #40 B.Far	.0			1-2	2	3		0.0		



244 0

		3rd Quarter	
Virai	nia drive	#42 J.Larson kickoff 65 yards to the UVA00, Touchback. starts at 15:00	
		No Huddle-Shotgun #5 B.Armstrong pass complete short right to #4 B.Kemp for 7 yards to the UVA32 (#30 T.Wheeler; #32 M.Louis).	
2-3	UVA32	No Huddle-Shotgun #2 P.Jones rush right for 7 yards gain to the UVA39 (#10 P.O'Connor) PENALTY UVA Holding (#67 D.Devine) 10 yards from UVA32 to UVA22. NO PLAY.	
2-13	UVA22	No Huddle-Shotgun #5 B.Armstrong pass complete deep left to #3 D.Wicks for 12 yards to the UVA34 fumbled by #3 D.Wicks at UVA32 forced by #10 P.O'Connor recovered by RICH #8 A.Banks at UVA34, End Of Play. 2 plays, 9 yards, 01:02	
		ve starts at 13:58	
		No Huddle-Shotgun #3 A.Dykes rush middle for 5 yards gain to the UVA29 (#8 D.Bratton; #90 J.Carter).	D40
-	UVA29 UVA22	No Huddle-Shotgun #3 A.Dykes rush middle for 7 yards gain to the UVA22 (#33 J.Ahern), 1ST DOWN. No Huddle-Shotgun #2 R.Udinski pass complete short left to #5 J.Williams for 4 yards to the UVA18 (#23 F.Cypress II), out of bounds.	R12
2-6	UVA18	No Huddle-Shotgun #3 A.Dykes rush middle for 1 yard gain to the UVA17 (#6 N.Jackson).	_
3-5		No Huddle-Shotgun #3 A.Dykes rush middle for 7 yards gain to the UVA10 (#82 K.Butler; #90 J.Carter), 1ST DOWN.	R13
	UVA10 UVA10	No Huddle-Shotgun #2 R.Udinski pass incomplete short left to #5 J.Williams. No Huddle-Shotgun #31 S.Smith rush middle for 5 yards gain to the UVA05 (#6 N.Jackson; #19 O.Agunloye).	
	UVA05	No Huddle-Shotgun #2 R.Udinski pass complete short middle to #31 S.Smith for 5 yards to the UVA00 TOUCHDOWN, clock 10:51, 1ST DOWN.	P14
	UVA03	#42 J.Larson kick attempt good (H: #10 B.Hughes, LS: #57 B.Catanzarite).	<u> </u>
		Richmond 17, Virginia 28.	
Virai	nia drive	<i>8 plays, 34 yards, 03:07</i> #42 J.Larson kickoff 60 yards to the UVA05 #7 M.Hollins return 24 yards to the UVA29 (#21 J.Hayes; #90 Z.Barnett). starts at 10:51	
		No Huddle-Shotgun #5 B.Armstrong pass incomplete short right to #3 D.Wicks.	
	UVA29 UVA32	No Huddle-Shotgun #2 P.Jones rush middle for 3 yards gain to the UVA32 (#44 J.Grant; #30 T.Wheeler). No Huddle-Shotgun #5 B.Armstrong pass intercepted by #8 A.Banks at UVA37 QB hurried by #30 T.Wheeler #8 A.Banks return 0 yards to the UVA37, End Of Play.	
		3 plays, 3 yards, 00:44	
		ve starts at 10:07	
		No Huddle-Shotgun #3 A.Dykes rush middle for 2 yards gain to the UVA35 (#6 N.Jackson; #15 C.Bennett, Jr.).	
2-8 3-8	UVA35 UVA35	No Huddle-Shotgun #2 R.Udinski pass incomplete short left to #7 L.Henley broken up by #23 F.Cypress II. No Huddle-Shotgun #2 R.Udinski pass complete short right to #11 N.DeGennaro for 5 yards to the UVA30, out of bounds at UVA30.	
4-3		#42 J.Larson field goal attempt from 48 yards NO GOOD (H: #10 B.Hughes, LS: #57 B.Catanzarite), clock 09:03. 4 plays, 7 yards, 01:04	
•		starts at 09:03	
		No Huddle-Shotgun #5 B.Armstrong pass incomplete short left to #99 K.Thompson. No Huddle-Shotgun #5 B.Armstrong pass complete deep middle to #99 K.Thompson for 12 yards to the UVA42 (#93 R.Eldridge), 1ST DOWN.	P19
1-10	UVA42	No Huddle-Shotgun #5 B.Armstrong pass incomplete short left to #1 L.Davis Jr (08:23) Timeout by URI.	
2-10	UVA42	No Huddle-Shotgun #7 M.Hollins rush left for 0 yards to the UVA42 (#94 M.Fitz; #30 T.Wheeler) PENALTY UVA Holding (#52 M.Boley) 10 yards from UVA42 to UVA32. NO PLAY.	
-	UVA32 UVA47	No Huddle-Shotgun #5 B.Armstrong rush left for 15 yards gain to the UVA47 (#9 W.Galloway). No Huddle-Shotgun #5 B.Armstrong rush middle for 0 yards to the UVA47 (#16 A.Hall).	
4-5	UVA47	#38 D.Sparks punt 50 yards to the RICH03.	
Dich	mond driv	5 plays, 17 yards, 02:41	
	RICH03	No Huddle-Shotgun #31 S.Smith rush middle for 3 yards gain to the RICH06 (#6 N.Jackson; #94 A.Faumui). No Huddle-Shotgun #2 R.Udinski pass complete deep left to #14 J.Herres for 13 yards to the RICH19 (#6 N.Jackson), 1ST	P15
		DOWN.	
		No Huddle-Shotgun #2 R.Udinski rush middle for 4 yards gain to the RICH23 (#94 A.Faumui).	
2-6 3-5		No Huddle-Shotgun #2 R.Udinski pass complete short left to #31 S.Smith for 1 yard to the RICH24 (#33 J.Ahern). No Huddle-Shotgun #2 R.Udinski pass intercepted by #33 J.Ahern at RICH34 #33 J.Ahern return 0 yards to the RICH30, out of bounds at RICH30 PENALTY UVA Illegal Substitution (#1 P.Akere) 5 yards from RICH24 to RICH29, 1ST DOWN. NO	X16
1-10		PLAY. No Huddle-Shotgun #31 S.Smith rush middle for 14 yards gain to the RICH43 (#6 N.Jackson; #8 D.Bratton), 1ST DOWN.	R17
		No Huddle-Shotgun #2 R.Udinski pass complete short middle to #5 J.Williams for 5 yards to the RICH48 (#3 A.Johnson).	1117
2-5		No Huddle-Shotgun #3 A.Dykes rush middle for 2 yards gain to the RICH50 (#10 B.Smiley III; #15 C.Bennett, Jr.).	
3-3 1-10		No Huddle-Shotgun #3 A.Dykes rush middle for 5 yards gain to the UVA45 (#0 A.Clary), 1ST DOWN. No Huddle-Shotgun #2 R.Udinski pass complete short left to #5 J.Williams for 3 yards to the UVA42 (#6 N.Jackson; #20	R18
2-7	UVA42	J.Sanker). No Huddle-Shotgun #2 R.Udinski pass complete short left to #7 L.Henley for 6 yards to the UVA36 (#23 F.Cypress II).	
2-7 3-1 4-1	UVA36 UVA36	No Huddle-Shotgun #3 A.Dykes rush middle for 0 yards to the UVA36 (#33 J.Ahern). No Huddle-Shotgun #3 A.Dykes rush middle for 0 yards to the UVA36 (#91 J.Camper; #33 J.Ahern).	
\/:	سايرام ما م	12 plays, 61 yards, 05:36	
		starts at 00:46 No Huddle-Shotgun #7 M.Hollins rush right for 6 yards gain to the UVA42 (#10 P.O'Connor).	

		Time		1st D	owns		Conve	ersions			
Summary	Score	Poss	R	Р	Х	Т	3rd	4td	Rushing	Passing	Penalties

POWERED BY **Senius sports**

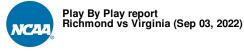
Richr	By Play repo nond vs Virg	ort ginia (Sep ()3, 2022)	1						Site: Charlo Stadium	te: Sep 03, 2022 ttesville, Virginia 1: Scott Stadium tendance: 41122
Richmond	7	09:47	4	2	1	7	3-5	0-1	13-55	8-10-0-42	0-0
Virginia	0	05:13	0	1	0	1	0-2	0-0	4-24	3-7-1-31	3-25





THIRD QUARTER									RICH				UVA		
Score									7				0		
FIRST DOWNS									7				1		
RUSHES-YARDS (N	ET)							-	13-55				4-24		
PASSING YDS (NET)								42				31		
Passes Cmp-Att-Int								8	8-10-0				3-7-1		
TOTAL OFFENSE P	LAYS-YAI	RDS						2	23-97				11-55	5	
Fumble Returns-Yard	S								0-0				0-0		
Punt Returns-Yards									0-0				0-0		
Kickoff Returns-Yard	s								0-0				1-24		
Interception Returns-	Yards								1-0				0-0		
Punts (Number-Avg)									0-0.0				1-50.0	C	
Fumbles-Lost									0-0				1-1		
Penalties-Yards									0-0				3-25		
Possession Time								()9:47				05:13	3	
Third-Down Conversion	ons							3	3 of 5				0 of 2	2	
Fourth-Down Convers	sions							() of 1				0 of 0)	
Red-Zone Scores-Ch	ances								1-1				1-1		
	F	RICHN	IOND							VIRG	NIA				
Rushing	No.	Gain	Loss	Net	TD	Lg	Avg	Rushing	No.	Gain	Loss	Net	TD	Lg	Av
Aaron Dykes	9	29	0	29	0	7	3.2	Brennan Armstrong	2	15	0	15	0	15	7.
Savon Smith	3	22	0	22	0	14	7.3	Mike Hollins	1	6	0	6	0	6	6.0
Reece Udinski	1	4	0	4	0	4	4.0	Perris Jones	1	3	0	3	0	3	3.0
Passing	C-A-	I	Yds	TD	Long	g	Sack	Passing	C-A-I	Y	′ds T	D	Long	J	Sack
Reece Udinski	8-10-	0	42	1	13		0	Brennan Armstrong	3-7-1	:	31	0	12		0
Receiving	TAR	No.	Yards	s YA	AC .	TD	Long	Receiving	TAR	No.	Yards	YA	C .	TD	Long
Jasiah Williams	4	3	12	1	8	0	5	Dontayvion Wicks	3	1	12	()	0	12
Savon Smith	2	2	6	6	6	1	5	Keytaon Thompson	2	1	12	7	,	0	12
Jakob Herres	1	1	13	ę	Э	0	13	Billy Kemp	1	1	7	ε	3	0	7
Leroy Henley	2	1	6	()	0	6	Lavel Davis Jr.	1	0	0	()	0	0
Punting	No.	Yds	Avg	Lor	ng	In20	тв	Punting	No.	Yds	Avg	Lor	ng	In20	TE
-					-			Daniel Sparks	1	50	50.0	50)	1	0
Punt Returns	No.		Yards		TD	L	.ong	Punt Returns	No.		Yards		TD	L	.ong
Kick Returns	No.		Yards		TD	L	.ong	Kick Returns	No.		Yards		TD	L	.ong
							0	Mike Hollins	1		24		0		24
Tackles	UA-	A	Total	:	Sacks		TFL	Tackles	UA-/	Α	Total	:	Sacks		TFL
Philip O'Connor	2-0		2		0.0		0.0	Nick Jackson	2-5		7		0.0		0.0
	0-2		2		0.0		0.0	Josh Ahern	3-1		4		0.0		0.0
Iristan wheeler			- 1		0.0		0.0	Aaron Faumui	1-1		2		0.0		0.0
	1-()										-				2.0
Tristan Wheeler Aamir Hall Jabril Hayes	1-0 0-1		1		0.0		0.0	Chico Bennett, Jr.	0-2		2		0.0		0.0





4th Quarter

	mary nond nia	0 6	Poss 02:52 12:08	R 1 2	<u>Р</u> 1 7	X 0 1	2 10	3rd 0-2 3-4	<u>4td</u> 0-0 0-0	Rushing 3-10 13-46	Passing 2-5-0-21 8-10-0-83	1-15 1-5	
Cr	1120 111 1	C	Time	в	1st Do		÷	Conve		Buching	Descing	Penaltie	
2-8		Shotgun #16				ard ga	in to the l		6 A.Hall; #1				
2-8 1-10	RICH49 RICH37	Shotgun #20 Shotgun #20	X.Brown r X.Brown r	rush right rush midd	for 12 ya le for 2 y	ards ga yards q	ain to the ain to the	RICH37 (# [.] 8 RICH35 (#	10 P.O'Conr 13 G.Seiale	nor; #8 A.Banḱs) er).	, 1ST DOWN.		R29
1-10	UVA49	Shotgun #20	X.Brown r	rush right	for 2 yai	, rds gai	n to the F	RICH49 (#94	4 M.Fitz; #1	0 P.O'Connor).			
	UVA32 UVA40	Shotgun #2 F	Jones rus	sh left for	8 yards	gain to	the UVA	40 (#8 A.B	anks).	er), 1ST DOWN.			R28
1-10 2-9	UVA17 UVA18										4 B.Parker), 1ST	DOWN.	P27
•	nia drive UVA17	starts at 04:5		sh middla	for 1 vo					#93 R.Eldridge)			
4-4	RICH38	#35 A.Trusle	r punt 45 y	yaros to tr	ie UVA1			:4 B.Kemp a yards, 01:5					
3-13	RICH29	N.Jackson).	hotgun #2	R.Udinsk	i pass co	omplet	e short rio	ght to #5 J.V	Nilliams for	9 yards to the R	ICH38 (#20 J.San	nker; #6	
		DOWN. No Huddle-S								J.Ahern).			
		No Huddle-S		R.Udinsk	i pass co	omplet	e deep m	iddle to #31	S.Smith fo	r 12 yards to the	e RICH32 (#1 P.A	kere), 1ST	P20
		ve starts at 0						yards, 04:0	4				
		PENALTY UV #38 D.Sparks						CH41 to RI	CH46. NO F	'LAY.			
		P.O'Čonnor).		01	•					,	#20 A.ndiikiii, #1(
		(08:03) Time	out by UV	Ă.		-				,	#23 A.Rankin; #1(h	
		Shotgun #5 E	3.Armstron	ng pass in						ed by #16 A.Hall #30 T.Wheeler).			
3-5			hotgun #5	B.Armstro							RICH40 (#30 T.V	Vheeler;	P26
	UVA48 RICH46									30 T.Wheeler). 4 J.Grant).			
1-10	UVA37								G.Misch for	r 11 yards to the	e UVA48 (#13 G.S	eigler),	P25
			hotgun #5	B.Armstro	ong pas	s incon	nplete sho	ort right to #	≢1 L.Davis J	Ir. PENALTY RIC	CH Pass Interferer	nce (#16	X24
Virgi	nia drive	starts at 10:5	50			4 µ	olays, 13	yards, 01:0	7				
3-7 4-7	RICH38	#35 A.Trusle	r punt 41 y	yards to th	ne UVA2	1 #4 B	.Kemp re	turn 1 yard	to the UVA2	22 (#4 B.Parker)	.Dennett, JL.		
2-7	RICH38	No Huddle-S	hotgun #2	R.Udinsk	i pass in	ncomple	ete short	left to #11 I	N.DeGennar				
1-10	RICH25	No Huddle-S	hotgun #3	A.Dykes	rush left rush mic	for 10	yards ga	in to the Rl	CH35 (#3 A BICH38 (#3	Johnson; #0 A.(Clary), 1ST DOWN 5 C.Bennett, Jr.).	N.	R19
Rich	mond dri	#40 B.Farrell ve starts at 1		yards to	the RICI	H00, To	ouchback	-					
L						9 µ	olays, 64	yards, 03:5					
	RICH03	#40 B.Farrell	kick atter	npt failed	(H: #13 .			45 A.Living		Of Play.			
3-5	RICH11	No Huddle-S clock 11:51,	hotgun #5 1ST DOWI	B.Armstro N.	ong pas	s comp	lete deep	o right to #2	P.Jones for	r 11 yards to the	RICH00 TOUCH	DOWN,	P23
1-10 2-1	RICH07	No Huddle-S No Huddle-S	hotgun #2 hotgun #2	P.Jones I P.Jones I	rush righ	nt for 4	yards los	s to the RIC	CH11 (#44 J	J.Grant).			
			hotgun #5	B.Armstro							e RICH16 (#37 C.	Graves;	P22
		No Huddle-S	hotgun #5	B.Armstro						roken up by #4 E 90 Z.Barnett; #3			
1-10	UVA46				ong pas	s comp	olete deep	middle to	#99 K.Thom	npson for 25 yar	ds to the RICH29	(#9	P21
2-4	UVA42	No Huddle-S 1ST DOWN.	hotgun #5	B.Armstro	ong pas	s comp	lete shor	t left to #99	K.Thompso	on for 4 yards to	the UVA46 (#6 D.	.Black),	P20
							40104	uarter					





FOURTH QUARTER								RICH				UVA		
Score								0				6		
FIRST DOWNS								2				10		
RUSHES-YARDS (N	ET)							3-10				13-46	6	
PASSING YDS (NET	.)							21				83		
Passes Cmp-Att-Int							:	2-5-0			8-10-0			
TOTAL OFFENSE P	LAYS-YAF	RDS						8-31				23-12	9	
Fumble Returns-Yard	s							0-0				0-0		
Punt Returns-Yards								0-0				1-1		
Kickoff Returns-Yards	S							0-0				0-0		
Interception Returns-	Yards							0-0				0-0		
Punts (Number-Avg)							2	2-43.0				1-46.0)	
Fumbles-Lost								0-0				0-0		
Penalties-Yards								1-15				1-5		
Possession Time							(02:52				12:08	3	
Third-Down Conversion	ons						() of 2				3 of 4	ŀ	
Fourth-Down Convers	sions						() of 0				0 of ()	
Red-Zone Scores-Cha	ances							0-0				0-0		
	R	ICHN	IOND						VIRG	INIA				
Rushing	No.	Gain	Loss	Net T	D Lg	Avg	Rushing	No.	Gain	Loss	Net	TD	Lg	Avg
Aaron Dykes	2	13	0	13 () 10	6.5	Xavier Brown	4	25	0	25	0	12	6.2
Reece Udinski	1	0	3	-3 (0 0	-3.0	Perris Jones	4	18	4	14	0	9	3.5
							Mike Hollins	2	6	1	5	0	6	2.5
							Brennan Armstrong	2	5	4	1	0	5	0.5
Passing	C-A-I	Y	′ds T	D Lo	ong	Sack	Passing	C-A-	ł	Yds	TD	Long	g	Sack
Reece Udinski	2-5-0		21 () 1	2	1	Brennan Armstrong	8-10-	0	83	1	25		1
Receiving	TAR	No.	Yards	YAC	TD	Long	Receiving	TAR	No.	Yards	YA	C	TD	Long
Savon Smith	1	1	12	7	0	12	Keytaon Thompson	2	2	29	1:	2	0	25
Jasiah Williams	1	1	9	2	0	9	Lavel Davis Jr.	2	2	21	7	,	0	14
Nick DeGennaro	1	0	0	0	0	0	Perris Jones	2	2	14	5	5	1	11
Aaron Dykes	2	0	0	0	0	0	Grant Misch	1	1	11	8	5	0	11
Punting	No.	Yds	Avg	Long	In20	ТВ	Punting	No.	Yds	Avg	Lor	g	In20	тв
Aaron Trusler	2	86	43.0	45	1	0	Daniel Sparks	1	46	46.0	46	;	0	1
Punt Returns	No.		Yards	TD	L	.ong	Punt Returns	No.		Yards	-	ΓD	L	ong
						<u> </u>	Billy Kemp	1		1		0		1
Kick Returns	No.		Yards	TD	L	ong	Kick Returns	No.		Yards	-	ГD	L	ong
Tackles	UA-A	4	Total	Sac	ks	TFL	Tackles	UA-	A	Total	9	Sacks		TFL
Tristan Wheeler	2-5		7	0.5	5	0.5	Anthony Johnson	0-2		2		0.0		0.0
Aaron Banks	2-1		3	0.0)	0.0	Antonio Clary	0-1		1		0.0		0.0
Bryson Parker	2-1		3	0.0)	0.0	Chico Bennett, Jr.	0-1		1		0.0		0.0
	2-1		3	0.0)	0.0	Jonas Sanker	0-1		1		0.0		0.0
Gio Seigler	21		U			0.0	Utilias Gariner	• •				0.0		





SCORE BY QUARTERS

Team	1st	2nd	3rd	4th	Total
Virginia	3	0	0	0	3
Illinois	14	7	3	0	24

SCORING SUMMARY

Qtr	Time	Scoring Play	V-H
1st	11:08	UVA - #40 B.Farrell 42 yd FG, 4-8, 01:41	3-0
1st	05:38	ILL - #2 M.Bailey 0 yd fumble return (#5 C.Griffin kick), 3-3, 01:50	3-7
1st	03:35	ILL - #42 M.Marchese 39 yd pass from #3 T.Devito (#5 C.Griffin kick), 3-57, 00:56	3-14
2nd	14:56	ILL - #89 T.Reiman 2 yd pass from #3 T.Devito (#5 C.Griffin kick), 4-69, 01:43	3-21
3rd	03:32	ILL - #5 C.Griffin 23 yd FG, 10-49, 03:39	3-24

TIME DETAILS

Kickoff time: 03:02 PM End of Game: 06:45 PM Total elapsed: 03:42

OFFICIALS

Referee: Jeff Flanagan Umpire: Jim Eckl Linesman: Matthew Fitzgerald Line judge: Kirk Lewis Back judge: Michael Griffith Field judge: Wayne Rundell Side judge: Christopher Bynum Center judge: Brad Carrell Replay Official: Thomas Considine

WEATHER

Weather: Sunny 83 F Wind: North 3 mph





FULL GAME

VIRGINIA

RUSHING		No.	Ga	ain	Lo	oss	Ne	et	TD	Lg	Avg
Jay Woolfolk		1	3	1		0	31	1	0	31	31.0
Perris Jones		7	3	0		4	26	3	0	16	3.7
Mike Hollins		5	1	5		3	12	2	0	15	2.4
Xavier Brown		4	9	Э		0	9		0	5	2.2
Brennan Armstrong		11	3	2	4	41	-g)	0	12	-0.8
TEAM		1	(C	2	27	-2	7	0	0	-27.0
	Totals:	29	11	17	7	75	42	2	0	31	1.4
PASSING		(C-A	-1	١	/ds	Т	D	Lo	ong	Sack
Brennan Armstrong		1:	3-32	2-2		180	()	(62	5
Jay Woolfolk			0-2-	0		0	(0		0	0
	Totals	: 1:	3-34	1-2	1	180	(D	(62	5
RECEIVING		T	١R	No		Yard	ls	Y	AC	TD	Long
Keytaon Thompson		6	6	5		62		2	20	0	31
Lavel Davis Jr.		8	3	2		67		3	3	0	62
Dontayvion Wicks		1	4	2		23			1	0	18
Mike Hollins		2	2	2		13		1	7	0	8
Grant Misch		2	2	1		8		:	2	0	8
Xavier Brown		-	1	1		7		;	5	0	7
Demick Starling		-	1	0		0		(0	0	0
	Totals	: 3	4	13	3	18	כ	7	8	0	62

PUNTING			No.	Yds	Avg	Lo	ng	In20	тв	
Daniel Sparks			6	277	46.2	5	6	2	0	
Brendan Farrell			3	90	30.0	3	6	0	0	
	Tot	als:	9	367	40.8	5	6	2	0	
RETURNS	Punt			ł	Kickof	f	Intercept			
	No	Yds	Lg	No	Yds	Lg	No	Yds	Lg	
Billy Kemp	1	-12	0	0	0	0	0	0	0	
Demick Starling	0	0	0	1	21	21	0	0	0	
Anthony Johnson	0	0	0	0	0	0	1	0	0	
Totals:	1	-12	0	1	21	21	1	0	0	

FIELD GOALS	Qtr	Time	Dist	Result
Brendan Farrell	1st	11:08	42	GOOD
Brendan Farrell	2nd	06:39	41	MISSED

KICKOFFS	No.	Yard	s	Avg	тв	OB
Brendan Farrell	2	125		62.5	1	0
ALL-PURPOSE	Rush	Rcv	KR	PR	IR	Total
Lavel Davis Jr.	0	67	0	0	0	67
Keytaon Thompson	0	62	0	0	0	62
Jay Woolfolk	31	0	0	0	0	31
Perris Jones	26	0	0	0	0	26

FUMBLES

Virginia - Billy Kemp 1-1 Illinois - Chase Brown 1-1,Pat Bryant 1-1,Tommy Devito 1-1

ILLINOIS

RUSHING		No.	Gain	Loss	Net	TD	Lg	Avg
Chase Brown		20	146	0	146	0	36	7.3
Reggie Love III		9	35	2	33	0	9	3.7
Tommy Devito		9	35	23	12	0	18	1.3
Chase Hayden		4	9	0	9	0	3	2.2
Isaiah Williams		1	1	0	1	0	1	1.0
TEAM		2	0	3	-3	0	0	-1.5
	Totals:	45	226	28	198	0	36	4.4
PASSING	·	С	-A-I	Yds	TD	Lon	g	Sack
Tommy Devito		17	-25-1	196	2	43	;	3
	Totals:	17	-25-1	196	2	43	;	3

RECEIVING		TAR	No.	Yards	YAC	TD	Long
Luke Ford		4	4	20	9	0	9
Isaiah Williams		5	3	19	11	0	11
Pat Bryant		2	2	60	10	0	43
Michael Marchese		3	2	43	29	1	39
Tip Reiman		3	2	14	6	1	12
Brian Hightower		3	2	13	1	0	8
Casey Washington		3	1	24	11	0	24
Chase Brown		1	1	3	4	0	3
Jonah Morris		1	0	0	0	0	0
	Totals:	25	17	196	81	2	43
PUNTING		No.	Yds	Avg	Long	In20	ТВ
Hugh Robertson		5	210	42.0	47	0	0
	Totals:	5	210	42.0	47	0	0

RETURNS		Punt		ł	Kicko	f	Ir	nterc	ept
	No	Yds	Lg	No	Yds	Lg	No	Yds	s Lg
Isaiah Williams	4	57	24	0	0	0	0	0	0
Peyton Vining	0	0	0	1	15	15	0	0	0
Matthew Bailey	0	0	0	0	0	0	1	0	0
Kendall Smith	0	0	0	0	0	0	1	0	0
Totals:	4	57	24	1	15	15	2	0	0
FIELD GOALS		-	Qtr	Ti	me	Dist		Res	ult
Caleb Griffin			3rd	08	:27	31		MISS	SED
Caleb Griffin			3rd	03	:32	23		GO	OD
Caleb Griffin			4th	12	:23	45		MIS	SED
KICKOFFS			No.	Ya	rds	Avg	1	В	OB
Caleb Griffin			5	32	23	64.6	5	4	0
ALL-PURPOSE			Rush	Rc	v KF	R P	RI	R	Total
Chase Brown			146	3	0	C)	0	149
Isaiah Williams			1	19	0	5	7	0	77
Pat Bryant			0	60	0	C)	0	60
Michael Marchese			0	43	0	C)	0	43





FULL GAME	UVA	ILL
FIRST DOWNS	12	18
Rushing	4	9
Passing	4	8
Penalty	4	1
NET YARDS RUSHING	42	198
Rushing Attempts	29	45
Average Per Rush	1.4	4.4
Rushing Touchdowns	0	0
Yards Gained Rushing	117	226
Yards Lost Rushing	75	28
NET YARDS PASSING	180	196
Completions-Attempts-Int	13-34-2	17-25-1
Average Per Attempt	5.3	7.8
Average Per Completion	13.8	11.5
Passing Touchdowns	0	2
TOTAL OFFENSE YARDS	222	394
Total offense plays	63	70
Average Gain Per Play	3.5	5.6
Fumbles: Number-Lost	1-1	3-3
Penalties: Number-Yards	5-40	10-71
PUNTS-YARDS	9-367	5-210
Average Yards Per Punt	40.8	42.0
Net Yards Per Punt	35.6	44.4
Inside 20	2	0
50+ Yards	2	0
Touchbacks	0	0
Fair catch	3	4
KICKOFF-YARDS	2-125	5-323
Average Yards Per Kickoff	62.5	64.6
Net Yards Per Kickoff	42.5	40.4
Touchbacks	1	4
Fair Catch Yards	0	0
Punt returns: Number-Yards-TD	112-0	4-57-0
Average Per Return	-12.0	14.2
Kickoff returns: Number-Yds-TD	1-21-0	1-15-0
Average Per Return	21.0	15.0
Interceptions: Number-Yds-TD	1-0-0	2-0-0
Fumble Returns: Number-Yds-TD	2-5-0	1-0-1
Miscellaneous Yards	0	0
Possession Time	26:09	33:51
1st Quarter	07:25	07:35
2nd Quarter	07:59	07:01
3rd Quarter	05:27	09:33
4th Quarter	05:18	09:42
Third-Down Conversions	0-15	5-14
Fourth-Down Conversions	1-4	1-1
Red-Zone Scores-Chances	0-1	2-4
Touchdowns	0-1	1-4
Field goals	0-1	1-4
Sacks By: Number-Yards	3-23	5-39
PAT Kicks	0-0	3-3
2Pts Conversions	0-0	0-0
Field Goals	1-2	1-3
Points off Turnover	3	0





FULL GAME

#	Name	Solo	Ast	Total	Sacks-Yds	TFL-Yds	FF	FR-Yds	Int-Yds	BrUp	Blks	QBH
27	Langston Long	8	5	13	0.0-0	1.0-3	0	1-0	0-0	0	0	0
6	Nick Jackson	4	5	9	1.0-9	1.0-9	0	0-0	0-0	0	0	0
0	Antonio Clary	7	0	7	0.0-0	0.0-0	1	0-0	0-0	1	0	0
3	Anthony Johnson	5	1	6	0.0-0	0.0-0	0	0-0	1-0	1	0	0
15	Chico Bennett, Jr.	3	3	6	1.0-7	1.0-7	0	0-0	0-0	0	0	0
20	Jonas Sanker	4	0	4	0.0-0	0.0-0	1	0-0	0-0	0	0	0
23	Fentrell Cypress II	3	1	4	0.0-0	0.0-0	0	1-5	0-0	0	0	0
82	Kameron Butler	2	2	4	1.0-7	1.0-7	1	0-0	0-0	0	0	0
90	Jahmeer Carter	1	3	4	0.0-0	0.0-0	0	1-0	0-0	0	0	0
33	Josh Ahern	1	3	4	0.0-0	0.0-0	0	0-0	0-0	0	0	0
94	Aaron Faumui	2	0	2	0.0-0	1.0-2	0	0-0	0-0	0	0	0
1	Paul Akere	0	2	2	0.0-0	0.0-0	0	0-0	0-0	0	0	0
7	James Jackson	0	2	2	0.0-0	0.0-0	0	0-0	0-0	0	0	1
21	Donovan Johnson	1	0	1	0.0-0	0.0-0	0	0-0	0-0	0	0	0
5	Chayce Chalmers	1	0	1	0.0-0	0.0-0	0	0-0	0-0	0	0	0
41	D'Sean Perry	1	0	1	0.0-0	0.0-0	0	0-0	0-0	0	0	0
10	Ben Smiley III	1	0	1	0.0-0	0.0-0	0	0-0	0-0	0	0	0
85	Grant Misch	1	0	1	0.0-0	0.0-0	0	0-0	0-0	0	0	0
19	Olasunkonmi Agunloye	1	0	1	0.0-0	0.0-0	0	0-0	0-0	0	0	0
95	Devontae Davis	0	1	1	0.0-0	0.0-0	0	0-0	0-0	0	0	0
	Totals	46	28	74	3.0-23	5.0-28	3	3-5	1-0	2	0	1

ILLINOIS

#	Name		Solo	Ast	Total	Sacks-Yds	TFL-Yds	FF	FR-Yds	Int-Yds	BrUp	Blks	QBH
31	Devon Witherspoon		7	0	7	0.0-0	0.0-0	0	0-0	0-0	3	0	0
88	Keith Randolph Jr.		4	3	7	1.0-7	2.5-11	0	0-0	0-0	0	0	2
38	Isaac Darkangelo		3	2	5	0.0-0	0.0-0	0	0-0	0-0	0	0	1
30	Sydney Brown		4	0	4	0.0-0	0.0-0	1	0-0	0-0	1	0	0
7	Kendall Smith		3	1	4	0.0-0	0.0-0	0	0-0	1-0	0	0	0
49	Seth Coleman		2	1	3	1.0-5	1.0-5	0	0-0	0-0	0	0	0
5	Calvin Hart Jr.		2	1	3	0.0-0	0.0-0	0	0-0	0-0	0	0	0
23	TeRah Edwards		2	0	2	0.0-0	0.0-0	0	0-0	0-0	0	0	0
4	Jer'Zhan Newton		2	0	2	1.0-4	1.0-4	0	0-0	0-0	0	0	0
17	Gabe Jacas		2	0	2	2.0-23	2.0-23	0	0-0	0-0	0	0	0
21	Jartavius Martin		1	1	2	0.0-0	0.0-0	0	0-0	0-0	1	0	0
7	Brian Hightower		1	0	1	0.0-0	0.0-0	0	0-0	0-0	0	0	0
8	Tarique Barnes		1	0	1	0.0-0	1.0-4	0	0-0	0-0	1	0	1
	TEAM		1	0	1	0.0-0	1.0-27	0	0-0	0-0	0	0	0
42	Michael Marchese		1	0	1	0.0-0	0.0-0	0	0-0	0-0	0	0	0
48	Bryce Barnes		1	0	1	0.0-0	0.0-0	0	0-0	0-0	0	0	0
9	Tyson Rooks		1	0	1	0.0-0	0.0-0	0	0-0	0-0	1	0	0
34	Ryan Meed		0	1	1	0.0-0	0.0-0	0	0-0	0-0	0	0	0
28	Dylan Rosiek		0	1	1	0.0-0	0.0-0	0	0-0	0-0	0	0	1
39	Kenenna Odeluga		0	1	1	0.0-0	0.5-1	0	0-0	0-0	1	0	1
10	Tahveon Nicholson		0	0	0	0.0-0	0.0-0	0	0-0	0-0	1	0	0
2	Matthew Bailey		0	0	0	0.0-0	0.0-0	0	1-0	1-0	0	0	0
		Totals	38	12	50	5.0-39	9.0-75	1	1-0	2-0	9	0	6





VIRGINIA

Pos	##	OFFENSE	Pos	##	OFFENSE
WR	1	Davis Jr., Lavel	WR	1	Williams, Isaiah
RB	2	Jones, Perris	WR	13	Bryant, Pat
WR	3	Wicks, Dontayvion	RB	2	Brown, Chase
WR	4	Kemp, Billy	QB	3	Devito, Tommy
QB	5	Armstrong, Brennan	OL	54	Pearl, Julian
OL	51	Furnish, Ty	OL	63	Palczewski, Alex
OL	52	Boley, McKale	WR	7	Hightower, Brian
OL	67	Devine, Derek	OL	72	Crisler, Zy
OL	68	Taylor, Logan	OL	75	Pihlstrom, Alex
OL	76	Flores, John Paul	OL	78	Adams, Isaiah
WR	99	Thompson, Keytaon	TE	89	Reiman, Tip
Pos	##	DEFENSE	Pos	##	DEFENSE
Pos DB	## 0	DEFENSE Clary, Antonio	Pos DB	## 10	DEFENSE Nicholson, Tahveon
					-
DB	0	Clary, Antonio	DB	10	Nicholson, Tahveon
DB LB	0 15	Clary, Antonio Bennett, Jr., Chico	DB DB	10 21	Nicholson, Tahveon Martin, Jartavius
DB LB DB	0 15 20	Clary, Antonio Bennett, Jr., Chico Sanker, Jonas	DB DB DB	10 21 30	Nicholson, Tahveon Martin, Jartavius Brown, Sydney
DB LB DB DB	0 15 20 23	Clary, Antonio Bennett, Jr., Chico Sanker, Jonas Cypress II, Fentrell	DB DB DB DB	10 21 30 31	Nicholson, Tahveon Martin, Jartavius Brown, Sydney Witherspoon, Devon
DB LB DB DB DB	0 15 20 23 27	Clary, Antonio Bennett, Jr., Chico Sanker, Jonas Cypress II, Fentrell Long, Langston	DB DB DB DB DL	10 21 30 31 4	Nicholson, Tahveon Martin, Jartavius Brown, Sydney Witherspoon, Devon Newton, Jer'Zhan
DB LB DB DB DB DB	0 15 20 23 27 3	Clary, Antonio Bennett, Jr., Chico Sanker, Jonas Cypress II, Fentrell Long, Langston Johnson, Anthony	DB DB DB DB DL LB	10 21 30 31 4 49	Nicholson, Tahveon Martin, Jartavius Brown, Sydney Witherspoon, Devon Newton, Jer'Zhan Coleman, Seth
DB LB DB DB DB DB LB	0 15 20 23 27 3 33	Clary, Antonio Bennett, Jr., Chico Sanker, Jonas Cypress II, Fentrell Long, Langston Johnson, Anthony Ahern, Josh	DB DB DB DB DL LB LB	10 21 30 31 4 49 5	Nicholson, Tahveon Martin, Jartavius Brown, Sydney Witherspoon, Devon Newton, Jer'Zhan Coleman, Seth Hart Jr., Calvin
DB LB DB DB DB DB LB LB	0 15 20 23 27 3 33 6	Clary, Antonio Bennett, Jr., Chico Sanker, Jonas Cypress II, Fentrell Long, Langston Johnson, Anthony Ahern, Josh Jackson, Nick	DB DB DB DL LB LB DB	10 21 30 31 4 49 5 7	Nicholson, Tahveon Martin, Jartavius Brown, Sydney Witherspoon, Devon Newton, Jer'Zhan Coleman, Seth Hart Jr., Calvin Smith, Kendall

ILLINOIS

Virginia

1-Akere, Paul, 10-Smiley III, Ben, 13-Rayman, Jared, 16-Woolfolk, Jay, 18-Diatta, Michael, 19-Agunloye, Olasunkonmi, 2-Bracey, Stevie, 20-Brown, Xavier, 21-Johnson, Donovan, 22-Gaines, Elijah, 26-Baker, Jaylon, 29-Herard, Dave, 31-Gaffney, Micah, 38-Sparks, Daniel, 40-Farrell, Brendan, 41-Perry, D'Sean, 44-Wood Jr., Sackett, 45-Livingston, Aidan, 49-McCarron, Josh, 5-Chalmers, Chayce, 51-Attaway, Ryan, 6-Starling, Demick, 65-Leech, Jonathan, 7-Jackson, James, 7-Hollins, Mike, 77-Josey, Noah, 78-Johnson III, Jestus, 79-McGhee, Colby, 8-Bratton, Darrius, 80-Wentz, Luke, 85-Misch, Grant, 89-Rawlings, Joshua, 91-Camper, Jack, 93-Horton, Jonathan, 95-Davis, Devontae, 96-Carter, Bryce

Illinois

11-Morris, Jonah, 14-Washington, Casey, 14-Scott, Xavier, 16-Vining, Peyton, 17-Jacas, Gabe, 19-Robertson, Hugh, 2-Bailey, Matthew, 20-Strain, Tyler, 22-Hayden, Chase, 23-Love III, Reggie, 23-Edwards, TeRah, 24-Fedanzo, Nick, 28-Rosiek, Dylan, 32-Leitzsey, Tailon, 33-Holmes, Ezekiel, 34-Meed, Ryan, 38-Darkangelo, Isaac, 39-Odeluga, Kenenna, 39-Hall, Aidan, 4-Thompson, Khmari, 41-Kreutz, James, 42-Marchese, Michael, 47-Engel, Preston, 48-Barnes, Bryce, 5-Griffin, Caleb, 55-McConnell, Sed, 56-Moller, Magnus, 57-Kirts, Evan, 6-Jennings, Terrell, 64-Kreutz, Josh, 66-Slaughter, Jordyn, 68-Barlev, Zachary, 70-Cronin, Tommy, 71-Whitenack, Hunter, 73-Gesky, Josh, 80-Hank, Beatty, 82-Ford, Luke, 85-Scott, Miles, 87-Case, Kody, 9-Rooks, Tyson, 94-Wilkins, Raashaan





VIRGINIA

			Driv	ve Started			Drive En	ded	Cons	umed
Team	Qtr	Spot	Time	0	btained	Spot	Time	How lost	PI - Yds	TOP
UVA	1st	ILL48	14:36	Inte	erception	ILL45	13:46	Punt	3 - 3	00:50
UVA		ILL32	12:49	F	umble	ILL24	11:08	*FIELD GOAL	4 - 8	01:41
UVA		UVA32	09:19		Punt	UVA16	07:28	Punt	316	01:51
UVA		UVA25	05:38	ł	Kickoff	UVA23	04:31	Punt	32	01:07
UVA		UVA25	03:35	ł	Kickoff	UVA31	01:39	Punt	3 - 6	01:56
UVA	2nd	UVA23	14:51	ł	Kickoff	UVA40	13:16	Punt	4 - 17	01:35
UVA		UVA05	09:25	F	umble	ILL23	06:39	Missed FG	9 - 72	02:46
UVA		UVA28	05:16		Punt	UVA36	03:15	Punt	3 - 8	02:01
UVA		ILL45	02:30	F	umble	ILL37	00:58	Downs	4 - 8	01:32
UVA	3rd	UVA25	15:00	ł	Kickoff	UVA26	13:01	Punt	3 - 1	01:59
UVA		UVA20	08:27	Field	GoalMissed	UVA25	07:11	Punt	3 - 5	01:16
UVA		UVA25	03:32	ł	Kickoff	UVA15	01:20	Punt	310	02:12
UVA	4th	UVA27	12:23	Field	GoalMissed	ILL39	10:57	Interception	6 - 34	01:26
UVA		UVA24	06:27		Punt	ILL22	04:19	Interception	6 - 54	02:08
UVA		ILL42	02:40		Punt	ILL05	00:56	Downs	8 - 37	01:44
Virginia				Q1	Q2	Q3	Q4	H1	H2	Total
Time of po	ossession			07:25	07:59	05:27	05:18	15:24	10:45	26:09
3rd down o	conversion	S		0-5	0-5	0-3	0-2	0-10	0-5	0-15
Average fi	eld positio	n		UVA40	UVA28	UVA23	UVA36	UVA35	UVA30	UVA33
4th down o	conversion	s		0-0	1-2	0-0	0-2	1-2	0-2	1-4

ILLINOIS

4th down conversions

	i									1 -	
			-	Started				ve Endeo		Consu	
Team	Qtr	Spot	Time	Obtained		Spot	Time		How lost	PI - Yds	TOP
ILL	1st	ILL25	15:00	Kickoff		ILL38	14:36		Interception	2 - 13	00:24
ILL		ILL07	13:46	Punt		ILL32	12:49		Fumble	4 - 25	00:57
ILL		ILL20	11:02	Kickoff		ILL29	09:19		Punt	3 - 9	01:43
ILL		ILL39	07:28	Punt		ILL42	05:38		Punt	3 - 3	01:50
ILL		ILL43	04:31	Punt		UVA00	03:35	*	TOUCHDOWN	3 - 57	00:56
ILL		ILL31	01:39	Punt		UVA00	14:56	*	TOUCHDOWN	4 - 69	01:43
ILL	2nd	ILL04	13:16	Punt		UVA00	09:25		Fumble	8 - 96	03:51
ILL		ILL23	06:39	FieldGoalMissed		ILL25	05:16		Punt	3 - 2	01:23
ILL		ILL42	03:15	Punt		ILL45	02:30		Fumble	3 - 3	00:45
ILL		ILL37	00:58	Downs		ILL34	00:00		End of half	23	00:58
ILL	3rd	UVA48	13:01	Punt		UVA13	08:27		Missed FG	10 - 35	04:34
ILL		ILL46	07:11	Punt		UVA05	03:32		*FIELD GOAL	10 - 49	03:39
ILL		ILL49	01:20	Punt		UVA27	12:23		Missed FG	7 - 24	03:57
ILL	4th	ILL24	10:57	Interception		ILL31	06:27		Punt	6 - 7	04:30
ILL		ILL02	04:19	Interception		ILL09	02:40		Punt	3 - 7	01:39
ILL		ILL05	00:56	Downs		ILL02	00:00		End of half	23	00:56
Illinois				Q1	Q2	Q3		Q4	H1	H2	Total
Time of po	ossession			07:35	07:01	09:33		09:42	14:36	19:15	33:51
3rd down o	conversion	S		1-3	1-2	2-6		1-3	2-5	3-9	5-14
Average fi	eld positio	n		ILL28	ILL27	ILL49		ILL10	ILL27	ILL30	ILL28



1-1

0-0

0-0

1-1

1-1

0-0

0-0



			Drive	Started		Drive	Ended	Consu	med
Team	Qtr	Spot	Time	Obtained	Spot	Time	How lost	PI - Yds	TOP
ILL	1st	ILL25	15:00	Kickoff	ILL38	14:36	Interception	2 - 13	00:24
UVA		ILL48	14:36	Interception	ILL45	13:46	Punt	3 - 3	00:50
ILL		ILL07	13:46	Punt	ILL32	12:49	Fumble	4 - 25	00:57
UVA		ILL32	12:49	Fumble	ILL24	11:08	*FIELD GOAL	4 - 8	01:41
ILL		ILL20	11:02	Kickoff	ILL29	09:19	Punt	3 - 9	01:43
UVA		UVA32	09:19	Punt	UVA16	07:28	Punt	316	01:51
ILL		ILL39	07:28	Punt	ILL42	05:38	Punt	3 - 3	01:50
UVA		UVA25	05:38	Kickoff	UVA23	04:31	Punt	32	01:07
ILL		ILL43	04:31	Punt	UVA00	03:35	*TOUCHDOWN	3 - 57	00:56
UVA		UVA25	03:35	Kickoff	UVA31	01:39	Punt	3 - 6	01:56
ILL		ILL31	01:39	Punt	UVA00	14:56	*TOUCHDOWN	4 - 69	01:43
UVA	2nd	UVA23	14:51	Kickoff	UVA40	13:16	Punt	4 - 17	01:35
ILL		ILL04	13:16	Punt	UVA00	09:25	Fumble	8 - 96	03:51
UVA		UVA05	09:25	Fumble	ILL23	06:39	Missed FG	9 - 72	02:46
ILL		ILL23	06:39	FieldGoalMissed	ILL25	05:16	Punt	3 - 2	01:23
UVA		UVA28	05:16	Punt	UVA36	03:15	Punt	3 - 8	02:01
ILL		ILL42	03:15	Punt	ILL45	02:30	Fumble	3 - 3	00:45
UVA		ILL45	02:30	Fumble	ILL37	00:58	Downs	4 - 8	01:32
ILL		ILL37	00:58	Downs	ILL34	00:00	End of half	23	00:58
UVA	3rd	UVA25	15:00	Kickoff	UVA26	13:01	Punt	3 - 1	01:59
ILL		UVA48	13:01	Punt	UVA13	08:27	Missed FG	10 - 35	04:34
UVA		UVA20	08:27	FieldGoalMissed	UVA25	07:11	Punt	3 - 5	01:16
ILL		ILL46	07:11	Punt	UVA05	03:32	*FIELD GOAL	10 - 49	03:39
UVA		UVA25	03:32	Kickoff	UVA15	01:20	Punt	310	02:12
ILL		ILL49	01:20	Punt	UVA27	12:23	Missed FG	7 - 24	03:57
UVA	4th	UVA27	12:23	FieldGoalMissed	ILL39	10:57	Interception	6 - 34	01:26
ILL		ILL24	10:57	Interception	ILL31	06:27	Punt	6 - 7	04:30
UVA		UVA24	06:27	Punt	ILL22	04:19	Interception	6 - 54	02:08
ILL		ILL02	04:19	Interception	ILL09	02:40	Punt	3 - 7	01:39
UVA		ILL42	02:40	Punt	ILL05	00:56	Downs	8 - 37	01:44
ILL		ILL05	00:56	Downs	ILL02	00:00	End of half	23	00:56





1st Quarter

Virginia wins toss and defers; ILL will receive; UVA will defend South end-zone. #40 B.Farrell kickoff 65 yards to the ILL00, Touchback.

Illinois drive starts at 15:00

1-10 ILL25 (15:00) No Huddle-Shotgun #2 C.Brown rush middle for 13 yards gain to the ILL38 (#23 F.Cypress II), 1ST DOWN. R1 1-10 ILL38 (15:00) No Huddle-Shotgun #3 T.Devito pass intercepted by #3 A.Johnson at UVA37 #3 A.Johnson return 0 yards to the X2 UVA37 (#7 B.Hightower) PENALTY ILL UNS: Unsportsmanlike Conduct (#78 I.Adams) 15 yards from UVA37 to ILL48, 1ST DOWN.

2 plays, 13 yards, 00:24

Virginia drive starts at 14:36

- 1-10 ILL48 (14:36) No Huddle-Shotgun #2 P.Jones rush middle for 3 yards gain to the ILL45 (#23 T.Edwards).
- 2-7 ILL45 (14:36) No Huddle-Shotgun #5 B.Armstrong pass incomplete short right to #3 D.Wicks.
- 3-7 ILL45 (14:36) No Huddle-Shotgun #5 B.Armstrong pass incomplete short left to #3 D.Wicks QB hurried by #8 T.Barnes.
- 4-7 ILL45 (14:36) #38 D.Sparks punt 38 yards to the ILL07 fair catch by #1 I.Williams at ILL07. 3 plays, 3 yards, 00:50

Illinois drive starts at 13:46

- (13:46) No Huddle-Shotgun #2 C.Brown rush middle for 2 yards gain to the ILL09 (#6 N.Jackson; #27 L.Long). 1-10 ILL07
- 2-8 ILL09 (13:46) No Huddle-Shotgun #3 T.Devito pass incomplete short right to #1 I.Williams.
- 3-8 ILL09 (13:46) No Huddle-Shotgun #3 T.Devito pass complete deep left to #1 I.Williams for 11 yards to the ILL20, End Of Play, 1ST P3 DOWN.
- (13:46) No Huddle-Shotgun #2 C.Brown rush right for 12 yards gain to the ILL32 fumbled by #2 C.Brown at ILL32 forced by #0 A.Clary recovered by UVA #27 L.Long at ILL32 #27 L.Long return 0 yards to the ILL32, End Of Play. 1-10 ILL20

4 plays, 25 yards, 00:57

Virginia drive starts at 12:49

1-10 ILL32 No Huddle-Shotgun #2 P.Jones rush left for 4 yards loss to the ILL36 (#8 T.Barnes).

- PENALTY UVA False Start (#67 D.Devine) 5 yards from ILL36 to ILL41. NO PLAY. 2-14 ILL36
- (12:49) No Huddle-Shotgun #5 B.Armstrong pass incomplete short right to #1 L.Davis Jr. QB hurried by #38 I.Darkangelo. 2-19 ILL41
- No Huddle-Shotgun #5 B.Armstrong pass complete deep left to #99 K.Thompson for 17 yards to the ILL24, End Of Play. (11:08) #40 B.Farrell field goal attempt from 42 yards GOOD (H: #13 J.Rayman, LS: #45 A.Livingston), clock 11:08. 3-19 ILL41
- ILL24 4-2

Virginia 3, Illinois 0.

4 plays, 8 yards, 01:41

#40 B.Farrell kickoff 60 yards to the ILL05 #16 P.Vining return 15 yards to the ILL20 (#21 D.Johnson).

Illinois drive starts at 11:02

- 1-10 ILL20 (11:02) No Huddle-Shotgun #2 C.Brown rush middle for 3 yards gain to the ILL23 (#15 C.Bennett, Jr.).
- 2-7 ILL23 (11:02) No Huddle-Shotgun #3 T.Devito pass complete short right to #2 C.Brown for 3 yards to the ILL26 (#6 N.Jackson).
- 3-4 ILL26 (11:02) No Huddle-Shotgun #3 T.Devito rush right for 3 yards gain to the ILL29 (#27 L.Long).
- (11:02) #19 H.Robertson punt 39 yards to the UVA32 fair catch by #4 B.Kemp at UVA32. ILL29 4-1

3 plays, 9 yards, 01:43

Virginia drive starts at 09:19

1-10 UVA32 No Huddle-Shotgun Virginia rush middle for 27 yards loss to the UVA05 (Illinois).

2-37 UVA05 (09:19) No Huddle-Shotgun #2 P.Jones rush middle for 16 yards gain to the UVA21 (#7 K.Smith).

(09:19) No Huddle-Shotgun #5 B.Armstrong sacked for loss of 5 yards to the UVA16 (#49 S.Coleman). 3-21 UVA21

4-26 UVA16 (09:19) #38 D.Sparks punt 45 yards to the ILL39 fair catch by #1 I.Williams at ILL39. 3 plays, -16 yards, 01:51

Illinois drive starts at 07:28

1-10 ILL39 (07:28) No Huddle-Shotgun #3 T.Devito pass complete short right to #1 I.Williams for 3 yards loss to the ILL36 (#27 L.Long).

- 2-13 ILL36 (07:28) No Huddle-Shotgun #3 T.Devito pass complete short right to #82 L.Ford for 3 yards to the ILL39 (#3 A.Johnson).
- 3-10 ILL39 (07:28) No Huddle-Shotgun #3 T.Devito pass complete short right to #82 L.Ford for 3 yards to the ILL42 (#0 A.Clary).
- #19 H.Robertson punt 46 yards to the UVA12 #4 B.Kemp return for loss of 12 yards to the UVA06 fumbled by #4 B.Kemp at 4-7 ILL42
 - UVA06 forced by #30 S.Brown recovered by ILL #2 M.Bailey at UVA00 TOUCHDOWN, clock 05:38.

UVA03 #5 C.Griffin kick attempt good (H: #19 H.Robertson, LS: #39 A.Hall)

Virginia 3, Illinois 7

3 plays, 3 yards, 01:50

#5 C.Griffin kickoff 65 yards to the UVA00, Touchback.

Virginia drive starts at 05:38

1-10 UVA25 (05:38) No Huddle-Shotgun #2 P.Jones rush left for 3 yards gain to the UVA28 (#88 K.Randolph Jr.).

#88 K.Randolph Jr. injured on the play.

- 2-7 UVA28 PENALTY UVA False Start (#65 J.Leech) 5 yards from UVA28 to UVA23. NO PLAY.
- 2-12 UVA23 No Huddle-Shotgun #5 B.Armstrong pass incomplete short left to #3 D.Wicks broken up by #31 D.Witherspoon.

3-12 UVA23 No Huddle-Shotgun #5 B.Armstrong pass incomplete short middle to #99 K.Thompson broken up by #30 S.Brown.

#7 K.Smith injured on the play.

4-12 UVA23 #38 D.Sparks punt 54 yards to the ILL23 #1 I.Williams return 20 yards to the ILL43 (#5 C.Chalmers).

3 plays, -2 yards, 01:07

Illinois drive starts at 04:31

1-10 ILL43 Shotgun #2 C.Brown rush middle for 15 yards gain to the UVA42 (#27 L.Long), 1ST DOWN. R4 #91 J.Camper injured on the play. 1-10 UVA42 Shotgun #2 C.Brown rush left for 3 yards gain to the UVA39 (#27 L.Long). 2-7 P5

UVA39 No Huddle-Shotgun #3 T.Devito pass complete deep left to #42 M.Marchese for 39 yards to the UVA00 TOUCHDOWN, clock 03:35, 1ST DOWN. UVA03 #5 C.Griffin kick attempt good (H: #19 H.Robertson, LS: #39 A.Hall)

Virginia 3, Illinois 14

3 plays, 57 yards, 00:56

#5 C.Griffin kickoff 65 yards to the UVA00, Touchback. Virginia drive starts at 03:35





1-10 UVA25 Shotgun #5 B.Armstrong rush right for 2 yards gain to the UVA27 (#38 I.Darkangelo).

#33 E.Holmes injured on the play.

- 2-8 UVA27 Shotgun #5 B.Armstrong rush middle for 2 yards loss to the UVA25 (#88 K.Randolph Jr.).
- 3-10 UVA25 No Huddle-Shotgun #5 B.Armstrong rush middle for 6 yards gain to the UVA31 (#31 D.Witherspoon).
- 4-4 UVA31 #38 D.Sparks punt 38 yards to the ILL31 #1 I.Williams return 50 yards to the UVA19 (#85 G.Misch) PENALTY ILL Illegal Block in Back (#24 N.Fedanzo) 10 yards from ILL41 to ILL31.

3 plays, 6 yards, 01:56

Illinois drive starts at 01:39

- 1-10 ILL31 Shotgun #3 T.Devito pass complete short left to #82 L.Ford for 9 yards to the ILL40 (#3 A.Johnson; #27 L.Long).
- 2-1 ILL40 PENALTY ILL False Start 5 yards from ILL40 to ILL35. NO PLAY.
- 2-6 ILL35 No Huddle-Shotgun #3 T.Devito pass complete short left to #82 L.Ford for 5 yards to the ILL40 (#0 A.Clary) PENALTY UVA X6 UNS: Unsportsmanlike Conduct (#94 A.Faumui) 15 yards from ILL40 to UVA45, 1ST DOWN.
- 1-10 UVA45 No Huddle-Shotgun #3 T.Devito pass complete deep right to #13 P.Bryant for 43 yards to the UVA02 (#23 F.Cypress II), P7 1ST DOWN.

		Time		1st D	owns		Conve	rsions			
Summary	Score	Poss	R	Р	Х	Т	3rd	4td	Rushing	Passing	Penalties
Virginia	3	07:25	0	0	1	1	0-5	0-0	98	1-6-0-17	3-25
Illinois	14	07:35	2	3	1	6	1-3	0-0	7-51	9-11-1-113	3-30





FIRST QUARTER								UVA				ILL		
Score								3				14		
FIRST DOWNS								1				6		
RUSHES-YARDS (NE	Т)							98				7-51		
PASSING YDS (NET)								17				113		
Passes Cmp-Att-Int								1-6-0				9-11-	1	
TOTAL OFFENSE PL	AYS-YA	RDS						15-9				18-16	4	
Fumble Returns-Yards								1-0				1-0		
Punt Returns-Yards								112				2-30		
Kickoff Returns-Yards								0-0				1-15		
Interception Returns-Y	ards							1-0				0-0		
Punts (Number-Avg)							4	4-43.8				2-42.	5	
Fumbles-Lost								1-1				1-1		
Penalties-Yards								3-25				3-30		
Possession Time								07:25				07:35	5	
Third-Down Conversior	າຣ							0 of 5				1 of 3	3	
Fourth-Down Conversion	ons							0 of 0				0 of ()	
Red-Zone Scores-Char	nces							0-0				1-1		
		VIRG	INIA						ILLIN	IOIS				
Rushing	No.	Gain	Loss	Net	TD L	a Avg	Rushing	No.	Gain	Loss	Net	TD	Lg	Av
Perris Jones	4	22	4	18	0 10		Chase Brown	6	48	0	48	0	15	8.0
Brennan Armstrong	4	8	7	1	0 6	0.2	Tommy Devito	1	3	0	3	0	3	3.0
TEAM	1	0	27	-27	0 0	-27.0								
Passing	C-A-I	١	/ds T	TD	Long	Sack	Passing	C-A	- I	Yds	TD	Long	g	Sack
Brennan Armstrong	1-6-0		17	0	17	1	Tommy Devito	9-11	-1	113	1	43		0
Receiving	TAR	No.	Yards	S YA	с тр	Long	Receiving	TAR	No.	Yards	YA	AC 1	TD	Long
Keytaon Thompson	2	1	17	0	0	17	Luke Ford	4	4	20	ç)	0	9
Dontayvion Wicks	3	0	0	0	0	0	Isaiah Williams	3	2	8	-'	1	0	11
Lavel Davis Jr.	1	0	0	0	0	0	Pat Bryant	1	1	43	3	3	0	43
							Michael Marchese	1	1	39	2	5	1	39
Punting	No.	Yds	Avg	Long	g In2	0 TB	Punting	No.	Yds	Avg	Lor	ng	In20	ТВ
Daniel Sparks	4	175	43.8	54	1	0	Hugh Robertson	2	85	42.5	46	6	0	0
Punt Returns	No.		Yards	т	D	Long	Punt Returns	No.		Yards		TD	L	ong
Billy Kemp	1		-12	()	0	Isaiah Williams	2		30		0		20
Kick Returns	No.		Yards	т	D	Long	Kick Returns	No.		Yards		TD	L	ong
							Peyton Vining	1		15		0		15
Tackles	UA-	A	Total	S	acks	TFL	Tackles	UA	-A	Total	;	Sacks		TFL
Langston Long	4-2		6		0.0	1.0	Keith Randolph Jr.	2-	0	2		0.0		1.0
Antonio Clary	3-0		3		0.0	0.0	Brian Hightower	1-0	0	1		0.0		0.0
Anthony Johnson	1-1		2		0.0	0.0	Devon Witherspoon	1-0	0	1		0.0		0.0
Fentrell Cypress II	2-0		2		0.0	0.0	Isaac Darkangelo	1-0	0	1		0.0		0.0
Qtr Time Scoring F	Play													V-H
•	-													
1st 11:08 UVA - #40	B.Farrel	l 42 yd	I FG, 4-8,	01:41										3-0
1st 11:08 UVA - #40 1st 05:38 ILL - #2 M					Griffin kio	:k), 3-3, 01:5	50							3-0 3-7





Virginia

Illinois

2nd Quarter

UVA02 No Huddle #3 T.Devito pass complete short right to #89 T.Reiman for 2 yards to the UVA00 TOUCHDOWN, clock 14:56. 1-G UVA03 #5 C.Griffin kick attempt good (H: #19 H.Robertson, LS: #39 A.Hall) Virginia 3, Illinois 21. 4 plays, 69 yards, 01:43 #5 C.Griffin kickoff 63 yards to the UVA02 #6 D.Starling return 21 yards to the UVA23 (#34 R.Meed; #28 D.Rosiek). Virginia drive starts at 14:51 1-10 UVA23 Shotgun #5 B.Armstrong rush right for 12 yards gain to the UVA35 (#5 C.Hart Jr.), 1ST DOWN. R1 1-10 UVA35 Shotgun #7 M.Hollins rush right for 0 yards to the UVA35 (#49 S.Coleman; #88 K.Randolph Jr.). 2-10 UVA35 No Huddle-Shotgun #5 B.Armstrong pass incomplete short left to #3 D.Wicks. 3-10 UVA35 No Huddle-Shotgun #5 B.Armstrong pass complete short right to #7 M.Hollins for 5 yards to the UVA40 (#30 S.Brown). 4-5 UVA40 #38 D.Sparks punt 56 yards to the ILL04. 4 plays, 17 yards, 01:35 Illinois drive starts at 13:16 1-10 ILL04 No Huddle-Shotgun #2 C.Brown rush middle for 5 yards gain to the ILL09 (#27 L.Long; #23 F.Cypress II). No Huddle-Shotgun #3 T.Devito pass complete deep right to #1 I.Williams for 11 yards to the ILL20 (#20 J.Sanker), 1ST P8 2-5 ILL09 DOWN 1-10 ILL20 No Huddle-Shotgun #3 T.Devito pass complete deep left to #89 T.Reiman for 12 yards to the ILL32 (#0 A.Clary), 1ST P9 DOWN. 1-10 ILL32 No Huddle-Shotgun #2 C.Brown rush left for 36 yards gain to the UVA32 (#0 A.Clary), 1ST DOWN. R10 1-10 UVA32 No Huddle-Shotgun #1 I.Williams rush right for 1 yard gain to the UVA31 (#0 A.Clary). No Huddle-Shotgun #23 R.Love III rush right for 8 yards gain to the UVA23 (#27 L.Long; #95 D.Davis). 2-9 UVA31 UVA23 No Huddle-Shotgun #23 R.Love III rush right for 6 yards gain to the UVA17 (#20 J.Sanker), 1ST DOWN. R11 3-1 1-10 UVA17 No Huddle-Shotgun #3 T.Devito pass complete deep middle to #13 P.Bryant for 17 yards to the UVA00 fumbled by #13 P.Bryant at UVA01 forced by #20 J.Sanker recovered by UVA #23 F.Cypress II at UVA00 #23 F.Cypress II return 5 yards to the UVA05 (#42 M.Marchese). 8 plays, 96 yards, 03:51 Virginia drive starts at 09:25 1-10 UVA05 No Huddle-Shotgun #5 B.Armstrong pass complete deep left to #1 L.Davis Jr. for 62 yards to the ILL33 (#7 K.Smith), out of P2 bounds, 1ST DOWN. 1-10 ILL33 No Huddle #2 P.Jones rush left for 3 yards gain to the ILL30 (#4 J.Newton). 2-7 ILL30 No Huddle #2 P.Jones rush left for 4 yards gain to the ILL26 (#5 C.Hart Jr.). 3-3 ILL26 No Huddle-Shotgun #5 B.Armstrong pass incomplete short middle to #3 D.Wicks broken up by #8 T.Barnes. 4-3 ILL26 No Huddle-Shotgun #5 B.Armstrong pass complete short left to #99 K.Thompson for 3 yards to the ILL23 (#31 P3 D.Witherspoon), 1ST DOWN. 1-10 ILL23 No Huddle-Shotgun #5 B.Armstrong pass incomplete short left to #3 D.Wicks. No Huddle-Shotgun #7 M.Hollins rush middle for 0 yards to the ILL23 (#48 B.Barnes). 2-10 ILL23 3-10 ILL23 No Huddle-Shotgun #5 B.Armstrong pass incomplete short right to #3 D.Wicks. 4-10 ILL23 #40 B.Farrell field goal attempt from 41 yards NO GOOD (H: #13 J.Rayman, LS: #45 A.Livingston), clock 06:39. 9 plays, 72 yards, 02:46 Illinois drive starts at 06:39 1-10 ILL23 No Huddle-Shotgun #2 C.Brown rush right for 1 yard gain to the ILL24 (#90 J.Carter; #33 J.Ahern). No Huddle-Shotgun #3 T.Devito pass incomplete short right to #11 J.Morris. 2-9 ILL24 ILL24 No Huddle-Shotgun #3 T.Devito rush middle for 1 yard gain to the ILL25 (#82 K.Butler; #15 C.Bennett, Jr.). 3-9 4-8 ILL25 #19 H.Robertson punt 47 yards to the UVA28 fair catch by #4 B.Kemp at UVA28. 3 plays, 2 yards, 01:23 Virginia drive starts at 05:16 1-10 UVA28 No Huddle-Shotgun #20 X.Brown rush middle for 5 yards gain to the UVA33 (#38 I.Darkangelo). UVA33 No Huddle-Shotgun #20 X.Brown rush right for 3 yards gain to the UVA36 (#23 T.Edwards). 2-5 3-2 UVA36 No Huddle-Shotgun #5 B.Armstrong rush left for 0 yards to the UVA36 (#31 D.Witherspoon) UVA36 #38 D.Sparks punt 46 yards to the ILL18 #1 I.Williams return 24 yards to the ILL42 (#41 D.Perry). 4-2 3 plays, 8 yards, 02:01 Illinois drive starts at 03:15 1-10 ILL42 Shotgun #2 C.Brown rush middle for 10 yards gain to the UVA48 (#6 N.Jackson; #33 J.Ahern), 1ST DOWN. R12 1-10 UVA48 No Huddle-Shotgun #2 C.Brown rush middle for 0 yards to the UVA48 (#33 J.Ahern; #6 N.Jackson). 2-10 UVA48 No Huddle-Shotgun #3 T.Devito sacked for loss of 7 yards to the ILL45 (#82 K.Butler), fumble by #3 T.Devito recovered by UVA #90 J.Carter at ILL45, End Of Play. 3 plays, 3 yards, 00:45 Virginia drive starts at 02:30 1-10 ILL45 No Huddle-Shotgun #20 X.Brown rush right for 1 yard gain to the ILL44 (#38 I.Darkangelo; #88 K.Randolph Jr.). ILL44 No Huddle-Shotgun #5 B.Armstrong pass complete short left to #20 X.Brown for 7 yards to the ILL37 (#38 I.Darkangelo). 2-9 ILL37 3-2 No Huddle #7 M.Hollins rush right for 0 yards to the ILL37 (#88 K.Randolph Jr.). (01:03) Timeout by ILL 4-2 ILL37 No Huddle-Shotgun #5 B.Armstrong pass incomplete short left to #3 D.Wicks broken up by #31 D.Witherspoon. 4 plays, 8 yards, 01:32 Illinois drive starts at 00:58 1-10 11 37 Shotgun #2 C.Brown rush left for 4 yards gain to the ILL41 (#82 K.Butler). No Huddle-Shotgun #3 T.Devito sacked for loss of 7 yards to the ILL34 (#15 C.Bennett, Jr.). 2-6 ILL41 2 plays, -3 yards, 00:58 Time 1st Downs Conversions Summary Score Poss R Ρ Х т 3rd 4td Rushing Passing Penalties



0-5

1-2

1-2

0-0

10-28

12-58

4-9-0-77

4-5-0-42

0-0

0-0

3

5

2

2

0

1

3

07:59

07:01

0

7







SECOND QUARTER									UVA				ILL		
Score									0				7		
FIRST DOWNS									3				5		
RUSHES-YARDS (NE	Т)								10-28				12-58	3	
PASSING YDS (NET)									77				42		
Passes Cmp-Att-Int									4-9-0				4-5-0)	
TOTAL OFFENSE PL	AYS-YAR	RDS							19-105				17-10	0	
Fumble Returns-Yards									1-5				0-0		
Punt Returns-Yards									0-0				1-24		
Kickoff Returns-Yards									1-21				0-0		
Interception Returns-Y	ards								0-0				0-0		
Punts (Number-Avg)								:	2-51.0				1-47.	0	
Fumbles-Lost									0-0				2-2		
Penalties-Yards									0-0				0-0		
Possession Time									07:59				07:0	1	
Third-Down Conversior	ıs								0 of 5				1 of 2		
Fourth-Down Conversion	ons								1 of 2				0 of (0	
Red-Zone Scores-Char	nces								0-0				0-1		
	,	VIRG	ΙΝΙΑ							ILLIN	IOIS				
Rushing		Gain	Loss	Net	TD	Lg	Avg	Rushing	No.	Gain	Loss	Net	TD	Lg	Av
Brennan Armstrong	2	12	0	12	0	12	6.0	Chase Brown	6	56	0	56	0	36	9.3
Xavier Brown	3	9	0	9	0	5	3.0	Reggie Love III	2	14	0	14	0	8	7.0
Perris Jones	2	7	0	7	0	4	3.5	Isaiah Williams	1	1	0	1	0	1	1.0
Mike Hollins	3	0	0	0	0	0	0.0	Tommy Devito	3	1	14	-13	0	1	-4.
Passing	C-A-I	Y	′ds 1	D	Long	1	Sack	Passing	C-A-	۱ ۱	/ds 1	D	Long	3	Sack
Brennan Armstrong	4-9-0		77	0	62	-	0	Tommy Devito	4-5-0)	42	1	17		2
Receiving	TAR	No.	Yards	YA	C .	TD	Long	Receiving	TAR	No.	Yards	YA	C	TD	Long
Lavel Davis Jr.	1	1	62	32	2	0	62	Tip Reiman	2	2	14	6		1	12
Xavier Brown	1	1	7	5		0	7	Pat Bryant	1	1	17	7		0	17
Mike Hollins	1	1	5	7		0	5	Isaiah Williams	1	1	11	12	2	0	11
Keytaon Thompson	1	1	3	0		0	3	Jonah Morris	1	0	0	0		0	0
Punting	No.	Yds	Avg	Lon	g	In20	тв	Punting	No.	Yds	Avg	Lon	g	In20	TE
Daniel Sparks	2	102	51.0	56	<u> </u>	1	0	Hugh Robertson	1	47	47.0	47	<u> </u>	0	0
Punt Returns	No.		Yards	٦	D	L	.ong	Punt Returns	No.		Yards	٦	D	L	ong
								Isaiah Williams	1		24		0		24
Kick Returns	No.		Yards	٦	D	L	ong	Kick Returns	No.		Yards	٦	D	L	ong
Demick Starling	1		21		0		21								
Tackles	UA-A	۱	Total	5	Sacks		TFL	Tackles	UA-	Α	Total	5	Sacks		TFL
Antonio Clary	3-0		3		0.0		0.0	Isaac Darkangelo	2-1		3		0.0		0.0
Jonas Sanker	3-0		3		0.0		0.0	Keith Randolph Jr.	1-2	2	3		0.0		0.0
Josh Ahern	0-3		3		0.0		0.0	Calvin Hart Jr.	2-0		2		0.0		0.0
Kanaana Dudlar	2-1		3		1.0		1.0	Devon Witherspoon	2-0)	2		0.0		0.0
Kameron Butler	21		0		1.0		1.0	Devoir witherspoor	= •		_		0.0		





3rd Quarter #5 C.Griffin kickoff 65 yards to the UVA00, Touchback.

	#3 d. c. rinin kickon 65 yards to the OVA00, Touchback.	
	nia drive starts at 15:00	
1-10	UVA25 Shotgun #5 B.Armstrong pass complete short left to #99 K.Thompson for 2 yards to the UVA27 (#31 D.Witherspoon).	
2-8	UVA27 No Huddle-Shotgun #2 P.Jones rush middle for 1 yard gain to the UVA28 (#49 S.Coleman).	
3-7	UVA28 No Huddle-Shotgun #5 B.Armstrong pass complete short left to #7 M.Hollins for 0 yards to the UVA28 PENALTY UVA	
	Holding (#68 L.Taylor) 10 yards from UVA28 to UVA18. NO PLAY.	
3-17	UVA18 No Huddle-Shotgun #5 B.Armstrong pass complete short left to #7 M.Hollins for 8 yards to the UVA26 (#30 S.Brown).	
4-9	UVA26 #40 B.Farrell punt 22 yards to the UVA48, out of bounds at UVA48.	
4-3	3 plays. 1 yards. 01:59	
Illino	is drive starts at 13:01	
	UVA48 Shotgun #2 C.Brown rush right for 2 yards gain to the UVA46 (#94 A.Faumui).	
	UVA48 Sholgun #2 C.Brown rush right for 2 yards gain to the UVA46 (#94 A.F.aunul).	
2-8	UVA46 No Huddle-Shotgun #2 C.Brown rush middle for 2 yards gain to the UVA44 (#6 N.Jackson).	
3-6	UVA44 No Huddle-Shotgun #3 T.Devito rush right for 4 yards gain to the UVA40 (#10 B.Smiley III).	
4-2	UVA40 No Huddle #2 C.Brown rush right for 5 yards gain to the UVA35 (#3 A.Johnson), 1ST DOWN.	R13
	UVA35 No Huddle-Shotgun #3 T.Devito rush left for 6 yards gain to the UVA29 (#15 C.Bennett, Jr.).	
	UVA29 No Huddle-Shotgun #2 C.Brown rush left for 13 yards gain to the UVA16 (#23 F.Cypress II), 1ST DOWN.	R14
1-10	UVA16 No Huddle-Shotgun #2 C.Brown rush left for 3 yards gain to the UVA13 (#27 L.Long).	
2-7	UVA13 No Huddle-Shotgun #3 T.Devito pass incomplete short right to #14 C.Washington broken up by #0 A.Clary.	
3-7	UVA13 No Huddle-Shotgun #3 T.Devito pass incomplete short left to #42 M.Marchese.	
4-7	UVA13 #5 C.Griffin field goal attempt from 31 yards NO GOOD (H: #19 H.Robertson, LS: #39 A.Hall), clock 08:27.	
	10 plays. 35 yards. 04:34	
Virai	nia drive starts at 08:27	
	UVA20 No Huddle-Shotgun #20 X.Brown rush left for 0 yards to the UVA20 (#31 D.Witherspoon).	
	UVA20 No Huddle-Shotgun #5 B.Armstrong pass complete short left to #3 D.Wicks for 5 yards to the UVA25 (#31 D.Witherspoon).	
	D.Witherspoon injured on the play.	
	UVA25 No Huddle-Shotgun #5 B.Armstrong pass incomplete short right to #1 L.Davis Jr	
1-5	UVA25 #40 B.Farrell punt 32 yards to the ILL43 #1 I.Williams return 3 yards to the ILL46 (#85 G.Misch).	
	J. Ahern injured on the play.	
#00 0	3 plays, 5 yards, 01:16	
Illino	is drive starts at 07:11	
	ILL46 Shotgun #2 C.Brown rush right for 5 yards gain to the UVA49 (#1 P.Akere; #7 J.Jackson).	
		DIE
2-5	UVA49 Shotgun #2 C.Brown rush left for 6 yards gain to the UVA43 (#20 J.Sanker), 1ST DOWN.	R15
	UVA43 No Huddle-Shotgun #2 C.Brown rush left for 6 yards gain to the UVA37 (#27 L.Long).	
	UVA37 No Huddle-Shotgun #23 R.Love III rush middle for 0 yards to the UVA37 (#90 J.Carter).	-
3-4		P16
	UVA29, 1ST DOWN.	
1-10	UVA29 No Huddle-Shotgun #3 T.Devito pass complete deep right to #14 C.Washington for 24 yards to the UVA05 (#3 A.Johnson),	P17
	1ST DOWN.	
1-G	UVA05 No Huddle-Shotgun #3 T.Devito pass incomplete short middle to #1 I.Williams broken up by #3 A.Johnson.	
2-G	UVA05 Shotgun #3 T.Devito pass incomplete short right to #89 T.Reiman.	
	UVA05 No Huddle-Shotgun #3 T.Devito pass incomplete short right to #14 C.Washington QB hurried by #7 J.Jackson.	
	Brown, #13 P.Bryant injured on the play.	
4-G	UVA05 #5 C.Griffin field goal attempt from 23 yards GOOD (H: #19 H.Robertson, LS: #39 A.Hall), clock 03:32.	
	Virginia 3, Illinois 24.	
	10 plays, 49 yards, 03:39	1
	#5 C.Griffin kickoff 65 yards to the UVA00, Touchback.	
Virai	nia drive starts at 03:32	

Virginia drive starts at 03:32

1-10 UVA25 No Huddle-Shotgun #5 B.Armstrong sacked for loss of 4 yards to the UVA21 (#4 J.Newton).

2-14 UVA21 No Huddle-Shotgun #5 B.Armstrong pass complete short left to #1 L.Davis Jr. for 5 yards to the UVA26 (#38 I.Darkangelo; #5 C.Hart Jr.).

3-9 UVA26 No Huddle-Shotgun #5 B.Armstrong sacked for loss of 11 yards to the UVA15 (#17 G.Jacas).
4-20 UVA15 #40 B.Farrell punt 36 yards to the ILL49 fair catch by #1 I.Williams at ILL49.

3 plays, -10 yards, 02:12

Illinois drive starts at 01:20

1-10 ILL49 No Huddle-Shotgun #23 R.Love III rush middle for 5 yards gain to the UVA46 (#27 L.Long).

2-5 UVA46 No Huddle-Shotgun #23 R.Love III rush right for 2 yards gain to the UVA44 (#19 O.Agunloye).

		Time		1st D	owns		Conve	ersions			
Summary	Score	Poss	R	Р	Х	Т	3rd	4td	Rushing	Passing	Penalties
Virginia	0	05:27	0	0	0	0	0-3	0-0	414	4-5-0-20	1-10
Illinois	3	09:33	3	2	0	5	1-4	1-1	13-59	2-7-0-32	0-0





0-3

THIRD QUARTER UVA ILL Score 0 3 FIRST DOWNS 0 5 RUSHES-YARDS (NET) 414 13-59 PASSING YDS (NET) 20 32 Passes Cmp-Att-Int 4-5-0 2-7-0	
FIRST DOWNS 0 5 RUSHES-YARDS (NET) 414 13-59 PASSING YDS (NET) 20 32	
RUSHES-YARDS (NET) 414 13-59 PASSING YDS (NET) 20 32	
PASSING YDS (NET) 20 32	
Passes Cmp-Att-Int 4-5-0 2-7-0	
TOTAL OFFENSE PLAYS-YARDS 9-6 20-91	
Fumble Returns-Yards0-00-0	
Punt Returns-Yards 0-0 1-3	
Kickoff Returns-Yards 0-0 0-0	
Interception Returns-Yards 0-0 0-0	
Punts (Number-Avg) 3-30.0 0-0.0	
Fumbles-Lost 0-0 0-0	
Penalties-Yards 1-10 0-0	
Possession Time 05:27 09:33	
Third-Down Conversions 0 of 3 1 of 4	
Fourth-Down Conversions 0 of 0 1 of 1	
Red-Zone Scores-Chances0-01-2	
VIRGINIA ILLINOIS	
Rushing No. Gain Loss Net TD Lg Avg Rushing No. Gain Loss Net TD	Lg Avg
Perris Jones 1 1 0 1 0 1 1.0 Chase Brown 8 42 0 42 0	13 5.2
Xavier Brown 1 0 0 0 0.0 Tommy Devito 2 10 0 10 0	6 5.0
Brennan Armstrong 2 0 15 -15 0 -7.5 Reggie Love III 3 7 0 7 0	5 2.3
Passing C-A-I Yds TD Long Sack Passing C-A-I Yds TD Long	Sack
Brennan Armstrong 4-5-0 20 0 8 2 Tommy Devito 2-7-0 32 0 24	0
Receiving TAR No. Yards YAC TD Long Receiving TAR No. Yards YAC T	D Long
Mike Hollins 1 1 8 10 0 8 Casey Washington 3 1 24 11 0) 24
Dontayvion Wicks 1 1 5 0 0 5 Brian Hightower 1 1 8 1 0	8 (
Lavel Davis Jr. 2 1 5 1 0 5 Michael Marchese 1 0 <th< td=""><td>0 0</td></th<>	0 0
Keytaon Thompson 1 1 2 1 0 2 Isaiah Williams 1 0 <th< td=""><td>0 0</td></th<>	0 0
	n20 TB
Punting No. Yds Avg Long In20 TB Punting No. Yds Avg Long I	Long
PuntingNo.YdsAvgLongIn20TBBrendan Farrell39030.03600	Long 3
PuntingNo.YdsAvgLongIn20TBBrendan Farrell39030.03600Punt ReturnsNo.YardsTDLongPunt ReturnsNo.YardsTD	v
PuntingNo.YdsAvgLongIn20TBBrendan Farrell39030.03600Punt ReturnsNo.YardsTDLongIsaiah Williams130	3
PuntingNo.YdsAvgLongIn20TBBrendan Farrell39030.03600Punt ReturnsNo.YardsTDLongPunt ReturnsNo.YardsTDKick ReturnsNo.YardsTDLongKick ReturnsNo.YardsTD	3 Long
PuntingNo.YdsAvgLongIn20TBBrendan Farrell39030.03600Punt ReturnsNo.YardsTDLongKick ReturnsNo.YardsTDLongTacklesUA-ATotalSacksTFL	3 Long TFL
PuntingNo.YdsAvgLongIn20TBBrendan Farrell39030.03600Punt ReturnsNo.YardsTDLongKick ReturnsNo.YardsTDLongKick ReturnsNo.YardsTDLongTacklesUA-ATotalSacksTFLLangston Long3-030.00.0	3 Long TFL 0.0
PuntingNo.YdsAvgLongIn20TBBrendan Farrell39030.03600Punt ReturnsNo.YardsTDLongKick ReturnsNo.YardsTDLongKick ReturnsNo.YardsTDLongTacklesUA-ATotalSacksTFLLangston Long3-030.00.0Anthony Johnson2-020.00.0	3 Long TFL 0.0 0.0

3rd 03:32 ILL - #5 C.Griffin 23 yd FG, 10-49, 03:39





4th Quarter

- 3-3 UVA44 No Huddle-Shotgun #23 R.Love III rush middle for 9 yards gain to the UVA35 (#6 N.Jackson), 1ST DOWN.
- 1-10 UVA35 No Huddle-Shotgun #22 C.Hayden rush middle for 3 yards gain to the UVA32 (#82 K.Butler; #7 J.Jackson).
- 2-7 UVA32 No Huddle-Shotgun #3 T.Devito pass complete short right to #42 M.Marchese for 4 yards to the UVA28 (#27 L.Long).
- 3-3 UVA28 No Huddle-Shotgun #22 C.Hayden rush middle for 1 yard gain to the UVA27 (#6 N.Jackson; #90 J.Carter).
- 4-2 UVA27 #5 C.Griffin field goal attempt from 45 yards NO GOOD (H: #19 H.Robertson, LS: #39 A.Hall), clock 12:23.
 - 7 plays, 24 yards, 03:57

Virginia drive starts at 12:23

- 1-10 UVA27 No Huddle-Shotgun #5 B.Armstrong pass incomplete short right to #3 D.Wicks.
- 2-10 UVA27 No Huddle-Shotgun #5 B.Armstrong pass incomplete short left to #3 D.Wicks PENALTY ILL Personal Foul (#8 T.Barnes) 15 X4 yards from UVA27 to UVA42, 1ST DOWN. NO PLAY.
- 1-10 UVA42 No Huddle-Shotgun #7 M.Hollins rush right for 15 yards gain to the ILL43 (#21 J.Martin), 1ST DOWN.
- 1-10 ILL43 No Huddle-Shotgun #5 B.Armstrong pass incomplete short left to #85 G.Misch QB hurried by #88 K.Randolph Jr.. (11:29) Timeout by UVA.
- 2-10 ILL43 No Huddle-Shotgun #5 B.Armstrong pass complete short middle to #99 K.Thompson for 9 yards to the ILL34 (#9 T.Rooks).
 3-1 ILL34 No Huddle-Shotgun #5 B.Armstrong pass incomplete short left to #6 D.Starling broken up by #9 T.Rooks QB hurried by #88
- K.Randolph Jr.
- 4-1 ILL34 PENALTY UVA False Start (#51 T.Furnish) 5 yards from ILL34 to ILL39. NO PLAY.
- 4-6 ILL39 No Huddle-Shotgun #5 B.Armstrong pass intercepted by #2 M.Bailey at ILL24 broken up by #10 T.Nicholson QB hurried by #39 K.Odeluga, End Of Play.
 6 plays, 34 yards, 01:26

Illinois drive starts at 10:57

- 1-10 ILL24 Shotgun #23 R.Love III rush right for 0 yards to the ILL24, End Of Play PENALTY ILL Illegal Block in Back (#78 I.Adams) 10 yards from ILL24 to ILL14. NO PLAY.
- 1-20 ILL14 No Huddle-Shotgun #23 R.Love III rush right for 2 yards loss to the ILL12 (#94 A.Faumui).
- 2-22 ILL12 No Huddle-Shotgun #3 T.Devito rush middle for 18 yards gain to the ILL30 (#3 A.Johnson).
- #14 C.Washington injured on the play.
- 3-4 ILL30 No Huddle-Shotgun #3 T.Devito pass complete short left to #7 B.Hightower for 5 yards to the ILL35 (#3 A.Johnson), 1ST P19 DOWN.
- 1-10 ILL35 No Huddle-Shotgun #22 C.Hayden rush middle for 3 yards gain to the ILL38 (#27 L.Long; #15 C.Bennett, Jr.).
- 2-7 ILL38 No Huddle-Shotgun #22 C.Hayden rush middle for 2 yards gain to the ILL40 (#15 C.Bennett, Jr.; #90 J.Carter).
- 3-5 ILL40 No Huddle-Shotgun #3 T.Devito sacked for loss of 9 yards to the ILL31 (#6 N.Jackson).
- 4-14 ILL31 #19 H.Robertson punt 45 yards to the UVA24 fair catch by #4 B.Kemp at UVA24.
 - 6 plays, 7 yards, 04:30

Virginia drive starts at 06:27

- 1-10 UVA24 No Huddle-Shotgun #5 B.Armstrong rush left for 12 yards gain to the UVA36, out of bounds at UVA36, 1ST DOWN.
- 1-10 UVA36 No Huddle-Shotgun #5 B.Armstrong sacked for loss of 7 yards to the UVA29 (#88 K.Randolph Jr.).
- 2-17 UVA29 No Huddle-Shotgun #5 B.Armstrong pass complete deep left to #3 D.Wicks for 18 yards to the UVA47 (#30 S.Brown), 1ST P7 DOWN.
- 1-10 UVA47 No Huddle-Shotgun #5 B.Armstrong pass complete deep right to #99 K.Thompson for 31 yards to the ILL22 (#21 J.Martin; P8 #7 K.Smith), 1ST DOWN.
- 1-10 ILL22 No Huddle-Shotgun #5 B.Armstrong pass incomplete short left to #3 D.Wicks.
- 2-10 ILL22 No Huddle-Shotgun #5 B.Armstrong pass intercepted by #7 K.Smith at ILL04 QB hurried by #28 D.Rosiek #7 K.Smith return 0 yards to the ILL04, End Of Play PENALTY ILL Personal Foul (#31 D.Witherspoon) 2 yards from ILL04 to ILL02.
 - 6 plays, 54 yards, 02:08

Illinois drive starts at 04:19

- 1-10 ILL02 PENALTY ILL False Start 1 yard from ILL02 to ILL01. NO PLAY.
- 1-11 ILL01 PENALTY ILL False Start (#42 M.Marchese). NO PLAY.
- 1-11 ILL01 No Huddle-Shotgun #3 T.Devito rush middle for 3 yards gain to the ILL04 (#1 P.Akere; #6 N.Jackson).
- 2-8 ILL04 No Huddle-Shotgun #23 R.Love III rush middle for 4 yards gain to the ILL08 (#0 A.Clary).
- (03:26) Timeout by UVA. 3-4 III 08 No Huddle-Shotgun #23 B.Love III rush right for 1 yard gain to the II L 09 (#33 J.A
- 3-4 ILL08 No Huddle-Shotgun #23 R.Love III rush right for 1 yard gain to the ILL09 (#33 J.Ahern).
 4-3 ILL09 #19 H.Robertson punt 33 yards to the ILL42 fair catch by #4 B.Kemp at ILL42.
 - *3 plays, 7 yards, 01:39*

Virginia drive starts at 02:40

1-10 ILL42 No Huddle-Shotgun #5 B.Armstrong pass complete short left to #85 G.Misch for 8 yards to the ILL34 (#31 D.Witherspoon).

- 2-2 ILL34 No Huddle-Shotgun #5 B.Armstrong sacked for loss of 12 yards to the ILL46 (#17 G.Jacas).
- (02:11) Timeout by UVA.
- 3-14 ILL46 No Huddle-Shotgun #16 J.Woolfolk pass incomplete short left to #3 D.Wicks PENALTY ILL Holding (#21 J.Martin) 10 yards X9 from ILL46 to ILL36, 1ST DOWN. NO PLAY.
- 1-10 ILL36 No Huddle-Shotgun #16 J.Woolfolk pass incomplete short right to #3 D.Wicks broken up by #39 K.Odeluga.
- 2-10 ILL36 No Huddle-Shotgun #16 J.Woolfolk rush left for 31 yards gain to the ILL05 (#7 K.Smith), out of bounds, 1ST DOWN. R10 1-G ILL05 No Huddle-Shotgun #16 J.Woolfolk pass incomplete short middle to #6 D.Starling PENALTY ILL Pass Interference (#31 X11
- D.Witherspoon) 3 yards from ILL05 to ILL02, 1ST DOWN. NO PLAY.
- 1-G ILL02 No Huddle-Shotgun #7 M.Hollins rush right for 3 yards loss to the ILL05 (#88 K.Randolph Jr.; #39 K.Odeluga).
- 2-G ILL05 No Huddle-Shotgun #16 J.Woolfolk pass incomplete short left to #1 L.Davis Jr. broken up by #31 D.Witherspoon.
- 3-G ILL05 No Huddle-Shotgun #5 B.Armstrong pass incomplete short right to #1 L.Davis Jr. broken up by #21 J.Martin.
- 4-G ILL05 No Huddle-Shotgun #5 B.Armstrong pass incomplete short middle to #3 D.Wicks.

8 plays, 37 yards, 01:44

Illinois drive starts at 00:56

- 1-10 ILL05 Kneel down by Illinois at ILL03 for loss of 2 yards.
- 2-12 ILL03 Kneel down by Illinois at ILL02 for loss of 1 yards.

2 plays, -3 yards, 00:56

```
Time
```

1st Downs

Conversions

R5

R18



Summary	Score	Poss	R	Р	х	т	3rd	4td	Rushing	Passing	Penalties
Virginia	0	05:18	3	2	3	8	0-2	0-2	6-36	4-14-2-66	1-5
Illinois	0	09:42	1	1	0	2	2-5	0-0	13-30	2-2-0-9	7-41





FOURTH QUARTER									UVA				ILL			
Score									0				0			
FIRST DOWNS									8				2			
RUSHES-YARDS (NE	T)							6-36					13-30			
PASSING YDS (NET)								66					9			
Passes Cmp-Att-Int								4-14-2				2-2-0				
TOTAL OFFENSE PL	AYS-YA	RDS					:	20-102					15-39			
Fumble Returns-Yards									0-0				0-0			
Punt Returns-Yards									0-0				0-0			
Kickoff Returns-Yards									0-0				0-0			
Interception Returns-Y	ards								0-0				2-0			
Punts (Number-Avg)									0-0.0				2-39.0)		
Fumbles-Lost									0-0				0-0			
Penalties-Yards									1-5				7-41			
Possession Time								05:18					09:42			
Third-Down Conversion		0 of 2					2 of 5									
Fourth-Down Conversi	ons								0 of 2				0 of 0			
Red-Zone Scores-Cha	nces								0-1				0-0			
	VIRGINIA								ILLINOIS							
Rushing	No.	Gain	Loss	Net	TD	Lg	Avg	Rushing	No.	Gain	Loss	Net	TD	Lg	Avg	
Jay Woolfolk	1	31	0	31	0	31	31.0	Reggie Love III	4	14	2	12	0	9	3.0	
Mike Hollins	2	15	3	12	0	15	6.0	Tommy Devito	3	21	9	12	0	18	4.0	
Brennan Armstrong	3	12	19	-7	0	12	-2.3	Chase Hayden	4	9	0	9	0	3	2.2	
								TEAM	2	0	3	-3	0	0	-1.5	
Passing	C-A-I		Yds	TD Lo		ng	Sack	Passing	C-A-I	Y	′ds 1	D	Long		Sack	
Brennan Armstrong	4-12	-2	66	0	31		2	Tommy Devito	2-2-0		9	0	5		1	
Jay Woolfolk	0-2-0		0	0		0 0										
Receiving	TAR	No.	Yards	s Y	AC	TD	Long	Receiving	TAR	No.	Yards	YA		ГD	Long	
Keytaon Thompson	2	2	40	1	9	0	31	Brian Hightower	1	1	5	()	0	5	
Dontayvion Wicks	licks 5 1		18	1		0 18		Michael Marchese	1	1	4	4		0	4	
Grant Misch	2	1	8		2	0	8									
Demick Starling	1	0	0		0	0	0									
Punting	No.	Yds	Avg	Lo	ng	In20	тв	Punting	No.	Yds	Avg	Lor	ng	In20	тв	
								Hugh Robertson	2	78	39.0	45	5	0	0	
Punt Returns	No.		Yards		TD		.ong	Punt Returns	Punt Returns No.		Yards		TD	Long		
Kick Returns	urns No. Yards		Yards	TD		L	.ong	Kick Returns	No.		Yards		TD		ong	
Tackles	UA-A		Total Sa		Sacks	cks TFL		Tackles	UA-/	UA-A		Sack		s TFL		
Nick Jackson	ick Jackson 2-2		4 1.0		1.0	1.0		Jartavius Martin	1-1		2		0.0		0.0	
Anthony Johnson 2-0)	2	2 0.0		0.0		Keith Randolph Jr.	1-1		2		1.0		1.5	
Chico Bennett, Jr. 0-2		2	2	0.0			0.0	Kendall Smith	1-1				0.0			
Jahmeer Carter 0-2			2	0.0			0.0	Devon Witherspoon	1-0		1					
Qtr Time Scoring F															V-H	





SCORE BY QUARTERS

Team	1st	2nd	3rd	4th	Total
Old Dominion	0	7	0	7	14
Virginia	7	3	0	6	16

SCORING SUMMARY

Qtr	Time	Scoring Play	V-H
1st	03:13	UVA - #7 M.Hollins 1 yd rush (#40 B.Farrell kick), 7-77, 02:29	0-7
2nd	10:23	UVA - #40 B.Farrell 26 yd FG, 7-41, 02:19	0-10
2nd	00:19	ODU - #0 A.Jennings 29 yd pass from #11 H.Wolff (#92 E.Sanchez kick), 6-64, 00:32	7-10
4th	08:37	UVA - #40 B.Farrell 30 yd FG, 11-46, 05:09	7-13
4th	01:01	ODU - #80 Z.Kuntz 18 yd pass from #11 H.Wolff (#92 E.Sanchez kick), 11-80, 02:06	14-13
4th	00:00	UVA - #40 B.Farrell 26 yd FG, 6-56, 01:01	14-16

TIME DETAILS

Kickoff time: 02:03 PM End of Game: 05:31 PM Total elapsed: 03:27

OFFICIALS

Referee: Gary Patterson Umpire: Nick Pergine Linesman: Brian Perry Line judge: Brian Sakowski Back judge: Pat Ryan Field judge: Harry Tyson Side judge: Jamal Shears Center judge: Tee Jones Replay Official: Michaelj Webster

WEATHER

Weather: Sunny





Date: Sep 17, 2022 Site: Charlottesville, Virginia Stadium: Scott Stadium Attendance: 40556

FULL GAME

OLD DOMINION

RUSHING		I	No.	G	ain	Loss	Net	TC) L <u>(</u>	J	Avg
Blake Watson			21	-	79	9	70	0	20)	3.3
Tariq Sims			5		17	0	17	0	9		3.4
Isiah Paige			1		11	0	11	0	1.	1	11.0
Isaiah Spencer			1		6	0	6	0	6		6.0
Keshawn Wicks			1		1	0	1	0	1		1.0
Hayden Wolff			3		0	16	-16	0	0		-5.3
	Total	s:	32	1	14	25	89	0	20)	2.8
PASSING		-	C	-A	-1	Yds	TD	L	ong	S	ack
Hayden Wolff			23	-37	7-0	235	2		29		3
	Tota	als:	23	-37	7-0	235	2		29		3
RECEIVING			TA	R	No.	Yard	s Y	AC	TD	L	ong
Ali Jennings			9		7	97		17	1		29
Zack Kuntz			10)	6	83	:	21	1		22
Tariq Sims			3		3	12	:	29	0		6
Javon Harvey			2		2	20		13	0		16
Ahmarian Granger			2		2	7		1	0		5
Isaiah Spencer			2		1	7		2	0		7
Jordan Bly			3		1	5		2	0		5
Isiah Paige			4		1	4		1	0		4
Donta Anthony			1		0	0		0	0		0
	Tota	als:	36	5	23	235		B6	2		29
PUNTING			No	•	Yds	Avg	Lo	ng	In2	0	тв
Ethan Duane			8		331	41.4	. 4	17	3		1
	Tota	als:	8		331	41.4	4	17	3		1
RETURNS		Pur	nt			Kicko	ff		Inter	се	pt
	No	Yd	s L	g	No	Yds	Lg	No	o Yo	s	Lg
Damion Charity	1	-3	(0	0	0	0	0	()	0
Isiah Paige	1	10	1	0	0	0	0	0	()	0
LaMareon James	0	0	_)	1	28	28	0)	0
Totals:	2	7	1	0	1	28	28	0	()	0
FIELD GOALS			Q	tr	1	Time	Di	st	R	es	ult

No.

3

Rush

0

0

70

17

Yards

195

Rcv

97

83

0

12

Avg

65.0

0

0 0

0

0 0

KR PR

0

0

0

0

ΤВ

2

IR

0

0

ΟВ

0

Total

97

83

70

29

VIRGINIA

RUSHING		No.	Gain	Loss	Net	TD	Lg	Avg
Xavier Brown		9	90	2	88	0	38	9.8
Perris Jones		11	56	0	56	0	15	5.1
Brennan Armstrong		14	76	22	54	0	17	3.9
Mike Hollins		8	30	1	29	1	10	3.6
Cody Brown		2	4	0	4	0	2	2.0
TEAM		1	0	2	-2	0	0	-2.0
	Totals:	45	256	27	229	1	38	5.1
PASSING		С	-A-I	Yds	TD	Lo	ng	Sack
Brennan Armstrong		20	-37-0	284	0	4	5	2
	Totals:	20-	-37-0	284	0	4	5	2
RECEIVING		TAI	R No.	Yard	s Y/	AC 1	TD	Long
Keytaon Thompson		12	9	118	5	6	0	45
Dontayvion Wicks		12	4	85	1	6	0	28
Grant Misch		5	4	33	(6	0	16
Lavel Davis Jr.		6	2	47	2	4	0	30
Xavier Brown		1	1	1		1	0	1
Mike Hollins		1	0	0	()	0	0
	Totals:	37	20	284	10	03	0	45

PUNTING			No.	Yds	Avg	Lo	ng	In20	тв	
Daniel Sparks			4	148	37.0	4	0 2		0	
	Tot	als:	4	148	37.0	4	0	2	0	
RETURNS	Punt			I	Kickof	f	Intercept			
	No	Yds	Lg	No	Yds	Lg	No	Yds	Lg	
Ethan Davies	2	10	10	0	0	0	0	0	0	
Demick Starling	0	0	0	1	37	37	0	0	0	
Totals:	2	10	10	1	37	37	0	0	0	

FIELD GOALS	Qtr	Tim	e	Dist	Re	sult
Brendan Farrell	2nd	10:2	3	26	G	DOD
Brendan Farrell	4th	08:3	7	30	G	DOD
Brendan Farrell	4th	03:0	7	36	MIS	SED
Brendan Farrell	4th	00:0	0	26	G	DOD
KICKOFFS	No.	Yard	s	Avg	ΤВ	OB
Brendan Farrell	4	260		65.0	3	0
ALL-PURPOSE	Rush	Rcv	KR	PR	IR	Total
Keytaon Thompson	0	118	0	0	0	118
Xavier Brown	88	1	0	0	0	89
Dontayvion Wicks	0	85	0	0	0	85
Perris Jones	56	0	0	0	0	56

Tariq Sims
FUMBLES

Dominik Soos

Ali Jennings

Zack Kuntz

Blake Watson

Old Dominion - Damion Charity 1-1,Blake Watson 1-0 Virginia - Mike Hollins 1-1,Brennan Armstrong 2-2

KICKOFFS

ALL-PURPOSE





FULL GAME	ODU	UVA
FIRST DOWNS	20	26
Rushing	5	12
Passing	13	11
Penalty	2	3
NET YARDS RUSHING	89	229
Rushing Attempts	32	45
Average Per Rush	2.8	5.1
Rushing Touchdowns	0	1
Yards Gained Rushing	114	256
Yards Lost Rushing	25	27
NET YARDS PASSING	235	284
Completions-Attempts-Int	23-37-0	20-37-0
Average Per Attempt	6.4	7.7
Average Per Completion	10.2	14.2
Passing Touchdowns	2	0
TOTAL OFFENSE YARDS	324	513
Total offense plays	69	82
Average Gain Per Play	4.7	6.3
Fumbles: Number-Lost	2-1	3-3
Penalties: Number-Yards	8-75	8-80
PUNTS-YARDS	8-331	4-148
Average Yards Per Punt	41.4	37.0
Net Yards Per Punt	37.6	35.2
Inside 20	3	2
50+ Yards	0	0
Touchbacks	1	0
Fair catch	3	1
KICKOFF-YARDS	3-195	4-260
Average Yards Per Kickoff	65.0	65.0
Net Yards Per Kickoff	36	39.2
Touchbacks	2	3
Fair Catch Yards	0	0
Punt returns: Number-Yards-TD	2-7-0	2-10-0
Average Per Return	3.5	5.0
Kickoff returns: Number-Yds-TD	1-28-0	1-37-0
Average Per Return	28.0	37.0
nterceptions: Number-Yds-TD	0-0-0	0-0-0
Fumble Returns: Number-Yds-TD	1-10-0	0-0-0
Viscellaneous Yards	0	0
Possession Time	26:28	33:32
1st Quarter	07:54	07:06
2nd Quarter	04:49	10:11
3rd Quarter	09:13	05:47
4th Quarter	04:32	10:28
Third-Down Conversions	4-15	7-16
Fourth-Down Conversions	1-2	1-1
Red-Zone Scores-Chances	1-1	4-7
Touchdowns	1-1	1-7
Field goals	0-1	3-7
Sacks By: Number-Yards	2-20	3-16
PAT Kicks	2-20	1-1
2Pts Conversions	0-0	0-0
Field Goals	0-0	3-4
Points off Turnover	7	3





FULL GAME OLD DOMINION

# Name	Solo	Ast	Total	Sacks-Yds	TFL-Yds	FF	FR-Yds	Int-Yds	BrUp	Blks	QBH
42 Jason Henderson	6	6	12	0.0-0	1.0-2	0	0-0	0-0	0	0	0
1 R'Tarriun Johnson	5	3	8	0.0-0	0.0-0	0	0-0	0-0	0	0	0
13 Terry Jones	5	2	7	0.0-0	0.0-0	0	0-0	0-0	0	0	0
8 Ryan Henry	4	3	7	1.0-10	1.0-10	1	0-0	0-0	0	0	0
6 Tre Hawkins	4	3	7	0.0-0	0.0-0	0	1-0	0-0	1	0	0
3 Robert Kennedy	5	0	5	0.0-0	0.0-0	1	0-0	0-0	0	0	0
45 Denzel Lowry	3	2	5	1.0-10	1.0-10	1	1-0	0-0	0	0	0
7 Shawn Asbury	2	3	5	0.0-0	0.5-1	0	1-10	0-0	0	0	0
20 Tobias Harris	2	1	3	0.0-0	0.0-0	0	0-0	0-0	4	0	0
12 Tahj Ra-El	2	1	3	0.0-0	0.0-0	0	0-0	0-0	0	0	0
11 Deeve Harris	1	2	3	0.0-0	0.5-0	0	0-0	0-0	0	0	0
24 EJ Green	2	0	2	0.0-0	0.0-0	0	0-0	0-0	0	0	0
36 Alec Solano	1	1	2	0.0-0	0.0-0	0	0-0	0-0	0	0	0
2 LaMareon James	1	1	2	0.0-0	0.0-0	0	0-0	0-0	0	0	0
99 Tyre Bibby	0	2	2	0.0-0	0.0-0	0	0-0	0-0	1	0	0
9 Marcus Haynes	0	2	2	0.0-0	0.0-0	0	0-0	0-0	0	0	0
97 Devin Brandt-Epps	0	2	2	0.0-0	0.0-0	0	0-0	0-0	0	0	0
41 Kris Caine	1	0	1	0.0-0	0.0-0	0	0-0	0-0	0	0	0
4 Amorie Morrison	0	1	1	0.0-0	0.0-0	0	0-0	0-0	0	0	0
25 Steven Williams Jr.	0	1	1	0.0-0	0.0-0	0	0-0	0-0	0	0	0
43 Kris Trinidad	0	1	1	0.0-0	0.0-0	0	0-0	0-0	0	0	0
18 Javon Harvey	0	1	1	0.0-0	0.0-0	0	0-0	0-0	0	0	0
10 Chazz Wallace	0	1	1	0.0-0	0.0-0	0	0-0	0-0	0	0	0
5 Alonzo Ford Jr.	0	1	1	0.0-0	0.0-0	0	0-0	0-0	0	0	0
То	tals 44	40	84	2.0-20	4.0-23	3	3-10	0-0	6	0	0

VIRGINIA

# Name	e	Solo	Ast	Total	Sacks-Yds	TFL-Yds	FF	FR-Yds	Int-Yds	BrUp	Blks	QBH
27 Langs	ston Long	2	7	9	0.0-0	1.0-3	0	0-0	0-0	2	0	0
6 Nick	Jackson	5	3	8	0.0-0	0.0-0	0	0-0	0-0	2	0	0
3 Antho	ony Johnson	5	3	8	0.0-0	0.0-0	0	0-0	0-0	1	0	0
20 Jonas	s Sanker	3	4	7	0.0-0	0.0-0	0	0-0	0-0	0	0	0
33 Josh	Ahern	1	6	7	0.0-0	0.0-0	0	0-0	0-0	0	0	0
23 Fentre	ell Cypress II	4	2	6	0.0-0	0.0-0	0	0-0	0-0	0	0	0
94 Aaror	n Faumui	3	2	5	1.0-3	2.0-7	0	0-0	0-0	0	0	1
9 Coen	King	2	3	5	0.0-0	0.0-0	0	0-0	0-0	0	0	0
15 Chico	o Bennett, Jr.	3	1	4	1.0-6	1.5-8	1	0-0	0-0	0	0	0
41 D'Sea	an Perry	2	2	4	0.0-0	1.0-1	0	0-0	0-0	0	0	0
10 Ben S	Smiley III	1	1	2	0.0-0	0.0-0	0	0-0	0-0	0	0	0
82 Kame	eron Butler	1	1	2	1.0-7	1.5-9	0	0-0	0-0	0	0	0
19 Olası	unkonmi Agunloye	1	1	2	0.0-0	0.0-0	0	0-0	0-0	0	0	0
95 Devo	ntae Davis	1	0	1	0.0-0	0.0-0	0	0-0	0-0	0	0	0
5 Chay	ce Chalmers	1	0	1	0.0-0	0.0-0	0	0-0	0-0	0	0	0
90 Jahm	neer Carter	0	1	1	0.0-0	0.0-0	0	0-0	0-0	0	0	0
7 Jame	es Jackson	0	1	1	0.0-0	0.0-0	0	0-0	0-0	0	0	0
31 Micał	h Gaffney	0	1	1	0.0-0	0.0-0	0	0-0	0-0	0	0	0
1 Paul	Akere	0	1	1	0.0-0	0.0-0	0	0-0	0-0	0	0	0
26 Jaylo	on Baker	0	0	0	0.0-0	0.0-0	0	0-0	0-0	1	0	0
2 Perris	s Jones	0	0	0	0.0-0	0.0-0	0	1-0	0-0	0	0	0
	Totals	35	40	75	3.0-16	7.0-28	1	1-0	0-0	6	0	1





OLD DOMINION

Pos	##	OFFENSE	Pos	##	OFFENSE
WR	0	Jennings, Ali	WR	1	Davis Jr., Lavel
WR	1	Bly, Jordan	RB	2	Jones, Perris
DE	11	Harris, Deeve	WR	3	Wicks, Dontayvion
RB	2	Watson, Blake	QB	5	Armstrong, Brennan
TE	3	Spencer, Isaiah	OL	51	Furnish, Ty
OT	53	Kounta, Khadere	OL	65	Leech, Jonathan
OC	63	Black, Xavier	OL	67	Devine, Derek
OG	64	Saldiveri, Nick	OL	68	Taylor, Logan
OT	65	Adams, Chris	OL	76	Flores, John Paul
OG	67	Hunt, Tyran	TE	85	Misch, Grant
TE	80	Kuntz, Zack	WR	99	Thompson, Keytaon
Pos	##	DEFENSE	Pos	##	DEFENSE
Pos S	## 1	DEFENSE Johnson, R'Tarriun	Pos LB	## 15	DEFENSE Bennett, Jr., Chico
S	1	Johnson, R'Tarriun	LB	15	Bennett, Jr., Chico
S S	1 13	Johnson, R'Tarriun Jones, Terry	LB DB	15 20	Bennett, Jr., Chico Sanker, Jonas
S S CB	1 13 20	Johnson, R'Tarriun Jones, Terry Harris, Tobias	LB DB DB	15 20 23	Bennett, Jr., Chico Sanker, Jonas Cypress II, Fentrell
S S CB S	1 13 20 3	Johnson, R'Tarriun Jones, Terry Harris, Tobias Kennedy, Robert	LB DB DB DB	15 20 23 27	Bennett, Jr., Chico Sanker, Jonas Cypress II, Fentrell Long, Langston
S CB S DE	1 13 20 3 4	Johnson, R'Tarriun Jones, Terry Harris, Tobias Kennedy, Robert Morrison, Amorie	LB DB DB DB DB	15 20 23 27 3	Bennett, Jr., Chico Sanker, Jonas Cypress II, Fentrell Long, Langston Johnson, Anthony
S S CB S DE LB	1 13 20 3 4 42	Johnson, R'Tarriun Jones, Terry Harris, Tobias Kennedy, Robert Morrison, Amorie Henderson, Jason	LB DB DB DB DB LB	15 20 23 27 3 33	Bennett, Jr., Chico Sanker, Jonas Cypress II, Fentrell Long, Langston Johnson, Anthony Ahern, Josh
S CB S DE LB TK	1 13 20 3 4 42 5	Johnson, R'Tarriun Jones, Terry Harris, Tobias Kennedy, Robert Morrison, Amorie Henderson, Jason Ford Jr., Alonzo	LB DB DB DB DB LB LB	15 20 23 27 3 33 6	Bennett, Jr., Chico Sanker, Jonas Cypress II, Fentrell Long, Langston Johnson, Anthony Ahern, Josh Jackson, Nick
S CB S DE LB TK CB	1 13 20 3 4 42 5 6	Johnson, R'Tarriun Jones, Terry Harris, Tobias Kennedy, Robert Morrison, Amorie Henderson, Jason Ford Jr., Alonzo Hawkins, Tre	LB DB DB DB DB LB LB DL	15 20 23 27 3 33 6 82	 Bennett, Jr., Chico Sanker, Jonas Cypress II, Fentrell Long, Langston Johnson, Anthony Ahern, Josh Jackson, Nick Butler, Kameron

VIRGINIA

Old Dominion

10-Wallace, Chazz, 11-Wolff, Hayden, 12-Ra-El, Tahj, 14-Britt, Malcolm, 15-Matthews, Wayne, 17-Charity, Damion, 18-Harvey, Javon, 2-James, LaMareon, 22-Wicks, Keshawn, 23-Lathan, JeCareon, 24-Green, EJ, 25-Williams Jr., Steven, 26-Sims, Tariq, 27-Scales, Jahaad, 35-Lindenfeldar, Luke, 36-Solano, Alec, 37-Soos, Dominik, 38-Hicks, Colten, 41-Caine, Kris, 43-Trinidad, Kris, 44-Geiger, Matt, 45-Lowry, Denzel, 49-Morton, John, 5-Paige, Isiah, 55-Hunter, Keyshawn, 7-Granger, Ahmarian, 7-Asbury, Shawn, 71-Saunders, Santana, 79-Thomas, Leroy, 9-Anthony, Donta, 91-Hatcher, B.R., 92-Sanchez, Ethan, 95-Duane, Ethan, 97-Brandt-Epps, Devin

Virginia

0-Brown, Cody, 1-Akere, Paul, 10-Smiley III, Ben, 13-Rayman, Jared, 18-Diatta, Michael, 19-Agunloye, Olasunkonmi, 20-Brown, Xavier, 21-Johnson, Donovan, 22-Gaines, Elijah, 26-Davies, Ethan, 26-Baker, Jaylon, 28-Brady, Sam, 30-Bracey, Stevie, 31-Gaffney, Micah, 38-Sparks, Daniel, 40-Farrell, Brendan, 41-Perry, D'Sean, 42-Cross, Kendall, 44-Wood Jr., Sackett, 45-Livingston, Aidan, 49-McCarron, Josh, 5-Chalmers, Chayce, 52-Boley, McKale, 6-Starling, Demick, 7-Jackson, James, 7-Hollins, Mike, 77-Josey, Noah, 78-Johnson III, Jestus, 79-McGhee, Colby, 8-Bratton, Darrius, 89-Rawlings, Joshua, 89-Bond, Sam, 93-Horton, Jonathan, 95-Davis, Devontae





OLD DOMINION

			Driv	e Started			Drive Er	ded	Consu	umed
Team	Qtr	Spot	Time	O	otained	Spot	Time	How lost	PI - Yds	TOP
ODU	1st	ODU10	10:23		Punt	UVA23	05:42	Downs	11 - 67	04:41
ODU		ODU25	03:13	k	Kickoff	UVA47	14:48	Punt	6 - 28	03:25
ODU	2nd	ODU25	10:23	k	Kickoff	ODU37	08:31	Punt	5 - 12	01:52
ODU		ODU04	04:14	F	umble	ODU19	02:01	Punt	6 - 15	02:13
ODU		ODU36	00:51	F	umble	UVA00	00:19	*TOUCHDOWN	6 - 64	00:32
ODU	3rd	ODU28	15:00	k	Kickoff	UVA47	12:19	Punt	5 - 25	02:41
ODU		ODU26	10:09	F	umble	ODU49	07:33	Punt	5 - 23	02:36
ODU		UVA50	06:42		Punt	ODU46	05:37	Punt	34	01:05
ODU		ODU12	02:51		Punt	ODU26	13:46	Punt	8 - 14	04:05
ODU	4th	ODU25	08:37	k	Kickoff	ODU25	07:25	Punt	3 - 0	01:12
ODU		ODU20	03:07	Field	GoalMissed	UVA00	01:01	*TOUCHDOWN	11 - 80	02:06
Old Dom	inion			Q1	Q2	Q3	Q4	H1	H2	Total
Time of p	ossession			07:54	04:49	09:13	04:32	12:43	13:45	26:28

Time of possession	07:54	04:49	09:13	04:32	12:43	13:45	26:28
3rd down conversions	1-3	2-4	1-5	0-3	3-7	1-8	4-15
Average field position	ODU18	ODU22	ODU29	ODU23	ODU20	ODU27	ODU24
4th down conversions	0-1	0-0	0-0	1-1	0-1	1-1	1-2

VIRGINIA

			Drive Starte	ed	Drive Ended				Cons	umed	
Team	Qtr	Spot	Time	Obtained	. I	Spot	Time		How lost	PI - Yds	TOP
UVA	1st	UVA25	15:00	Kickoff		ODU40	10:23		Punt	12 - 35	04:37
UVA		UVA23	05:42	Downs		ODU00	03:13	*	TOUCHDOWN	7 - 77	02:29
UVA	2nd	UVA04	14:48	Punt		UVA09	12:42		Punt	3 - 5	02:06
UVA		ODU49	12:42	Punt		ODU08	10:23		*FIELD GOAL	7 - 41	02:19
UVA		UVA17	08:31	Punt		ODU04	04:14		Fumble	10 - 79	04:17
UVA		UVA34	02:01	Punt		ODU36	00:51		Fumble	4 - 30	01:10
UVA		UVA25	00:19	Kickoff		UVA23	00:00		End of half	12	00:19
UVA	3rd	UVA20	12:19	Punt		ODU16	10:09		Fumble	8 - 64	02:10
UVA		UVA17	07:33	Punt		UVA20	06:42		Punt	3 - 3	00:51
UVA		UVA26	05:37	Punt		UVA49	02:51		Punt	5 - 23	02:46
UVA	4th	UVA42	13:46	Punt		ODU12	08:37		*FIELD GOAL	11 - 46	05:09
UVA		UVA31	07:25	Punt		ODU18	03:07		Missed FG	9 - 51	04:18
UVA		UVA37	01:01	Kickoff		ODU07	00:00		*FIELD GOAL	6 - 56	01:01
Virginia				Q1	Q2	Q3		Q4	H1	H2	Total
Time of po	ssession		07	7:06	10:11	05:47		10:28	17:17	16:15	33:32
3rd down c	onversions		2	1-5	1-4	1-3		1-4 5-9		2-7	7-16
Average fie	eld position		U١	/A24	UVA26	UVA21	l	UVA37	UVA26	UVA29	UVA27
4th down c	onversions		(0-0	0-0	0-0		1-1	0-0	1-1	1-1





			Drive	Started	1	Drive I	Ended	Consu	med
Team	Qtr	Spot	Time	Obtained	Spot	Time	How lost	PI - Yds	TOP
UVA	1st	UVA25	15:00	Kickoff	ODU40	10:23	Punt	12 - 35	04:37
ODU		ODU10	10:23	Punt	UVA23	05:42	Downs	11 - 67	04:41
UVA		UVA23	05:42	Downs	ODU00	03:13	*TOUCHDOWN	7 - 77	02:29
ODU		ODU25	03:13	Kickoff	UVA47	14:48	Punt	6 - 28	03:25
UVA	2nd	UVA04	14:48	Punt	UVA09	12:42	Punt	3 - 5	02:06
UVA		ODU49	12:42	Punt	ODU08	10:23	*FIELD GOAL	7 - 41	02:19
ODU		ODU25	10:23	Kickoff	ODU37	08:31	Punt	5 - 12	01:52
UVA		UVA17	08:31	Punt	ODU04	04:14	Fumble	10 - 79	04:17
ODU		ODU04	04:14	Fumble	ODU19	02:01	Punt	6 - 15	02:13
UVA		UVA34	02:01	Punt	ODU36	00:51	Fumble	4 - 30	01:10
ODU		ODU36	00:51	Fumble	UVA00	00:19	*TOUCHDOWN	6 - 64	00:32
UVA		UVA25	00:19	Kickoff	UVA23	00:00	End of half	12	00:19
ODU	3rd	ODU28	15:00	Kickoff	UVA47	12:19	Punt	5 - 25	02:41
UVA		UVA20	12:19	Punt	ODU16	10:09	Fumble	8 - 64	02:10
ODU		ODU26	10:09	Fumble	ODU49	07:33	Punt	5 - 23	02:36
UVA		UVA17	07:33	Punt	UVA20	06:42	Punt	3 - 3	00:51
ODU		UVA50	06:42	Punt	ODU46	05:37	Punt	34	01:05
UVA		UVA26	05:37	Punt	UVA49	02:51	Punt	5 - 23	02:46
ODU		ODU12	02:51	Punt	ODU26	13:46	Punt	8 - 14	04:05
UVA	4th	UVA42	13:46	Punt	ODU12	08:37	*FIELD GOAL	11 - 46	05:09
ODU		ODU25	08:37	Kickoff	ODU25	07:25	Punt	3 - 0	01:12
UVA		UVA31	07:25	Punt	ODU18	03:07	Missed FG	9 - 51	04:18
ODU		ODU20	03:07	FieldGoalMissed	UVA00	01:01	*TOUCHDOWN	11 - 80	02:06
UVA		UVA37	01:01	Kickoff	ODU07	00:00	*FIELD GOAL	6 - 56	01:01



2-3

3-3

2-2

3-2

2-5

1-5

2-2

2-8

3-4

2-3

2-6

3-6 4-2

2-8

1-G

2-G

3-G

1-10

R1

R2

R3

R1

P2

R3

R4

P5

R6

R4

1st Quarter Virginia wins toss and will receive; ODU will defend North end-zone. #37 D.Soos kickoff 65 yards to the UVA00, Touchback. Virginia drive starts at 15:00 Shotgun #5 B.Armstrong pass incomplete short right to #3 D.Wicks broken up by #20 T.Harris. 1-10 UVA25 2-10 UVA25 Shotgun #5 B.Armstrong pass incomplete short right to #3 D.Wicks. Shotgun #7 M.Hollins rush right for 10 yards gain to the UVA35 (#8 R.Henry), 1ST DOWN. 3-10 UVA25 1-10 UVA35 No Huddle-Shotgun #5 B.Armstrong rush middle for 7 yards gain to the UVA42 (#13 T.Jones). UVA42 No Huddle-Shotgun #7 M.Hollins rush right for 0 yards to the UVA42 (#4 A.Morrison; #11 D.Harris). No Huddle-Shotgun #5 B.Armstrong rush middle for 4 yards gain to the UVA46 (#99 T.Bibby; #42 J.Henderson), 1ST UVA42 DOWN 1-10 UVA46 No Huddle-Shotgun #2 P.Jones rush middle for 8 yards gain to the ODU46 (#13 T.Jones; #25 S.Williams Jr.). ODU46 No Huddle-Shotgun #5 B.Armstrong pass incomplete short middle to #3 D.Wicks. ODU46 No Huddle-Shotgun #7 M.Hollins rush middle for 6 yards gain to the ODU40 (#36 A.Solano; #45 D.Lowry), 1ST DOWN. 1-10 ODU40 No Huddle-Shotgun #5 B.Armstrong pass complete short left to #99 K.Thompson for 5 yards to the ODU35 (#1 R.Johnson). ODU35 No Huddle-Shotgun #5 B.Armstrong pass incomplete short right to #99 K.Thompson PENALTY UVA Ineligible Downfield on Pass (#44 S.Wood Jr.) 5 yards from ODU35 to ODU40. NO PLAY. 2-10 ODU40 No Huddle-Shotgun #5 B.Armstrong pass incomplete short right to #1 L.Davis Jr. broken up by #6 T.Hawkins. 3-10 ODU40 No Huddle-Shotgun #5 B.Armstrong pass incomplete short right to #3 D.Wicks. 4-10 ODU40 #38 D.Sparks punt 30 yards to the ODU10, out of bounds at ODU10. 12 plays, 35 yards, 04:37 Old Dominion drive starts at 10:23 1-10 ODU10 PENALTY UVA Offside (#94 A.Faumui) 5 yards from ODU10 to ODU15. NO PLAY. Shotgun #2 B.Watson rush middle for 3 yards gain to the ODU18 (#20 J.Sanker; #33 J.Ahern). ODU15 ODU18 Shotgun #3 I.Spencer rush left for 6 yards gain to the ODU24 (#23 F.Cypress II), 1ST DOWN. 1-10 ODU24 Shotgun #2 B.Watson rush middle for 2 yards gain to the ODU26 (#20 J.Sanker; #33 J.Ahern). ODU26 No Huddle-Shotgun #2 B.Watson rush right for 4 yards gain to the ODU30 (#90 J.Carter; #41 D.Perry) No Huddle-Shotgun #11 H.Wolff pass complete deep middle to #80 Z.Kuntz for 11 yards to the ODU41 (#20 J.Sanker; #27 ODU30 L.Long), 1ST DOWN. 1-10 ODU41 No Huddle-Shotgun #2 B.Watson rush middle for 7 yards gain to the ODU48 (#33 J.Ahern; #9 C.King). ODU48 No Huddle-Shotgun #2 B.Watson rush right for 20 yards gain to the UVA32 (#9 C.King), 1ST DOWN. UVA32 No Huddle-Shotgun #2 B.Watson rush right for 4 yards gain to the UVA28 (#27 L.Long; #10 B.Smiley III). UVA28 No Huddle-Shotgun #11 H.Wolff pass incomplete short middle to #1 J.Bly broken up by #6 N.Jackson. No Huddle-Shotgun #26 T.Sims rush middle for 4 yards gain to the UVA24 (#33 J.Ahern; #6 N.Jackson). UVA28 UVA24 No Huddle-Shotgun #26 T.Sims rush middle for 1 yard gain to the UVA23 (#20 J.Sanker). 11 plays, 67 yards, 04:41 Virginia drive starts at 05:42 1-10 UVA23 No Huddle-Shotgun #20 X.Brown rush left for 38 yards gain to the ODU39 (#3 R.Kennedy), out of bounds, 1ST DOWN. 1-10 ODU39 No Huddle-Shotgun #5 B.Armstrong pass complete deep middle to #99 K.Thompson for 19 yards to the ODU20 (#42 J.Henderson; #9 M.Haynes), 1ST DOWN. 1-10 ODU20 No Huddle-Shotgun #2 P.Jones rush middle for 2 yards gain to the ODU18 (#42 J.Henderson) ODU18 No Huddle-Shotgun #2 P.Jones rush left for 15 yards gain to the ODU03 (#1 R.Johnson), 1ST DOWN. ODU03 No Huddle-Shotgun #2 P.Jones rush middle for 2 yards gain to the ODU01 (#42 J.Henderson). ODU01 No Huddle-Shotgun #2 P.Jones rush right for 0 yards to the ODU01 (#8 R.Henry) ODU01 No Huddle-Shotgun #7 M.Hollins rush middle for 1 yard gain to the ODU00 TOUCHDOWN, clock 03:13. ODU03 #40 B.Farrell kick attempt good (H: #13 J.Rayman, LS: #45 A.Livingston) Old Dominion 0, Virginia 7. 7 plays, 77 yards, 02:29 #40 B.Farrell kickoff 65 yards to the ODU00, Touchback. Old Dominion drive starts at 03:13 1-10 ODU25 No Huddle-Shotgun #5 I.Paige rush right for 11 yards gain to the ODU36 (#6 N.Jackson), out of bounds, 1ST DOWN. 1-10 ODU36 No Huddle-Shotgun #2 B.Watson rush middle for 1 yard loss to the ODU35 (#41 D.Perry).

2-11 ODU35 No Huddle-Shotgun #11 H.Wolff pass complete deep right to #0 A.Jennings for 14 yards to the ODU49 (#27 L.Long), 1ST P5 DOWN.

1-10 ODU49 No Huddle-Shotgun #11 H.Wolff pass complete short left to #18 J.Harvey for 4 yards to the UVA47 (#6 N.Jackson).

2-6 UVA47 No Huddle-Shotgun #2 B.Watson rush middle for 0 yards to the UVA47 (#95 D.Davis).

UVA47 No Huddle-Shotgun #11 H.Wolff pass complete short left to #1 J.Bly for 5 yards to the UVA42 (#20 J.Sanker). 3-6

		Time		1st D	owns		Conve	ersions			
Summary	Score	Poss	R	Р	Х	Т	3rd	4td	Rushing	Passing	Penalties
Old Dominion	0	07:54	3	2	0	5	1-3	0-1	12-61	4-5-0-34	0-0
Virginia	7	07:06	5	1	0	6	4-5	0-0	12-93	2-7-0-24	2-10





0-7

FIRST QUARTER									ODU				UVA		
Score									0				7		
FIRST DOWNS									5				6		
RUSHES-YARDS (NE	T)								12-61				12-93	3	
PASSING YDS (NET)									34				24		
Passes Cmp-Att-Int									4-5-0				2-7-0		
TOTAL OFFENSE PL	AYS-YAF	RDS							17-95				19-11	7	
Fumble Returns-Yards									0-0				0-0		
Punt Returns-Yards									0-0				0-0		
Kickoff Returns-Yards									0-0				0-0		
Interception Returns-Y	ards								0-0				0-0		
Punts (Number-Avg)									0-0.0				1-30.0)	
Fumbles-Lost									0-0				0-0		
Penalties-Yards									0-0				2-10		
Possession Time									07:54				07:06	6	
Third-Down Conversior	าร								1 of 3				4 of 5	5	
Fourth-Down Conversion	ons								0 of 1				0 of ()	
Red-Zone Scores-Char	nces								0-0				1-1		
	OLI	D DON	/INION							VIRG	INIA				
Rushing	No.	Gain	Loss	Net	TD	Lg	Avg	Rushing	No.	Gain	Loss	Net	TD	Lg	Avg
Blake Watson	8	40	1	39	0	20	4.9	Xavier Brown	1	38	0	38	0	38	38.0
Isiah Paige	1	11	0	11	0	11	11.0	Perris Jones	5	27	0	27	0	15	5.4
Isaiah Spencer	1	6	0	6	0	6	6.0	Mike Hollins	4	17	0	17	1	10	4.2
Tariq Sims	2	5	0	5	0	4	2.5	Brennan Armstrong	2	11	0	11	0	7	5.5
Passing	C-A-I	Y	ds 1	D	Long	9	Sack	Passing	C-A-I	٢	′ds	TD	Long	I	Sack
Hayden Wolff	4-5-0	3	34	0	14		0	Brennan Armstrong	2-7-0		24	0	19		0
Receiving	TAR	No.	Yards	YA	C	TD	Long	Receiving	TAR	No.	Yards	s Y	AC	TD	Long
Ali Jennings	1	1	14	1	0	0	14	Keytaon Thompson	2	2	24	2	28	0	19
Zack Kuntz	1	1	11	6	6	0	11	Dontayvion Wicks	4	0	0		0	0	0
Jordan Bly	2	1	5	2	2	0	5	Lavel Davis Jr.	1	0	0		0	0	0
Javon Harvey	1	1	4	7	7	0	4								
Punting	No.	Yds	Avg	Lor	ng	In20	ТВ	Punting	No.	Yds	Avg	Lo	ng	In20	ТВ
								Daniel Sparks	1	30	30.0	3	0	1	0
Punt Returns	No.		Yards	-	TD	L	ong	Punt Returns	No.		Yards		TD	L	.ong
Kick Returns	No.		Yards	-	TD	L	ong	Kick Returns	No.		Yards		TD	L	.ong
Tackles	UA-A	4	Total	9	Sacks		TFL	Tackles	UA-	4	Total		Sacks		TFL
Jason Henderson	2-2		4		0.0		0.0	Jonas Sanker	2-3		5		0.0		0.0
R'Tarriun Johnson	2-0		2		0.0		0.0	Josh Ahern	0-4		4		0.0		0.0
Ryan Henry	2-0		2		0.0		0.0	Langston Long	1-2		3		0.0		0.0
Terry Jones	1-1		2		0.0		0.0	Nick Jackson	2-1		3		0.0		0.0
Qtr Time Scoring F	Play														V-H

1st 03:13 UVA - #7 M.Hollins 1 yd rush (#40 B.Farrell kick), 7-77, 02:29



	NC	8	Stadium: Scott Sta Attendance: 4	
	4-1	UVA42	2nd Quarter PENALTY ODU False Start (#65 C.Adams) 5 yards from UVA42 to UVA47. NO PLAY.	
	4-6		#95 E.Duane punt 43 yards to the UVA04.	
	1-10 2-8 3-6	UVA04 UVA06 UVA08	6 plays, 28 yards, 03:25 starts at 14:48 No Huddle-Shotgun #0 C.Brown rush middle for 2 yards gain to the UVA06 (#13 T.Jones). No Huddle #0 C.Brown rush right for 2 yards gain to the UVA08 (#42 J.Henderson). Shotgun #5 B.Armstrong rush left for 1 yard gain to the UVA09 (#1 R.Johnson). #38 D.Sparks punt 39 yards to the UVA48 muffed by #17 D.Charity at UVA48 recovered by UVA #2 P.Jones at ODU49, End Of Play.	
			3 plays, 5 yards, 02:06	
	1-10 2-5 3-5	ODU49 ODU44 ODU44	starts at 12:42 Shotgun #20 X.Brown rush right for 5 yards gain to the ODU44 (#13 T.Jones). Shotgun #5 B.Armstrong pass incomplete short middle to #3 D.Wicks broken up by #20 T.Harris. Shotgun #5 B.Armstrong pass incomplete short left to #99 K.Thompson broken up by #3 R.Kennedy PENALTY ODU Personal Foul (#9 M.Haynes) 15 yards from ODU44 to ODU29, 1ST DOWN. NO PLAY. Shotgun #5 B.Armstrong pass complete deep middle to #3 D.Wicks for 25 yards to the ODU04 (#3 R.Kennedy), 1ST DOWN.	X7 P8
	2-G 3-G	ODU14 ODU08	Shotgun #5 B.Armstrong sacked for loss of 10 yards to the ODU14 (#45 D.Lowry). Shotgun #7 M.Hollins rush left for 6 yards gain to the ODU08 (#3 R.Kennedy). Shotgun #5 B.Armstrong pass incomplete short left to #7 M.Hollins broken up by #99 T.Bibby. #40 B.Farrell field goal attempt from 26 yards GOOD (H: #13 J.Rayman, LS: #45 A.Livingston), clock 10:23. Old Dominion 0, Virginia 10.	
L			7 plays, 41 yards, 02:19	
			#40 B.Farrell kickoff 65 yards to the ODU00, Touchback. a drive starts at 10:23	
	2-1 1-10 2-10	ODU34 ODU36 ODU36	No Huddle-Shotgun #2 B.Watson rush right for 9 yards gain to the ODU34 (#9 C.King). No Huddle-Shotgun #2 B.Watson rush middle for 2 yards gain to the ODU36 (#7 J.Jackson; #27 L.Long), 1ST DOWN. No Huddle-Shotgun #11 H.Wolff pass incomplete short right to #9 D.Anthony broken up by #27 L.Long. No Huddle-Shotgun #2 B.Watson rush left for 1 yard gain to the ODU37 (#41 D.Perry). No Huddle-Shotgun #11 H.Wolff pass incomplete short left to #80 Z.Kuntz broken up by #26 J.Baker QB hurried by #94 A.Faumui.	R6
	4-9	ODU37	#95 E.Duane punt 46 yards to the UVA17 #26 E.Davies return 0 yards to the UVA17 (#2 L.James).	
	Virgiı	nia drive	5 plays, 12 yards, 01:52 starts at 08:31	
	2-2 1-10	UVA25 UVA35	Shotgun #5 B.Armstrong pass complete short left to #99 K.Thompson for 8 yards to the UVA25 (#13 T.Jones). #2 P.Jones rush left for 10 yards gain to the UVA35 (#1 R.Johnson), 1ST DOWN. #5 B.Armstrong pass complete deep right to #3 D.Wicks for 28 yards to the ODU37 (#20 T.Harris), 1ST DOWN. #5 B.Armstrong pass complete deep left to #85 G.Misch for 11 yards to the ODU26 (#8 R.Henry; #6 T.Hawkins), 1ST DOWN.	R9 P10 P11
	1-10 2-6		 #7 M.Hollins rush left for 4 yards gain to the ODU22 (#13 T.Jones; #45 D.Lowry). #2 P.Jones rush right for 4 yards gain to the ODU18 (#5 A.Ford Jr.) PENALTY UVA Personal Foul (#76 J.Flores) 15 yards from ODU22 to ODU37. NO PLAY. 	
	3-16 1-10	ODU32 ODU15	#5 B.Armstrong pass complete short middle to #85 G.Misch for 5 yards to the ODU32 (#1 R.Johnson; #8 R.Henry). Shotgun #5 B.Armstrong rush right for 17 yards gain to the ODU15 (#24 E.Green), 1ST DOWN. Shotgun #7 M.Hollins rush middle for 1 yard loss to the ODU16 (#42 J.Henderson; #11 D.Harris). Shotgun #5 B.Armstrong pass complete short left to #99 K.Thompson for 9 yards to the ODU07 (#6 T.Hawkins), out of bounds.	R12
	3-2	ODU07	Shotgun #7 M.Hollins rush middle for 3 yards gain to the ODU04 fumbled by #7 M.Hollins at ODU05 forced by #45 D.Lowry recovered by ODU #45 D.Lowry at ODU04, End Of Play. 10 plays, 79 yards, 04:17	
			n drive starts at 04:14	
	1-10 2-9		No Huddle-Shotgun #22 K.Wicks rush middle for 1 yard gain to the ODU05 (#94 A.Faumui). No Huddle-Shotgun #11 H.Wolff pass complete short right to #0 A.Jennings for 6 yards to the ODU11 (#3 A.Johnson), out of bounds.	
	3-3	ODU11	No Huddle-Shotgun #11 H.Wolff pass complete short middle to #3 I.Spencer for 7 yards to the ODU18 (#27 L.Long; #94 A.Faumui), 1ST DOWN.	P7
	1-10 2-8		A.Faumun, 1ST DOWN. No Huddle-Shotgun #2 B.Watson rush middle for 2 yards gain to the ODU20 (#6 N.Jackson; #9 C.King). PENALTY ODU Offside (#65 C.Adams) 5 yards from ODU20 to ODU15. NO PLAY. (02:20) Timeout by UVA.	
			No Huddle-Shotgun #11 H.Wolff pass incomplete short left to #5 I.Paige. No Huddle-Shotgun #11 H.Wolff pass complete short middle to #5 I.Paige for 4 yards to the ODU19 (#33 J.Ahern; #3 A.Johnson). (02:08) Timeout by UVA.	
	4-9	ODU19	#95 E.Duane punt 47 yards to the UVA34 fair catch by #26 E.Davies at UVA34.	
	Virgiı	nia drive	6 plays, 15 yards, 02:13 starts at 02:01	
			Shotgun #5 B.Armstrong pass incomplete short right to #99 K.Thompson.	

- 1-10 Shotgun #5 B.Armstrong pass incomplete short right to #99 K.Thompson. Shotgun #5 B.Armstrong rush middle for 6 yards gain to the UVA40 (#8 R.Henry).
- 2-10 UVA34
- Shotgun #5 B.Armstrong pass complete short middle to #3 D.Wicks for 9 yards to the UVA49 (#20 T.Harris) PENALTY ODU X13 Holding (#20 T.Harris) 10 yards from UVA40 to UVA50, 1ST DOWN. NO PLAY. 3-4 UVA40
- 1-10 UVA50 Shotgun #5 B.Armstrong pass complete short right to #3 D.Wicks for 8 yards to the ODU42 (#20 T.Harris).
- 2-2 ODU42 Shotgun #5 B.Armstrong rush left for 6 yards gain to the ODU36 fumbled by #5 B.Armstrong at ODU38 forced by #3 R.Kennedy recovered by ODU #6 T.Hawkins at ODU36, End Of Play.
 - 4 plays, 30 yards, 01:10



Old Dominion drive starts at 00:51

1-10	ODU36	No Huddle-Shotgun #11 H.Wolff pass complete deep right to #80 Z.Kuntz for 20 yards to the UVA44 (#33 J.Ahern), 1ST	P8
		DOWN.	
1-10	UVA44	No Huddle-Shotgun #11 H.Wolff pass complete short left to #7 A.Granger for 5 yards to the UVA39 (#23 F.Cypress II).	
		(00:39) Timeout by ODU.	
2-5	UVA39	No Huddle-Shotgun #11 H.Wolff pass complete deep left to #80 Z.Kuntz for 15 yards to the UVA24 (#3 A.Johnson), out of	P9
		bounds, 1ST DOWN.	
1-10	UVA24	No Huddle-Shotgun #11 H.Wolff pass incomplete short right to #5 I.Paige PENALTY ODU Personal Foul (#67 T.Hunt) 15	
		yards from UVA24 to UVA39.	
2-25	UVA39		
		(00:24) Timeout by ODU.	
3-15	UVA29		P10
		00:19, 1ST DOWN.	
	UVA03	#92 E.Sanchez kick attempt good (H: #49 J.Morton, LS: #91 B.Hatcher).	
		Old Dominion 7, Virginia 10.	

Old Dominion 7, Virginia 10. 6 plays, 64 yards, 00:32

#37 D.Soos kickoff 65 yards to the UVA00, Touchback. Virginia drive starts at 00:19

1-10 UVA25 Kneel down by Virginia at UVA23 for loss of 2 yards.

1 plays, -2 yards, 00:19

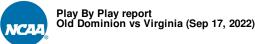
		Time		1st D	owns		Conve	ersions			
Summary	Score	Poss	R	Р	Х	Т	3rd	4td	Rushing	Passing	Penalties
Old Dominion	7	04:49	1	4	0	5	2-4	0-0	5-15	8-12-0-96	5-50
Virginia	3	10:11	2	3	2	7	1-4	0-0	14-49	7-10-0-94	1-15





SECOND QUARTER								ODU				UVA	1	
Score								7				3		
FIRST DOWNS								5				7		
RUSHES-YARDS (NE	ET)							5-15				14-4	9	
PASSING YDS (NET)							96				94		
Passes Cmp-Att-Int							8	-12-0				7-10-	0	
TOTAL OFFENSE PI	LAYS-YA	RDS					1	7-111				24-14	13	
Fumble Returns-Yards	S							0-0				0-0		
Punt Returns-Yards								13				1-0		
Kickoff Returns-Yards	6							0-0				0-0		
Interception Returns-	rards							0-0				0-0		
Punts (Number-Avg)							3	-45.3				1-39.	0	
Fumbles-Lost								1-1				2-2		
Penalties-Yards								5-50				1-15	5	
Possession Time							()4:49				10:1	1	
Third-Down Conversion	ons						2	2 of 4				1 of	4	
Fourth-Down Convers	ions						() of 0				0 of	0	
Red-Zone Scores-Cha	ances							0-0				1-2		
	OL	d do	MINION						VIRG	INIA				
Rushing	No.	Gain	Loss	Net 1	FD Lg	Avg	Rushing	No.	Gain	Loss	Net	TD	Lg	Avç
Blake Watson	4	14	0	14	0 9	3.5	Brennan Armstrong	5	30	10	20	0	17	4.0
Keshawn Wicks	1	1	0	1	0 1	1.0	Mike Hollins	4	13	1	12	0	6	3.0
							Perris Jones	1	10	0	10	0	10	10.0
							Xavier Brown	1	5	0	5	0	5	5.0
Passing	C-A-	I	Yds	TD L	ong	Sack	Passing	C-A-	·I	Yds	TD	Lon	g	Sack
Hayden Wolff	8-12-	0	96	1	29	0	Brennan Armstrong	7-10-	-0	94	0	28		1
Receiving	TAR	No.	Yards	YAC	TD	Long	Receiving	TAR	No.	Yards	Y/	AC	TD	Long
Ali Jennings	3	3	45	1	1	29	Dontayvion Wicks	4	3	61	1	1	0	28
Zack Kuntz	3	2	35	8	0	20	Keytaon Thompson	3	2	17	8	3	0	9
Isaiah Spencer	1	1	7	2	0	7	Grant Misch	2	2	16	2	1	0	11
Ahmarian Granger	1	1	5	1	0	5	Mike Hollins	1	0	0	()	0	0
Punting	No.	Yds	Avg	Long	In20	ТВ	Punting	No.	Yds	Avg	Lor	ng	In20	тв
Ethan Duane	3	136	45.3	47	2	0	Daniel Sparks	1	39	39.0	39)	0	0
Punt Returns	No.		Yards	TD	L	.ong	Punt Returns	No.		Yards		TD	L	ong
Damion Charity	1		-3	0		0	Ethan Davies	1		0		0		0
Kick Returns	No.		Yards	TD	L	.ong	Kick Returns	No.		Yards		TD	L	ong
Tackles	UA-	A	Total	Sa	cks	TFL	Tackles	UA-	A	Total	;	Sacks	;	TFL
Terry Jones	3-1		4		.0	0.0	Anthony Johnson	3-1		4		0.0		0.0
Denzel Lowry	2-1		3		.0	1.0	Aaron Faumui	1-1		2		0.0		0.0
R'Tarriun Johnson	2-1		3		.0	0.0	Coen King	1-1		2		0.0		0.0
Robert Kennedy	3-0		3	0.		0.0	Josh Ahern	1-1		2		0.0		0.0
Qtr Time Scoring														V-H
2nd 10:23 UVA - #4	-	1 26 vo	FG. 7-41	02:19										0-3
2nd 00:19 ODU - #0														7-3





R17

3rd Quarter

#40 B.Farrell kickoff 65 yards to the ODU00 #2 L.James return 28 yards to the ODU28 (#31 M.Gaffney; #41 D.Perry). Old Dominion drive starts at 15:00

- 1-10 ODU28 No Huddle-Shotgun #2 B.Watson rush right for 10 yards gain to the ODU38 (#20 J.Sanker; #3 A.Johnson), 1ST DOWN. R11
- 1-10 ODU38 No Huddle-Shotgun #11 H.Wolff pass complete deep left to #18 J.Harvey for 16 yards to the UVA46 (#23 F.Cypress II), out P12 of bounds, 1ST DOWN.
- 1-10 UVA46 No Huddle-Shotgun #2 B.Watson rush left for 2 yards gain to the UVA44 fumbled by #2 B.Watson at UVA44 forced by #15 C.Bennett, Jr., out of bounds at UVA44.
- 2-8 UVA44 No Huddle-Shotgun #2 B.Watson rush left for 1 yard gain to the UVA43 (#15 C.Bennett, Jr.).
- UVA43 No Huddle-Shotgun #2 B.Watson rush middle for 4 yards loss to the UVA47 (#15 C.Bennett, Jr.; #82 K.Butler). 3-7
- 4-11 UVA47 #95 E.Duane punt 47 yards to the UVA00, Touchback.

5 plays, 25 yards, 02:41

Virginia drive starts at 12:19

- 1-10 UVA20 #5 B.Armstrong pass complete short right to #20 X.Brown for 1 yard to the UVA21 (#1 R.Johnson) PENALTY UVA Holding (#85 G.Misch) 10 yards from UVA21 to UVA11.
- #5 B.Armstrong pass incomplete short right to #85 G.Misch. 1-19 UVA11
- 2-19 UVA11 #5 B.Armstrong pass incomplete short left to #3 D.Wicks.
- 3-19 UVA11 #5 B.Armstrong pass complete deep left to #99 K.Thompson for 45 yards to the ODU44 (#13 T.Jones), 1ST DOWN. P14 P15
- 1-10 ODU44 #5 B.Armstrong pass complete deep middle to #3 D.Wicks for 24 yards to the ODU20 (#6 T.Hawkins), 1ST DOWN.
- P16 1-10 ODU20 #5 B.Armstrong pass complete deep left to #85 G.Misch for 16 yards to the ODU04 (#1 R.Johnson; #6 T.Hawkins), 1ST DOWN.
- ODU04 No Huddle-Shotgun #20 X.Brown rush left for 2 yards loss to the ODU06 (#7 S.Asbury; #42 J.Henderson). 1-G
- 2-G ODU06 No Huddle-Shotgun #5 B.Armstrong sacked for loss of 10 yards to the ODU16 (#8 R.Henry), fumble by #5 B.Armstrong recovered by ODU #7 S.Asbury at ODU16 #7 S.Asbury return 10 yards to the ODU26, End Of Play.

8 plays, 64 yards, 02:10

Old Dominion drive starts at 10:09

1-10 ODU26 No Huddle-Shotgun #26 T.Sims rush middle for 9 yards gain to the ODU35 (#9 C.King; #23 F.Cypress II).

- No Huddle-Shotgun #11 H.Wolff pass complete short left to #26 T.Sims for 6 yards to the ODU41 (#23 F.Cypress II; #6 P13 2-1 ODU35 N.Jackson), 1ST DOWN.
- 1-10 ODU41 No Huddle-Shotgun #26 T.Sims rush right for 2 yards gain to the ODU43 (#1 P.Akere; #33 J.Ahern).
- 2-8 ODU43 No Huddle-Shotgun #11 H.Wolff pass complete short right to #26 T.Sims for 6 yards to the ODU49 (#3 A.Johnson).
- 3-2 ODU49 No Huddle-Shotgun #2 B.Watson rush right for 0 yards to the ODU49 (#27 L.Long; #94 A.Faumui).
- ODU49 #95 E.Duane punt 34 yards to the UVA17 fair catch by #26 J.Baker at UVA17. 4-2

5 plays, 23 yards, 02:36

Virginia drive starts at 07:33

- 1-10 UVA17 No Huddle-Shotgun #2 P.Jones rush right for 3 yards gain to the UVA20 (#7 S.Asbury; #43 K.Trinidad).
- 2-7 UVA20 No Huddle-Shotgun #5 B.Armstrong pass incomplete short left to #3 D.Wicks.
- 3-7
- UVA20 No Huddle-Shotgun #5 B.Armstrong pass incomplete short right to #1 L.Davis Jr.. UVA20 #38 D.Sparks punt 40 yards to the ODU40 #5 I.Paige return 10 yards to the UVA50 (#5 C.Chalmers), out of bounds. 4-7

3 plays, 3 yards, 00:51

Old Dominion drive starts at 06:42

- 1-10 UVA50 No Huddle-Shotgun #11 H.Wolff pass incomplete short left to #0 A.Jennings.
- 2-10 UVA50 No Huddle-Shotgun #2 B.Watson rush right for 4 yards loss to the ODU46 (#94 A.Faumui).
- 3-14 ODU46 No Huddle-Shotgun #11 H.Wolff pass incomplete short left to #1 J.Bly.
- 4-14 ODU46 #95 E.Duane punt 28 yards to the UVA26.

3 plays, -4 yards, 01:05

Virginia drive starts at 05:37

- 1-10 UVA26 No Huddle-Shotgun #2 P.Jones rush middle for 8 yards gain to the UVA34 (#1 R.Johnson; #7 S.Asbury).
- No Huddle-Shotgun #2 P.Jones rush right for 6 yards gain to the UVA40 (#36 A.Solano), 1ST DOWN. 2-2 UVA34
- 1-10 UVA40 No Huddle-Shotgun #5 B.Armstrong rush left for 7 yards gain to the UVA47, out of bounds at UVA47.
- 2-3 UVA47 No Huddle-Shotgun #2 P.Jones rush middle for 2 yards gain to the UVA49 (#20 T.Harris; #97 D.Brandt-Epps).
- (03:47) Timeout by UVA.
- UVA49 Shotgun #2 P.Jones rush middle for 0 yards to the UVA49 (#42 J.Henderson). 3-1
- UVA49 #38 D.Sparks punt 39 yards to the ODU12 fair catch by #20 T.Harris at ODU12. 4-1
 - 5 plays, 23 yards, 02:46

Old Dominion drive starts at 02:51

- 1-10 ODU12 No Huddle-Shotgun #11 H.Wolff pass complete short left to #26 T.Sims for 0 yards to the ODU12 (#6 N.Jackson).
- 2-10 ODU12 No Huddle-Shotgun #26 T.Sims rush middle for 1 yard gain to the ODU13 (#10 B.Smiley III).
- 3-9 ODU13 No Huddle-Shotgun #11 H.Wolff pass complete short right to #0 A.Jennings for 10 yards to the ODU23 (#23 F.Cypress II), P14 1ST DOWN.
- 1-10 ODU23 No Huddle-Shotgun #2 B.Watson rush middle for 3 yards gain to the ODU26 (#19 O.Agunloye).
- ODU26 No Huddle-Shotgun #11 H.Wolff sacked for loss of 7 yards to the ODU19 (#82 K.Butler). 2-7

		Time		1st D	owns		Conve	ersions			
Summary	Score	Poss	R	Р	Х	Т	3rd	4td	Rushing	Passing	Penalties
Old Dominion	0	09:13	1	3	0	4	1-4	0-0	11-13	5-7-0-38	0-0
Virginia	0	05:47	1	3	0	4	1-3	0-0	8-14	4-8-0-86	1-10





Kick Returns

Tackles

LaMareon James

R'Tarriun Johnson

Jason Henderson

Qtr Time Scoring Play

Shawn Asbury

Tre Hawkins

No.

1

UA-A

1-2

0-3

1-1

1-1

TD

0

Sacks

0.0

0.0

0.0

0.0

Long

28

TFL

0.0

0.5

0.5

0.0

Yards

28

Total

3

3

2

2

THIRD QUARTER										ODU				UV	4	
Score										0				0		
FIRST DOWNS										4				4		
RUSHES-YARDS (NET)									11-13				8-14	4	
PASSING YDS (NET)										38				86		
Passes Cmp-Att-Int										5-7-0				4-8-	0	
TOTAL OFFENSE PLA	YS-YAF	RDS								18-51				16-10	00	
Fumble Returns-Yards										1-10				0-0		
Punt Returns-Yards										1-10				0-0		
Kickoff Returns-Yards										1-28				0-0		
Interception Returns-Ya	ırds									0-0				0-0		
Punts (Number-Avg)									3	3-36.3				2-39	.5	
Fumbles-Lost										1-0				1-1		
Penalties-Yards										0-0				1-1(D	
Possession Time										09:13				05:4	7	
Third-Down Conversion	S									1 of 4				1 of	3	
Fourth-Down Conversio	ns								(0 of 0				0 of	0	
Red-Zone Scores-Chan	ces									0-0				0-1		
	OLI	D DOI	MINION								VIRGI	NIA				
Rushing	No.	Gain	Loss	Net	TD	Lg	Avg	Ru	shing	No.	Gain	Loss	Net	TD	Lg	Avg
Tariq Sims	3	12	0	12	0	9	4.0	Pe	rris Jones	5	19	0	19	0	8	3.8
Blake Watson	7	16	8	8	0	10	1.1	Xa	vier Brown	1	0	2	-2	0	0	-2.0
Hayden Wolff	1	0	7	-7	0	0	-7.0	Bre	ennan Armstrong	2	7	10	-3	0	7	-1.5
Passing	C-A-I	Y	′ds T	D	Long	g	Sack	Ра	ssing	C-A-I	Y	′ds '	TD	Lon	g	Sack
Hayden Wolff	5-7-0	;	38 (0	16		1	Bre	ennan Armstrong	4-8-0	8	36	0	45		1
Receiving	TAR	No.	Yards	Y/	AC	TD	Long	Re	ceiving	TAR	No.	Yards	5 Y.	AC	TD	Long
Tariq Sims	3	3	12	2	9	0	6	Ke	ytaon Thompson	1	1	45		6	0	45
rung onno					6	0	16	Do	ntayvion Wicks	3	1	24	:	5	0	24
Javon Harvey	1	1	16	()	•									•	16
	1 2	1 1	16 10		3	0	10	Gr	ant Misch	2	1	16	1	2	0	10
Javon Harvey				;			10 0	-	ant Misch vier Brown	2 1	1 1	16 1		2 1	0	1
Javon Harvey Ali Jennings	2	1	10	;	3 D	0		Xa			-	-		1	-	
Javon Harvey Ali Jennings Jordan Bly	2 1	1 0	10 0	;	3) 1 g	0 0	0	Xa Pu	vier Brown	1	1	1		1 ng	0	1
Javon Harvey Ali Jennings Jordan Bly Punting	2 1 No.	1 0 Yds	10 0 Avg	(Loi 4	3) 1 g	0 0 In20 1	0 TB	Xa Pu Da	vier Brown Inting	1 No.	1 Yds	1 Avg	Lo 4	1 ng	0 In20 1	1 TB

Kick Returns

Fentrell Cypress II

Chico Bennett, Jr.

Anthony Johnson

Aaron Faumui

Tackles

Yards

Total

4

3

2

2

No.

UA-A

2-2

2-1

1-1

1-1

TD

Sacks

0.0

0.0

0.0

0.0

Long

TFL

0.0

0.5

1.0

0.0

V-H



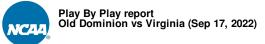


4th Quarter

		4th Quarter	
3-14	ODU19	No Huddle-Shotgun #11 H.Wolff pass incomplete short middle PENALTY UVA Personal Foul (#10 B.Smiley III) 15 yards	X15
1-10		from ODU19 to ODU34, 1ST DOWN. NO PLAY. No Huddle-Shotgun #11 H.Wolff pass incomplete short right to #3 I.Spencer.	
		No Huddle-Shotgun #11 H.Wolff pass incomplete short right to #80 Z.Kuntz.	
3-10	ODU34	PENALTY ODU False Start (#53 K.Kounta) 5 yards from ODU34 to ODU29. NO PLAY.	
		No Huddle-Shotgun #11 H.Wolff sacked for loss of 3 yards to the ODU26 (#94 A.Faumui).	
4-18	ODU26	#95 E.Duane punt 42 yards to the UVA32 #26 E.Davies return 10 yards to the UVA42 (#18 J.Harvey; #2 L.James). 8 plays, 14 yards, 04:05	
Virgiı	nia drive	starts at 13:46	
		No Huddle-Shotgun #20 X.Brown rush right for 7 yards gain to the UVA49 (#24 E.Green).	_
2-3	UVA49	No Huddle-Shotgun #5 B.Armstrong pass complete deep left to #99 K.Thompson for 12 yards to the ODU39 (#6 T.Hawkins; #97 D.Brandt-Epps), 1ST DOWN.	P18
1-10	ODU39	No Huddle-Shotgun #20 X.Brown rush middle for 5 yards gain to the ODU34 (#42 J.Henderson; #9 M.Haynes).	
2-5	ODU34	No Huddle-Shotgun #5 B.Armstrong pass incomplete short left to #1 L.Davis Jr	
3-5	ODU34	No Huddle-Shotgun #5 B.Armstrong pass complete short middle to #99 K.Thompson for 4 yards to the ODU30 (#41	
4-1		K.Caine). No Huddle-Shotgun #5 B.Armstrong rush left for 6 yards gain to the ODU24 (#12 T.Ra-El), 1ST DOWN.	R19
1-10	ODU24	No Huddle-Shotgun #20 X.Brown rush middle for 12 yards gain to the ODU12 (#7 S.Asbury), 1ST DOWN.	R20
		No Huddle-Shotgun #20 X.Brown rush left for 3 yards gain to the ODU09 (#10 C.Wallace; #12 T.Ra-El).	
2-7	00009	No Huddle #20 X.Brown rush right for 3 yards gain to the ODU06 (#1 R.Johnson) PENALTY UVA Holding (#67 D.Devine) 10 yards from ODU09 to ODU19. NO PLAY.	
2-17	ODU19	No Huddle #5 B.Armstrong rush middle for 7 yards gain to the ODU12 (#45 D.Lowry).	
		No Huddle #5 B.Armstrong pass incomplete short left to #99 K.Thompson.	
4-10	ODU12	#40 B.Farrell field goal attempt from 30 yards GOOD (H: #13 J.Rayman, LS: #45 A.Livingston), clock 08:37. Old Dominion 7, Virginia 13.	
		11 plays, 46 yards, 05:09	I
		#40 B.Farrell kickoff 65 yards to the ODU00, Touchback.	
		drive starts at 08:37	
		No Huddle-Shotgun #11 H.Wolff pass incomplete short left to #80 Z.Kuntz broken up by #27 L.Long. No Huddle-Shotgun #2 B.Watson rush middle for 6 yards gain to the ODU31 (#6 N.Jackson).	
		No Huddle-Shotgun #11 H.Wolff sacked for loss of 6 yards to the ODU25 (#15 C.Bennett, Jr.).	
		#95 E.Duane punt 44 yards to the UVA31 fair catch by #26 E.Davies at UVA31.	
Viraiı	nia drive	3 plays, 0 yards, 01:12 starts at 07:25	
•		No Huddle #5 B.Armstrong pass complete short middle to #85 G.Misch for 1 yard to the UVA32 (#11 D.Harris).	
		No Huddle #5 B.Armstrong pass complete short middle to #99 K.Thompson for 7 yards to the UVA39 (#8 R.Henry; #5	
3-2	111/439	A.Ford Jr.). PENALTY UVA False Start (#2 P.Jones) 5 yards from UVA39 to UVA34. NO PLAY.	
3-7		No Huddle #5 B.Armstrong pass complete short right to #99 K.Thompson for 9 yards to the UVA43 (#7 S.Asbury), 1ST	P21
		DOWN.	
1-10	UVA43	No Huddle #5 B.Armstrong pass complete deep left to #1 L.Davis Jr. for 17 yards to the ODU40 (#6 T.Hawkins), 1ST DOWN.	P22
1-10	ODU40	No Huddle #20 X.Brown rush right for 17 yards gain to the ODU23 (#6 T.Hawkins), 1ST DOWN.	R23
1-10	ODU23	No Huddle #20 X.Brown rush middle for 3 yards gain to the ODU20 (#99 T.Bibby; #42 J.Henderson).	
2-7	ODU20	No Huddle #5 B.Armstrong rush left for 2 yards gain to the ODU18 (#42 J.Henderson). (03:17) Timeout by ODU.	
3-5	ODU18	No Huddle-Shotgun #5 B.Armstrong pass incomplete short left to #1 L.Davis Jr	
		(03:02) Timeout by UVA.	
4-5	ODU18	#40 B.Farrell field goal attempt from 36 yards NO GOOD (H: #13 J.Rayman, LS: #45 A.Livingston), clock 03:07. 9 plays, 51 yards, 04:18	
Old D	Dominior	drive starts at 03:07	
		No Huddle-Shotgun #11 H.Wolff pass incomplete short left to #80 Z.Kuntz.	
		No Huddle-Shotgun #11 H.Wolff pass complete short middle to #7 A.Granger for 2 yards to the ODU22 (#6 N.Jackson).	
3-8 4-8		No Huddle-Shotgun #11 H.Wolff pass incomplete short left to #0 A.Jennings broken up by #3 A.Johnson. No Huddle-Shotgun #11 H.Wolff pass complete deep right to #80 Z.Kuntz for 22 yards to the ODU44 (#20 J.Sanker), 1ST	P16
		DOWN.	
1-10	ODU44	No Huddle-Shotgun #11 H.Wolff pass complete deep right to #0 A.Jennings for 18 yards to the UVA38 (#3 A.Johnson), 1ST	P17
1-10	11//438	DOWN. No Huddle-Shotgun #11 H.Wolff pass complete short right to #0 A.Jennings for 10 yards to the UVA28 (#3 A.Johnson; #27	P18
		L.Long), 1ST DOWN.	0
		No Huddle-Shotgun #2 B.Watson rush middle for 3 yards gain to the UVA25 (#27 L.Long; #19 O.Agunloye).	
2-7 3-7		No Huddle-Shotgun #11 H.Wolff pass incomplete short middle broken up by #6 N.Jackson. PENALTY ODU Delay Of Game 5 yards from UVA25 to UVA30. NO PLAY.	
-		No Huddle-Shotgun #11 H.Wolff pass complete short left to #80 Z.Kuntz for 3 yards loss to the UVA33 (#27 L.Long).	
		(01:17) Timeout by ODU.	
4-15	UVA33	No Huddle-Shotgun #11 H.Wolff pass incomplete short left to #0 A.Jennings PENALTY UVA Pass Interference (#3 A.Johnson) 15 yards from UVA33 to UVA18, 1ST DOWN. NO PLAY.	X19
	UVA18	No Huddle-Shotgun #11 H.Wolff pass incomplete short right to #5 I.Paige.	
		No Huddle-Shotgun #11 H.Wolff pass complete deep left to #80 Z.Kuntz for 18 yards to the UVA00 TOUCHDOWN, clock	P20
		01:01, 1ST DOWN. #02 E Sanchaz kick attempt good (H: #49 Morton S: #91 B Hatchar)	
	01403	#92 E.Sanchez kick attempt good (H: #49 J.Morton, LS: #91 B.Hatcher). Old Dominion 14, Virginia 13.	
L		11 plays, 80 yards, 02:06	

11 plays, 80 yards, 02:06 #37 D.Soos kickoff 65 yards to the UVA00 #6 D.Starling return 37 yards to the UVA37 (#12 T.Ra-El), out of bounds.





Virginia drive starts at 01:01

- ungi											
1-10	UVA37	No Huddle-Shotgun #5 B.Armstrong pass incomplete short left to #99 K.Thompson broken up by #20 T.Harris.									
2-10	UVA37	No Huddle-Shotgun #5 B.Armstrong pass complete deep middle to #1 L.Davis Jr. for 30 yards to the ODU33 (#3	P24								
		R.Kennedy), 1ST DOWN.									
		No Huddle-Shotgun #5 B.Armstrong rush left for 13 yards gain to the ODU20 (#42 J.Henderson), 1ST DOWN.	R25								
1-10	ODU20	No Huddle-Shotgun #5 B.Armstrong pass incomplete short left to #3 D.Wicks PENALTY ODU Pass Interference (#20	X26								
		T.Harris) 15 yards from ODU20 to ODU05, 1ST DOWN. NO PLAY.									
1-G	ODU05	No Huddle-Shotgun #5 B.Armstrong pass incomplete short left to #3 D.Wicks broken up by #20 T.Harris.									
2-G	ODU05	No Huddle-Shotgun #5 B.Armstrong rush right for 2 yards loss to the ODU07, End Of Play.									
		(00:02) Timeout by UVA.									
3-G	ODU07	#40 B.Farrell field goal attempt from 26 yards GOOD (H: #13 J.Rayman, LS: #45 A.Livingston), clock 00:00.									
	Old Dominion 14, Virginia 16.										

Ulu	Domini		14,	V 11	yiina
e	6 plays,	56	yard	ls,	01:01

	1st Downs Conversions										
Summary	Score	Poss	R	Р	Х	Т	3rd	4td	Rushing	Passing	Penalties
Old Dominion	7	04:32	0	4	2	6	0-4	1-1	4-0	6-13-0-67	3-25
Virginia	6	10:28	4	4	1	9	1-4	1-1	11-73	7-12-0-80	4-45





FOURTH QUARTER									ODU				UVA	4	
Score									7				6		
FIRST DOWNS									6				9		
RUSHES-YARDS (NE	T)								4-0				11-7	3	
PASSING YDS (NET))								67				80		
Passes Cmp-Att-Int									6-13-0				7-12-	0	
TOTAL OFFENSE PL	AYS-YA	RDS							17-67				23-15	53	
Fumble Returns-Yards	6								0-0				0-0		
Punt Returns-Yards									0-0				1-10)	
Kickoff Returns-Yards	i								0-0				1-37	7	
Interception Returns-Y	'ards								0-0				0-0		
Punts (Number-Avg)									2-43.0				0-0.0	0	
Fumbles-Lost									0-0				0-0		
Penalties-Yards									3-25				4-45	5	
Possession Time									04:32				10:2	8	
Third-Down Conversio	ns								0 of 4				1 of	4	
Fourth-Down Conversi	ions								1 of 1				1 of	1	
Red-Zone Scores-Cha	inces								1-1				2-3		
	OL	d do	MINION							VIRG	INIA				
Rushing	No.	Gain	Loss	Net	TD	Lg	Avg	Rushing	No.	Gain	Loss	Net	TD	Lg	Avg
Blake Watson	2	9	0	9	0	6	4.5	Xavier Brown	6	47	0	47	0	17	7.8
Hayden Wolff	2	0	9	-9	0	0	-4.5	Brennan Armstrong	5	28	2	26	0	13	5.2
Passing	C-A-		Yds	TD	Lor	ng	Sack	Passing	C-A	-1	Yds	TD	Lon	g	Sack
Hayden Wolff	6-13-	0	67	1	22	2	2	Brennan Armstrong	7-12	-0	80	0	30		0
Receiving	TAR	No.	Yards	s YA	AC	TD	Long	Receiving	TAR	No.	Yards	5 Y.	AC	TD	Long
Zack Kuntz	6	3	37	7	7	1	22	Keytaon Thompson	6	4	32	1	4	0	12
Ali Jennings	3	2	28	3	3	0	18	Lavel Davis Jr.	4	2	47	2	24	0	30
Ahmarian Granger	1	1	2	()	0	2	Grant Misch	1	1	1		0	0	1
Isaiah Spencer	1	0	0	()	0	0	Dontayvion Wicks	1	0	0		0	0	0
Punting	No.	Yds	Avg	Lor	ng	In20	тв	Punting	No.	Yds	Avg	Lo	ng	In20	тв
Ethan Duane	2	86	43.0	44	1	0	0								
Punt Returns	No.		Yards		TD	L	.ong	Punt Returns	No.		Yards		TD	L	ong
				Ethan Davies	1		10		0	10					
Kick Returns	No.		Yards		TD	L	ong	Kick Returns	No.		Yards		TD	L	ong
								Demick Starling	1		37		0		37
Tackles	UA-	A	Total	:	Sacks	s	TFL	Tackles	UA-	-A	Total		Sacks	;	TFL
Jason Henderson	on Henderson 2-2 4 0.0 0.0			Langston Long	Langston Long1-23			3 0.0 1.0							
TI'D FI			-								-				

Tre Hawkins2-130.0Shawn Asbury2-020.0Qtr Time Scoring Play

4th 08:37 UVA - #40 B.Farrell 30 yd FG, 11-46, 05:09

2-1

4th 01:01 ODU - #80 Z.Kuntz 18 yd pass from #11 H.Wolff (#92 E.Sanchez kick), 11-80, 02:06

0.0

0.0

0.0

0.0

Anthony Johnson

Nick Jackson

Aaron Faumui

1-1

2-0

1-0

2

2

1

0.0

0.0

1.0

0.0

0.0

1.0 **V-H**

0-3

7-3

7-6

3

4th 00:00 UVA - #40 B.Farrell 26 yd FG, 6-56, 01:01

Tahj Ra-El





SCORE BY QUARTERS

Team	1st	2nd	3rd	4th	Total
Virginia	0	0	13	7	20
Syracuse	10	6	3	3	22

SCORING SUMMARY

Qtr	Time	Scoring Play	V-H
1st	12:18	SYR - #6 G.Shrader 17 yd rush (#91 A.Szmyt kick), 5-41, 02:42	0-7
1st	01:00	SYR - #91 A.Szmyt 26 yd FG, 11-61, 04:17	0-10
2nd	14:15	SYR - #91 A.Szmyt 32 yd FG, 4-14, 01:32	0-13
2nd	01:21	SYR - #91 A.Szmyt 28 yd FG, 11-77, 05:22	0-16
3rd	09:46	UVA - #99 K.Thompson 1 yd rush (#17 W.Bettridge kick), 10-75, 05:14	7-16
3rd	09:26	UVA - #2 P.Jones 4 yd rush (#17 W.Bettridge kick blocked), 2-13, 00:14	13-16
3rd	00:24	SYR - #91 A.Szmyt 40 yd FG, 14-58, 06:06	13-19
4th	05:51	UVA - #1 L.Davis Jr. 4 yd pass from #5 B.Armstrong (#17 W.Bettridge kick), 10-75, 03:57	20-19
4th	01:14	SYR - #91 A.Szmyt 31 yd FG, 11-62, 04:37	20-22

TIME DETAILS

Kickoff time: 07:05 PM End of Game: 10:42 PM Total elapsed: 03:36

OFFICIALS

Referee: Timothy Hedgepath Umpire: Tom Laverty Linesman: John Hoffman Line judge: Deon Lawrence Back judge: Peter Buchanan Field judge: Conor Clougherty Side judge: Richard Wilbron Center judge: Scott Held Replay Official: Jack Cramer

WEATHER

Indoor





VIRGINIA

RUSHING		No.	Gain		Loss	Net	T	D	Lg	Avg
Perris Jones		13	88		1	87	1		28	6.7
Brennan Armstrong		11	46		17	29	C)	12	2.6
Mike Hollins		2	22		0	22	C)	19	11.0
Keytaon Thompson		2	10		0	10	1		9	5.0
Xavier Brown		1	1		0	1	C)	1	1.0
	Totals:	29	167		18	149) 2	2	28	5.1
PASSING		C	-A-I		Yds	TD	L	.on	g	Sack
Brennan Armstrong		19	19-38-1		138	1	1			4
	Totals	: 19	-38-1		138	1		13		4
RECEIVING		TA	RN	ο.	Yard	ls \	AC	Т	D	Long
Keytaon Thompson		14	4 8	3	55		32	(0	13
Dontayvion Wicks		10	5 5	5	42		25	(0	12
Grant Misch		3	2	2	18		14	(C	13
Mike Hollins		3	2	2	15		14	(0	8
Lavel Davis Jr.		4	. 1	I	4		1	-	1	4
Perris Jones		2	: 1	I	4		1	(0	4
Ethan Davies		1	()	0		0	(D	0
	Totals	: 3	7 1	9	138	3	87	1	1	13

PUNTING			No.	Yds	Avg	Loi	ng	In20	ΤВ
Daniel Sparks			4	192	48.0	59	Э	2	0
	Tot	als:	4	192	48.0	59	Э	2	0
RETURNS		Pun	t	ł	Kickof	f	I	nterce	pt
	No	Yds	Lg	No	Yds	Lg	No	Yds	Lg
Demick Starling	0	0	0	4	101	29	0	0	0
Jonas Sanker	0	0	0	0	0	0	1	14	14
Totals:	0	0	0	4	101	29	1	14	14
FIELD GOALS	-	_	Qtr	Ti	me	Dist		Resu	İt
Brendan Farrell			1st	07	:27	50		MISS	ED
Brendan Farrell			1st	05	:17	48		MISS	ED

KICKOFFS	No.	Yard	s	Avg	тв	OB
Brendan Farrell	4	258		64.5	2	0
ALL-PURPOSE	Rush	Rcv	KR	PR	IR	Total
Demick Starling	0	0	101	0	0	101
Perris Jones	87	4	0	0	0	91
Keytaon Thompson	10	55	0	0	0	65
Dontayvion Wicks	0	42	0	0	0	42

FUMBLES

Virginia - Brennan Armstrong 1-1 Syracuse - Sean Tucker 1-1,Trebor Pena 1-1,Courtney Jackson 1-1

SYRACUSE

RUSHING			No	. G	iain	Lo	oss	Net	TC) Lą	j A	Avg
Sean Tucker			21		62		2	60	0	9	:	2.9
Garrett Shrader			14		39	2	28	11	1	17	7 (0.8
Courtney Jackson			1		4		0	4	0	4	4	4.0
LeQuint Allen			1		1		0	1	0	1		1.0
TEAM			1		0		1	-1	0	0	-	1.0
	Tota	ls:	38	: 1	106	;	31	75	1	17	7 1	2.0
PASSING				C-A	-1	Y	ds	TD	Lo	ong	Sa	ick
Garrett Shrader			2	2-33	3-1	2	77	0	2	29	6	6
	Tot	als:	2	2-33	3-1	2	77	0	1	29	6	6
RECEIVING			T	AR	No.	Y	ards	s Y	AC	TD	Lo	ong
Oronde Gadsden II			1	0	7		107	2	20	0	2	29
Sean Tucker				6	5		45	2	28	0	1	15
Trebor Pena				2	2		41		5	0	2	29
Courtney Jackson				4	2		28		6	0	1	4
Devaughn Cooper			:	3	2		27		5	0	1	8
Damien Alford			1	5	2		18		0	0	1	6
LeQuint Allen				1	1		7		0	0		7
Maximilian Mang				2	1		4		0	0	4	4
	Tot	als:	З	33	22		277	e	64	0	2	29
PUNTING			N	о.	Yds	;	Avg	Lo	ng	In20) '	ТВ
Max Von Marburg			3	3	126	;	42.0	4	4	0		0
	Tot	als:	:	3	126	; ·	42.0	4	4	0		0
RETURNS		Pu	nt			Ki	ckof	f		Inter	cep	t
	No	Yd	s	Lg	No	1	/ds	Lg	No	Yd	s	Lg
Trebor Pena	2	12	2	12	2		70	57	0	0	1	0
Garrett Williams	0	0		0	0		0	0	1	5		5
Totals:	2	12	2	12	2		70	57	1	5		5
FIELD GOALS			. (Qtr		Tin	ne	Di	st	R	esul	lt
Andre Szmyt				1st		01:	00	2	6	G	00	D
Andre Szmyt			2	2nd		14:	15	3	2	G	00	D
Andre Szmyt			2	2nd		01:	21	2	8	G	00	D
Andre Szmyt			:	3rd		00:	24	4	0	G	00	D
Andre Szmyt			4	4th		01:		3		G	00	D
KICKOFFS			N	lo.	Y	ard	s	Ανς	J _	ТВ	C)B
Brady Denaburg				7		453		64.		3		0
ALL-PURPOSE			R	ush	R	cv	KR	-	-	IR		otal
Trebor Pena				0		1	70		2	0		23
Oronde Gadsden II				0		07	0	()	0		07
Sean Tucker	Sean Tucker Courtney Jackson		1	60	4	-5	0	()	0	10	05
				4		28	0)	0		32





Rushing83Passing615Penalty33NET YARDS RUSHING14975Rushing Attempts2938Average Per Rush5.12.0Rushing Touchdowns21Yards Gained Rushing167106Yards Lost Rushing1831NET YARDS PASSING19-38-122-33-1Completions-Attempts-Int3.68.4Average Per Completion7.312.6Passing Touchdowns10	FULL GAME	UVA	SYR
Pashing615Preadity375Rushing Altempts2938Net YARDS RUSHING2938Nacempa Per Rush5.120Rushing Totohdowns21Yards Cained Rushing167106Yards Cained Rushing1831Yards Cained Rushing18.831Yards Cained Rushing18.831Yards Cained Rushing18.831Yards Cained Rushing18.831Yards Cained Rushing18.831Yards Cained Rushing18.832Compeleions-Attempts-Int98.832Yards Rushing Rushing36.884Average Per Completion7.312.6Yards Rushing28.7352Total OFFENSE YARDS28.7352Yarenga Gain Per Play43.350Yarenga Gain Per Play43.350Yarenga Gain Per Play48.042.0Yards Per Play <th>FIRST DOWNS</th> <th>17</th> <th>21</th>	FIRST DOWNS	17	21
Penalty39NET YARDS RUSHING14975Rushing Altempts2938Average Per Patsin5.12.0Rushing Tocahodowis21Yards Gained Rushing167106Yards Lot Rushing1831Net Y ANDS PASSING1382277Completions Attempts Int1938-11223-11Average Per Completion13884Average Per Completion7.312.6Passing Tocahodowis1010TAL OFFENSE YARDS28733210Tal offense Japs6771Average Gain Per Play4.35.010TAL OFFENSE YARDS1133Paratles; Number-Lot1-1133Paratles; Number-Lot1-1133Paratles; Number-Lot1-113-126Average Vards Per Purt46.042.0Net Yards10Out-Defense Wards10Out-Defense Wards10Vards Cain Per Play45.544.1Net Yards10Out-Defense Wards00Paratles; Number Yards10Vards Vards Per Purt45.544.7Net Yards10Caitch12Vards Per Purt45.544.7Nords Yards00Paratles; Number Yards TD0-0-0Paratles; Number Yards TD0-0-0Paratles; Number Yards TD0-0-0Parat	Rushing	8	3
Net Y ADDS PUSHING14475Pashing Atomsp Per Pushin2936Avarage Per Pushin5.12.0Rashing Touchdowns21Yards Gand Pushing1831Yards Gand Pushing1831Yards Gand Pushing1831Compelions-Attemptis-Int19-38-122-33-1Avarage Per Attemptis-Int3.684Avarage Per Compelion7.312-6Passing Touchdowns10Total offense plays6771Avarage Per Compelion1.133Total offense plays6771Avarage Ser Per Push43.050Fundese Number-Lat1.133Ferniese: Number-Lat1.23.12Pushing Attempt43.050Varage Varia Ser Per Push4.8042.0Varage Varia Ser Per Push4.923.12Narage Varia Ser Per Push4.923.12Narage Varia Ser Per Push4.923.12Narage Varia Ser Per Push4.923.12Varage Varia Ser Per Push0.00So Y ards12So Y ards1.12So Y ards1.40Touchbacks00Purit Ser Number Yast-TO0.64.7Narage Yast Per Koloff0.00Avarage Yast Per Koloff0.00Avarage Per Petum0.00Avarage Per Petum0.00Avarage Per Return Ser Number Yast-T	Passing	6	15
Rushing Attempts2938Avorage Per Rush5.12.0Avorage Per Rushing167106Yards Galned Rushing167108Yards Lost Rushing18331KET YARDS PASSING138277Completions-Attempts-Int1938-1223.31Average Per Completions3.68.4Average Per Completions10TOTAL OFFENSE YARDS29.7352Total offense plays6771Average Per Completions1.130Total offense plays6771Average Per Completions1.130Total offense plays1.10512-91Peralties Number-Lot1.130Peralties Number-Statt1.10512-91Peralties Number-Statt1.130Peralties Number-Yards1.26032Nerage Yards Per Punt48.0420Nerage Yards Per Punt4542Inside 202050. Yards10Cuschacka23Peri dath Yards0.00Punt Yards Per Klooff9.00Punt Yards Per Klooff0.00.0Punt Yards0.00.0Punt Yards0.00.0Pari dath Yards0.00.0 </td <td>Penalty</td> <td>3</td> <td>3</td>	Penalty	3	3
Average Per Rush5.12.0Rushing Touchdowns21Yards Gared Rushing167106Yards Cared Rushing18831Completions-Attempta-Ini198.8122.33.1Average Per Attempta-Ini19.8528.31Average Per Attempta3.88.4Average Per Attempta3.88.4Average Per Attempta3.88.4Average Per Attempta3.88.4Average Per Attempta3.88.4Average Gar Per Per Attempta3.88.4Average Gar Per Per Attempta4.30Vareage Gar Per Per Attempta4.35.0Fundise: Number-Lost1.13.3Paralities: Number-Lost1.23.12Paralities: Number-Lost1.23.12Paralities: Number-Yards1.13.3Average Yards Per Purt4.54.2Inside 2020Star Yards Per Purt4.54.1Touchteaks23.2Average Yards Per Kikotf34.54.1Touchteaks23.6Average Yards Per Kikotf3.4.53.1Touchteaks23.6Average Yards Per Kikotf3.4.53.6Average Yards Per Kikotf3.4.53.6Average Yards Per Kikotf3.6.63.6Average Yards Per Kikotf3.6.63.6Average Yards Per Kikotf3.6.63.6Average Yards Per Kikotf3.63.6Average Per	NET YARDS RUSHING	149	75
Average Per Rush5.12.0Yards Ganed Rushing167106Yards Ganed Rushing167106Yards Las Rushing18831Completions-Attempts-Init1988-123/31Average Per Xhorps PassNo18823/31Average Per Xhorps Per Completion7.312.6Passing Tocadedwave10Total OFFENSE YARDS287352Total OFFENSE YARDS287352Total offense plays6771Average Gan Per Play4.350Total SPE Play1.133Purster Switcher Last1.133Purster Shards1.21.2Purster Shards4.123.12Varage Gan Per Play4.34.2Purster Shards4.123.12Purster Shards4.123.12Purster Shards4.123.12Purster Shards10Naverage Yards Per Purt4.504.20Naverage Yards Per Purt4.514.1Tochbacks23Pari catch12Vards Per Kikoff3.6.54.1Tochbacks23Pari catch1.43.5Pari catch3.64.1Tochbacks23.5Pari catch Yands0.06.0Vards Per Kikoff0.6.06.0Vards Per Kikoff0.6.06.0Vards Per Kikoff3.54.1Tochbacks3.14.50	Rushing Attempts	29	38
Righting Touchdowns21Yards Gained Rushing167106Yards Gained Rushing1831Net Y ARDS PASSING198277Completions-Humpt-Ind19838-12233-1Average Per Attempt3.68.4Average Per Completions7.312.6Passing Touchdowns10TOTAL OFFENSE YARDS287352Total offerse pays6771Average Call Gaine Gain Per Play4.35.0Total offerse pays1.133Penalties: Number-Dat1.23126Passing Touchdowns1.23.126Average VarDS4.1323.126Average VarDS4.1623.126Average VarDS4.1623.126Average VarDS4.1623.126Average VarDS4.1623.126Average VarDS4.1623.126Nardas Per Purt4.6.04.20Nardas Per Purt4.6.04.20Nardas Per VarDS10Touchbacks00Fair catch12Net YardS Per Klokoff6.456.47Net YardS Per Klokoff3.454.11Net YardS Per Klokoff3.454.11Average Per Return0.00Part catch YardS90Vaerage VarDS Part Clockoff6.453.45Touchbacks90Pareade YardS90Pareade YardS90Pareade		5.1	2.0
Yards Carl Rushing167106Yards Last Rushing1831NET YARDS PASSING1382273Completions-Attempts-Int1938-122.33-1Average Per Kampletion7.312.6Passing Touchdowns10TOTA. OFFENSE YARDS287352Total offense plays6771Average And Per Rushing1.133Passing Touchdowns1.133Total offense plays6771Average Gain Per Play4.35.0Purnts-Number Vards12.10512.81Purnts-Number Yards12.10512.81Purnts-Number Yards4.8042.0Ner Yards Per Purut4542.0Ner Yards Per Purut4542.0Ner Yards Per Purut4542.0Ner Yards Per Funkt1.00Touchtoacks2.00Paric atch1.02.10Touchtoacks2.00Paric atch Yards2.63.1Touchtoacks2.00Paric Atch Yards0.00Pari Catch Yards0.0 <td></td> <td>2</td> <td>1</td>		2	1
Yards Losi Fluxhing1831NET YARDS PASSING1827Completions-Attempts-Int19-38-122.33-1Average Per Completion7.312.6Passing Touchdowns10TOTAL OFFENSE YARDS287352Total offense plays6771Average Per Completion1.13.3Paraflesis: Number-Losi1.13.3Paraflesis: Number-Losi1.13.3Paraflesis: Number-Losi1.13.3Paraflesis: Number-Losi1.13.3Paraflesis: Number-Losi4.103.6Average Yards Per Punt48.042.0Net Yards Per Punt4542Stork Per Punt4542.0Stork Per Punt4542.0Stork Per Punt45.564.7Touchbacks00Paraflesis: Number Yards4.1541.0Stork Per Kickoff44.541.0Ner Yards Per Kickoff64.564.7Touchbacks23.2Punt runs: Number Yards-TD0.00Punt runs: Number Yards-TD0.400.0Punt runs: Number Yards-TD0.400.0Average Per Return0.06.0Cickoff runs: Number Yards-TD0.400.0Average Per Return25.23.0Interceptions: Number Yards-TD0.400.0Average Per Return0.01.5-0Viercellareous Yards-90Prosession Time23.1 <td></td> <td>167</td> <td>106</td>		167	106
NET VAROS PASSING138277Completions-Attempt1938-122-30-1Average Per Attempt3.66.4Average Per Completion7.312.6Passing Touchdowns10TOTAL OFFENSE VAROS287352Total offense plays6771Average Gain Per Play4.35.0Fundies: Number-Lost1-13-3Panalies: Number-Lost12-1612-91Purtes-VAROS44.8042.0Varage Yards Per Punt45.042.0Norage Yards Per Kickoff64.564.7Norage Yards Per Kickoff44.542.0Norage Yards Per Kickoff44.544.0Norage Per Return52.235.0Interceptions: Number Yards-TD0-00Average Per Return62.6134.50Sickolarence Yards90Passession Time25.1034.50Sickolarence Yards3.355.1Sickolarence Yards3.355.1Sickolarence Yards3.355.1<	-	18	31
Average Per Atempt3.68.4Average Per Completion7.312.6Passing Touchdowns10TotA (OFFENSE VARDS)287352Total offense plays6.771Average Gain Per Play4.35.0Fundies: Number-Lost1.13.3PuntSe: Number-Lost1.210512.91PuntSe: Number-Yards4.1923.126Average Yang Per Punt4.6042.0Nevage Yang Per Punt4.542Inside 2020So Yards10Touchbacks00Fair catch12Net Yards Per Vickoff4.54.13Not Yards00Touchbacks00Spir Catch Yards00Net Yards Per Kickoff4.54.13Yords23Net Yards Per Kickoff4.54.13Yords Per Kickoff4.54.13Yords Per Kickoff4.54.13Yords Per Retion0.00Pair Catch Yards00Pair Catch Yards00Pair Catch Yards90Pair Catch Yards90P	NET YARDS PASSING	138	277
Average Per Atempt3.68.4Average Per Completion7.312.6Passing Touchdowns10TotA (OFFENSE VARDS)287352Total offense plays6.771Average Gain Per Play4.35.0Fundies: Number-Lost1.13.3PuntSe: Number-Lost1.210512.91PuntSe: Number-Yards4.1923.126Average Yang Per Punt4.6042.0Nevage Yang Per Punt4.542Inside 2020So Yards10Touchbacks00Fair catch12Net Yards Per Vickoff4.54.13Not Yards00Touchbacks00Spir Catch Yards00Net Yards Per Kickoff4.54.13Yords23Net Yards Per Kickoff4.54.13Yords Per Kickoff4.54.13Yords Per Kickoff4.54.13Yords Per Retion0.00Pair Catch Yards00Pair Catch Yards00Pair Catch Yards90Pair Catch Yards90P	Completions-Attempts-Int	19-38-1	22-33-1
Average Per Completion 7.3 12.6 Passing Touchdowns 1 0 Passing Touchdowns 1 0 Total offense plays 67 71 Average Gain Per Play 4.3 5.0 Fumbles: Number-Yards 12.105 12.291 PUNTS-YARDS 45.0 42.0 Average Vards Per Play 45.0 42.0 Net Yards Per Plat 45.0 42.0 Net Yards Per Kickoff 1 0 Faic Catch Yards 1 0 Varads Per Kickoff 45.5 64.7 Net Yards Per Kickoff 45.5 64.7 Net Yards Per Kickoff 45.5 64.7 Varads Per Kickoff 64.5 64.7 Net Yards Per Kickoff 64.5 64.7 Net Yards Per Kickoff 64.5 64.7 Net Yards Per Kickoff 64.5			
Passing Touchdowns10Total offense YARDS287352Total offense plays6771Average Cain Per Play4.35.0Fumbles : Number-Last1.13.3Penalties: Number-Yards12.10512.91PUNTS-ARDS4.1923.126Average Vards Per Punt45.04.2Ner Yards Per Punt45.04.2Inside 200050 · Yards10Touchbacks00Fair catch12Ner Yards Per Punt4.5.54.1Touchbacks00Fair catch12Ner Yards Per Kickoff4.5.54.1Touchbacks23.1Fair Catch Yards0.00Punt returns: Number Yards-TD0.0-02.12.0Ner Yards Per Rickoff4.5.54.1Touchbacks23.0Fair Catch Yards0.00Punt returns: Number Yards-TD0.0-02.12.0Average Per Return25.235.0Fundle Returns: Number Yards-TD0.40.01.50Fundle Returns: Number Yards-TD0.40.01.50Fundle Returns: Number Yards-TD0.60.01.50Fundle Returns: Number Yards-TD<			12.6
TOTAL OFFENSE YARDS287352Total offense plays6771Average Gain Per Play4.350Fumbles: Number-Lott1.13.3Puntles: Number-Yards12:10512:91PUNTS-YARDS41:023-126Average Gain Per Punt48.042.0Nut Yards Per Punt4542Inside 202050+ Yards10Touchbacks00Fair catch12Average Yards Per Kickoff64.564.7Yards Per Kickoff64.564.7Youchbacks00Part catch12Average Yards Per Kickoff64.564.7Youchbacks00Part returns: Number-Yards-TD0.06.0Verage Per Return0.06.0Youchbacks90Per Return0.06.0Youchbacks90Per Seassion Time25.1034.50Yards Per Kickoff6.630.0Youtare Yards90Pessession Time25.1034.50Yards Per Return0.500.0Youtare Yards90Pessession Time3.125.15Youtare Yards3.35.5Touchbacks3.35.5Touchbacks3.35.5Touchbacks3.35.5Touchbacks3.35.5Touchbacks3.35.5Touchbac			0
Average Gain Per Play 4.3 5.0 Fumbles: Number-Lost 1-1 3.3 Puntles: Number-Yards 12.015 12.91 PUNTS-YARDS 4.192 3.126 Average Yards Per Punt 48.0 42.0 Net Yards Per Punt 45.0 42 Inside 20 2 0 50-Yards 1 0 Touchbacks 0 0 Fair catch 1 2 Net Yards Per Kickoff 64.5 64.7 Kickoff returms: Number-Yards-TD 0.0 6.0 Verage Per Returm 2.0 3 Interceptions: Number Yds-TD 114.00 15.0 Tumble Feturms: Number Yds-TD 0.0	TOTAL OFFENSE YARDS	287	352
Average Gain Per Play 4.3 5.0 Fumbles: Number-Lost 1-1 3.3 Puntles: Number-Yards 12.015 12.91 PUNTS-YARDS 4.192 3.126 Average Yards Per Punt 48.0 42.0 Net Yards Per Punt 45.0 42 Inside 20 2 0 50-Yards 1 0 Touchbacks 0 0 Fair catch 1 2 Net Yards Per Kickoff 64.5 64.7 Kickoff returms: Number-Yards-TD 0.0 6.0 Verage Per Returm 2.0 3 Interceptions: Number Yds-TD 114.00 15.0 Tumble Feturms: Number Yds-TD 0.0	Total offense plays	67	71
Funbles: Number-Lost 1-1 3-3 Penalise: Number-Yards 12-105 12-91 PVINTS-YARDS 41-92 3-126 Average Yards Per Punt 48.0 42.0 Net Yards Per Punt 48.0 42.0 Inside 20 0 0 50+ Yards 1 0 Touchbacks 0 0 Fair catch 1 2 KICKOFF-VARDS 4258 7453 Average Yards Per Kickoff 64.5 64.7 Net Yards Per Kickoff 34.5 41 Touchbacks 2 3 Fair Catch Yards 0 0 Purt returns: Number Yards-TD 0.00 212-0 Average Per Return 0.0 0 Koteff treum: Sumber Yards-TD 0.00 212-0 Average Per Return 0.0 0 Rossen Time 25.10 35.0 Interceptions: Number Yards 0.707 0753 2nd Quarter 0.9 0 Pase			
Penalties: Number-Yards12-10512-91PUNTS-XARDS4-1923-126Average Yards Per Punt45420Net Yards Per Punt4542Inside 202050+ Yards10Touchbacks00Fair catch12(KCCOFF-YARDS42.587-453Average Yards Per Kickoff64.564.7Touchbacks00Punt redurs: Number-Yards-TD0.00Punt returns: Number-Yards-TD0.00Punt returns: Number-Yds-TD4-101-02.70-0Average Per Return25.235.0Kickoff returns: Number-Yds-TD1-14-01.5-0Funt per Kickoff25.1034.50Funt per Kickoff90Possession Time25.1034.50Fund per Kickoff3.35.5Fund per Kickoff<	· ·		
PUNTS-YARDS 4-192 3-126 Average Yards Per Punt 48.0 42.0 Net Yards Per Punt 45 42 Inside 20 0 0 50+ Yards 1 0 Touchbacks 0 1 2 Fair catch 1 2 1 Net Yards Per Kickoff 4258 7-453 Average Yards Per Kickoff 434.5 41 Touchbacks 2 3 Fair Catch Yards 0 0 Net Yards Per Kickoff 44.5 41 Touchbacks 2 3 Fair Catch Yards 0 0 Punt returns: Number Yds-TD 0-00 2-12:0 Average Per Return 52.2 35.0 Interceptions: Number Yds-TD 0-0 0 Verage Yards -9 0 Possessen Time 25:10 34:50 Interus: Number-Yds-TD 0-0 2-12:0 Vaerage Per Return 55:0 0:3:15			
Average Yards Per Punt48.042.0Net Yards Per Punt4542Inside 202050+ Yards10Touchbacks00Fair catch12KCKOFF-YARDS42587.453Average Yards Per Kickoff64.564.7Touchbacks23Touchbacks00Pair catch34.541Touchbacks00Punt returns: Number-Yards-TD0-02.12:0Average Per Return0.06.0Vickoff returns: Number-Yds-TD4.101-02.70:0Average Per Return0.06.0Vickoff returns: Number-Yds-TD0-0:01.5:0Functeroptions: Number-Yds-TD0-0:01.5:0Functeroptions: Number-Yds-TD0-0:01.5:0Funde Returns: Number-Yds-TD0-0:01.5:0Sack By: Number-Yds-TD0-0:01.5:0Sack By: Number-Yds-TD0-0:01.5:0Funde Courseions <td></td> <td></td> <td></td>			
Net Yards Per Punt4542Inside 202050+ Yards1050+ Yards00Fair catch12KICKOFF-YARDS42587.453Average Yards Per Kickoff64.564.7Net Yards Per Kickoff34.541Touchbacks23Fair Catch Yards00Pair Catch Yards00Pair Catch Yards00Punt returns: Number-Yards-TD0-0-02.12.0Average Per Return0.06.0Kickoff returns: Number-Yds-TD1.14.01.5-0Average Per Return25.235.0Interceptions: Number-Yds-TD1.14.01.5-0Wickellaneous Yards90Possession Time25.1034.501st Quarter0.6.23.02nd Quarter66.4508.15Autor Quarter0.6.30.0Fair-Catch Yands3.35.5Touchbacks3.35.5Touchback3.35.5Touchback3.35.5Touchback3.35.5Touchback3.35.5Touchback3.35.5Touchback3.35.5Touchback3.35.5Touchback3.35.5Touchback3.35.5Touchback3.35.5Touchback3.35.5Touchback3.35.5Touchback3.3 <td></td> <td></td> <td></td>			
Inside 20 2 0 50+ Yards 1 0 Touchbacks 0 1 Fair catch 1 2 KICKOFF-YARDS 4258 7.453 Average Yards Per Kickoff 64.5 64.7 Net Yards Per Kickoff 34.5 41 Touchbacks 2 3 Fair Catch Yards 0 0 Put returns: Number-Yards-TD 0-0 2-12.0 Average Per Return 0.0 6.0 Kickoff returns: Number-Yds-TD 4-101-0 2-70.0 Average Per Return 25.2 35.0 Interceptions: Number-Yds-TD 4-101-0 1-5.0 Erumble Returns: Number-Yds-TD 0-0.0 1-5.0 Erumble Returns: Number-Yds-TD 0-0.0 15.0 Stockalareoux Yards 9 0 Possession Time 25.10 34.50 1st Quarter 05:50 09:10 Third-Down Conversions 3-3 5-5 Fourth-Down Conversions 3-3 <td< td=""><td>-</td><td></td><td></td></td<>	-		
50+ Yards 1 0 Touchbacks 0 0 Fair catch 1 2 KCKOFF-YARDS 4.258 7-453 Average Yards Per Kickoff 64.5 64.7 Net Yards Per Kickoff 34.5 41 Touchbacks 2 3 Fair Catch Yards 0 0 Punt returms: Number Yards-TD 0.0 6.0 Kickoff Futurns: Number Yds-TD 4.101-0 2.70-0 Average Per Return 2.0 35.0 Interceptions: Number Yds-TD 1-14.0 1-5.0 Fumble Returns: Number Yds-TD 0-0.0 1-5.0 Furbie Returns: Number Yds-TD 0-0.0 1-5.0 Furbie Returns: Number Yds-TD 0-0.0 1-5.0 Varage Per Return 25.2 35.0 Interceptions: Number Yds-TD 1-5.0 1-5.0 Punt Returns: Number Yds-TD 0-0.0 1-5.0 Stackaler 9 0 0.0 Possession Time 55.2 08:15 0.0			
Touchbacks 0 0 Fair catch 1 2 KICKOFF-YARDS 4258 7-453 Average Yards Per Kickoff 64.5 64.7 Net Yards Per Kickoff 34.5 41 Touchbacks 2 3 Fair Catch Yards 0 0 Put returns: Number-Yards-TD 0-0-0 2-12-0 Average Per Return 0.0 6.0 Kickoff returns: Number-Yds-TD 4-101-0 2-70-0 Average Per Return 0.0 0 Interceptions: Number-Yds-TD 1-14-0 1-5-0 Fundle Returns: Number-Yds-TD 0-0-0 0 Fundle Returns: Number-Yds-TD 0-0-0 1-5-0 Fundle Returns: Number-Yds-TD 0-0 0 Stock Daver 0-0 0 0 Vard Quarer 05:58 09:32			
Fair catch 1 2 KICKOFF-YARDS 4258 7.453 Average Yards Per Kickoff 34.5 44.7 Net Yards Per Kickoff 34.5 41 Touchbacks 2 3 Fair Catch Yards 0 0 Punt returns: Number-Yards-TD 0.0 6.0 Average Per Return 0.0 6.0 Kickoff returns: Number-Yds-TD 4.101.0 2.70.0 Average Per Return 0.0 0 Interceptions: Number-Yds-TD 1.14.0 1.50 Fumble Returns: Number-Yds-TD 0.00 1.50 Fundleareums: Number-Yds-TD 0.00 1.50 Fundleareums: Number-Yds-TD 0.00 1.50 Fundleareums: Number-Yds-TD 0.00 0.0 Fundleareums: Number-Yds-TD 0.00 0.0 Fundleareums: Number-Yds-TD 0.00 0.0 Fundleareums: Number-Yds-TD 0.00 0.0 Stockostor 0.00 0.0 0.0 Stockostor 0.00 0.0 <t< td=""><td></td><td></td><td></td></t<>			
KICKOFF-YARDS 4/258 7.453 Average Yards Per Kickoff 64.5 64.7 Net Yards Per Kickoff 34.5 41 Touchbacks 2 3 Fair Catch Yards 0 0 Punt returns: Number-Yards-TD 0.0 6.0 Average Per Return 0.0 6.0 Average Per Return 25.2 35.0 Interceptions: Number-Yds-TD 1-14-0 1-5-0 Average Per Return 9 0 Rucked Fart 9.9 0 Pessession Time 25.10 34:50 1st Quarter 07:07 07:53 2rd Quarter 06:45 08:15 4th Quarter 05:50 09:10 Third-Down Conversions 3:3 5:5 Field goals 0.3 4:5 Field goals 0.3 4:5 PAT Kicks 3:3 5:5 Patter 0:3 4:5			
Average Yards Per Kickoff 64.5 64.7 Net Yards Per Kickoff 34.5 41 Touchbacks 2 3 Fair Catch Yards 0 0 Punt returns: Number-Yards-TD 0-0-0 2:12-0 Average Per Return 0.0 6.0 Kickoff returns: Number-Yds-TD 4:101-0 2:70-0 Average Per Return 25.2 35.0 Interceptions: Number-Yds-TD 0-0-0 1:5-0 Fumble Returns: Number-Yds-TD 0-0-0 1:5-0 Fumble Returns: Number-Yds-TD 0-0-0 1:5-0 Fumble Returns: Number-Yds-TD 0-0-0 1:5-0 Varage Yards -9 0 Possession Time 25:10 34:50 1st Quarter 05:28 09:32 3rd Quarter 05:50 09:10 Third-Down Conversions 3:3 5:5 Touchdowns 3:3 5:5 Touchdowns 3:3 1:5 Field goals 0:3 4:5 Sacke By: Number-Yards <td></td> <td></td> <td></td>			
Net Yards Per Kickoff 34.5 41 Touchbacks 2 3 Fair Catch Yards 0 0 Punt returns: Number-Yards-TD 0-0-0 2-12-0 Average Per Return 0.0 6.0 Average Per Return 0.0 2-70-0 Average Per Return 25.2 35.0 Interceptions: Number-Yds-TD 1-14-0 1-5-0 Fumble Returns: Number-Yds-TD 0-0-0 1-5-0 Fumble Returns: Number-Yds-TD 0-0-0 1-5-0 Miscellaneous Yards -9 0 Possession Time 25:10 34:50 1st Quarter 07:77 07:53 2nd Quarter 06:45 09:32 3rd Quarter 06:45 09:10 Third-Down Conversions 3-12 5-15 Fourth-Down Conversions 3-3 5-5 Touchdowns 3-3 1-5 Field goals 0-3 4-5 Sacks By: Number-Yards 6-28 4-17 PAT Kicks 2-3			
Touchbacks 2 3 Fair Catch Yards 0 0 Punt returns: Number-Yards-TD 0-0-0 2-12-0 Average Per Return 0.0 6.0 Kickoff returns: Number-Yds-TD 4-101-0 2-70-0 Average Per Return 25.2 35.0 Interceptions: Number-Yds-TD 1-14-0 1-5-0 Fumble Returns: Number-Yds-TD 0-0-0 1-5-0 Fundle Returns: Number-Yds-TD 0-0-0 0 Possession Time 25:10 34:50 1st Quarter 07:07 07:53 2nd Quarter 06:45 08:15 4th Quarter 05:50 09:10 Third-Down Conversions 3:12 5:5 Fourb-Down Conversions 3:3 1:5 Field goals 0:3 4:5 Sacks By: Number-Yards 6:28 4:17	-		
Fair Catch Yards 0 0 Punt returns: Number-Yards-TD 0.0 2.12.0 Average Per Return 0.0 6.0 Xokrage Per Return 2.5.0 3.5.0 Interceptions: Number-Yds-TD 1.14.0 1.5-0 Fumble Returns: Number-Yds-TD 0.00 0 Interceptions: Number-Yds-TD 0.00 0 Possession Time 9 0 Possession Time 25:10 34:50 1st Quarter 06:45 08:15 2nd Quarter 05:50 09:10 Third-Down Conversions 3:12 5:15 Fourth-Down Conversions 3:3 1:5 Field goals 0:3 4:5 Sacks By: Number-Yards 6:28 4:17 PAT Kicks 2:3 1:1			
Punt returns: Number-Yards-TD 0.00 2.12.0 Average Per Return 0.0 6.0 Kickoff returns: Number-Yds-TD 4.101.0 2.70.0 Average Per Return 25.2 35.0 Interceptions: Number-Yds-TD 1.14.0 1.5.0 Funble Returns: Number-Yds-TD 0.00 1.5.0 Wiscellaneous Yards 9 0 Possession Time 25:10 34:50 1st Quarter 07:07 07:53 2nd Quarter 06:28 09:32 3rd Quarter 05:50 09:10 Third-Down Conversions 3.12 5.15 Fourth-Down Conversions 3.3 5.5 Touchdowns 3.3 1.5 Field goals 0.3 4.5 Sacks By: Number-Yards 6.28 4.17 PAT Kicks 2.3 1.1 2Pts Conversions 0.2 5.5			
Average Per Return 0.0 6.0 Kickoff returns: Number-Yds-TD 4-101-0 2-70-0 Average Per Return 25.2 35.0 Interceptions: Number-Yds-TD 1.14-0 1-5-0 Fumble Returns: Number-Yds-TD 0-0-0 1-5-0 Wiscellaneous Yards -9 0 Possession Time 25:10 34:50 1st Quarter 07:07 07:53 2nd Quarter 06:45 08:15 4th Quarter 05:50 09:10 Third-Down Conversions 3-12 5-15 Fourth-Down Conversions 3-3 0-0 Red-Zone Scores-Chances 3-3 1-5 Field goals 0-3 4-5 Sacks By: Number-Yards 6-28 4-17 PAT Kicks 23 1-1			
Kickoff returns: Number-Yds-TD 4-101-0 2-70-0 Average Per Return 25.2 35.0 Interceptions: Number-Yds-TD 1-14-0 1-5-0 Fumble Returns: Number-Yds-TD 0-0-0 1-50 Fumble Returns: Number-Yds-TD 0-0-0 1-50 Miscellaneous Yards -9 0 Possession Time 25:10 34:50 1st Quarter 07:07 07:53 2nd Quarter 06:45 08:15 4th Quarter 05:50 09:10 Third-Down Conversions 3-12 5-15 Fourth-Down Conversions 3-3 0-0 Red-Zone Scores-Chances 3-3 5-5 Touchdowns 3-3 4-5 Field goals 0-3 4-5 PAT Kicks 6-28 4-17 PAT Kicks 2-3 1-1 Pat Kicks 0-0 0-0 Field Goals 0-0 0-0			
Average Per Return 25.2 35.0 Interceptions: Number-Yds-TD 1-14-0 1-5-0 Fumble Returns: Number-Yds-TD 0-0-0 1-5-0 Miscellaneous Yards -9 0 Possession Time 25:10 34:50 1st Quarter 07:07 07:53 2nd Quarter 06:45 08:15 4th Quarter 05:50 09:10 Third-Down Conversions 3-12 5-15 Fourth-Down Conversions 3-3 0-0 Red-Zone Scores-Chances 3-3 1-5 Field goals 0-3 4-5 Sacks By: Number-Yards 6-28 4-17 PAT Kicks 2-3 1-1 PPS Conversions 0-0 0-0			
Interceptions: Number-Yds-TD 1-14-0 1-5-0 Fumble Returns: Number-Yds-TD 0-0-0 1-5-0 Miscellaneous Yards -9 0 Possession Time 25:10 34:50 1st Quarter 07:07 07:53 2nd Quarter 06:45 08:15 3rd Quarter 06:45 08:15 4th Quarter 05:50 09:10 Third-Down Conversions 3-12 5-15 Fourth-Down Conversions 3-3 5-5 Touchdowns 3-3 1-5 Field goals 0-3 4-5 Sacks By: Number-Yards 6-28 4-17 PAT Kicks 2-3 1-1 Pat Kicks 2-3 5-5			
Fumble Returns: Number-Yds-TD 0-0-0 1-5-0 Miscellaneous Yards -9 0 Possession Time 25:10 34:50 1st Quarter 07:07 07:53 2nd Quarter 06:45 08:15 4th Quarter 05:50 09:10 Third-Down Conversions 3-12 5-15 Fourth-Down Conversions 1-3 0-0 Red-Zone Scores-Chances 3-3 5-5 Touchdowns 3-3 1-5 Field goals 0-3 4-17 PAT Kicks 2-3 1-1 PPts Conversions 0-0 0-0 Field Goals 0-2 5-5	-		
Miscellaneous Yards -9 0 Possession Time 25:10 34:50 1st Quarter 07:07 07:53 2nd Quarter 06:45 09:32 3rd Quarter 06:45 08:15 4th Quarter 05:50 09:10 Third-Down Conversions 3-12 5-15 Fourth-Down Conversions 1-3 0-0 Red-Zone Scores-Chances 3-3 5-5 Touchdowns 3-3 1-5 Field goals 0-3 4-5 Sacks By: Number-Yards 6-28 4-17 PAT Kicks 2-3 1-1 PPts Conversions 0-0 0-0 Field Goals 0-2 5-5			
Possession Time 25:10 34:50 1st Quarter 07:07 07:53 2nd Quarter 05:28 09:32 3rd Quarter 06:45 08:15 4th Quarter 05:50 09:10 Third-Down Conversions 3-12 5-15 Fourth-Down Conversions 1-3 0-0 Red-Zone Scores-Chances 3-3 5-5 Touchdowns 3-3 1-5 Field goals 0-3 4-5 Sacks By: Number-Yards 6-28 4-17 PAT Kicks 2-3 1-1 2Pts Conversions 0-0 0-0 Field Goals 0-2 5-5			
1st Quarter 07:07 07:53 2nd Quarter 05:28 09:32 3rd Quarter 06:45 08:15 4th Quarter 05:50 09:10 Third-Down Conversions 3-12 5-15 Fourh-Down Conversions 1-3 0-0 Red-Zone Scores-Chances 3-3 5-5 Touchdowns 3-3 1-5 Field goals 0-3 4-5 Sacks By: Number-Yards 6-28 4-17 PAT Kicks 2-3 1-1 Pat Sconversions 0-0 0-0 Field Goals 0-2 5-5			
2nd Quarter 05:28 09:32 3rd Quarter 06:45 08:15 4th Quarter 05:50 09:10 Third-Down Conversions 3-12 5-15 Fourth-Down Conversions 1-3 0-0 Red-Zone Scores-Chances 3-3 5-5 Touchdowns 3-3 1-5 Field goals 0-3 4-5 Sacks By: Number-Yards 6-28 4-17 PAT Kicks 2-3 1-1 PHS Conversions 0-0 0-0 Field Goals 0-2 5-5			
3rd Quarter 06:45 08:15 4th Quarter 05:50 09:10 Third-Down Conversions 3-12 5-15 Fourth-Down Conversions 1-3 0-0 Red-Zone Scores-Chances 3-3 5-5 Touchdowns 3-3 1-5 Field goals 0-3 4-5 Sacks By: Number-Yards 6-28 4-17 PAT Kicks 2-3 1-1 2Pts Conversions 0-0 0-0 Field Goals 0-2 5-5			
4th Quarter 05:50 09:10 Third-Down Conversions 3-12 5-15 Fourth-Down Conversions 1-3 0-0 Red-Zone Scores-Chances 3-3 5-5 Touchdowns 3-3 1-5 Field goals 0-3 4-5 Sacks By: Number-Yards 6-28 4-17 PAT Kicks 2-3 1-1 Pts Conversions 0-0 0-0 Field Goals 0-2 5-5			
Third-Down Conversions 3-12 5-15 Fourth-Down Conversions 1-3 0-0 Red-Zone Scores-Chances 3-3 5-5 Touchdowns 3-3 1-5 Touchdowns 3-3 4-5 Field goals 0-3 4-5 Sacks By: Number-Yards 6-28 4-17 PAT Kicks 2-3 1-1 EPts Conversions 0-0 0-0 Field Goals 0-2 5-5			
Fourth-Down Conversions1-30-0Red-Zone Scores-Chances3-35-5Touchdowns3-31-5Touchdowns3-34-5Field goals0-34-5Sacks By: Number-Yards6-284-17PAT Kicks2-31-12Pts Conversions0-00-0Field Goals0-25-5			
Red-Zone Scores-Chances3-35-5Touchdowns3-31-5Field goals0-34-5Sacks By: Number-Yards6-284-17PAT Kicks2-31-12Pts Conversions0-00-0Field Goals0-25-5			
Touchdowns3-31-5Field goals0-34-5Sacks By: Number-Yards6-284-17PAT Kicks2-31-12Pts Conversions0-00-0Field Goals0-25-5			
Field goals 0-3 4-5 Sacks By: Number-Yards 6-28 4-17 PAT Kicks 2-3 1-1 2Pts Conversions 0-0 0-0 Field Goals 0-2 5-5			
Sacks By: Number-Yards 6-28 4-17 PAT Kicks 2-3 1-1 2Pts Conversions 0-0 0-0 Field Goals 0-2 5-5			
PAT Kicks 2-3 1-1 2Pts Conversions 0-0 0-0 Field Goals 0-2 5-5	-		
2Pts Conversions 0-0 0-0 Field Goals 0-2 5-5			
Field Goals 0-2 5-5			
Points off Turnover 6 3			
	Points off Turnover	6	3





FULL GAME

#	Name		Solo	Ast	Total	Sacks-Yds	TFL-Yds	FF	FR-Yds	Int-Yds	BrUp	Blks	QBH
20	Jonas Sanker		8	2	10	0.0-0	0.0-0	0	1-0	1-14	0	0	0
6	Nick Jackson		6	4	10	1.0-1	1.0-1	0	0-0	0-0	0	0	0
8	Darrius Bratton		6	3	9	0.0-0	0.0-0	0	0-0	0-0	0	0	0
27	Langston Long		6	2	8	0.0-0	0.0-0	1	0-0	0-0	0	0	0
90	Jahmeer Carter		4	2	6	0.0-0	1.0-1	0	0-0	0-0	0	0	0
7	James Jackson		4	2	6	0.0-0	0.0-0	0	0-0	0-0	0	0	0
3	Anthony Johnson		4	1	5	0.0-0	0.0-0	0	0-0	0-0	1	0	0
15	Chico Bennett, Jr.		3	1	4	2.0-14	2.0-14	0	1-0	0-0	0	0	0
23	Fentrell Cypress II		2	1	3	0.0-0	0.0-0	0	0-0	0-0	3	0	0
82	Kameron Butler		2	0	2	0.0-0	1.0-1	1	0-0	0-0	0	0	0
93	Jonathan Horton		1	1	2	0.0-0	0.0-0	1	0-0	0-0	0	0	0
94	Aaron Faumui		1	1	2	1.0-5	1.0-5	0	0-0	0-0	0	0	0
67	Derek Devine		1	0	1	0.0-0	0.0-0	0	0-0	0-0	0	0	0
22	Elijah Gaines		1	0	1	0.0-0	0.0-0	0	0-0	0-0	0	0	0
1	Paul Akere		1	0	1	1.0-1	1.0-1	0	0-0	0-0	0	0	0
42	Kendall Cross		1	0	1	0.0-0	0.0-0	0	0-0	0-0	0	0	0
10	Ben Smiley III		1	0	1	1.0-7	1.0-7	0	0-0	0-0	0	0	0
31	Micah Gaffney		0	1	1	0.0-0	0.0-0	0	0-0	0-0	0	0	0
33	Josh Ahern		0	1	1	0.0-0	0.0-0	0	0-0	0-0	0	0	1
21	Donovan Johnson		0	0	0	0.0-0	0.0-0	0	1-0	0-0	0	0	0
		Totals	52	22	74	6.0-28	8.0-30	3	3-0	1-14	4	0	1

SYRACUSE

# Na	ame	So	lo	Ast	Total	Sacks-Yds	TFL-Yds	FF	FR-Yds	Int-Yds	BrUp	Blks	QBH
3 Mil	kel Jones	8	;	1	9	0.0-0	0.0-0	0	0-0	0-0	0	0	0
0 Du	ice Chestnut	5	5	0	5	0.0-0	0.0-0	0	0-0	0-0	0	0	0
12 An	war Sparrow	4	ŀ	1	5	0.0-0	0.0-0	0	0-0	0-0	2	0	0
2 Ma	arlowe Wax	2	2	3	5	1.0-2	1.0-2	0	0-0	0-0	0	0	1
54 Jat	tius Geer	2	2	2	4	0.0-0	0.0-0	0	0-0	0-0	1	1	3
23 Ju	stin Barron	3	}	0	3	0.0-0	1.0-2	0	0-0	0-0	0	0	0
93 Ca	aleb Okechukwu	3	}	0	3	2.0-10	2.0-10	0	0-0	0-0	0	0	2
8 Ga	arrett Williams	2	2	1	3	0.0-0	0.0-0	1	1-5	1-5	1	0	0
10 Alij	ijah Clark	2	2	1	3	0.0-0	0.0-0	0	0-0	0-0	0	0	0
19 Ro	b Hanna	2	2	1	3	0.0-0	0.0-0	0	0-0	0-0	0	0	0
14 Jas	son Simmons Jr.	1		2	3	0.0-0	0.0-0	0	0-0	0-0	1	0	0
90 Te	erry Lockett	2	2	0	2	0.0-0	0.0-0	0	0-0	0-0	0	0	0
45 Ke	evon Darton	C)	2	2	0.0-0	0.0-0	0	0-0	0-0	0	0	1
17 Ste	eve Linton	1		0	1	0.0-0	1.0-1	0	0-0	0-0	0	0	1
99 Elij	ijah Fuentes-Cundiff	1		0	1	0.0-0	0.0-0	0	0-0	0-0	0	0	0
63 Ch	nristopher Bleich	1		0	1	0.0-0	0.0-0	0	0-0	0-0	0	0	0
42 Au	ustin Roon	1		0	1	0.0-0	0.0-0	0	0-0	0-0	0	0	0
16 Leo	on Lowery	1		0	1	1.0-5	1.0-5	0	0-0	0-0	0	0	0
1 Ja'	'Had Carter	C)	0	0	0.0-0	0.0-0	0	0-0	0-0	1	0	0
18 Eri	ic Coley	C)	0	0	0.0-0	0.0-0	0	0-0	0-0	1	0	0
	To	tals 4 ⁻	1	14	55	4.0-17	6.0-20	1	1-5	1-5	7	1	8





VIRGINIA

Pos	##	OFFENSE	Pos	##	OFFENSE
WR	1	Davis Jr., Lavel	TE	19	Gadsden II, Oronde
RB	2	Jones, Perris	WR	2	Pena, Trebor
WR	3	Wicks, Dontayvion	RB	_ 34	Tucker, Sean
QB	5	Armstrong, Brennan	OL	52	Vettorello, Carlos
OL	51	Furnish, Ty	OL	57	Davis, Dakota
OL	65	Leech, Jonathan	QB	6	Shrader, Garrett
OL	67	Devine, Derek	OL	60	Bergeron, Matthew
OL	68	Taylor, Logan	OL	63	Bleich, Christopher
OL	76	Flores, John Paul	WR	7	Cooper, Devaughn
TE	85	Misch, Grant	OL	76	Ellis, Kalan
WR	99	Thompson, Keytaon	WR	82	Alford, Damien
Pos	##	DEFENSE	Pos	##	DEFENSE
LB	15	Bennett, Jr., Chico	DB	0	Chestnut, Duce
DB	20	Sanker, Jonas	DB	1	Carter, Ja'Had
DB	23	Cypress II, Fentrell	DB	10	Clark, Alijah
DB	27	Long, Langston	LB	12	Sparrow, Anwar
DB	3	Johnson, Anthony	LB	2	Wax, Marlowe
LB	33	Ahern, Josh	DB	23	Barron, Justin
LB	6	Jackson, Nick	LB	3	Jones, Mikel
DB	8	Bratton, Darrius	DL	54	Geer, Jatius
DL	82	Butler, Kameron	DB	8	Williams, Garrett
		Oesten Jahmaan	DL	90	Lockett, Terry
DL	90	Carter, Jahmeer	DL	00	Lookett, Teny

SYRACUSE

Virginia

0-Brown, Cody, 1-Akere, Paul, 10-Smiley III, Ben, 13-Stewart, Hunter, 13-Rayman, Jared, 17-Bettridge, Will, 18-Diatta, Michael, 18-Clifford, Josh, 19-Agunloye, Olasunkonmi, 20-Brown, Xavier, 21-Johnson, Donovan, 22-Gaines, Elijah, 26-Davies, Ethan, 26-Baker, Jaylon, 28-Brady, Sam, 29-Herard, Dave, 31-Gaffney, Micah, 38-Sparks, Daniel, 40-Farrell, Brendan, 41-Perry, D'Sean, 42-Cross, Kendall, 44-Wood Jr., Sackett, 45-Livingston, Aidan, 49-McCarron, Josh, 5-Chalmers, Chayce, 6-Starling, Demick, 7-Jackson, James, 7-Hollins, Mike, 77-Josey, Noah, 78-Johnson III, Jestus, 79-McGhee, Colby, 89-Rawlings, Joshua, 91-Camper, Jack, 93-Horton, Jonathan, 95-Davis, Devontae

Syracuse

11-Long, Kendall, 13-Hayes, C.J., 14-Simmons Jr., Jason, 16-Lowery, Leon, 17-Linton, Steve, 17-Hatcher, Umari, 18-Coley, Eric, 19-Hanna, Rob, 20-Johnson, Isaiah, 20-Allen, LeQuint, 24-Wilson, Jeremiah, 33-Escobar Jr., Mario, 33-Dolan, Ryan, 36-Von Marburg, Max, 42-Roon, Austin, 43-Midkiff, Mike, 45-Darton, Kevon, 46-Bolinsky, Aaron, 46-Bailey, Kadin, 47-Hoeh, Wes, 55-Ilaoa, Josh, 58-Jaquez Jr., Denis, 81-Mang, Maximilian, 88-Mahar Jr., Steven, 9-Jackson, Courtney, 91-Szmyt, Andre, 92-Denaburg, Brady, 99-Fuentes-Cundiff, Elijah





VIRGINIA

	ļ		Drive S	tarted			Driv	ve Ended		Consu	umed
Team	Qtr	Spot	Time		ained	Spot	Time		How lost	PI - Yds	ТОР
UVA	1st	UVA25	12:18	Kic	koff	SYR33	07:27		Missed FG	10 - 42	04:51
UVA		SYR37	07:20	Fun	nble	SYR31	05:17		Missed FG	4 - 6	02:03
UVA		UVA29	00:54	Kic	koff	UVA33	00:47		Fumble	1 - 4	00:07
UVA	2nd	UVA16	14:06	Kic	koff	UVA21	12:48		Punt	3 - 5	01:18
UVA		SYR32	11:32	Interc	eption	SYR25	10:32		Downs	4 - 7	01:00
UVA		UVA25	08:23	Pu	unt	UVA42	06:43		Punt	5 - 17	01:40
UVA		UVA10	01:14	Kic	koff	UVA33	00:00		End of half	6 - 23	01:14
UVA	3rd	UVA25	15:00	Kic	koff	SYR00	09:46		TOUCHDOWN	10 - 75	05:14
UVA		SYR13	09:40	Kic	koff	SYR00	09:26		TOUCHDOWN	2 - 13	00:14
UVA		UVA23	07:23	Pu	unt	UVA23	06:30		Punt	3 - 0	00:53
UVA		UVA25	00:24	Kic	koff	UVA43	14:05		Punt	5 - 18	01:19
UVA	4th	SYR36	13:01	Fun	nble	SYR36	12:50		Interception	1 - 0	00:11
UVA		UVA25	09:48	Ρι	unt	SYR00	05:51		TOUCHDOWN	10 - 75	03:57
UVA		UVA29	01:08	Kic	koff	UVA47	00:27		Downs	5 - 18	00:41
Virginia				Q1	Q2	Q3		Q4	H1	H2	Total
Time of po	ssession			07:07	05:28	06:45		05:50	12:35	12:35	25:10
3rd down c	conversions	;		2-4	0-3	1-3		0-2	2-7	1-5	3-12
Average fi	eld position	I.		UVA39	UVA30	UVA40		UVA39	UVA34	UVA40	UVA37
4th down c	onversions	;		0-0	0-1	0-0		1-2	0-1	1-2	1-3

SYRACUSE

			Driv	e Started			Drive En	ded	Cons	umed
Team	Qtr	Spot	Time	Ob	tained	Spot	Time	How lost	PI - Yds	TOP
SYR	1st	UVA41	15:00	K	ickoff	UVA00	12:18	*TOUCHDOWN	5 - 41	02:42
SYR		SYR33	07:27	FieldG	oalMissed	SYR37	07:20	Fumble	1 - 4	00:07
SYR		SYR31	05:17	FieldG	oalMissed	UVA08	01:00	*FIELD GOAL	11 - 61	04:17
SYR		UVA28	00:47	Fu	umble	UVA14	14:15	*FIELD GOAL	4 - 14	01:32
SYR	2nd	SYR33	12:48	F	Punt	SYR33	11:32	Interception	3 - 0	01:16
SYR		SYR25	10:32	D	owns	SYR35	08:23	Punt	4 - 10	02:09
SYR		SYR13	06:43	F	Punt	UVA10	01:21	*FIELD GOAL	11 - 77	05:22
SYR	3rd	SYR25	09:26	K	ickoff	SYR33	07:23	Punt	3 - 8	02:03
SYR		SYR20	06:30	F	Punt	UVA22	00:24	*FIELD GOAL	14 - 58	06:06
SYR	4th	SYR15	14:05	F	Punt	SYR36	13:01	Fumble	3 - 21	01:04
SYR		SYR20	12:50	Inter	rception	SYR33	09:48	Punt	5 - 13	03:02
SYR		SYR25	05:51	K	ickoff	UVA13	01:14	*FIELD GOAL	11 - 62	04:37
SYR		UVA47	00:27	D	owns	UVA48	00:00	End of half	11	00:27
Syracuse				Q1	Q2	Q3	Q4	H1	H2	Total
Time of po	ossession			07:53	09:32	08:15	09:10	17:25	17:25	34:50
3rd down	conversion	S		2-4	0-3	3-5	0-3	2-7	3-8	5-15
Average fi	ield positio	n		SYR49	SYR24	SYR23	SYR28	SYR38	SYR26	SYR33
4th down	conversion	S		0-0	0-0	0-0	0-0	0-0	0-0	0-0





			Drive	Started		Drive I	Ended	Consu	med
Team	Qtr	Spot	Time	Obtained	Spot	Time	How lost	PI - Yds	TOP
SYR	1st	UVA41	15:00	Kickoff	UVA00	12:18	*TOUCHDOWN	5 - 41	02:42
UVA		UVA25	12:18	Kickoff	SYR33	07:27	Missed FG	10 - 42	04:51
SYR		SYR33	07:27	FieldGoalMissed	SYR37	07:20	Fumble	1 - 4	00:07
UVA		SYR37	07:20	Fumble	SYR31	05:17	Missed FG	4 - 6	02:03
SYR		SYR31	05:17	FieldGoalMissed	UVA08	01:00	*FIELD GOAL	11 - 61	04:17
UVA		UVA29	00:54	Kickoff	UVA33	00:47	Fumble	1 - 4	00:07
SYR		UVA28	00:47	Fumble	UVA14	14:15	*FIELD GOAL	4 - 14	01:32
UVA	2nd	UVA16	14:06	Kickoff	UVA21	12:48	Punt	3 - 5	01:18
SYR		SYR33	12:48	Punt	SYR33	11:32	Interception	3 - 0	01:16
UVA		SYR32	11:32	Interception	SYR25	10:32	Downs	4 - 7	01:00
SYR		SYR25	10:32	Downs	SYR35	08:23	Punt	4 - 10	02:09
UVA		UVA25	08:23	Punt	UVA42	06:43	Punt	5 - 17	01:40
SYR		SYR13	06:43	Punt	UVA10	01:21	*FIELD GOAL	11 - 77	05:22
UVA		UVA10	01:14	Kickoff	UVA33	00:00	End of half	6 - 23	01:14
UVA	3rd	UVA25	15:00	Kickoff	SYR00	09:46	*TOUCHDOWN	10 - 75	05:14
UVA		SYR13	09:40	Kickoff	SYR00	09:26	*TOUCHDOWN	2 - 13	00:14
SYR		SYR25	09:26	Kickoff	SYR33	07:23	Punt	3 - 8	02:03
UVA		UVA23	07:23	Punt	UVA23	06:30	Punt	3 - 0	00:53
SYR		SYR20	06:30	Punt	UVA22	00:24	*FIELD GOAL	14 - 58	06:06
UVA		UVA25	00:24	Kickoff	UVA43	14:05	Punt	5 - 18	01:19
SYR	4th	SYR15	14:05	Punt	SYR36	13:01	Fumble	3 - 21	01:04
UVA		SYR36	13:01	Fumble	SYR36	12:50	Interception	1 - 0	00:11
SYR		SYR20	12:50	Interception	SYR33	09:48	Punt	5 - 13	03:02
UVA		UVA25	09:48	Punt	SYR00	05:51	*TOUCHDOWN	10 - 75	03:57
SYR		SYR25	05:51	Kickoff	UVA13	01:14	*FIELD GOAL	11 - 62	04:37
UVA		UVA29	01:08	Kickoff	UVA47	00:27	Downs	5 - 18	00:41
SYR		UVA47	00:27	Downs	UVA48	00:00	End of half	11	00:27



Χ7

1st Quarter

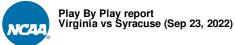
Virginia wins toss and defers; SYR will receive; UVA will defend East end-zone. #40 B.Farrell kickoff 63 yards to the SYR02 #2 T.Pena return 57 yards to the UVA41 (#31 M.Gaffney; #93 J.Horton). Syracuse drive starts at 15:00 P1 1-10 UVA41 No Huddle-Shotgun #6 G.Shrader pass complete deep middle to #19 O.Gadsden II for 11 yards to the UVA30 (#20 J.Sanker), 1ST DOWN. P2 1-10 UVA30 No Huddle-Shotgun #6 G.Shrader pass complete deep middle to #19 O.Gadsden II for 18 yards to the UVA12 (#27 L.Long), 1ST DOWN. 1-10 UVA12 No Huddle-Shotgun #34 S.Tucker rush middle for 4 yards gain to the UVA08 (#23 F.Cypress II). UVA08 No Huddle-Shotgun #34 S.Tucker rush right for 1 yard gain to the UVA07 (#15 C.Bennett, Jr.). 2-6 UVA07 No Huddle-Shotgun #6 G.Shrader pass complete short left to #34 S.Tucker for 4 yards to the UVA03 (#23 F.Cypress II) 3-5 PENALTY SYR Holding 10 yards from UVA07 to UVA17. NO PLAY. 3-15 UVA17 No Huddle-Shotgun #6 G.Shrader rush right for 17 yards gain to the UVA00 TOUCHDOWN, clock 12:18, 1ST DOWN. R3 UVA03 #91 A.Szmyt kick attempt good (H: #23 J.Barron, LŚ: #46 A.Bolinsky) Virginia 0, Syracuse 7. 5 plays, 41 yards, 02:42 #92 B.Denaburg kickoff 65 yards to the UVA00, Touchback. Virginia drive starts at 12:18 1-10 UVA25 No Huddle-Shotgun #5 B.Armstrong pass complete short left to #3 D.Wicks for 5 yards to the UVA30 (#90 T.Lockett). UVA30 No Huddle-Shotgun #5 B.Armstrong pass complete short right to #99 K.Thompson for 2 yards loss to the UVA28 (#23 2-5 J.Barron). UVA28 No Huddle-Shotgun #5 B.Armstrong rush middle for 7 yards gain to the UVA35 (#3 M.Jones), 1ST DOWN. 3-7 R1 1-10 UVA35 No Huddle-Shotgun #5 B.Armstrong pass incomplete short middle to #99 K.Thompson broken up by #1 J.Carter. 2-10 UVA35 No Huddle-Shotgun #7 M.Hollins rush middle for 3 yards gain to the UVA38 (#90 T.Lockett). UVA38 No Huddle-Shotgun #5 B.Armstrong pass complete deep left to #3 D.Wicks for 11 yards to the UVA49 (#0 D.Chestnut), 1ST P2 3-7 DOWN 1-10 UVA49 No Huddle-Shotgun #5 B.Armstrong pass incomplete short middle to #1 L.Davis Jr. PENALTY SYR Pass Interference 15 ХЗ yards from UVA49 to SYR36, 1ST DOWN. NO PLAY. 1-10 SYR36 No Huddle-Shotgun #99 K.Thompson rush right for 9 yards gain to the SYR27 (#8 G.Williams). SYR27 No Huddle-Shotgun #2 P.Jones rush right for 1 yard loss to the SYR28 (#17 S.Linton). 2-1 SYR28 PENALTY UVA False Start 5 yards from SYR28 to SYR33. NO PLAY. 3-2 3-7 SYR33 No Huddle-Shotgun #5 B.Armstrong pass incomplete short middle to #99 K.Thompson QB hurried by #2 M.Wax. SYR33 #40 B.Farrell field goal attempt from 50 yards NO GOOD (H: #13 J.Rayman, LS: #45 A.Livingston), clock 07:27. 4-7 10 plays, 42 yards, 04:51 Svracuse drive starts at 07:27 1-10 SYR33 No Huddle-Shotgun #34 S.Tucker rush middle for 4 yards gain to the SYR37 fumbled by #34 S.Tucker at SYR37 forced by #82 K.Butler recovered by UVA #20 J.Sanker at SYR37, End Of Play. 1 plays, 4 yards, 00:07 Virginia drive starts at 07:20 1-10 SYR37 No Huddle-Shotgun #5 B.Armstrong rush middle for 7 yards gain to the SYR30 (#12 A.Sparrow). SYR30 No Huddle-Shotgun #20 X.Brown rush middle for 1 yard gain to the SYR29 (#12 A.Sparrow). 2-3SYR29 No Huddle-Shotgun #5 B.Armstrong sacked for loss of 2 yards to the SYR31 (#2 M.Wax). 3-2 4-4 SYR31 #40 B.Farrell field goal attempt from 48 yards NO GOOD (H: #13 J.Rayman, LS: #45 A.Livingston), clock 05:17. 4 plays, 6 yards, 02:03 Syracuse drive starts at 05:17 1-10 SYR31 No Huddle-Shotgun #6 G.Shrader pass incomplete short middle to #81 M.Mang QB hurried by #33 J.Ahern. 2-10 SYR31 No Huddle-Shotgun #6 G.Shrader pass complete deep middle to #2 T.Pena for 12 yards to the SYR43 (#27 L.Long), 1ST P4 DOWN. 1-10 SYR43 PENALTY SYR False Start 5 yards from SYR43 to SYR38. NO PLAY. 1-15 SYR38 No Huddle-Shotgun #6 G.Shrader pass incomplete short left to #9 C.Jackson broken up by #23 F.Cypress II. 2-15 SYR38 No Huddle-Shotgun #6 G.Shrader pass complete short middle to #19 O.Gadsden II for 6 yards to the SYR44 (#27 L.Long). SYR44 No Huddle-Shotgun #6 G.Shrader pass complete deep middle to #19 O.Gadsden II for 29 yards to the UVA27 (#8 P5 3-9 D.Bratton), 1ST DOWN. 1-10 UVA27 No Huddle-Shotgun #34 S.Tucker rush middle for 2 yards gain to the UVA25 (#6 N.Jackson). 2-8 UVA25 PENALTY SYR False Start 5 yards from UVA25 to UVA30. NO PLAY. 2-13 UVA30 No Huddle-Shotgun #6 G.Shrader pass complete deep left to #34 S.Tucker for 15 yards to the UVA15 (#6 N.Jackson; #33 P6 J.Ahern), 1ST DOWN. 1-10 UVA15 No Huddle-Shotgun #34 S.Tucker rush middle for 2 yards gain to the UVA13 (#15 C.Bennett, Jr.; #90 J.Carter). 2-8 UVA13 No Huddle-Shotgun #34 S.Tucker rush middle for 5 yards gain to the UVA08 (#3 A.Johnson). 3-3 UVA08 No Huddle-Shotgun #6 G.Shrader pass incomplete short middle to #82 D.Alford. UVA08 #91 A.Szmyt field goal attempt from 26 yards GOOD (H: #23 J.Barron, LS: #46 A.Bolinsky), clock 01:00. 4-3 Virginia 0, Syracuse 10. 11 plays, 61 yards, 04:17 #92 B.Denaburg kickoff 63 yards to the UVA02 #6 D.Starling return 27 yards to the UVA29 (#3 M.Jones). Virginia drive starts at 00:54 1-10 UVA29 No Huddle-Shotgun #5 B.Armstrong rush right for 4 yards gain to the UVA33 fumbled by #5 B.Armstrong at UVA33 forced by #8 G.Williams recovered by SYR #8 G.Williams at UVA33 #8 G.Williams return 5 yards to the UVA28 (#67 D.Devine). 1 plays, 4 yards, 00:07

Syracuse drive starts at 00:47

1-10 UVA28 No Huddle-Shotgun #2 T.Pena pass incomplete short right PENALTY UVA Pass Interference 14 yards from UVA28 to UVA14, 1ST DOWN. NO PLAY.

POWERED BY genius sports

- 1-10 UVA14 No Huddle-Shotgun #34 S.Tucker rush middle for 2 yards gain to the UVA12 (#27 L.Long).
- 2-8 UVA12 No Huddle-Shotgun #6 G.Shrader pass incomplete short right to #7 D.Cooper.



		Time		1st D	owns		Conve	ersions			
Summary	Score	Poss	R	Р	Х	т	3rd	4td	Rushing	Passing	Penalties
Virginia	0	07:07	1	1	1	3	2-4	0-0	8-28	3-5-0-14	2-19
Syracuse	10	07:53	1	5	1	7	2-3	0-0	8-37	6-10-0-91	4-35





0-10

FIRST QUARTER									UVA				SYF	1	
Score									0				10		
FIRST DOWNS									3				7		
RUSHES-YARDS (NET	Г)								8-28				8-37	,	
PASSING YDS (NET)									14				91		
Passes Cmp-Att-Int									3-5-0				6-10-	0	
TOTAL OFFENSE PL	AYS-YA	RDS							13-42				18-12	28	
Fumble Returns-Yards									0-0				1-5		
Punt Returns-Yards									0-0				0-0		
Kickoff Returns-Yards									1-27				1-57	,	
Interception Returns-Ya	ards								0-0				0-0		
Punts (Number-Avg)									0-0.0				0-0.0)	
Fumbles-Lost									1-1				1-1		
Penalties-Yards									2-19				4-35	5	
Possession Time									07:07				07:53	3	
Third-Down Conversion	S								2 of 4				2 of 3	3	
Fourth-Down Conversion	ons								0 of 0				0 of (0	
Red-Zone Scores-Char	ices								0-0				3-3		
		VIRG	INIA						5	SYRA	CUSE				
Rushing	No.	Gain	Loss	Net	TD	Lg	Avg	Rushing	No.	Gain	Loss	Net	TD	Lg	
Brennan Armstrong	4	18	2	16	0	7	4.0	Sean Tucker	7	20	0	20	0	5	
Keytaon Thompson	1	9	0	9	0	9	9.0	Garrett Shrader	1	17	0	17	1	17	1
Mike Hollins	1	3	0	3	0	3	3.0								
Xavier Brown	1	1	0	1	0	1	1.0								
Passing	C-A-	I Y	′ds ⁻	TD	Long)	Sack	Passing	C-A-	-1	Yds	TD	Lon	g	Sa
Brennan Armstrong	3-5-0)	14	0	11		1	Garrett Shrader	6-10-	-0	91	0	29		(
Receiving	TAR	No.	Yards	5 Y/	AC	TD	Long	Receiving	TAR	No.	Yards	S Y	AC	TD	Lo
Dontayvion Wicks	2	2	16	(6	0	11	Oronde Gadsden II	4	4	64	1	2	0	2
Keytaon Thompson	3	1	-2	(C	0	0	Sean Tucker	1	1	15	1	5	0	1
								Trebor Pena	1	1	12	(0	0	1
								Maximilian Mang	1	0	0	(0	0	
Punting	No.	Yds	Avg	Lo	ng	In20	ТВ	Punting	No.	Yds	Avg	Lo	ng	In20	
Punt Returns	No.		Yards		TD	L	ong	Punt Returns	No.		Yards		TD	L	.onę
Kick Returns	No.		Yards		TD	L	ong	Kick Returns	No.		Yards		TD	L	.on
Demick Starling	1		27		0		27	Trebor Pena	1		57		0		57
Tackles	UA-	Α	Total		Sacks		TFL	Tackles	UA-	A	Total		Sacks		T
Langston Long	4-0)	4		0.0		0.0	Anwar Sparrow	2-0)	2		0.0		0
Chico Bennett, Jr.	1-1		2		0.0		0.0	Garrett Williams	2-0		2		0.0		0
Nick Jackson	1-1		2		0.0		0.0	Mikel Jones	2-0		2		0.0		0
Anthony Johnson	1-0		1		0.0		0.0	Terry Lockett	2-0		2		0.0		0
Qtr Time Scoring P								,			_				,
a	,		l rush (#9												

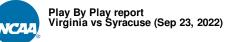
1st 01:00 SYR - #91 A.Szmyt 26 yd FG, 11-61, 04:17



2nd Quarter

		2nd Quarter	
3-8 4-10	UVA12 UVA14	No Huddle-Shotgun #6 G.Shrader sacked for loss of 2 yards to the UVA14 (#15 C.Bennett, Jr.). #91 A.Szmyt field goal attempt from 32 yards GOOD (H: #23 J.Barron, LS: #46 A.Bolinsky), clock 14:15.	
		Virginia 0, Syracuse 13.	
		<i>4 plays, 14 yards, 01:32</i> #92 B.Denaburg kickoff 65 yards to the UVA00 #6 D.Starling return 26 yards to the UVA26 (#3 M.Jones) PENALTY UVA Holding declined UVA Holding 10 yards from UVA26 to UVA16.	
		e starts at 14:06 No Huddle-Shotgun #2 P.Jones rush right for 0 yards to the UVA16 (#99 E.Fuentes-Cundiff).	
2-10	UVA16 UVA21	No Huddle-Shotgun #2 I Solies has high for 9 yards to the 0 varb (#35 Lifet defies Outling). No Huddle-Shotgun #5 B.Armstrong pass complete short left to #3 D.Wicks for 5 yards to the UVA21 (#0 D.Chestnut). No Huddle-Shotgun #5 B.Armstrong pass incomplete short left to #3 D.Wicks. #38 D.Sparks punt 46 yards to the SYR33, out of bounds at SYR33. <i>3 plays, 5 yards, 01:18</i>	
		ve starts at 12:48	
2-11	SYR32	No Huddle-Shotgun #34 S.Tucker rush middle for 1 yard loss to the SYR32 (#90 J.Carter). No Huddle-Shotgun #34 S.Tucker rush middle for 1 yard gain to the SYR33 (#94 A.Faumui; #90 J.Carter). No Huddle-Shotgun #6 G.Shrader pass intercepted by #20 J.Sanker at SYR46 #20 J.Sanker return 14 yards to the SYR32 (#63 C.Bleich).	
		3 plays, 0 yards, 01:16	
1-10 2-10 3-10 3-15	SYR32 SYR32 SYR32 SYR37	e starts at 11:32 No Huddle-Shotgun #5 B.Armstrong pass incomplete short right to #1 L.Davis Jr. QB hurried by #45 K.Darton. No Huddle-Shotgun #5 B.Armstrong pass incomplete short right to #99 K.Thompson QB hurried by #93 C.Okechukwu. PENALTY UVA False Start 5 yards from SYR32 to SYR37. NO PLAY. No Huddle-Shotgun #5 B.Armstrong pass complete deep left to #3 D.Wicks for 12 yards to the SYR25 (#3 M.Jones). No Huddle-Shotgun #5 B.Armstrong pass incomplete short right to #99 K.Thompson broken up by #8 G.Williams QB hurried	
		by #93 C.Okechukwu. 4 plays, 7 yards, 01:00	
		ve starts at 10:32	
		No Huddle-Shotgun #6 G.Shrader pass complete deep right to #9 C.Jackson for 14 yards to the SYR39 (#3 A.Johnson), 1ST DOWN.	P8
		No Huddle-Shotgun #6 G.Shrader pass complete short left to #34 S.Tucker for 1 yard to the SYR40 (#6 N.Jackson). No Huddle-Shotgun #20 L.Allen rush middle for 1 yard gain to the SYR41 (#6 N.Jackson).	
3-8	SYR41	No Huddle-Shotgun #6 G.Shrader sacked for loss of 1 yard to the SYR40 (#6 N.Jackson).	
		PENALTY SYR False Start 5 yards from SYR40 to SYR35. NO PLAY. #36 M.Von Marburg punt 40 yards to the UVA25, out of bounds at UVA25. 4 plays, 10 yards, 02:09	
•		e starts at 08:23	
1-10 2-1		No Huddle-Shotgun #5 B.Armstrong pass complete short right to #3 D.Wicks for 9 yards to the UVA34 (#54 J.Geer; #8 G.Williams). No Huddle-Shotgun #2 P.Jones rush middle for 11 yards gain to the UVA45 (#2 M.Wax), 1ST DOWN, PENALTY SYR	R4
		Offside declined.	
2-10 3-10	UVA45 UVA45	No Huddle-Shotgun #5 B.Armstrong pass incomplete short middle to #3 D.Wicks QB hurried by #17 S.Linton. No Huddle-Shotgun #5 B.Armstrong pass incomplete short middle to #99 K.Thompson. No Huddle-Shotgun #5 B.Armstrong sacked for loss of 3 yards to the UVA42 (#93 C.Okechukwu). #38 D.Sparks punt 45 yards to the SYR13 #2 T.Pena return 0 yards to the SYR13 (#22 E.Gaines). 5 plays, 17 yards, 01:40	
		ve starts at 06:43	
		No Huddle-Shotgun #6 G.Shrader rush right for 1 yard gain to the SYR14 (#3 A.Johnson). No Huddle-Shotgun #6 G.Shrader pass complete deep middle to #19 O.Gadsden II for 21 yards to the SYR35 (#20 J.Sanker; #8 D.Bratton), 1ST DOWN.	P9
1-10 2-11	SYR35 SYR34	No Huddle-Shotgun #6 G.Shrader sacked for loss of 1 yard to the SYR34 (#1 P.Akere). No Huddle-Shotgun #6 G.Shrader pass complete deep right to #2 T.Pena for 29 yards to the UVA37 (#3 A.Johnson), 1ST DOWN.	P10
1-10 2-6		No Huddle-Shotgun #34 S.Tucker rush middle for 4 yards gain to the UVA33 (#8 D.Bratton). No Huddle-Shotgun #6 G.Shrader pass complete short right to #34 S.Tucker for 7 yards to the UVA26 (#20 J.Sanker), 1ST	P11
1-10	UVA26	DOWN. No Huddle-Shotgun #6 G.Shrader pass complete deep right to #19 O.Gadsden II for 12 yards to the UVA14 (#20 J.Sanker),	P12
1-10	UVA14	1ST DOWN. No Huddle-Shotgun #6 G.Shrader sacked for loss of 11 yards to the UVA25 (#82 K.Butler) PENALTY UVA Offside declined UVA Holding 7 yards from UVA14 to UVA07. NO PLAY.	
1-3		No Huddle-Shotgun #34 S.Tucker rush middle for 2 yards gain to the UVA05 (#90 J.Carter).	
2-1		No Huddle-Shotgun #6 G.Shrader sacked for loss of 5 yards to the UVA10 (#94 A.Faumui).	
3-6 <u>4-6</u>		No Huddle-Shotgun #6 G.Shrader pass incomplete short middle to #34 S.Tucker. #91 A.Szmyt field goal attempt from 28 yards GOOD (H: #23 J.Barron, LS: #46 A.Bolinsky), clock 01:21.	
		Virginia 0, Syracuse 16. 11 plays, 77 yards, 05:22	
Manak		#92 B.Denaburg kickoff 65 yards to the UVA00 #6 D.Starling return 19 yards to the UVA19 (#42 A.Roon) PENALTY UVA Illegal Block in Back 9 yards from UVA19 to UVA10.	
•		e starts at 01:14 No Huddle-Shotgun #5 B.Armstrong sacked for loss of 7 yards to the UVA03 (#93 C.Okechukwu). (01:01) Timeout by SYR.	
2-17 1-10	UVA03 UVA22	No Huddle-Shotgun #7 M.Hollins rush middle for 19 yards gain to the UVA22 (#23 J.Barron), 1ST DOWN. No Huddle-Shotgun #5 B.Armstrong pass complete short middle to #7 M.Hollins for 7 yards to the UVA29 (#0 D.Chestnut).	R5
2-3	UVA29	(00:38) Timeout by UVA. No Huddle-Shotgun #5 B.Armstrong pass complete short right to #99 K.Thompson for 6 yards to the UVA35 (#10 A.Clark),	P6

POWERED BY genius sports



1ST DOWN. 1-10 UVA35 No Huddle-Shotgun #5 B.Armstrong sacked for loss of 5 yards to the UVA30 (#16 L.Lowery). (00:27) Timeout by UVA.

2-15 UVA30 No Huddle-Shotgun #5 B.Armstrong pass complete deep middle to #7 M.Hollins for 15 yards to the UVA45 (#3 M.Jones) PENALTY UVA Holding 10 yards from UVA30 to UVA20. NO PLAY.

2-25 UVA20 No Huddle-Shotgun #5 B.Armstrong pass complete deep right to #99 K.Thompson for 13 yards to the UVA33 (#0 D.Chestnut).

6 plays,	23 yards,	01:14
----------	-----------	-------

		Time		1st D	owns		Conve	ersions			
Summary	Score	Poss	R	Р	Х	Т	3rd	4td	Rushing	Passing	Penalties
Virginia	0	05:28	2	1	0	3	0-3	0-1	6-15	6-12-0-52	5-41
Syracuse	6	09:32	0	5	0	5	0-4	0-0	101	6-8-1-84	1-5





SECOND QUARTER									UVA				SYF	1	
Score									0				6		
FIRST DOWNS									3				5		
RUSHES-YARDS (NET	Г)								6-15				101	1	
PASSING YDS (NET)									52				84		
Passes Cmp-Att-Int									6-12-0				6-8-1	1	
TOTAL OFFENSE PLA	AYS-YAF	RDS							18-67				18-83	3	
Fumble Returns-Yards									0-0				0-0		
Punt Returns-Yards									0-0				1-0		
Kickoff Returns-Yards									2-45				0-0		
Interception Returns-Ya	ards								1-14				0-0		
Punts (Number-Avg)									2-45.5				1-40.	0	
Fumbles-Lost									0-0				0-0		
Penalties-Yards									5-41				1-5		
Possession Time									05:28				09:32	2	
Third-Down Conversion	s								0 of 3				0 of 4	4	
Fourth-Down Conversion	ons								0 of 1				0 of (0	
Red-Zone Scores-Char	ices								0-0				1-1		
		VIRG	INIA						S	YRA	CUSE				
Rushing	No.	Gain	Loss	Net	TD	Lg	Avg	Rushing	No.	Gain	Loss	Net	TD	Lg	Av
Mike Hollins	1	19	0	19	0	19	19.0	Sean Tucker	4	7	1	6	0	4	1.5
Perris Jones	2	11	0	11	0	11	5.5	LeQuint Allen	1	1	0	1	0	1	1.
Brennan Armstrong	3	0	15	-15	0	0	-5.0	Garrett Shrader	5	1	9	-8	0	1	-1.
Passing	C-A-	I I	Yds	TD	Lon	g	Sack	Passing	C-A-I	١	′ds 1	٢D	Long	g	Sack
Brennan Armstrong	6-12-	0	52	0	13		3	Garrett Shrader	6-8-1		84	0	29		4
Receiving	TAR	No.	Yards	YA	AC	TD	Long	Receiving	TAR	No.	Yards	Y	AC	TD	Long
Dontayvion Wicks	5	3	26	1	9	0	12	Oronde Gadsden II	3	2	33	Ę	5	0	21
Keytaon Thompson	5	2	19	1		0	13	Sean Tucker	3	2	8	2	2	0	7
Mike Hollins	1	1	7	2	ł	0	7	Trebor Pena	1	1	29	Ę	5	0	29
Lavel Davis Jr.	1	0	0	()	0	0	Courtney Jackson	1	1	14	()	0	14
Punting	No.	Yds	Avg	Lor	na	In20	тв	Punting	No.	Yds	Avg	Loi	na	In20	TE
Daniel Sparks	2	91	45.5	46	-	1	0	Max Von Marburg	1	40	40.0	4(-	0	0
Punt Returns	No.		Yards		TD	L	.ong	Punt Returns	No.		Yards		TD	L	ong
						-		Trebor Pena	1		0		0		0
Kick Returns	No.		Yards		TD		.ong	Kick Returns	No.		Yards		TD	L	ong
Demick Starling	2		45		0		26							-	99
Tackles	UA-A	Δ	Total		Sacks		TFL	Tackles	UA-/	Δ	Total		Sacks		TFL
	3-0		3		0.0		0.0	Duce Chestnut	3-0		3		0.0		0.0
Anthony Johnson	2-1		3		0.0		1.0	Caleb Okechukwu	2-0		2		2.0		2.0
•					0.0		0.0	Mikel Jones	2-0		2		2.0		0.0
Jahmeer Carter			2						2-0		<u> </u>				0.0
Jahmeer Carter Jonas Sanker	2-1		3					Alijah Clark	1-0		1				
Anthony Johnson Jahmeer Carter Jonas Sanker Nick Jackson Qtr Time Scoring P	2-1 3-0		3 3		1.0		1.0	Alijah Clark	1-0		1		0.0		0.0 V- H



3rd Quarter



#92 B.Denaburg kickoff 65 yards to the UVA00, Touchback.

Virginia drive starts at 00:24

1-10 UVA25 No Huddle-Shotgun #5 B.Armstrong pass incomplete short left to #2 P.Jones broken up by #14 J.Simmons Jr..

POWERED BY genius sports



2-10 UVA25 No Huddle-Shotgun #5 B.Armstrong pass complete short right to #99 K.Thompson for 10 yards to the UVA35 (#12 P13 A.Sparrow; #14 J.Simmons Jr.), 1ST DOWN.

		Time		1st D	owns		Conve	ersions			
Summary	Score	Poss	R	Р	Х	Т	3rd	4td	Rushing	Passing	Penalties
Virginia	13	06:45	2	3	2	7	1-2	0-0	7-29	7-10-0-48	3-25
Syracuse	3	08:15	0	3	1	4	3-5	0-0	8-4	5-8-0-47	5-36





THIRD QUARTER								UVA				SYR		
Score								13				3		
FIRST DOWNS								7				4		
RUSHES-YARDS (NE	Г)							7-29				8-4		
PASSING YDS (NET)								48				47		
Passes Cmp-Att-Int								7-10-0				5-8-0)	
TOTAL OFFENSE PL	AYS-YAI	RDS						17-77				16-5	I	
Fumble Returns-Yards								0-0				0-0		
Punt Returns-Yards								0-0				1-12		
Kickoff Returns-Yards								0-0				1-13		
Interception Returns-Y	ards							0-0				0-0		
Punts (Number-Avg)								1-59.0				1-44.	0	
Fumbles-Lost								0-0				1-1		
Penalties-Yards								3-25				5-36		
Possession Time								06:45				08:15	5	
Third-Down Conversior	IS							1 of 2				3 of s	5	
Fourth-Down Conversion	ons							0 of 0				0 of ()	
Red-Zone Scores-Char	nces							2-2				0-0		
		VIRG	INIA					ç	SYRAC	CUSE				
Rushing	No.	Gain	Loss	Net	TD Lg	Avg	Rushing	No.	Gain	Loss	Net	TD	Lg	Av
Perris Jones	4	18	0	18	1 7		Sean Tucker	4	5	1	4	0	3	1.0
Brennan Armstrong	2	10	0	10	0 6	5.0	Courtney Jackson	1	4	0	4	0	4	4.(
Keytaon Thompson	1	1	0	1	1 1	1.0	Garrett Shrader	3	3	7	-4	0	3	-1.3
Passing	C-A-	I	Yds	TD L	ong	Sack	Passing	C-A-	I Y	'ds 1	D	Long	1	Sack
Brennan Armstrong	7-10-0		48	0	13	0	Garrett Shrader	5-8-0) 4	47	0 18			1
Receiving	TAR	No.	Yards	YAC	TD	Long	Receiving	TAR	No.	Yards	YA	AC	TD	Long
Keytaon Thompson	4	4	26	17	0	10	Damien Alford	3	2	18	()	0	16
Grant Misch	2	2	18	14	0	13	Devaughn Cooper	1	1	18	()	0	18
Perris Jones	2	1	4	1	0	4	Sean Tucker	1	1	7	Ę	5	0	7
Mike Hollins	1	0	0	0	0	0	Maximilian Mang	1	1	4	()	0	4
Punting	No.	Yds	Avg	Long	In20	тв	Punting	No.	Yds	Avg	Lor	ng	In20	тв
Daniel Sparks	1	59	59.0	59	0	0	Max Von Marburg	1	44	44.0	44	1	0	0
Punt Returns	No.		Yards	TD)	Long	Punt Returns	No.		Yards		TD	L	ong
							Trebor Pena	1		12		0		12
Kick Returns	No.		Yards	TD)	Long	Kick Returns	No.		Yards		TD	L	ong
						-	Trebor Pena	1		13		0		13
Tackles	UA-	A	Total	al Sacks		TFL	Tackles	UA-A		Total	Sacks		s TFL	
Nick Jackson	2-3		5	0	.0	0.0	Anwar Sparrow	2-1		3	0.0		0.0	
Darrius Bratton	2-2		4	0.0		0.0	Jason Simmons Jr.	0-2		2			.0 0.0	
James Jackson	1-1		2	0.0		0.0	Mikel Jones	1-1		2	0.0			
Anthony Johnson	0-1		1	0	.0	0.0	Alijah Clark	1-0		1		0.0		0.0
Qtr Time Scoring F														V-H
3rd 09:46 UVA - #99		pson 1	vd rush (#17 W Be	ettridae k	ick), 10-75	05:14							7-0
					-									
3rd 09:26 UVA - #2 I	D. Jones	4 vd ru	ısh (#17 M	V Rettrida	e kick bl	ncked) 2-1	3 00.14							13-0





4th Quarter

		4th Quarter	
1-10	UVA35	No Huddle-Shotgun #5 B.Armstrong pass incomplete short middle to #3 D.Wicks broken up by #12 A.Sparrow QB hurried by #54 J.Geer.	
3-2	UVA43	No Huddle-Shotgun #5 B.Armstrong pass complete short left to #7 M.Hollins for 8 yards to the UVA43 (#54 J.Geer). No Huddle-Shotgun #5 B.Armstrong pass incomplete short middle to #26 E.Davies. #38 D.Sparks punt 42 yards to the SYR15 fair catch by #2 T.Pena at SYR15.	
Cura	u o o duis	5 plays, 18 yards, 01:19	
1-10 2-10	SYR15 SYR15	Ve starts at 14:05 No Huddle-Shotgun #6 G.Shrader pass incomplete short middle to #19 O.Gadsden II. No Huddle-Shotgun #6 G.Shrader pass complete short right to #20 L.Allen for 7 yards to the SYR22 (#27 L.Long). No Huddle-Shotgun #6 G.Shrader pass complete deep middle to #9 C.Jackson for 14 yards to the SYR36 fumbled by #9 C.Jackson at SYR36 forced by #27 L.Long recovered by UVA #15 C.Bennett, Jr. at SYR36, End Of Play. <i>3 plays, 21 yards, 01:04</i>	
		starts at 13:01 No Huddle-Shotgun #5 B.Armstrong pass intercepted by #8 G.Williams at SYR15 QB hurried by #54 J.Geer #8 G.Williams	
		return 5 yards to the SYR20, End Of Play.	
Svrad	use driv	<i>i plays, 0 yards, 00:11</i> <i>ve starts at 12:50</i>	
1-10 2-4 1-10	SYR20 SYR26 SYR30	No Huddle-Shotgun #34 S.Tucker rush middle for 6 yards gain to the SYR26 (#90 J.Carter). No Huddle-Shotgun #34 S.Tucker rush middle for 4 yards gain to the SYR30 (#90 J.Carter), 1ST DOWN. No Huddle-Shotgun #6 G.Shrader rush middle for 3 yards gain to the SYR33 (#8 D.Bratton). No Huddle-Shotgun #34 S.Tucker rush right for 0 yards to the SYR33 (#3 A.Johnson) PENALTY SYR Holding 10 yards from SYR33 to SYR23. NO PLAY.	R17
3-8 4-7	SYR32 SYR33	No Huddle-Shotgun #6 G.Shrader pass complete short left to #7 D.Cooper for 9 yards to the SYR32 (#7 J.Jackson). No Huddle-Shotgun #6 G.Shrader rush left for 1 yard gain to the SYR33 (#7 J.Jackson) PENALTY SYR Holding declined. #36 M.Von Marburg punt 42 yards to the UVA25 fair catch by #26 E.Davies at UVA25. 5 plays, 13 yards, 03:02	
		starts at 09:48	
		No Huddle-Shotgun #2 P.Jones rush middle for 9 yards gain to the UVA34 (#2 M.Wax; #10 A.Clark). No Huddle-Shotgun #2 P.Jones rush middle for 9 yards gain to the UVA43 (#2 M.Wax; #19 R.Hanna), 1ST DOWN.	R14
1-10	UVA43	No Huddle-Shotgun #2 P.Jones rush middle for 4 yards gain to the UVA47 (#45 K.Darton; #2 M.Wax). No Huddle-Shotgun #5 B.Armstrong pass complete deep left to #99 K.Thompson for 12 yards to the SYR41 (#3 M.Jones), 1ST DOWN.	P15
		No Huddle-Shotgun #2 P.Jones rush middle for 7 yards gain to the SYR34 (#54 J.Geer). No Huddle-Shotgun #2 P.Jones rush middle for 28 yards gain to the SYR06 (#14 J.Simmons Jr.), 1ST DOWN. (06:42) Timeout by UVA.	R16
2-G	SYR04	No Huddle-Shotgun #2 P.Jones rush right for 2 yards gain to the SYR04 (#3 M.Jones). No Huddle-Shotgun #5 B.Armstrong pass incomplete short right to #1 L.Davis Jr	
		No Huddle-Shotgun #5 B.Armstrong pass incomplete short middle to #3 D.Wicks. No Huddle-Shotgun #5 B.Armstrong pass complete short middle to #1 L.Davis Jr. for 4 yards to the SYR00 TOUCHDOWN, clock 05:51.	
	SYR03	#17 W.Bettridge kick attempt good (H: #13 J.Rayman, LS: #45 A.Livingston).	
		Virginia 20, Syracuse 19.	
		<i>10 plays, 75 yards, 03:57</i> #40 B.Farrell kickoff 65 yards to the SYR00, Touchback.	
Syrac	cuse driv	ve starts at 05:51	
1-10	SYR25	No Huddle-Shotgun #34 S.Tucker rush middle for 3 yards gain to the SYR28 (#7 J.Jackson). No Huddle-Shotgun #6 G.Shrader pass complete short middle to #19 O.Gadsden II for 10 yards to the SYR38 (#20 J.Sanker), 1ST DOWN.	P18
1-10	SYR38	No Huddle-Shotgun #6 G.Shrader pass incomplete short left to #82 D.Alford. No Huddle-Shotgun #34 S.Tucker rush middle for 3 yards gain to the SYR41 (#8 D.Bratton).	
		No Huddle-Shotgun #6 G.Shrader sacked for loss of 6 yards to the SYR35 (#13 H.Stewart) PENALTY UVA Face Mask 15	X19
1-10	UVA44	yards from SYR41 to UVA44, 1ST DOWN. NO PLAY. No Huddle-Shotgun #6 G.Shrader pass complete deep right to #34 S.Tucker for 15 yards to the UVA29 (#20 J.Sanker), 1ST DOWN.	P20
2-8	UVA27	No Huddle-Shotgun #6 G.Shrader rush middle for 2 yards gain to the UVA27 (#7 J.Jackson; #20 J.Sanker). No Huddle-Shotgun #34 S.Tucker rush middle for 9 yards gain to the UVA18 (#23 F.Cypress II; #27 L.Long), 1ST DOWN. No Huddle-Shotgun #34 S.Tucker rush right for 5 yards gain to the UVA13 (#20 J.Sanker), out of bounds.	R21
2-5	UVA13	PENALTY SYR False Start 5 yards from UVA13 to UVA18. NO PLAY.	
		PENALTY UVA Offside 5 yards from UVA18 to UVA13. NO PLAY. No Huddle-Shotgun #6 G.Shrader sacked for loss of 12 yards to the UVA25 (#15 C.Bennett, Jr.). (01:24) Timeout by UVA.	
3-17	UVA25	No Huddle-Shotgun #6 G.Shrader rush middle for 12 yards gain to the UVA13 (#20 J.Sanker). (01:17) Timeout by UVA.	
4-5	UVA13	#91 A.Szmyt field goal attempt from 31 yards GOOD (H: #43 M.Midkiff, LS: #46 A.Bolinsky), clock 01:14. Virginia 20, Syracuse 22.	
		11 plays, 62 yards, 04:37	<u> </u>
Virair	nia drivo	#92 B.Denaburg kickoff 65 yards to the UVA00 #6 D.Starling return 29 yards to the UVA29 (#19 R.Hanna), out of bounds.	
		No Huddle-Shotgun #5 B.Armstrong rush right for 12 yards gain to the UVA41, out of bounds at UVA41, 1ST DOWN.	R17
1-10	UVA41	No Huddle-Shotgun #5 B.Armstrong pass incomplete short right to #3 D.Wicks.	
3-4	UVA47	No Huddle-Shotgun #5 B.Armstrong rush left for 6 yards gain to the UVA47 (#3 M.Jones). No Huddle-Shotgun #5 B.Armstrong pass incomplete short middle to #85 G.Misch broken up by #12 A.Sparrow.	
4-4	UVA47	No Huddle-Shotgun #5 B.Armstrong pass incomplete short right to #1 L.Davis Jr. broken up by #18 E.Coley.	
		5 plays, 18 yards, 00:41	





Syracuse drive starts at 00:27

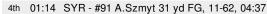
1-10 UVA47 Kneel down by #6 G.Shrader at UVA48 for loss of 1 yards. 1 plays, -1 yards, 00:27

		Time		1st D	owns		Conve	ersions			
Summary	Score	Poss	R	Р	Х	Т	3rd	4td	Rushing	Passing	Penalties
Virginia	7	05:50	3	1	0	4	0-3	1-2	8-77	3-11-1-24	2-20
Syracuse	3	09:10	2	2	1	5	0-3	0-0	12-35	5-7-0-55	2-15





							UVA				SYF	1			
							7				3				
							4				5				
Г)							8-77				12-3	5			
						24			55						
					:	3-11-1				5-7-	0				
AYS-YAF	RDS					19-101				19-9	0				
							0-0				0-0				
							0-0				0-0				
							1-29				0-0				
ards							0-0				1-5				
							1-42.0				1-42	0			
							0-0				1-1				
							2-20				2-15	5			
							05:50				09:1	0			
IS							0 of 3				0 of	3			
ons							1 of 2				0 of	0			
ices							1-1				1-1				
VIRGINIA							SYRACUSE					•			
No.	Gain	Loss	Net	TD L	g Avg	Rushing	No.	Gain	Loss	Net	TD	Lg	Avg		
6	59	0	59	0 2	8 9.8	Sean Tucker	6	30	0	30	0	9	5.0		
2	18	0	18	0 1	2 9.0	Garrett Shrader	5	18	12	6	0	12	1.2		
						TEAM	1	0	1	-1	0	0	-1.0		
C-A-	I	Yds	TD	Long	Sack	Passing	C-A-I	۲	′ds T	D	Lon	g	Sack		
Brennan Armstrong 3-11-1		24	1	12	0	Garrett Shrader	5-7-0	55		0 15			1		
TAR	No.	Yards	YAC	; TD	Long	Receiving	TAR	No.	Yards	YA	AC	TD	Long		
2	1	12	14	0	12	Sean Tucker	1	1	15	6	6	0	15		
1	1	8	10	0	8	Courtney Jackson	1	1	14	e	6	0	14		
3	1	4	1	1	4	Oronde Gadsden II	2	1	10	3	3	0	10		
3	0	0	0	0	0	Devaughn Cooper	1	1	9	5	5	0	9		
Punting No. Yds		Avg	Long	In2) ТВ	Punting	No.	Yds	Avg	Lor	ng	In20	тв		
1	42	42.0	42	1	0	Max Von Marburg	1	42	42.0	42	2	0	0		
No.		Yards	т	C	Long	Punt Returns	No.		Yards	•	TD	L	ong		
No.		Yards	т	C	Long	Kick Returns	No.		Yards	•	TD	L	ong		
1		29	0		29										
UA-A		Total	otal Sacks		TFL	Tackles	UA-A		Total		Sacks		TFL		
Jonas Sanker 4-1		5	0.0		0.0	Marlowe Wax	0-3		3		0.0		0.0		
3-1		4	0.0		0.0	Mikel Jones	3-0		3			0 0.			
2-1	2-1 3		0.0		0.0	Jatius Geer	2-0		2		0.0		0.0		
2-0		2	(0.0	0.0	Rob Hanna	1-1		2		0.0		0.0		
lay													V-H		
-				rmstron									7-0		
	ards ns ons nces No. 6 2 C-A- 3-11- TAR 2 1 3 3 No. 1 No. No. No. No. No. No. No. No.	AYS-YARDS ards ards brs brs brs brs brs brs brs br	AYS-YARDS ards ards bas bas bas bas bas bas bas ba	AYS-YARDS ards ards ards bis ons bis bis No. Gain Loss VIRCINIA 10 Gain Loss C-A- Yds TD 3-11-1 24 1 TAR No. Yards YAC 2 1 12 14 1 1 8 10 3-11-1 24 1 1 3 0 0 0 3 1 4 1 3 0 0 0 1 42 42.0 42 No. Yards TI 1 29 0 UA-A Total Sa 4-1 5 0 3-1 4 0 1 29 0 UA-A 5 0 3-1 4 0 2-1 3 0	AYS-YARDS ards ards TRG INIA No. Gain Loss Net TD Loss No. Gain Loss Net TD Loss No. Gain Loss Net TD Loss C-A-I Vds TD Lors 2 18 00 18 00 12 3-11-1 24 11 12 TAR No. Yards YAC TD 3-11-1 24 10 12 TAR No. Yards 10 0 3 1 12 14 00 1 12 14 01 1	AYS-YARDS ards ards bas bas bas bas bas bas bas ba	AYS-YARDS ards ards bota toes VIRCINIA No. Gain Loss Net TD Lg Avg 6 59 0 59 0 28 9.8 2 18 0 18 0 12 9.0 C-A-I Vds TD Long Sack C-A-I Vds TD Long Sack 3-11-1 24 1 12 0 TAR No. Yards YAC TD Long 3-11-1 24 1 12 0 TAR No. Yards YAC TD Long C-A-I Vds YAC TD Long C-A-I Vds Avg Long Sack 3 1 4 1 1 2 1 12 0 TAR No. Yards YAC TD Long C-A-I Vds Avg Long D No. Yards Correst Avg Long In20 TB 1 42 42.0 42 1 0 No. Yards TD Long No. Yards TD Long No. Yards TD Long No. Yards TD Long No. Yards TD TD Long 1 29 0 29 No. Yards TD Long No. Takke TT Long Max Von Marburg Punt Returns Tackles Marlowe Wax Mikel Jones Jatius Geer Rob Hanna	T) 8-77 AYS-YARDS 3-11-1 AYS-YARDS 9-0 3-11-1 0-0 AYS-YARDS 9-0 ards 0-0 bis 5 bis 5 bis 1 d 2 bis 10 d 2	T) 8-77 AYS-YARDS 3-11-1 AYS-YARDS 9-0 ards 0-0 searce 0-0 ards 0-0 ards 0-0 searce 0-0 ards 1-42.0 ood 0-0 ards 1-42.0 ood 3 0-0 sear Tucker 0-0 ards 1 of 2 nos 1 of 2 ards 18 0 0 12 9.0 2 18 0 12 3-11-1 24 1 12 0 3 1 4 1 2 3 1 4 1 2 3 1 4 1 1 3 0 0 0 1 <td< td=""><td>T) 8-77 24 AYS-YARDS 19:101 ards 0-0 1-29 0-0 ards 0-0 1-229 0-0 ards 0-0 1-42.0 0-0 1-42.0 0-0 1-42.0 0-0 1-42.0 0-0 1-42.0 0-0 1-42.0 0-0 1-42.0 0-0 1-42.0 0-0 1012 0-0 200 1012 1012 1012 101 0 101 1012 101 10 101 10 101 10 101 10 101 10 101 10 101 10 101 10 101 10 101 10 11 10 11 10 11 10 11 10 11 <</td><td>1 8-77 24 3-11-1 3-11-1 19-101 1-29 1-229 ards 0-0 1-42.0 0-0 1-42.0 0-0 1-42.0 0-0 1-42.0 0-0 1-42.0 0-0 1-42.0 0-0 1-42.0 0 of 3 on fB 0 of 3 on fB No. Sean Tucker No. No. TEAM No. No. TEAM No. Yads Yds </td></td<>	T) 8-77 24 AYS-YARDS 19:101 ards 0-0 1-29 0-0 ards 0-0 1-229 0-0 ards 0-0 1-42.0 0-0 1-42.0 0-0 1-42.0 0-0 1-42.0 0-0 1-42.0 0-0 1-42.0 0-0 1-42.0 0-0 1-42.0 0-0 1012 0-0 200 1012 1012 1012 101 0 101 1012 101 10 101 10 101 10 101 10 101 10 101 10 101 10 101 10 101 10 101 10 11 10 11 10 11 10 11 10 11 <	1 8-77 24 3-11-1 3-11-1 19-101 1-29 1-229 ards 0-0 1-42.0 0-0 1-42.0 0-0 1-42.0 0-0 1-42.0 0-0 1-42.0 0-0 1-42.0 0-0 1-42.0 0 of 3 on fB 0 of 3 on fB No. Sean Tucker No. No. TEAM No. No. TEAM No. Yads Yds Yds Yds Yds Yds Yds Yds Yds Yds Yds				







SCORE BY QUARTERS

Team	1st	2nd	3rd	4th	Total
Virginia	0	7	3	7	17
Duke	14	7	7	10	38

SCORING SUMMARY

Qtr	Time	Scoring Play	V-H
1st	07:02	DUKE - #5 J.Calhoun 19 yd pass from #13 R.Leonard (#44 C.Ham kick), 6-72, 02:15	0-7
1st	00:13	DUKE - #13 R.Leonard 3 yd rush (#44 C.Ham kick), 9-58, 03:32	0-14
2nd	10:25	DUKE - #7 J.Waters 1 yd rush (#44 C.Ham kick), 9-41, 04:38	0-21
2nd	01:12	HOOS - #2 P.Jones 11 yd pass from #5 B.Armstrong (#17 W.Bettridge kick), 10-83, 02:38	7-21
3rd	11:13	DUKE - #13 R.Leonard 1 yd rush (#44 C.Ham kick), 5-72, 02:24	7-28
3rd	01:08	HOOS - #17 W.Bettridge 34 yd FG, 13-47, 05:12	10-28
4th	14:03	DUKE - #20 J.Moore 59 yd rush (#44 C.Ham kick), 4-70, 01:58	10-35
4th	10:30	HOOS - #5 B.Armstrong 5 yd rush (#17 W.Bettridge kick), 7-74, 03:27	17-35
4th	03:00	DUKE - #44 C.Ham 34 yd FG, 11-53, 07:25	17-38

TIME DETAILS

Kickoff time: 07:33 PM End of Game: 10:38 PM Total elapsed: 03:05

OFFICIALS

Referee: Jeff Heaser Umpire: Sean Geraghty Linesman: Arthur Harding Line judge: James Andrick Jr. Back judge: Jacques Hooper Field judge: Kip Johnson Side judge: Jerry Hocker Center judge: Charles Lamertina Replay Official: Mike Shepherd

WEATHER

Weather: Cloudy 63 F Wind: North East 7 mph





FULL GAME

VIRGINIA

RUSHING	No.	Gain	Loss	Net	TD	Lg	Avg
Perris Jones	8	41	0	41	0	12	5.1
Brennan Armstrong	8	41	18	23	1	11	2.9
Mike Hollins	3	15	1	14	0	15	4.7
Keytaon Thompson	1	10	0	10	0	10	10.0
Xavier Brown	5	13	8	5	0	5	1.0
Totals:	25	120	27	93	1	15	3.7

PASSING			C-A	-1	Yd	s	TD	L	ong	Sack
Brennan Armstrong			19-37	7-1	20	2	1		34	1
	Tot	als:	19-37	7-1	20	2	1		34	1
RECEIVING			TAR	No.	Ya	ards	5 Y/	AC	TD	Long
Keytaon Thompson			11	6		61	1	7	0	19
Dontayvion Wicks			8	4		51	1	9	0	24
Grant Misch			3	3		19	:	3	0	7
Perris Jones			3	2		20	1	9	1	11
Billy Kemp			3	2		8	1	2	0	9
Lavel Davis Jr.			4	1		34	9	9	0	34
Sackett Wood Jr.			3	1		9	4	4	0	9
Demick Starling			1	0		0	(0	0	0
	Tot	als:	36	19	1	202	8	3	1	34
PUNTING			No.	Yds	A	vg	Lo	ng	In2) ТВ
Daniel Sparks			3	140	4	6.7	5	7	1	0
Brennan Armstrong			1	26	2	6.0	2	6	1	0
TEAM			1	0	(0.0	C)	0	0
	Tot	als:	5	166	3	3.2	5	7	2	0
RETURNS		Pun	t		Kickoff Intercept					cept
	No	Yds	s Lg	No	Y	ds	Lg	N	o Yo	ls Lg
Perris Jones	0	0	0	1	1	4	14	0		0
Demick Starling	0	0	0	1	З	88	38	0		0
Mike Hollins	0	0	0	2	4	6	27	0	0) ()
Totals:	0	0	0	4	9	8	38	0) 0
FIELD GOALS			Qtr	1	īm	е	Di	st	R	esult
Will Bettridge			3rd	C)1:0	8	34	4	G	OOD
KICKOFFS			No.	Ya	ards	3	Avg	I	тв	OB
Brendan Farrell			4	2	252		63.0)	0	0
ALL-PURPOSE			Rush	R	v	KR	Ρ	R	IR	Total
Perris Jones			41	2	0	14	C)	0	75
Keytaon Thompson			10	6	1	0	C)	0	71
Mike Hollins			14	0)	46	C)	0	60
Dontayvion Wicks FUMBLES			0	5	1	0	C)	0	51

DUKE

RUSHING		No.	Gai	n I	Loss	N	et	TD) Lę	J	Avg
Jaylen Coleman		19	96		0	9	6	0	1()	5.1
Jaquez Moore		3	67		0	6	7	1	59	9	22.3
Riley Leonard		9	64		4	6	0	2	1	7	6.7
Jordan Waters		13	36		3	3	3	1	12	2	2.5
Terry Moore		2	6		0	6	6	0	4		3.0
TEAM		2	0		14	-1	4	0	0		-7.0
	Totals:	48	269)	21	24	18	4	59	9	5.2
PASSING		C	-A-I		Yds	Т	D	Lo	ong	Ş	Sack
Riley Leonard		18	-24-()	129		1	:	23		1
	Totals	: 18	-24-0)	129		1	:	23		1
RECEIVING		TA	RN	lo.	Yard	ls	YA	١C	TD	L	ong
Jalon Calhoun		6		6	65		2	6	1		23
Nicky Dalmolin		3		3	36		2	3	0		17
Jordan Moore		5		2	19		1	4	0		11
Sahmir Hagans		4		2	1		7	7	0		4
Eli Pancol		3		2	-6		-	1	0		0
Jordan Waters		1		1	6		1	1	0		6
Darrell Harding Jr.		1		1	5		8	3	0		5
Jontavis Robertson		1		1	3		3	3	0		3
	Totals:	24	i 1	8	129)	9	3	1		23
PUNTING		No	. Y	ds	Avg		Lo	ng	In2	0	ΤВ
Porter Wilson		3	1	23	41.0)	5	7	1		0
	Totals:	: 3	1	23	41.0)	5	7	1		0

RETURNS		Punt		ł	Kickof	f	I	nter	cept
	No	Yds	Lg	No	Yds	Lg	No	Yd	s Lg
Jalon Calhoun	1	43	43	1	24	24	0	0	0
Jaylen Stinson	0	0	0	3	69	28	0	0	0
Darius Joiner	0	0	0	0	0	0	1	0	0
Totals:	1	43	43	4	93	28	1	0	0
FIELD GOALS			Qtr	Т	ime	Di	st	Re	esult
Charlie Ham			4th	03	3:00	34	4	G	OOD
KICKOFFS			No.	Ya	rds	Avg	l	ΤВ	OB
Charlie Ham			7	43	33	61.9)	3	0
ALL-PURPOSE			Rush	Rc	v KF	R P	R	IR	Total
Jalon Calhoun			0	65	24	4	3	0	132
Jaylen Coleman			96	0	0	C)	0	96
Jaylen Stinson			0	0	69) (0		69
Jaquez Moore			67	0	0	C)	0	67



FUMBLES Virginia - Demick Starling 1-1 Duke - TEAM 1-0



FULL GAME	HOOS	DUKE
FIRST DOWNS	19	26
Rushing	8	14
Passing	9	7
Penalty	2	5
NET YARDS RUSHING	93	248
Rushing Attempts	25	48
Average Per Rush	3.7	5.2
Rushing Touchdowns	1	4
Yards Gained Rushing	120	269
Yards Lost Rushing	27	21
NET YARDS PASSING	202	129
Completions-Attempts-Int	19-37-1	18-24-0
Average Per Attempt	5.5	5.4
Average Per Completion	10.6	7.2
Passing Touchdowns	1	1
TOTAL OFFENSE YARDS	295	377
Total offense plays	62	72
Average Gain Per Play	4.8	5.2
Fumbles: Number-Lost	1-1	1-0
Penalties: Number-Yards	6-87	3-38
PUNTS-YARDS	5-166	3-123
Average Yards Per Punt	33.2	41.0
Net Yards Per Punt	24.6	41
Inside 20	2	1
50+ Yards	- 1	1
Touchbacks	0	0
Fair catch	1	2
KICKOFF-YARDS	4-252	7-433
Average Yards Per Kickoff	63.0	61.9
Net Yards Per Kickoff	39.8	37.1
Touchbacks	0	3
Fair Catch Yards	0	0
Punt returns: Number-Yards-TD	0-0-0	1-43-0
Average Per Return	0.0	43.0
Kickoff returns: Number-Yds-TD	4-98-0	4-93-0
Average Per Return	24.5	23.2
nterceptions: Number-Yds-TD	0-0-0	1-0-0
Fumble Returns: Number-Yds-TD	0-0-0	0-0-0
Aiscellaneous Yards	0	0-0-0
Possession Time	23:30	36:30
1st Quarter	06:47	08:13
2nd Quarter 3rd Quarter	04:29 07:09	10:31
		07:51
4th Quarter	05:05	09:55
Third-Down Conversions	8-14	5-13
Fourth-Down Conversions	0-0	2-3
Red-Zone Scores-Chances	3-3	5-5
Touchdowns	2-3	4-5
Field goals	1-3	1-5
Sacks By: Number-Yards	1-4	1-11
PAT Kicks	2-2	5-5
2Pts Conversions	0-0	0-0
Field Goals	1-1	1-1
Points off Turnover	0	7





FULL GAME

# Name	Solo	Ast	Total	Sacks-Yds	TFL-Yds	FF	FR-Yds	Int-Yds	BrUp	Blks	QBH
20 Jonas Sanker	3	8	11	0.0-0	0.0-0	0	0-0	0-0	0	0	0
6 Nick Jackson	2	8	10	0.0-0	0.0-0	0	0-0	0-0	0	0	0
7 James Jackson	3	6	9	0.0-0	0.5-1	0	0-0	0-0	0	0	1
3 Anthony Johnson	4	4	8	0.0-0	3.0-6	0	0-0	0-0	1	0	0
27 Langston Long	3	4	7	0.0-0	0.0-0	0	0-0	0-0	0	0	0
8 Darrius Bratton	3	3	6	0.0-0	0.0-0	0	0-0	0-0	0	0	0
33 Josh Ahern	0	6	6	0.0-0	0.5-2	0	0-0	0-0	0	0	0
19 Olasunkonmi Agunloye	1	4	5	0.0-0	0.0-0	0	0-0	0-0	0	0	0
94 Aaron Faumui	0	5	5	0.5-2	1.5-3	0	0-0	0-0	0	0	1
15 Chico Bennett, Jr.	2	2	4	0.0-0	0.0-0	0	0-0	0-0	0	0	0
26 Jaylon Baker	1	3	4	0.0-0	0.5-2	0	0-0	0-0	0	0	0
0 Antonio Clary	1	3	4	0.0-0	0.5-2	0	0-0	0-0	0	0	0
1 Paul Akere	0	3	3	0.0-0	0.0-0	0	0-0	0-0	0	0	0
10 Ben Smiley III	0	3	3	0.5-2	0.5-2	0	0-0	0-0	0	0	0
28 Sam Brady	1	1	2	0.0-0	0.0-0	0	0-0	0-0	0	0	0
5 Chayce Chalmers	1	1	2	0.0-0	0.0-0	0	0-0	0-0	0	0	0
13 Hunter Stewart	0	2	2	0.0-0	0.0-0	0	0-0	0-0	0	0	0
90 Jahmeer Carter	0	2	2	0.0-0	0.0-0	0	0-0	0-0	0	0	0
2 Perris Jones	1	0	1	0.0-0	0.0-0	0	0-0	0-0	0	0	0
93 Jonathan Horton	0	1	1	0.0-0	0.0-0	0	0-0	0-0	0	0	0
31 Micah Gaffney	0	1	1	0.0-0	0.0-0	0	0-0	0-0	0	0	0
91 Jack Camper	0	1	1	0.0-0	0.0-0	0	0-0	0-0	0	0	0
18 Michael Diatta	0	1	1	0.0-0	0.0-0	0	0-0	0-0	0	0	0
Tot	als 26	72	98	1.0-4	7.0-18	0	0-0	0-0	1	0	2

DUKE

# Name		Solo	Ast	Total	Sacks-Yds	TFL-Yds	FF	FR-Yds	Int-Yds	BrUp	Blks	QBH
42 Shaka Heyward		5	8	13	0.0-0	1.0-3	0	0-0	0-0	1	0	0
1 Darius Joiner		4	4	8	0.0-0	0.5-0	0	0-0	1-0	1	0	0
35 Cam Dillon		2	4	6	0.0-0	0.0-0	0	0-0	0-0	0	0	0
2 Jaylen Stinson		1	4	5	0.0-0	0.0-0	0	0-0	0-0	0	0	0
30 Brandon Johnson		1	4	5	0.0-0	1.0-1	0	0-0	0-0	0	0	0
26 Joshua Pickett		1	4	5	0.0-0	0.0-0	0	0-0	0-0	0	0	0
0 Chandler Rivers		2	2	4	0.0-0	0.0-0	0	0-0	0-0	0	0	0
93 Anthony Nelson, Jr.		1	3	4	0.0-0	1.0-5	0	0-0	0-0	0	0	0
19 Vincent Anthony Jr.		0	3	3	0.0-0	0.0-0	0	0-0	0-0	0	0	1
11 Isaiah Fisher-Smith		1	1	2	0.0-0	1.0-7	0	0-0	0-0	0	0	0
55 Ja'Mion Franklin		1	1	2	1.0-11	1.0-11	0	0-0	0-0	2	0	0
5 Datrone Young		0	2	2	0.0-0	0.0-0	0	0-0	0-0	0	0	0
12 Tre Freeman		0	2	2	0.0-0	0.0-0	0	0-0	0-0	0	0	0
19 Travis Bates		0	2	2	0.0-0	0.0-0	0	0-0	0-0	0	0	0
44 Charlie Ham		1	0	1	0.0-0	0.0-0	1	0-0	0-0	0	0	0
95 Trey Brown III		0	1	1	0.0-0	0.0-0	0	0-0	0-0	0	0	0
94 R.J. Oben		0	1	1	0.0-0	0.0-0	0	0-0	0-0	0	0	0
59 Michael Reese		0	1	1	0.0-0	0.0-0	0	0-0	0-0	1	0	0
90 DeWayne Carter		0	1	1	0.0-0	0.5-1	0	0-0	0-0	1	0	0
54 Jason Hoffman		0	1	1	0.0-0	0.0-0	0	0-0	0-0	0	0	0
36 Nick Morris Jr.		0	1	1	0.0-0	0.0-0	0	0-0	0-0	0	0	0
40 Ryan Smith		0	0	0	0.0-0	0.0-0	0	0-0	0-0	0	1	0
23 Terry Moore		0	0	0	0.0-0	0.0-0	0	1-0	0-0	0	0	0
	Totals	20	50	70	1.0-11	6.0-28	1	1-0	1-0	6	1	1





VIRGINIA

VIRGIN	IIA		DUKE		
Pos	##	OFFENSE	Pos	##	OFFENSE
RB	2	Jones, Perris	QB	13	Leonard, Riley
WR	3	Wicks, Dontayvion	RB	22	Coleman, Jaylen
WR	4	Kemp, Billy	WR	5	Calhoun, Jalon
QB	5	Armstrong, Brennan	OL	55	Harris, Jr., Andre
OL	65	Leech, Jonathan	WR	6	Pancol, Eli
OL	67	Devine, Derek	OC	62	Barton, Graham
OL	68	Taylor, Logan	OL	63	Monk, Jacob
OL	76	Flores, John Paul	OL	71	McIntyre, Maurice
OL	78	Johnson III, Jestus	OL	78	Lytle, Chance
TE	85	Misch, Grant	TE	81	Dalmolin, Nicky
WR	99	Thompson, Keytaon	WR	85	Hagans, Sahmir
Pos	##	DEFENSE	Pos	##	DEFENSE
LB	15	Bennett, Jr., Chico	DB	1	Joiner, Darius
DB	20	Sanker, Jonas	LB	12	Freeman, Tre
DB	26	Baker, Jaylon	DE	19	Anthony Jr., Vincent
DB	27	Long, Langston	S	2	Stinson, Jaylen
DB	3	Johnson, Anthony	CB	26	Pickett, Joshua
LB	33	Ahern, Josh	S	30	Johnson, Brandon
LB	7	Jackson, James	LB	42	Heyward, Shaka
DB	8	Bratton, Darrius	DB	5	Young, Datrone
DL	82	Butler, Kameron	DL	55	Franklin, Ja'Mion
DL	90	Carter, Jahmeer	DL	90	Carter, DeWayne
DL	94	Faumui, Aaron	DL	94	Oben, R.J.

Virginia

0-Clary, Antonio, 0-Brown, Cody, 1-Davis Jr., Lavel, 1-Akere, Paul, 10-Smiley III, Ben, 13-Stewart, Hunter, 13-Rayman, Jared, 17-Bettridge, Will, 18-Diatta, Michael, 19-Agunloye, Olasunkonmi, 20-Brown, Xavier, 21-Johnson, Donovan, 26-Davies, Ethan, 28-Brady, Sam, 29-Herard, Dave, 31-Gaffney, Micah, 38-Sparks, Daniel, 38-Moore, Sean, 40-Farrell, Brendan, 41-Perry, D'Sean, 42-Cross, Kendall, 44-Wood Jr., Sackett, 45-Livingston, Aidan, 49-McCarron, Josh, 5-Chalmers, Chayce, 51-Furnish, Ty, 6-Starling, Demick, 6-Jackson, Nick, 7-Hollins, Mike, 77-Josey, Noah, 79-McGhee, Colby, 86-Wilson, Sean, 89-Rawlings, Joshua, 91-Camper, Jack, 93-Horton, Jonathan, 95-Davis, Devontae, 96-Carter, Bryce

Duke

0-Rivers, Chandler, 1-Robertson, Jontavis, 11-Fisher-Smith, Isaiah, 17-Johnson, Da'Quan, 18-Bowen-Sims, Malik, 19-Bates, Travis, 20-Moore, Jaquez, 23-Moore, Terry, 25-Allen, Rashawn, 28-Merrell, Dylan, 3-Harding Jr., Darrell, 35-Dillon, Cam, 36-Morris Jr., Nick, 37-Hubbard, Jackson, 4-Bergeron, Cameron, 40-Smith, Ryan, 43-Shelton II, Rocky, 44-Ham, Charlie, 45-Deckers, Evan, 52-Penn, Addison, 54-Hoffman, Jason, 59-Reese, Michael, 64-Foley, Brian, 68-Burns, Jack, 7-Waters, Jordan, 70-Gelotte, John, 77-Pickett, Justin, 8-Moore, Jordan, 80-Smith, Matt, 82-Finney, Cole, 92-Peebles, Aeneas, 93-Nelson, Jr., Anthony, 95-Brown III, Trey, 98-Wilson, Porter





VIRGINIA

			Drive Started			Drive End	ed	Cons	sumed
Team	Qtr	Spot	Time	Obtained	Spot	Time	How lost	PI - Yds	TOP
HOOS	1st	HOOS25	12:37	Punt	DUKE39	09:17	Punt	9 - 36	03:20
HOOS		HOOS40	06:45	Kickoff	DUKE48	03:45	Punt	6 - 12	03:00
HOOS	2nd	HOOS25	10:25	Kickoff	HOOS45	08:34	Punt	6 - 20	01:51
HOOS		HOOS17	03:50	Punt	DUKE00	01:12	*TOUCHDOWN	10 - 83	02:38
HOOS	3rd	HOOS28	14:54	Kickoff	HOOS34	13:37	Punt	3 - 6	01:17
HOOS		HOOS25	11:13	Kickoff	HOOS25	10:39	Punt	3 - 0	00:34
HOOS		HOOS37	06:20	Downs	DUKE16	01:08	*FIELD GOAL	13 - 47	05:12
HOOS	4th	HOOS26	13:57	Kickoff	DUKE00	10:30	*TOUCHDOWN	7 - 74	03:27
HOOS		HOOS25	03:00	Kickoff	HOOS50	01:28	Interception	6 - 25	01:32
Virginia			Q1	Q2	Q3	Q4	H1	H2	Total
Time of pos	ssession		06:47	04:29	07:09	05:05	11:16	12:14	23:30
3rd down co	onversions		3-5	3-4	1-4	1-1	6-9	2-5	8-14
Average fie	ld position		HOOS33	HOOS21	HOOS30	HOOS26	HOOS27	HOOS28	HOOS28
4th down co	onversions		0-0	0-0	0-0	0-0	0-0	0-0	0-0

DUKE

Average field position

4th down conversions

DUKE35

1-1

DUKE12

0-0

			Drive Starte	d		Drive End	bed	Consu	umed
Team	Qtr	Spot	Time	Obtained	Spot	Time	How lost	PI - Yds	TOP
DUKE	1st	DUKE27	14:54	Kickoff	DUKE34	12:37	Punt	5 - 7	02:17
DUKE		DUKE13	09:17	Punt	HOOS00	07:02	*TOUCHDOWN	6 - 72	02:15
DUKE		DUKE42	03:45	Punt	HOOS00	00:13	*TOUCHDOWN	9 - 58	03:32
DUKE		HOOS41	00:03	Kickoff	HOOS00	10:25	*TOUCHDOWN	9 - 41	04:38
DUKE	2nd	DUKE10	08:34	Punt	HOOS42	03:50	Punt	10 - 48	04:44
DUKE		DUKE14	01:03	Kickoff	DUKE21	00:00	Punt	3 - 7	01:03
DUKE	3rd	DUKE28	13:37	Punt	HOOS00	11:13	*TOUCHDOWN	5 - 72	02:24
DUKE		HOOS39	10:39	Punt	HOOS37	06:20	Downs	8 - 2	04:19
DUKE		DUKE30	01:01	Kickoff	HOOS00	14:03	*TOUCHDOWN	4 - 70	01:58
DUKE	4th	DUKE30	10:25	Kickoff	HOOS17	03:00	*FIELD GOAL	11 - 53	07:25
DUKE		DUKE31	01:28	Interception				3 - 4	00:00
Duke			Q1	Q2	Q3	Q4	H1	H2	Total
Time of po	ossession		08:13	10:31	07:51	09:55	18:44	17:46	36:30
3rd down o	conversions		2-4	1-3	1-3	1-3	3-7	2-6	5-13

DUKE40

1-2

DUKE31

0-0

DUKE28

1-1

DUKE36

1-2

DUKE31

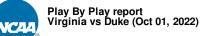
2-3





			Drive Start	ed		Drive Er	nded	Consu	med
Team	Qtr	Spot	Time	Obtained	Spot	Time	How lost	PI - Yds	TOP
DUKE	1st	DUKE27	14:54	Kickoff	DUKE34	12:37	Punt	5 - 7	02:17
HOOS		HOOS25	12:37	Punt	DUKE39	09:17	Punt	9 - 36	03:20
DUKE		DUKE13	09:17	Punt	HOOS00	07:02	*TOUCHDOWN	6 - 72	02:15
HOOS		HOOS40	06:45	Kickoff	DUKE48	03:45	Punt	6 - 12	03:00
DUKE		DUKE42	03:45	Punt	HOOS00	00:13	*TOUCHDOWN	9 - 58	03:32
DUKE		HOOS41	00:03	Kickoff	HOOS00	10:25	*TOUCHDOWN	9 - 41	04:38
HOOS	2nd	HOOS25	10:25	Kickoff	HOOS45	08:34	Punt	6 - 20	01:51
DUKE		DUKE10	08:34	Punt	HOOS42	03:50	Punt	10 - 48	04:44
HOOS		HOOS17	03:50	Punt	DUKE00	01:12	*TOUCHDOWN	10 - 83	02:38
DUKE		DUKE14	01:03	Kickoff	DUKE21	00:00	Punt	3 - 7	01:03
HOOS	3rd	HOOS28	14:54	Kickoff	HOOS34	13:37	Punt	3 - 6	01:17
DUKE		DUKE28	13:37	Punt	HOOS00	11:13	*TOUCHDOWN	5 - 72	02:24
HOOS		HOOS25	11:13	Kickoff	HOOS25	10:39	Punt	3 - 0	00:34
DUKE		HOOS39	10:39	Punt	HOOS37	06:20	Downs	8 - 2	04:19
HOOS		HOOS37	06:20	Downs	DUKE16	01:08	*FIELD GOAL	13 - 47	05:12
DUKE		DUKE30	01:01	Kickoff	HOOS00	14:03	*TOUCHDOWN	4 - 70	01:58
HOOS	4th	HOOS26	13:57	Kickoff	DUKE00	10:30	*TOUCHDOWN	7 - 74	03:27
DUKE		DUKE30	10:25	Kickoff	HOOS17	03:00	*FIELD GOAL	11 - 53	07:25
HOOS		HOOS25	03:00	Kickoff	HOOS50	01:28	Interception	6 - 25	01:32
DUKE		DUKE31	01:28	Interception				3 - 4	00:00





1st Quarter

		1st Quarter	
Virgin	nia wins tos	s and defers; DUK will receive; VIR will defend North end-zone.	
Duko	drivo eta	#40 B.Farrell kickoff 65 yards to the DUKE00 #2 J.Stinson return 27 yards to the DUKE27 (#28 S.Brady; #93 J.Horton).	
		ts at 14:54 No Huddle-Shotgun #22 J.Coleman rush middle for 7 yards gain to the DUKE34 (#15 C.Bennett, Jr.).	
		No Huddle-Shotgun #22 J.Coleman rush middle for 6 yards gain to the DUKE40 (#7 J.Jackson), 1ST DOWN.	R1
		No Huddle-Shotgun #13 R.Leonard pass incomplete short left to #85 S.Hagans QB hurried by #7 J.Jackson and #94 A.Faumui.	
2-10	DUKE40	No Huddle-Shotgun #13 R.Leonard pass complete short left to #6 E.Pancol for 2 yards loss to the DUKE38 (#3 A.Johnson).	
3-12	DUKE38	No Huddle-Shotgun #13 R.Leonard pass complete short right to #6 E.Pancol for 4 yards loss to the DUKE34 (#26 J.Baker; #33 J.Ahern).	
4-16	DUKE34	#98 P.Wilson punt 41 yards to the HOOS25 fair catch by #4 B.Kemp at HOOS25. 5 plays, 7 yards, 02:17	
Virgir	nia drive s	tarts at 12:37	
1-10 2-10	HOOS25 HOOS25	No Huddle-Shotgun #5 B.Armstrong pass incomplete short middle to #4 B.Kemp. No Huddle-Shotgun #5 B.Armstrong pass complete short right to #4 B.Kemp for 9 yards to the HOOS34 (#2 J.Stinson; #5	
3-1	HOOS34	D.Young), out of bounds. No Huddle-Shotgun #2 P.Jones rush middle for 8 yards gain to the HOOS42 (#42 S.Heyward; #30 B.Johnson), 1ST	R1
1-10	HOOS42	DOWN. No Huddle-Shotgun #5 B.Armstrong pass complete short middle to #85 G.Misch for 6 yards to the HOOS48 (#42	
2-4	HOOS48	S.Heyward; #12 T.Freeman). No Huddle-Shotgun #5 B.Armstrong pass complete short left to #4 B.Kemp for 1 yard loss to the HOOS47 (#30	
3-5	HOOS47	B.Johnson). No Huddle-Shotgun #5 B.Armstrong pass complete short right to #3 D.Wicks for 7 yards to the DUKE46 (#26 J.Pickett;	P2
1-10		#12 T.Freeman), 1ST DOWN. No Huddle-Shotgun #5 B.Armstrong pass incomplete short left to #1 L.Davis Jr	
2-10	DUKE40	No Huddle-Shotgun #5 B.Armstrong pass incomplete short left to #1 L.Davis Jr No Huddle-Shotgun #5 B.Armstrong rush middle for 7 yards gain to the DUKE39 (#35 C.Dillon; #93 A.Nelson, Jr.).	
3-3	DUKE39	No Huddle-Shotgun #5 B.Armstrong pass incomplete short left to #99 K.Thompson.	
4-3	DUKE39	#5 B.Armstrong punt 26 yards to the DUKE13.	
		9 plays, 36 yards, 03:20	
		ts at 09:17	
1-10	DUKE13	No Huddle-Shotgun #13 R.Leonard pass complete short left to #7 J.Waters for 6 yards to the DUKE19 (#33 J.Ahern; #26 J.Baker), out of bounds.	
2-4	DUKE19	No Huddle-Shotgun #13 R.Leonard pass complete deep right to #81 N.Dalmolin for 17 yards to the DUKE36 (#27 L.Long), out of bounds, 1ST DOWN.	P2
		No Huddle-Shotgun #7 J.Waters rush middle for 3 yards gain to the DUKE39 (#20 J.Sanker; #7 J.Jackson). No Huddle-Shotgun #7 J.Waters rush middle for 12 yards gain to the HOOS49 (#7 J.Jackson; #20 J.Sanker), 1ST DOWN,	RX4
		PENALTY HOOS UNR: Unnecessary Roughness (#94 A.Faumui) 15 yards from HOOS49 to HOOS34, 1ST DOWN. No Huddle-Shotgun #22 J.Coleman rush right for 0 yards to the HOOS34 (#7 J.Jackson) PENALTY HOOS Personal Foul	X5
1-10	HOOS19	(#10 B.Smiley III) 15 yards from HOOS34 to HOOS19, 1ST DOWN. No Huddle-Shotgun #13 R.Leonard pass complete deep right to #5 J.Calhoun for 19 yards to the HOOS00	P6
		TOUCHDOWN, clock 07:02, 1ST DOWN, PENALTY DUKE UNS: Unsportsmanlike Conduct (#5 J.Calhoun) 15 yards from HOOS00 to HOOS03.	
	HOOS03	#44 C.Ham kick attempt good (H: #37 J.Hubbard, LS: #45 E.Deckers).	
		Virginia 0, Duke 7.	
		6 plays, 72 yards, 02:15 #44 C.Ham kickoff 54 yards to the HOOS26 #2 P.Jones return 14 yards to the HOOS40 (#0 C.Rivers; #19 T.Bates).	
Virgir	nia drive s	tarts at 06:45	
1-10	HOOS40	No Huddle-Shotgun #20 X.Brown rush middle for 4 yards gain to the HOOS44 (#30 B.Johnson; #42 S.Heyward). No Huddle-Shotgun #5 B.Armstrong pass complete short left to #99 K.Thompson for 4 yards to the HOOS48 (#93	
3-2	H00548	A.Nelson, Jr.; #42 S.Heyward). No Huddle-Shotgun #20 X.Brown rush middle for 4 yards gain to the DUKE48 (#35 C.Dillon; #2 J.Stinson), 1ST DOWN.	R3
	DUKE48	No Huddle-Shotgun #20 X.Brown rush right for 5 yards loss to the HOOS47 (#93 A.Nelson, Jr.).	110
		No Huddle-Shotgun #20 X.Brown rush middle for 5 yards gain to the DUKE48 (#93 A.Nelson, Jr.; #19 V.Anthony Jr.).	
	DUKE48	No Huddle-Shotgun #5 B.Armstrong pass incomplete short right broken up by #42 S.Heyward.	
4-10	DUKE48	(03:50) Timeout by VIR. #38 D.Sparks punt 0 yards to the DUKE48 blocked by #40 R.Smith recovered by DUKE #19 V.Anthony Jr. at DUKE42, End Of Play.	
		6 plays, 12 yards, 03:00	
		ts at 03:45	
		No Huddle-Shotgun #22 J.Coleman rush middle for 9 yards gain to the HOOS49 (#27 L.Long; #8 D.Bratton).	
2-1		No Huddle-Shotgun #13 R.Leonard pass incomplete short middle to #8 J.Moore.	50
3-1 1-10		No Huddle-Shotgun #7 J.Waters rush middle for 2 yards gain to the HOOS47 (#1 P.Akere; #13 H.Stewart), 1ST DOWN. No Huddle-Shotgun #7 J.Waters rush middle for 1 yard gain to the HOOS46 (#7 J.Jackson; #90 J.Carter).	R7
		No Huddle-Shotgun #13 R.Leonard rush left for 17 yards gain to the HOOS46 (#7 J.Jackson; #90 J.Carter).	R8
		No Huddle-Shotgun #13 R.Leonard pass complete short right to #5 J.Calhoun for 6 yards to the HOOS23 (#27 L.Long),	X9
1 10	U00044	out of bounds PENALTY HOOS Roughing The Passer (#91 J.Camper) 12 yards from HOOS23 to HOOS11, 1ST DOWN.	
		No Huddle-Shotgun #22 J.Coleman rush middle for 5 yards gain to the HOOS06 (#15 C.Bennett, Jr.; #10 B.Smiley III).	
2-5 3-2	HOOS03	No Huddle-Shotgun #22 J.Coleman rush middle for 3 yards gain to the HOOS03 (#20 J.Sanker; #1 P.Akere). No Huddle #13 R.Leonard rush middle for 3 yards gain to the HOOS00 TOUCHDOWN, clock 00:13, 1ST DOWN.	R10
		#44 C.Ham kick attempt good (H: #37 J.Hubbard, LS: #45 E.Deckers).	
		Virginia 0, Duke 14.	

9 plays, 58 yards, 03:32 #44 C.Ham kickoff 62 yards to the HOOS03 #6 D.Starling return 38 yards to the HOOS36 fumbled by #6 D.Starling at





HOOS36 forced by #44 C.Ham recovered by DUKE #23 T.Moore at HOOS41, End Of Play. **Duke drive starts at 00:03**

1-10 HOOS41 No Huddle-Shotgun #7 J.Waters rush middle for 2 yards gain to the HOOS39 (#33 J.Ahern; #90 J.Carter).

		Time		1st D	owns		Conve	rsions			
Summary	Score	Poss	R	Р	Х	Т	3rd	4td	Rushing	Passing	Penalties
Virginia	0	06:47	2	1	0	3	3-5	0-0	6-23	5-9-0-25	3-42
Duke	14	08:13	5	2	3	10	2-3	0-0	13-70	6-8-0-42	1-15





0-14

FIRST QUARTER										HOOS				DUK	E	
Score										0				14		
FIRST DOWNS										3				10		
RUSHES-YARDS (NET)									6-23				13-7	0	
PASSING YDS (NET)										25				42		
Passes Cmp-Att-Int										5-9-0				6-8-0)	
TOTAL OFFENSE PLA	YS-YAF	RDS								15-48				21-11	2	
Fumble Returns-Yards										0-0				0-0		
Punt Returns-Yards										0-0				0-0		
Kickoff Returns-Yards										2-52				1-27	,	
Interception Returns-Ya	ırds									0-0				0-0		
Punts (Number-Avg)										2-13.0				1-41.	0	
Fumbles-Lost										1-1				0-0		
Penalties-Yards										3-42				1-15	5	
Possession Time										06:47				08:1	3	
Third-Down Conversion	s									3 of 5				2 of	3	
Fourth-Down Conversio	ns									0 of 0				0 of	0	
Red-Zone Scores-Chan	ces									0-0				3-3		
		VIRG	INIA								DUI	ΚE				
Rushing	No.	Gain	Loss	Net	TD	Lg	Avg		Rushing	No.	Gain	Loss	Net	TD	Lg	Avg
Xavier Brown	4	13	5	8	0	5	2.0		Jaylen Coleman	6	30	0	30	0	9	5.0
Perris Jones	1	8	0	8	0	8	8.0		Jordan Waters	5	20	0	20	0	12	4.0
Brennan Armstrong	1	7	0	7	0	7	7.0		Riley Leonard	2	20	0	20	1	17	10.0
Passing	C-A-I	١	′ds T	D	Long	3	Sack		Passing	C-A-	I Y	′ds ¯	TD	Long	g	Sack
Brennan Armstrong	5-9-0		25	0	9		0		Riley Leonard	6-8-0) ·	42	1	19		0
Receiving	TAR	No.	Yards	YA	AC	TD	Long		Receiving	TAR	No.	Yards	s YA	AC	TD	Long
Billy Kemp	3	2	8	1	2	0	9		Jalon Calhoun	2	2	25		l	1	19
Dontayvion Wicks	1	1	7	4	1	0	7		Eli Pancol	2	2	-6		l	0	0
Grant Misch	1	1	6	2	2	0	6		Nicky Dalmolin	1	1	17	1	6	0	17
Keytaon Thompson	2	1	4	7	7	0	4		Jordan Waters	1	1	6	1	1	0	6
Punting	No.	Yds	Avg	Lor	ng	In20	ТВ		Punting	No.	Yds	Avg	Loi	ng	In20	тв
Brennan Armstrong	1	26	26.0	26	6	1	0		Porter Wilson	1	41	41.0	4	l	0	0
TEAM	1	0	0.0	0		0	0									
Punt Returns	No.		Yards	-	TD	L	ong		Punt Returns	No.		Yards		TD	L	ong
Kick Returns	No.		Yards	•	TD	L	ong		Kick Returns	No.		Yards		TD	L	ong
Demick Starling	1		38		0		38		Jaylen Stinson	1		27		0		27
Perris Jones	1		14		0		14									
Tackles	UA-A	۹	Total	:	Sacks		TFL		Tackles	UA	A	Total	:	Sacks		TFL
James Jackson	2-3		5		0.0		0.0	•	Anthony Nelson, Jr.	1-:	3	4		0.0		1.0
Jonas Sanker	0-3		3		0.0		0.0		Shaka Heyward	0-4	4	4		0.0		0.0
Josh Ahern	0-3		3		0.0		0.5		Brandon Johnson	1-2	2	3		0.0		1.0
Langston Long	2-1		3		0.0		0.0		Cam Dillon	0-2	2	2		0.0		0.0
Qtr Time Scoring P	lay															V-H
-	-	un 19 v	/d pass fr	om #13	3 R.Le	onard	(#44 C.H	am ki	ick), 6-72, 02:15							0-7

1st 00:13 DUKE - #13 R.Leonard 3 yd rush (#44 C.Ham kick), 9-58, 03:32





and O

		2nd Quarter	
3-6 I	HOOS37		P11
1-10 I	HOOS24		P12
1-10 I	HOOS13	out of bounds, 1ST DOWN. No Huddle-Shotgun #13 R.Leonard pass complete short right to #81 N.Dalmolin for 6 yards to the HOOS07 (#8 D.Bratton).	
1-G 2-G	HOOS03 HOOS01		R13
		Virginia 0, Duke 21.	
		<i>9 plays, 41 yards, 04:38</i> #44 C.Ham kickoff 65 yards to the HOOS00, Touchback.	
		s tarts at 10:25 No Huddle-Shotgun #2 P.Jones rush left for 2 yards gain to the HOOS27 (#42 S.Heyward).	
2-8 I	HOOS27	No Huddle-Shotgun #5 B.Armstrong pass incomplete short middle to #99 K.Thompson. No Huddle-Shotgun #5 B.Armstrong rush middle for 11 yards gain to the HOOS38 (#42 S.Heyward; #95 T.Brown III), 1ST DOWN.	R4
2-3 3-3	HOOS45 HOOS45	No Huddle-Shotgun #5 B.Armstrong pass complete short left to #85 G.Misch for 7 yards to the HOOS45 (#35 C.Dillon). No Huddle-Shotgun #5 B.Armstrong pass incomplete short right to #99 K.Thompson. No Huddle-Shotgun #5 B.Armstrong pass incomplete short middle to #3 D.Wicks broken up by #1 D.Joiner. #38 D.Sparks punt 45 yards to the DUKE10.	
		6 plays, 20 yards, 01:51 rts at 08:34	
1-10 I	DUKE10	(08:34) No Huddle-Shotgun #22 J.Coleman rush middle for 4 yards gain to the DUKE14 (#13 H.Stewart; #20 J.Sanker).	
1-10 I	DUKE24	No Huddle-Shotgun #22 J.Coleman rush middle for 2 yards gain to the DUKE26 (#15 C.Bennett, Jr.).	R14
1-10 I	DUKE37	No Huddle-Shotgun #13 R.Leonard pass complete short right to #1 J.Robertson for 3 yards to the DUKE40 (#27 L.Long).	R15
			P16
1-10 I	HOOS47	1ST DOWN. No Huddle-Shotgun #13 R.Leonard pass complete short left to #3 D.Harding Jr. for 5 yards to the HOOS42 (#3 A.Johnson; #27 L.Long).	
3-5 I	HOOS42	No Huddle-Shotgun #13 R.Leonard pass incomplete short right to #8 J.Moore. No Huddle-Shotgun #13 R.Leonard pass incomplete short right to #8 J.Moore. #98 P.Wilson punt 25 yards to the HOOS17 fair catch by #26 E.Davies at HOOS17.	
Virgini	ia drive s	10 plays, 48 yards, 04:44 starts at 03:50	
		No Huddle #99 K.Thompson rush left for 10 yards gain to the HOOS27 (#42 S.Heyward; #1 D.Joiner), out of bounds, 1ST DOWN.	R5
2-4 I	HOOS33	No Huddle #2 P.Jones rush left for 6 yards gain to the HOOS33 (#26 J.Pickett; #30 B.Johnson). No Huddle #5 B.Armstrong pass incomplete short middle to #44 S.Wood Jr. broken up by #55 J.Franklin. No Huddle-Shotgun #5 B.Armstrong pass complete short right to #44 S.Wood Jr. for 9 yards to the HOOS42 (#0 C.Rivers), 1ST DOWN.	P6
1-10 I	HOOS42	No Huddle-Shotgun #5 B.Armstrong pass complete short left to #99 K.Thompson for 7 yards to the HOOS49 (#0 C.Rivers; #2 J.Stinson), out of bounds.	
2-3 3-3	HOOS49	No Huddle-Shotgun #5 B.Armstrong pass incomplete short left to #99 K.Thompson. No Huddle-Shotgun #5 B.Armstrong rush middle for 9 yards gain to the DUKE42, End Of Play, 1ST DOWN.	R7
		No Huddle-Shotgun #5 B.Armstrong pass complete deep left to #3 D.Wicks for 24 yards to the DUKE18 (#42 S.Heyward), 1ST DOWN.	P8
		No Huddle-Shotgun #5 B.Armstrong pass incomplete short right to #1 L.Davis Jr. PENALTY DUKE Pass Interference (#5 D.Young) 14 yards from DUKE18 to DUKE04, 1ST DOWN. NO PLAY.	X9
	DUKE04 DUKE11	No Huddle-Shotgun #5 B.Armstrong rush right for 7 yards loss to the DUKE11 (#11 I.Fisher-Smith). No Huddle-Shotgun #5 B.Armstrong pass complete deep left to #2 P.Jones for 11 yards to the DUKE00 TOUCHDOWN, clock 01:12.	
I	DUKE03	#17 W.Bettridge kick attempt good (H: #13 J.Rayman, LS: #45 A.Livingston).	
		Virginia 7, Duke 21. 10 plays, 83 yards, 02:38	
		#40 B.Farrell kickoff 65 yards to the DUKE00 #2 J.Stinson return 14 yards to the DUKE14 (#5 C.Chalmers; #31 M.Gaffney).	
		rts at 01:03 No Huddle-Shotgun #13 R.Leonard sacked for loss of 4 yards to the DUKE10 (#10 B.Smiley III, #94 A.Faumui).	
		(00:57) Timeout by VIR. No Huddle-Shotgun #7 J.Waters rush middle for 3 yards gain to the DUKE13 (#94 A.Faumui; #15 C.Bennett, Jr.). No Huddle-Shotgun #22 J.Coleman rush middle for 8 yards gain to the DUKE21 (#33 J.Ahern; #10 B.Smiley III).	
4-3 I	DUKE21	(00:07) Timeout by DUK. #98 P.Wilson punt 57 yards to the HOOS22. <i>3 plays, 7 yards, 01:03</i>	
		Time 1st Downs Conversions	

POWERED BY genius sports



Summary	Score	Poss	R	Р	х	т	3rd	4td	Rushing	Passing	Penalties
Virginia	7	04:29	3	2	1	6	3-4	0-0	6-31	5-10-0-58	0-0
Duke	7	10:31	3	3	0	6	1-4	1-1	12-48	6-9-0-46	1-14





								HOOS				DUKI	=	
								7				7		
								6				6		
[)								6-31				12-48	3	
								58				46		
								5-10-0				6-9-0)	
AYS-YAF	RDS							16-89				21-94	1	
								0-0				0-0		
								0-0				0-0		
								0-0				1-14		
ards								0-0				0-0		
								1-45.0				2-41.	0	
								0-0				0-0		
								0-0				1-14		
								04:29				10:3		
S								3 of 4				1 of 4	1	
ns								0 of 0				1 of ⁻	1	
ces								1-1				0-0		
	VIRG	INIA							DU	KE				
No.	Gain	Loss	Net	TD	Lg	Avg	Rushing	No.	Gain	Loss	Net	TD	Lg	Avg
3	20	7	13	0	11	4.3	Jaylen Coleman	4	24	0	24	0	10	6.0
1	10	0	10	0	10	10.0	Jordan Waters	5	12	0	12	1	4	2.4
2	8	0	8	0	6	4.0	Riley Leonard	3	16	4	12	0	11	4.0
C-A-	I	Yds	TD	Lon	g	Sack	Passing	C-A-I	Y	′ds T	D	Long	J	Sack
5-10-	0	58	1	24		0	Riley Leonard	6-9-0		46	0	13		1
TAR	No.	Yards	YA	C	TD	Long	Receiving	TAR	No.	Yards	YA	C	TD	Long
2	1	24	1	1	0	24	Jordan Moore	4	2	19	14	4	0	11
1	1	11	9)	1	11	Jalon Calhoun	1	1	13	5	i	0	13
2	1	9	4	ŀ	0	9	Nicky Dalmolin	1	1	6	4		0	6
4	1	7	2	2	0	7	Darrell Harding Jr.	1	1	5	8		0	5
No.	Yds	Avg	Lon	ıg	In20	ТВ	Punting	No.	Yds	Avg	Lon	g	In20	тв
1	45	45.0	45	5	1	0	Porter Wilson	2	82	41.0	57	,	1	0
No.		Yards	٦	TD	L	ong	Punt Returns	No.		Yards	-	ГD	L	ong
No.		Yards	٦	ΓD	L	ong	Kick Returns	No.		Yards		٢D	L	ong
							Jaylen Stinson	1		14		0		14
UA-A	4	Total	ę	Sacks		TFL	Tackles	UA-	Α	Total	ę	Sacks		TFL
1-3		4		0.0		0.0	Shaka Heyward	2-2		4		0.0		0.0
		3		0.0		0.0	Chandler Rivers	1-1		2		0.0		0.0
		3		0.0		0.0	Brandon Johnson	0-1		1		0.0		0.0
0-2		2		0.5		0.5	Cam Dillon	1-0		1		0.0		0.0
lay														V-H
-	c 1 vd	ruch (#AA	C Han	n kick) 9-41	04:38								0-7
	ards ards No. 3 1 2 C-A- 3 1 2 C-A- 5-10-1 TAR 2 1 2 4 No. 1 No. 1 No. 1 No. 1 2 4 No. 1 No. 1 2 4 No. 1 2 4 No. 1 2 4 No. 1 1 2 4 No. 1 1 1 2 4 No. 1 1 2 4 No. 1 1 2 2 4 No. 1 1 2 2 4 No. 1 1 2 2 1 1 2 4 No. 1 1 2 1 2 1 2 1 2 1 2 1 2 1 1 1 3 3 0 0 1 -2 2 1 2 1 1 3 3 0 1 -2 2 1 2 1 1 3 3 0 1 -2 2 1 1 3 3 1 1 3 3 0 1 -2 2 1 1 3 1 3 1 1 3 1 1 3 1 1 3 1 1 3 1 1 3 1 1 1 3 1 1 3 1 1 1 3 1 1 1 3 1 1 1 3 1 1 1 1 3 1 1 1 1 3 1 1 1 1 1 1 1 1 1 1 1 1 1	AYS-YARDS ards ards No. Gain 3 20 1 10 2 8 C-A-I 5-10-0 TAR No. 2 1 1 1 2 1 4 1 1 2 1 3 20 1 10 2 8 C-A-I 5-10-0 TAR No. 2 1 1 3 3 20 1 4 5-10-0 TAR No. 2 1 1 4 1 3 3 20 1 4 5-10-0 TAR No. 1 4 5 10-0 TAR No. 1 4 5 10-0 TAR No. 1 4 1 1 2 1 1 1 1 2 1 1 1 1 2 1 1 1 1	AYS-YARDS ards ards Iss ons ices VIRGINIA No. Gain AYS-YARDS No. Gain Loss 3 20 7 10 1 10 2 8 5-10-0 58 TAR No. Yards 2 1 2 1 4 1 2 1 4 1 1 4 1 4 1 4 1 4 1 4 1 3 4 3-0 3 3 1-2 3 0-2 2 Yards	AYS-YARDS ards ards ards No. Gain Loss No. Gain Loss No. Gain Loss 1 10 0 10 2 8 0 8 C-A-I Yds TD 5-10-0 58 1 5-10-0 58 1 7 13 1 10 2 1 24 1 1 10 10 10 2 1 24 1 1 11 11 9 2 1 24 1 1 1 11 9 2 1 24 1 1 1 11 9 2 1 24 1 1 45 45.0 45 No. Yards 1 1 1-3 4 3-0 3 1-2 3 -1	AYS-YARDS ards ards is nos ices VIRGINIA No. Gain Loss Net TD 3 20 7 13 0 1 10 00 10 0 2 8 0 8 0 5-10-0 58 1 24 TAR No. Yards TD 2 1 24 11 1 11 9 4 4 1 7 2 No. Yards TD 10 1 45 45.0 45.0 1 45 45.0 45.0 No. Yards TD No. Yards TD No. Yards CD 1-3 4 0.0 3-0 3 0.0 1-2 3 0.0 1-2 2 0.5	AYS-YARDS ards ards ards No. Gain VIRGINIA No. Gain Net TD Lg 3 20 7 13 0 11 1 10 0 10 10 10 2 8 0 8 0 6 C-A-I Yds TD Long 10 5-10-U 58 1 24 11 5-10-U 58 1 24 11 2 1 24 11 0 1 11 11 9 1 2 1 24 11 0 1 11 11 9 1 2 1 24 11 0 1 1 11 9 1 1 2 1 24 11 0 1 1 1 11 9 1 1 1 1 1 1	AYS-YARDS ards ards ards some some TAR A A A A A A A A A A A A A A A A A A	AYS-YARDS ards ards Inservention of the second of the	AYS-YARDS 6-31 AYS-YARDS 5-10-0 AYS-YARDS 16-89 ards 0-0 ards 0-0 ards 0-0 ards 0-0 ards 0-0 s 1-45.0 0-0 0-0 ards 0-0 ards 0-0 s 1-45.0 tors 3 of 4 tors 3 of 4 tors 1-1 VIRGINIA 1-1 VIRGINIA 1-1 S 1 0 1 10 0 10 10.0 2 8 0 8 0 6-9-0 TAR No. Yards YAC TD Long 1 1 1 9 4 9 1 1 1 9 4 9 2 1 9 4 0 9	f) 6.31 AYS-YARDS 5-10-0 AYS-YARDS 5-10-0 ards 0-0 ards 0-0 ards 0-0 ards 0-0 s 1-45.0 0-0 0-0 0-0 0-0 ards 0-145.0 0-0 0-0 s 1-45.0 s 3 of 4 nns 0 of 0 tots 1-1 VIRGINIA 10 S 10 0 10 2 8 0 6 510-0 58 1 24 1 1 9 4 2 1 24 11 2 1 24 11 3 17 20 7 4 1 7 20 1 1 1 1 2 1 24 1	AYS-YARDS 6-31 AYS-YARDS 5-10-0 AYS-YARDS 16-89 ards 0-0 ards 0-0 ards 0-0 ards 0-0 ards 0-0 s 0-0 ards 0-0 virial 0-0 ards 0-0 virial 0-0 s 0-11 s 0-11 s 0-10 s 0 s 0 s 1 1 1 1 1 1 1 1 1 2 1 1 2 1 2	r) 6-31 58 58 S4YS-YARDS 16-89 AYS-YARDS 0-0 ardis 0-0 VIRGINIA 0 VIRGINIA 0 VIRGINIA 0 VIRGINIA 0 C-A-I Yds 7 13 0 11 1 10 0 10 10 5 1-2 0 12 3 20 7 13 0 14.3 1 10 0 10 10.0 5 1-2 0 12 12 12 6 4 0 2 19 1 1 1 1 0 2 19 1 1 1 1 1 1 1	6 $6-31$ $12-46$ 58 58 466 $510-0$ $6-31$ 580 $510-0$ $6-31$ 580 $510-0$ $6-31$ $6-31$ $6-31$ $6-31$ $6-31$ $6-31$ $6-31$ $6-31$ $6-31$ $6-31$ $6-31$ $6-31$ $6-31$ $6-31$ $1-637$ $1-637$ $1-14$ $0-0$ $0-0$ $0-0$ $0-0$ $0-0$ $1-1$ $0-0$ $0-0$ $0-0$ $1-1$ $0-0$ $0-0$ $0-0$ $0-0$ $0-0$ $0-0$ $0-0$ $0-0$ $0-0$ $0-0$ $0-0$ $0-0$ $0-0$ $0-0$ $0-0$ $0-0$ 0-0	f 6 1 12-48 5-10-0 6-31 12-48 5-8 46 5-10-0 6-90 6-90 6-90 6-90 AVS-YARDS 16-89 21-94 0-0 0-0 0-0 ards 0-0 0-0 0-0 0-0 0-0 0-0 ards 0-0





3rd Quarter

#44 C.Ham kickoff 64 yards to the HOOS01 #7 M.Hollins return 27 yards to the HOOS28 (#11 I.Fisher-Smith; #19 T.Bates).

T.Bates). Virginia drive starts at 14:54

		starts at 14:54	
2-10	HOOS28 HOOS29	No Huddle-Shotgun #5 B.Armstrong pass incomplete short middle to #3 D.Wicks broken up by #55 J.Franklin. No Huddle-Shotgun #2 P.Jones rush right for 1 yard gain to the HOOS29 (#42 S.Heyward). No Huddle-Shotgun #5 B.Armstrong rush middle for 5 yards gain to the HOOS34 (#35 C.Dillon). #38 D.Sparks punt 38 yards to the DUKE28 fair catch by #5 J.Calhoun at DUKE28.	
	100004	3 plays, 6 yards, 01:17	
		rts at 13:37	
1-10	DUKE28	No Huddle-Shotgun #13 R.Leonard pass complete deep middle to #81 N.Dalmolin for 13 yards to the DUKE41 (#3 A.Johnson), 1ST DOWN.	P17
	DUKE41 HOOS45	No Huddle-Shotgun #13 R.Leonard rush middle for 14 yards gain to the HOOS45, out of bounds at HOOS45, 1ST DOWN. No Huddle-Shotgun #13 R.Leonard pass incomplete short middle to #8 J.Moore PENALTY HOOS Pass Interference (#3 A.Johnson) 15 yards from HOOS45 to HOOS30, 1ST DOWN. NO PLAY.	R18 X19
1-10	HOOS30	No Huddle-Shotgun #13 R.Leonard pass complete deep left to #5 J.Calhoun for 23 yards to the HOOS07 (#3 A.Johnson), 1ST DOWN.	P20
	HOOS01	No Huddle-Shotgun #22 J.Coleman rush middle for 6 yards gain to the HOOS01 (#8 D.Bratton; #26 J.Baker). No Huddle-Shotgun #13 R.Leonard rush middle for 1 yard gain to the HOOS00 TOUCHDOWN, clock 11:13. #44 C.Ham kick attempt good (H: #37 J.Hubbard, LS: #45 E.Deckers).	
		Virginia 7, Duke 28.	
		5 plays, 72 yards, 02:24	
Virai	nia drivo s	#44 C.Ham kickoff 65 yards to the HOOS00, Touchback.	
		No Huddle #5 B.Armstrong pass incomplete short middle to #99 K.Thompson broken up by #59 M.Reese.	
2-10	HOOS25	No Huddle-Shotgun #5 B.Armstrong pass incomplete short right to #2 P.Jones broken up by #90 D.Carter.	
		No Huddle-Shotgun #5 B.Armstrong pass incomplete short middle to #1 L.Davis Jr	
		#38 D.Sparks punt 57 yards to the DUKE18 #5 J.Calhoun return 43 yards to the HOOS39 (#28 S.Brady), out of bounds. 3 plays, 0 yards, 00:34	
		rts at 10:39	
		No Huddle-Shotgun #13 R.Leonard rush middle for 5 yards gain to the HOOS34 (#6 N.Jackson). No Huddle-Shotgun #13 R.Leonard pass complete short right to #85 S.Hagans for 4 yards to the HOOS30 (#8 D.Bratton; #6 N.Jackson).	
3-1	HOOS30	Shotgun #7 J.Waters rush middle for 1 yard loss to the HOOS31 (#3 A.Johnson; #94 A.Faumui).	
		No Huddle-Shotgun #22 J.Coleman rush right for 3 yards gain to the HOOS28 (#7 J.Jackson; #6 N.Jackson), 1ST DOWN.	R21
		No Huddle-Shotgun #13 R.Leonard pass complete short right to #85 S.Hagans for 3 yards loss to the HOOS31 (#0 A.Clary; #7 J.Jackson), out of bounds.	
3-13	HOOS31	No Huddle-Shotgun #13 R.Leonard pass incomplete short right to #6 E.Pancol broken up by #3 A.Johnson. No Huddle-Shotgun #13 R.Leonard pass complete short left to #5 J.Calhoun for 6 yards to the HOOS25 (#20 J.Sanker).	
4-7	HOOS25	No Huddle Duke rush middle for 12 yards loss to the HOOS37 fumbled by Duke at HOOS35 recovered by DUKE #44 C.Ham at HOOS37, End Of Play.	
		8 plays, 2 yards, 04:19	
		starts at 06:20	
		No Huddle-Shotgun #2 P.Jones rush right for 0 yards to the HOOS37 (#42 S.Heyward). No Huddle-Shotgun #2 P.Jones rush middle for 12 yards gain to the HOOS49 (#55 J.Franklin; #19 V.Anthony Jr.), 1ST DOWN.	R10
1-10	HOOS49	No Huddle-Shotgun #5 B.Armstrong pass complete short middle to #85 G.Misch for 6 yards to the DUKE45 (#35 C.Dillon; #42 S.Heyward).	
2-4		No Huddle-Shotgun #2 P.Jones rush middle for 1 yard gain to the DUKE44 (#42 S.Heyward; #94 R.Oben) PENALTY HOOS Personal Foul (#68 L.Taylor) 15 yards from DUKE44 to HOOS41.	
		No Huddle-Shotgun #5 B.Armstrong pass complete deep middle to #99 K.Thompson for 19 yards to the DUKE40 (#1 D.Joiner), 1ST DOWN.	P11
1-10	DUKE40	No Huddle-Shotgun #5 B.Armstrong pass complete deep left to #99 K.Thompson for 12 yards to the DUKE28 (#5 D.Young; #30 B.Johnson), 1ST DOWN.	P12
	DUKE28		R13
		No Huddle-Shotgun #7 M.Hollins rush middle for 0 yards to the DUKE13 (#59 M.Reese; #19 V.Anthony Jr.). No Huddle-Shotgun #5 B.Armstrong pass incomplete short right to #3 D.Wicks.	
		No Huddle-Shotgun #5 B.Armstrong pass incomplete short right to #99 K.Thompson PENALTY DUKE Pass Interference (#0 C.Rivers) 9 yards from DUKE13 to DUKE04, 1ST DOWN. NO PLAY.	X14
1-G	DUKE04		
		No Huddle-Shotgun #7 M.Hollins rush right for 1 yard loss to the DUKE05 (#90 D.Carter; #1 D.Joiner).	
-		No Huddle-Shotgun #5 B.Armstrong sacked for loss of 11 yards to the DUKE16 (#55 J.Franklin).	
4-G	DUKE16	#17 W.Bettridge field goal attempt from 34 yards GOOD (H: #13 J.Rayman, LS: #45 A.Livingston), clock 01:08. Virginia 10, Duke 28.	
		13 plays, 47 yards, 05:12	
Duka	drive etc	#40 B.Farrell kickoff 59 yards to the DUKE06 #5 J.Calhoun return 24 yards to the DUKE30 (#2 P.Jones), out of bounds.	
		rts at 01:01 No Huddle-Shotgun #13 R.Leonard pass complete short right to #5 J.Calhoun for 2 yards loss to the DUKE28 (#3	
2-12		A.Johnson). No Huddle-Shotgun #22 J.Coleman rush middle for 5 yards gain to the DUKE33 (#6 N.Jackson: #0 A.Clary).	
<u> </u>			

2-12 DUKE28 No Huddle-Shotgun #22 J.Coleman rush middle for 5 yards gain to the DUKE33 (#6 N.Jackson; #0 A.Clary).

		Time		1st D	owns		Conve	ersions			
Summary	Score	Poss	R	Р	Х	т	3rd	4td	Rushing	Passing	Penalties
Virginia	3	07:09	2	2	1	5	1-4	0-0	9-22	3-9-0-37	2-30

POWERED BY genius sports



Duke	7	07:51	2	2	1	5	0-2	1-2	8-21	6-7-0-41	1-9
Duke	'	07.01	4	~		5	02	1 4	021	07041	10





THIRD QUARTER								HOOS				DUK	E	
Score								3				7		
FIRST DOWNS								5				5		
RUSHES-YARDS (NE	T)							9-22				8-21		
PASSING YDS (NET)								37				41		
Passes Cmp-Att-Int								3-9-0				6-7-0)	
TOTAL OFFENSE PL	AYS-YAF	RDS						18-59				15-62	2	
Fumble Returns-Yards								0-0				0-0		
Punt Returns-Yards								0-0				1-43	;	
Kickoff Returns-Yards								1-27				1-24		
Interception Returns-Y	ards							0-0				0-0		
Punts (Number-Avg)								2-47.5				0-0.0)	
Fumbles-Lost								0-0				1-0		
Penalties-Yards								2-30				1-9		
Possession Time								07:09				07:5	1	
Third-Down Conversior	าร							1 of 4				0 of 2	2	
Fourth-Down Conversion	ons							0 of 0				1 of 2	2	
Red-Zone Scores-Cha	nces							1-1				1-1		
		VIRG	INIA						DU	(E				
Rushing	No.	Gain	Loss	Net TI) Lg	Avg	Rushing	No.	Gain	Loss	Net	TD	Lg	Avg
Perris Jones	4	14	0	14 0	v	3.5	Riley Leonard	3	20	0	20	1	14	6.7
Mike Hollins	3	15	1	14 0	15	4.7	Jaylen Coleman	3	14	0	14	0	6	4.7
Brennan Armstrong	2	5	11	-6 0	5	-3.0	Charlie Ham	0	0	0	0	0	0	0.0
0							Jordan Waters	1	0	1	-1	0	0	-1.0
Passing	C-A-I	Y	′ds T	D Lo	ng	Sack	Passing	C-A-	I Y	'ds 1	D	Long	3	Sack
Brennan Armstrong	3-9-0	;	37 () 1	9	1	Riley Leonard	6-7-0) 4	41	0	23		0
Receiving	TAR	No.	Yards	YAC	TD	Long	Receiving	TAR	No.	Yards	YA	C	TD	Long
Keytaon Thompson	3	2	31	5	0	19	Jalon Calhoun	3	3	27	20)	0	23
Grant Misch	1	1	6	0	0	6	Sahmir Hagans	2	2	1	7		0	4
Dontayvion Wicks	2	0	0	0	0	0	Nicky Dalmolin	1	1	13	3		0	13
Perris Jones	1	0	0	0	0	0	Eli Pancol	1	0	0	0		0	0
Punting	No.	Yds	Avg	Long	In20	тв	Punting	No.	Yds	Avg	Lon	g	In20	тв
Daniel Sparks	2	95	47.5	57	0	0				•		•		
Punt Returns	No.		Yards	TD	L	.ong	Punt Returns	No.		Yards	٦	ГD	L	ong
						-	Jalon Calhoun	1		43		0		43
Kick Returns	No.		Yards	TD	L	.ong	Kick Returns	No.		Yards	٦	ГD	L	ong
Mike Hollins	1		27	0		27	Jalon Calhoun	1		24		0		24
Tackles	UA-A	4	Total	Sack	s	TFL	Tackles	UA-	A	Total	5	Sacks		TFL
Anthony Johnson	3-1		4	0.0)	1.5	Shaka Heyward	2-2	2	4		0.0		0.0
Nick Jackson	1-3		4	0.0		0.0	Darius Joiner	1-2	2	3		0.0		0.5
Antonio Clary	0-2		2	0.0		0.5	Cam Dillon	1-1		2		0.0		0.0
Darrius Bratton	0-2		2	0.0		0.0	Ja'Mion Franklin	1-1		2		1.0		1.0
Qtr Time Scoring F														V-H
3rd 11:13 DUKE - #*	-	nard 1 v	/d rush (#/	44 C.Ham	kick) 5	72.02.24								0-7
			34 yd FG,		,	, >+								5.





/+h O ort

		4th Quarter	
3-7 1-10	DUKE41	No Huddle-Shotgun #13 R.Leonard rush right for 8 yards gain to the DUKE41 (#94 A.Faumui; #7 J.Jackson), 1ST DOWN. No Huddle-Shotgun #20 J.Moore rush left for 59 yards gain to the HOOS00 TOUCHDOWN, clock 14:03, 1ST DOWN. #44 C.Ham kick attempt good (H: #37 J.Hubbard, LS: #45 E.Deckers).	R22 R23
		Virginia 10, Duke 35.	
		4 plays, 70 yards, 01:58	
		#44 C.Ham kickoff 58 yards to the HOOS07 #7 M.Hollins return 19 yards to the HOOS26 (#54 J.Hoffman; #36 N.Morris Jr.).	
Virgi	nia drive s	tarts at 13:57	
1-10	HOOS26	No Huddle-Shotgun #5 B.Armstrong pass complete short right to #2 P.Jones for 9 yards to the HOOS35 (#35 C.Dillon; #26 J.Pickett).	
2-1 1-10		No Huddle-Shotgun #2 P.Jones rush middle for 11 yards gain to the HOOS46 (#1 D.Joiner; #26 J.Pickett), 1ST DOWN. No Huddle-Shotgun #5 B.Armstrong pass complete deep left to #1 L.Davis Jr. for 34 yards to the DUKE20 (#2 J.Stinson), 1ST DOWN.	R15 P16
1-10	DUKE20	No Huddle-Shotgun #5 B.Armstrong pass complete deep left to #3 D.Wicks for 14 yards to the DUKE06 (#1 D.Joiner), 1ST DOWN.	P17
	DUKE09 DUKE05	No Huddle-Shotgun #20 X.Brown rush middle for 3 yards loss to the DUKE09 (#42 S.Heyward). No Huddle-Shotgun #5 B.Armstrong rush right for 4 yards gain to the DUKE05 (#1 D.Joiner), out of bounds. No Huddle-Shotgun #5 B.Armstrong rush left for 5 yards gain to the DUKE00 TOUCHDOWN, clock 10:30. #17 W.Bettridge kick attempt good (H: #13 J.Rayman, LS: #45 A.Livingston).	
		Virginia 17, Duke 35.	
		7 plays, 74 yards, 03:27	
		#40 B.Farrell kickoff 63 yards to the DUKE02 #2 J.Stinson return 28 yards to the DUKE30 (#5 C.Chalmers).	
Duke	e drive sta	ts at 10:25	
		No Huddle-Shotgun #22 J.Coleman rush middle for 9 yards gain to the DUKE39 (#6 N.Jackson; #20 J.Sanker).	
2-1	DUKE39	No Huddle-Shotgun #22 J.Coleman rush middle for 8 yards gain to the DUKE47 (#0 A.Clary), 1ST DOWN. No Huddle-Shotgun #22 J.Coleman rush middle for 6 yards gain to the HOOS47 (#20 J.Sanker).	R24
2-4		No Huddle-Shotgun #22 J.Coleman rush left for 0 yards to the HOOS47 (#6 N.Jackson; #19 O.Agunloye) PENALTY	X25
6 4	1100047	HOOS Personal Foul (#10 B.Smiley III) 15 yards from HOOS47 to HOOS32, 1ST DOWN.	AL0
1 10	H00633	No Huddle-Shotgun #20 J.Moore rush middle for 5 yards gain to the HOOS27 (#6 N.Jackson; #20 J.Sanker).	
2-5		No Huddle-Shotgun #20 J.Moore rush middle for 3 yards gain to the HOOS24 (#6 N.Jackson).	
3-2		No Huddle-Shotgun #20 J.Moore rush middle for 3 yards gain to the HOOS24 (#6 N.Jackson; #33 J.Ahern), 1ST DOWN.	R26
1-10	H00521	No Huddle-Shotgun #7 J.Waters rush middle for 2 yards loss to the HOOS23 (#94 A.Faumui; #3 A.Johnson).	
		No Huddle-Shotgun #7 J.Waters rush middle for 4 yards gain to the HOOS19 (#6 N.Jackson; #91 J.Camper).	
3-8		No Huddle-Shotgun #23 T.Moore rush middle for 2 yards gain to the HOOS17 (#1 P.Akere; #20 J.Sanker).	
4-6	HUU517	#44 C.Ham field goal attempt from 34 yards GOOD (H: #37 J.Hubbard, LS: #45 E.Deckers), clock 03:00.	
		Virginia 17, Duke 38.	
		<i>11 plays, 53 yards, 07:25</i> #44 C.Ham kickoff 65 yards to the HOOS00, Touchback.	
		tarts at 03:00	
		No Huddle-Shotgun #5 B.Armstrong pass complete short right to #99 K.Thompson for 9 yards to the HOOS34 (#0 C.Rivers).	_
2-1	HOOS34	No Huddle-Shotgun #5 B.Armstrong pass complete short right to #3 D.Wicks for 6 yards to the HOOS40 (#26 J.Pickett), out of bounds, 1ST DOWN.	P18
1-10	HOOS40	No Huddle-Shotgun #5 B.Armstrong pass incomplete short right to #3 D.Wicks QB hurried by #19 V.Anthony Jr	
2-10	HOOS40	No Huddle-Shotgun #5 B.Armstrong pass complete short left to #99 K.Thompson for 10 yards to the HOOS50 (#1 D.Joiner), 1ST DOWN.	P19
1-10	HOOS50	No Huddle-Shotgun #5 B.Armstrong pass incomplete short left to #6 D.Starling.	
2-10	HOOS50	No Huddle-Shotgun #5 B.Armstrong pass intercepted by #1 D.Joiner at DUKE31, End Of Play. 6 plays, 25 yards, 01:32	
Duke	e drive sta	ts at 01:28	
		No Huddle-Shotgun #22 J.Coleman rush middle for 2 yards gain to the DUKE33 (#18 M.Diatta; #19 O.Agunloye). (01:20) Timeout by VIR.	
2-8	DUKE33	No Huddle-Shotgun #23 T.Moore rush middle for 4 yards gain to the DUKE37 (#0 A.Clary; #19 O.Agunloye).	
3-4		Kneel down by Duke at DUKE35 for loss of 2 yards.	
		3 plays, 4 yards, 01:28	

3 plays, 4 yards, 01:28

		Time		1st D	owns		Conve	ersions			
Summary	Score	Poss	R	Р	Х	т	3rd	4td	Rushing	Passing	Penalties
Virginia	7	05:05	1	4	0	5	1-1	0-0	4-17	6-9-1-82	1-15
Duke	10	09:55	4	0	1	5	2-4	0-0	15-109	0-0-0-0	0-0





Xavier Brown

4th

4th

FOURTH QUARTER										HOOS				DUKE		
Score										7				10		
FIRST DOWNS										5				5		
RUSHES-YARDS (NE	T)									4-17	15-109					
PASSING YDS (NET)												0				
Passes Cmp-Att-Int										6-9-1				0-0-0		
TOTAL OFFENSE PL	AYS-YA	ARDS								13-99				15-109)	
Fumble Returns-Yards										0-0				0-0		
Punt Returns-Yards										0-0				0-0		
Kickoff Returns-Yards								1-19				1-28				
Interception Returns-Yards									0-0				1-0			
Punts (Number-Avg)										0-0.0				0-0.0		
Fumbles-Lost										0-0				0-0		
Penalties-Yards										1-15				0-0		
Possession Time										05:05				09:55		
Third-Down Conversion	ns									1 of 1				2 of 4		
Fourth-Down Conversi	ons									0 of 0				0 of 0		
Red-Zone Scores-Cha	nces									1-1				1-1		
VIRGINIA											DUK	Έ				
Rushing	No.	Gain	Loss	Net	TD	Lg	Avg	Rushir	ng	No.	Gain	Loss	Net	TD	Lg	Avg
Perris Jones	1	11	0	11	0	11	11.0	Jaquez	Moore	3	67	0	67	1	59	22.3
Brennan Armstrong	2	9	0	9	1	5	4.5	Jaylen	Coleman	6	28	0	28	0	9	4.7

		Ū	Ū	0 0	Ū	0.0
Passing	C-A-I	Y	ds T	D Lor	ıg	Sack
Brennan Armstrong	6-9-1	6	32	0 34	1	0
Receiving	TAR	No.	Yards	YAC	TD	Long
Dontayvion Wicks	3	2	20	4	0	14
Keytaon Thompson	2	2	19	3	0	10
Lavel Davis Jr.	1	1	34	9	0	34
Perris Jones	1	1	9	10	0	9
Punting	No.	Yds	Avg	Long	In20	тв
Punt Returns	No.		Yards	TD	L	.ong
Kick Returns	No.		Yards	TD	L	.ong
Mike Hollins	1		19	0		19
Tackles	UA-A	4	Total	Sack	S	TFL
Nick Jackson	1-5		6	0.0		0.0
Jonas Sanker	1-3		4	0.0		0.0
Olasunkonmi Agunloye	0-3		3	0.0		0.0
Olabarii (Oliinii / Igariioyo	0-0		U U			
Aaron Faumui	0-3		2	0.0		0.5

3

1

0

0

0

-3.0

-3

	1-15				0-0		
	05:05				09:55		
	1 of 1				2 of 4	Ļ	
	0 of 0				0 of 0)	
	1-1				1-1		
		DUK	Έ				
Rushing	No.	Gain	Loss	Net	TD	Lg	Avg
Jaquez Moore	3	67	0	67	1	59	22.3
Jaylen Coleman	6	28	0	28	0	9	4.7
Riley Leonard	1	8	0	8	0	8	8.0
Terry Moore	2	6	0	6	0	4	3.0
Passing	C-A-	I Y	ds T	ГD	Long	J	Sack
Receiving	TAR	No.	Yards	S YA	C -	TD	Long

	No.	Yds	Avg	Long	In20	ТВ
ns	No.		Yards	TD	Lo	ng
าร	No.		Yards	TD	Lo	ng
6	1		19	0	1	9
	UA-	A	Total	Sacks	3	TFL
on	1-5		6	0.0		0.0
er	1-3		4	0.0		0.0
ni Agunloye	0-3		3	0.0		0.0
nui	0-2		2	0.0		0.5
Scoring Pl	ay					
DUKE - #20	J.Moor	e 59 y	d rush (#4	4 C.Ham kic	ck), 4-70	, 01:58
HOOS - #5	B.Arms	trong 5	5 yd rush (#17 W.Bettr	idge kicl	<), 7-74
DUKE - #44	C.Ham	34 yd	FG, 11-53	3, 07:25		
	ns on er hi Agunloye hui Scoring Pl DUKE - #20 HOOS - #5	ns No. ns No. s 1 UA- on 1-5 er 1-3 ni Agunloye 0-3 nui 0-2 Scoring Play DUKE - #20 J.Moor HOOS - #5 B.Arms	No. UA-A On 1-5 er 1-3 ni Agunloye 0-3 nui 0-2 Scoring Play DUKE - #20 J.Moore 59 y HOOS - #5 B.Armstrong 5	No. Yards No. Yards No. Yards Image: Second state of the	No. Yards TD ns No. Yards TD ns No. Yards TD ns No. Yards TD ns 1 19 0 UA-A Total Sacks pon 1-5 6 0.0 er 1-3 4 0.0 ni Agunloye 0-3 3 0.0 nui 0-2 2 0.0 Scoring Play DUKE - #20 J.Moore 59 yd rush (#44 C.Ham kid	No. Yards TD Lo ns No. Yards TD Lo s 1 19 0 1 UA-A Total Sacks Description on 1-5 6 0.0 Octal er 1-3 4 0.0 Octal ni Agunloye 0-3 3 0.0 Octal nui 0-2 2 0.0 Octal Scoring Play DUKE - #20 J.Moore 59 yd rush (#44 C.Ham kick), 4-70 DUKE - #20 J.Moore 59 yd rush (#17 W.Bettridge kick Kick Kick Kick Kick





SCORE BY QUARTERS

Team	1st	2nd	3rd	4th	Total
Louisville	0	13	14	7	34
Virginia	10	0	7	0	17

SCORING SUMMARY

Qtr	Time	Scoring Play	V-H
1st	09:45	UVA - #17 W.Bettridge 47 yd FG, 8-35, 03:21	0-3
1st	06:42	UVA - #3 D.Wicks 40 yd pass from #5 B.Armstrong (#17 W.Bettridge kick), 7-62, 02:55	0-10
2nd	10:19	LOU - #32 J.Turner 23 yd FG, 13-61, 04:30	3-10
2nd	07:51	LOU - #19 B.Domann 44 yd rush (#32 J.Turner kick), 4-52, 01:24	10-10
2nd	00:00	LOU - #32 J.Turner 20 yd FG, 11-63, 03:04	13-10
3rd	10:35	LOU - #5 M.Ford 32 yd pass from #19 B.Domann (#32 J.Turner kick), 5-60, 02:09	20-10
3rd	06:58	UVA - #5 B.Armstrong 11 yd rush (#17 W.Bettridge kick), 8-75, 03:37	20-17
3rd	00:54	LOU - #23 T.Cooley 1 yd rush (#32 J.Turner kick), 8-60, 04:37	27-17
4th	11:03	LOU - #25 J.Jordan 1 yd rush (#32 J.Turner kick), 5-47, 02:08	34-17

TIME DETAILS

Kickoff time: 12:03 PM End of Game: 03:16 PM Total elapsed: 03:12

OFFICIALS

Referee: Gary Patterson Umpire: Mark Shupe Linesman: Brian Perry Line judge: Brian Sakowski Back judge: Pat Ryan Field judge: Harry Tyson Side judge: Jamal Shears Center judge: Tee Jones Replay Official: Michael Webster

WEATHER

Weather: Sunny





FULL GAME

LOUISVILLE

Trevion Cooley 18 77 0 77 1 13 4.3 Brock Domann 9 71 0 71 1 14 7.9 Jawhar Jordan 11 29 0 29 1 9 2.6 Maurice Turner 7 23 0 23 0 9 3.3 TEAM 1 0 2 -2 0 0 -2.0 Totals: 46 200 2 198 3 44 4.3 PASSING C-A-I Yds TD Long Sack Brock Domann 17-30-2 275 1 32 0 Totals: 17-30-2 275 1 32 0 Marshon Ford 12 7 101 36 0 23 Marshon Ford 12 7 101 36 0 23 Marshon Ford 1 1 22 22 0 22 Maurice Turner 1 1 6 0 6
Jawhar Jordan 11 29 0 29 1 9 2.6 Maurice Turner 7 23 0 23 0 9 3.3 TEAM 1 0 2 -2 0 0 -2.0 Totals: 46 200 2 198 3 44 4.3 PASSING C-A-I Yds TD Long Sack Brock Domann 17-30-2 275 1 32 0 Totals: 17-30-2 275 1 32 0 RECEIVING TAR No. Yards YAC TD Long Tyler Hudson 12 7 101 36 0 23 Marshon Ford 8 4 93 18 1 32 Ahmari Huggins-Bruce 4 4 53 58 0 28 Duane Martin 1 1 22 0 0 0 0 Jaelin Carter 1 0 0 0 0 0 <td< td=""></td<>
Maurice Turner 7 23 0 23 0 9 3.3 TEAM 1 0 2 -2 0 0 -2.0 Totals: 46 200 2 198 3 44 4.3 PASSING C-A-I Yds TD Long Sack Brock Domann 17-30-2 275 1 32 0 Totals: 17-30-2 275 1 32 0 RECEIVING TAR No. Yards YAC TD Long Tyler Hudson 12 7 101 36 0 23 Marshon Ford 8 4 93 18 1 32 Ahmari Huggins-Bruce 4 4 53 58 0 28 Duane Martin 1 1 22 0 0 0 0 Jaelin Carter 1 1 16 6 0 0 0
TEAM 1 0 2 -2 0 0 -2.0 Totals: 46 200 2 198 3 44 4.3 PASSING C-A-I Yds TD Long Sack Brock Domann 17-30-2 275 1 32 0 Totals: 17-30-2 275 1 32 0 RECEIVING TAR No. Yards YAC TD Long Tyler Hudson 12 7 101 36 0 23 Marshon Ford 8 4 93 18 1 32 Ahmari Huggins-Bruce 4 4 53 58 0 28 Duane Martin 1 1 22 22 0 22 Maurice Turner 1 1 6 6 0 6 Braden Smith 2 0 0 0 0 0 0 0 Jaelin Carter 10 0 0 0 0 0 0 0
Totals: 46 200 2 198 3 44 4.3 PASSING C-A-I Yds TD Long Sack Brock Domann 17-30-2 275 1 32 0 Totals: 17-30-2 275 1 32 0 RECEIVING TAR No. Yards YAC TD Long Tyler Hudson 12 7 101 36 0 23 Marshon Ford 8 4 93 18 1 32 Ahmari Huggins-Bruce 4 4 53 58 0 28 Duane Martin 1 1 22 22 0 22 Maurice Turner 1 1 6 6 0 6 Braden Smith 2 0 0 0 0 0 0 Jaelin Carter 1 0 0 0 0 0 0 Jaelini
PASSING C-A-I Yds TD Long Sack Brock Domann 17-30-2 275 1 32 0 Totals: 17-30-2 275 1 32 0 Totals: 17-30-2 275 1 32 0 RECEIVING TAR No. Yards YAC TD Long Tyler Hudson 12 7 101 36 0 23 Marshon Ford 8 4 93 18 1 32 Ahmari Huggins-Bruce 4 4 53 58 0 28 Duane Martin 1 1 22 22 0 22 Maurice Turner 1 1 6 6 0 6 Braden Smith 2 0 0 0 0 0 0 Jaelin Carter 1 0 0 0 0 0 0
Brock Domann 17-30-2 275 1 32 0 Totals: 17-30-2 275 1 32 0 RECEIVING TAR No. Yards YAC TD Long Tyler Hudson 12 7 101 36 0 23 Marshon Ford 8 4 93 18 1 32 Ahmari Huggins-Bruce 4 4 53 58 0 28 Duane Martin 1 1 22 22 0 22 Maurice Turner 1 1 6 6 0 6 Braden Smith 2 0 0 0 0 0 0 Jaelin Carter 1 0 0 0 0 0 0 0
Totals: 17-30-2 275 1 32 0 RECEIVING TAR No. Yards YAC TD Long Tyler Hudson 12 7 101 36 0 23 Marshon Ford 8 4 93 18 1 32 Ahmari Huggins-Bruce 4 4 53 58 0 28 Duane Martin 1 1 22 22 0 22 Maurice Turner 1 1 6 6 0 6 Braden Smith 2 0 0 0 0 0 0 Jaelin Carter 1 0 0 0 0 0 0
RECEIVING TAR No. Yards YAC TD Long Tyler Hudson 12 7 101 36 0 23 Marshon Ford 8 4 93 18 1 32 Ahmari Huggins-Bruce 4 4 53 58 0 28 Duane Martin 1 1 22 22 0 22 Maurice Turner 1 1 6 6 0 6 Braden Smith 2 0 0 0 0 0 0 Jaelin Carter Totals: 29 17 275 140 1 32
Tyler Hudson 12 7 101 36 0 23 Marshon Ford 8 4 93 18 1 32 Ahmari Huggins-Bruce 4 4 53 58 0 28 Duane Martin 1 1 22 22 0 22 Maurice Turner 1 1 6 6 0 6 Braden Smith 2 0 0 0 0 0 Jaelin Carter 1 0 0 0 0 3
Marshon Ford 8 4 93 18 1 32 Ahmari Huggins-Bruce 4 4 53 58 0 28 Duane Martin 1 1 22 22 0 22 Maurice Turner 1 1 66 6 0 6 Braden Smith 2 0 0 0 0 0 Jaelin Carter 1 0 0 0 0 0
Ahmari Huggins-Bruce 4 4 53 58 0 28 Duane Martin 1 1 22 22 0 22 Maurice Turner 1 1 6 6 0 6 Braden Smith 2 0 0 0 0 0 Jaelin Carter 1 0 0 0 0 0
Duane Martin 1 1 22 22 0 22 Maurice Turner 1 1 6 6 0 6 Braden Smith 2 0 0 0 0 0 Jaelin Carter 1 0 0 0 0 0 Totals: 29 17 275 140 1 32
Maurice Turner 1 1 6 6 0 6 Braden Smith 2 0
Braden Smith 2 0 0 0 0 Jaelin Carter 1 0 0 0 0 0 Totals: 29 17 275 140 1 32
Jaelin Carter 1 0 0 0 0 0 Totals: 29 17 275 140 1 32
Totals: 29 17 275 140 1 32
PUNTING No Vde Ava Long In20 TP
FORTING NO. TUS AVY LONG IN20 TB
Mark Vassett 4 169 42.2 48 0 0
Totals: 4 169 42.2 48 0 0
RETURNS Punt Kickoff Intercept
No Yds Lg No Yds Lg No Yds Lg
Braden Smith 3 4 5 0 0 0 0 0 0 0 0
Jarvis Brownlee 0 0 0 0 0 1 4 4
M.J. Griffin 0 0 0 0 0 0 1 0 0
Totals: 3 4 5 0 0 0 2 4 4
FIELD GOALS Qtr Time Dist Result
James Turner2nd10:1923GOOD
James Turner 2nd 00:00 20 GOOD
KICKOFFS No. Yards Avg TB OB
Brock Travelstead 6 356 59.3 3 0
ALL-PURPOSE Rush Rcv KR PR IR Total
Tyler Hudson 0 101 0 0 101
Marshon Ford 0 93 0 0 93
Trevion Cooley 77 0 0 0 77
Brock Domann 71 0 0 0 71

FUMBLES

Louisville - None

Virginia - Brennan Armstrong 1-1

VIRGINIA

RUSHING			No.	G	ain	Loss	Net	TD	Lg	Avg
Xavier Brown			4		8	1	7	0	7	1.8
Perris Jones			6		7	1	6	0	4	1.0
Mike Hollins			1		0	0	0	0	0	0.0
Brennan Armstrong			14	3	30	37	-7	1	11	-0.5
	Tota	ls:	25	4	15	39	6	1	11	0.2
2400000			-							<u>.</u>
PASSING			-	-A-		Yds	TD	Lo	<u> </u>	Sack
Brennan Armstrong			-	-34		313	1	4	-	7
	Tot	als:	1	-34		313	1	4	-	7
RECEIVING			TA		No.	Yard	-	-	TD	Long
Keytaon Thompson			13	3	9	98	-	8	0	16
Dontayvion Wicks			7		4	69		5	1	40
Lavel Davis Jr.			6		4	52	_	2	0	25
Sackett Wood Jr.			3		3	48	_	27	0	27
Demick Starling			3		2	35		5	0	22
Grant Misch			1		1	6		5	0	6
Perris Jones			1		1	5	_	9	0	5
	Tot	als:	34	ŀ	24	313	12	21	1	40
PUNTING			No	•	Yds	Avg	Lo	ng	In20	TB
Daniel Sparks			4		177	44.2	5	5	0	0
	Tot	als:	4		177	44.2	5	5	0	0
RETURNS		Pu	nt		I	Kickof	f	I	ntero	ept
	No	Yd	s L	g	No	Yds	Lg	No	Yd	s Lg
Ethan Davies	2	16	5 1	6	0	0	0	0	0	0
Demick Starling	0	0	()	3	37	25	0	0	0
Anthony Johnson	0	0	()	0	0	0	1	0	0
Antonio Clary	0	0	()	0	0	0	1	26	5 26
Totals:	2	16	5 1	6	3	37	25	2	26	26
FIELD GOALS			Q	tr	Т	ime	Di	st	Re	sult
Will Bettridge			15	st	0	9:45	4	7	G	DOD
KICKOFFS			No).	Ya	rds	Avg		тв	OB
Brendan Farrell			4		2	60	65.0)	4	0
			-							-
ALL-PURPOSE			Ru	sh	Rc	v KF	R P	R	IR	Total
			1	-	Rc 98	-	-	- 1	IR 0	Total 98
ALL-PURPOSE			Ru)	-	3 0	0)		
ALL-PURPOSE Keytaon Thompson			Ru)	98	3 0 5 37	· ()	0	98





FULL GAME	LOU	UVA
FIRST DOWNS	24	18
Rushing	10	2
Passing	12	14
Penalty	2	2
NET YARDS RUSHING	198	6
Rushing Attempts	46	25
Average Per Rush	4.3	0.2
Rushing Touchdowns	3	1
Yards Gained Rushing	200	45
Yards Lost Rushing	2	39
NET YARDS PASSING	275	313
Completions-Attempts-Int	17-30-2	24-34-2
Average Per Attempt	9.2	9.2
Average Per Completion	16.2	13.0
Passing Touchdowns	1	1
TOTAL OFFENSE YARDS	473	319
Total offense plays	76	59
Average Gain Per Play	6.2	5.4
Fumbles: Number-Lost	0-0	1-1
Penalties: Number-Yards	5-55	8-66
PUNTS-YARDS	4-169	4-177
Average Yards Per Punt	42.2	44.2
Net Yards Per Punt	38.2	43.2
Inside 20	0	0
50+ Yards	0	1
Touchbacks	0	0
Fair catch	1	1
KICKOFF-YARDS	6-356	4-260
Average Yards Per Kickoff	59.3	65.0
Net Yards Per Kickoff	40.7	40
Touchbacks	40.7	40
Fair Catch Yards	0	4
Punt returns: Number-Yards-TD		2-16-0
	3-4-0 1.3	
Average Per Return		8.0
Kickoff returns: Number-Yds-TD	0-0-0	3-37-0
Average Per Return	0.0	12.3
Interceptions: Number-Yds-TD	2-4-0	2-26-0
Fumble Returns: Number-Yds-TD	0-0-0	0-0-0
Miscellaneous Yards	0	0
Possession Time	34:54	25:06
1st Quarter	05:41	09:19
2nd Quarter	10:49	04:11
3rd Quarter	08:05	06:55
4th Quarter	10:19	04:41
Third-Down Conversions	8-15	3-12
Fourth-Down Conversions	1-1	1-3
Red-Zone Scores-Chances	4-4	1-2
Touchdowns	2-4	1-2
Field goals	2-4	0-2
Sacks By: Number-Yards	7-37	0-0
PAT Kicks	4-4	2-2
2Pts Conversions	0-0	0-0
Field Goals	2-2	1-1
Points off Turnover	10	7





FULL GAME

#	Name		Solo	Ast	Total	Sacks-Yds	TFL-Yds	FF	FR-Yds	Int-Yds	BrUp	Blks	QBH
12	Jarvis Brownlee		5	1	6	0.0-0	0.0-0	0	0-0	1-4	1	0	0
5	Josh Minkins		5	1	6	0.0-0	0.0-0	1	0-0	0-0	0	0	0
13	Kei'Trel Clark		4	1	5	0.0-0	0.0-0	0	0-0	0-0	1	0	0
26	M.J. Griffin		4	1	5	0.0-0	0.0-0	0	0-0	1-0	0	0	0
3	Quincy Riley		4	0	4	0.0-0	0.0-0	0	0-0	0-0	0	0	0
7	Monty Montgomery		2	2	4	1.5-5	1.5-5	0	0-0	0-0	0	0	0
1	MoMo Sanogo		1	3	4	0.0-0	0.5-1	0	0-0	0-0	0	0	0
95	Mason Reiger		3	0	3	1.0-11	2.0-12	0	0-0	0-0	0	0	0
9	Ashton Gillotte		2	1	3	1.0-4	1.5-4	0	0-0	0-0	0	0	0
6	YaYa Diaby		2	1	3	0.5-1	0.5-1	0	0-0	0-0	0	0	0
99	Dezmond Tell		2	0	2	1.0-2	1.0-2	0	1-0	0-0	0	0	0
10	Ben Perry		1	1	2	0.0-0	0.0-0	0	0-0	0-0	0	0	0
14	Marvin Dallas		1	1	2	0.0-0	0.0-0	0	0-0	0-0	0	0	0
93	Jared Dawson		1	0	1	1.0-5	1.0-5	0	0-0	0-0	0	0	0
41	Ramon Puryear		1	0	1	0.0-0	0.0-0	0	0-0	0-0	0	0	0
23	K.J. Cloyd		1	0	1	0.0-0	0.0-0	0	0-0	0-0	0	0	0
40	Brock Travelstead		1	0	1	0.0-0	0.0-0	0	0-0	0-0	0	0	0
22	Yasir Abdullah		1	0	1	1.0-9	1.0-9	0	0-0	0-0	0	0	0
45	Duane Martin		1	0	1	0.0-0	0.0-0	0	0-0	0-0	0	0	0
11	Dorian Jones		0	1	1	0.0-0	0.0-0	0	0-0	0-0	0	0	0
		Totals	42	14	56	7.0-37	9.0-39	1	1-0	2-4	2	0	0

VIRGINIA

# Name		Solo	Ast	Total	Sacks-Yds	TFL-Yds	FF	FR-Yds	Int-Yds	BrUp	Blks	QBH
6 Nick Jackson		2	9	11	0.0-0	0.0-0	0	0-0	0-0	0	0	1
7 James Jackson		6	2	8	0.0-0	0.0-0	0	0-0	0-0	0	0	0
0 Antonio Clary		3	5	8	0.0-0	0.0-0	0	0-0	1-26	0	0	0
21 Donovan Johnson		3	4	7	0.0-0	0.0-0	0	0-0	0-0	0	0	0
20 Jonas Sanker		3	3	6	0.0-0	0.0-0	0	0-0	0-0	0	0	0
3 Anthony Johnson		4	1	5	0.0-0	0.0-0	0	0-0	1-0	3	0	0
19 Olasunkonmi Agu	nloye	2	3	5	0.0-0	0.0-0	0	0-0	0-0	0	0	0
90 Jahmeer Carter		0	4	4	0.0-0	0.0-0	0	0-0	0-0	0	0	0
33 Josh Ahern		3	0	3	0.0-0	0.0-0	0	0-0	0-0	0	0	0
23 Fentrell Cypress I	I	2	1	3	0.0-0	0.0-0	0	0-0	0-0	1	0	0
13 Hunter Stewart		2	1	3	0.0-0	0.0-0	0	0-0	0-0	0	0	0
1 Paul Akere		1	2	3	0.0-0	0.0-0	0	0-0	0-0	0	0	1
10 Ben Smiley III		0	3	3	0.0-0	0.0-0	0	0-0	0-0	0	0	0
82 Kameron Butler		1	1	2	0.0-0	0.0-0	0	0-0	0-0	0	0	1
8 Darrius Bratton		0	2	2	0.0-0	0.0-0	0	0-0	0-0	0	0	0
15 Chico Bennett, Jr.		0	2	2	0.0-0	0.0-0	0	0-0	0-0	0	0	0
86 Sean Wilson		1	0	1	0.0-0	0.0-0	0	0-0	0-0	0	0	0
5 Chayce Chalmers		1	0	1	0.0-0	0.0-0	0	0-0	0-0	0	0	0
96 Bryce Carter		1	0	1	0.0-0	0.0-0	0	0-0	0-0	0	0	0
1 Lavel Davis Jr.		1	0	1	0.0-0	0.0-0	0	0-0	0-0	0	0	0
9 Coen King		1	0	1	0.0-0	0.0-0	0	0-0	0-0	0	0	0
18 Michael Diatta		1	0	1	0.0-0	0.0-0	0	0-0	0-0	0	0	0
45 Aidan Livingston		0	1	1	0.0-0	0.0-0	0	0-0	0-0	0	0	0
42 Kendall Cross		0	1	1	0.0-0	0.0-0	0	0-0	0-0	0	0	0
95 Devontae Davis		0	1	1	0.0-0	0.0-0	0	0-0	0-0	0	0	0
	Totals	38	46	84	0.0-0	0.0-0	0	0-0	2-26	4	0	3





LOUISVILLE

Pos	##	OFFENSE	Pos	##	OFFENSE
WR	0	Hudson, Tyler	WR	1	Davis Jr., Lavel
QB	19	Domann, Brock	RB	2	Jones, Perris
RB	25	Jordan, Jawhar	WR	3	Wicks, Dontayvion
WR	4	Smith, Braden	QB	5	Armstrong, Brennan
TE	44	Sherman, Francis	OL	51	Furnish, Ty
TE	5	Ford, Marshon	OL	65	Leech, Jonathan
OL	55	Chandler, Caleb	OL	67	Devine, Derek
OL	56	Brown, Renato	OL	68	Taylor, Logan
OL	61	Hudson, Bryan	OL	76	Flores, John Paul
OL	70	Reid, Trevor	TE	85	Misch, Grant
OL	74	Boone, Adonis	WR	99	Thompson, Keytaon
Pos	##	DEFENSE	Pos	##	DEFENSE
			103	mm	
LB	1	Sanogo, MoMo	DB	"" 0	Clary, Antonio
LB CB					
	1	Sanogo, MoMo	DB	0	Clary, Antonio
CB	1 12	Sanogo, MoMo Brownlee, Jarvis	DB DL	0 10	Clary, Antonio Smiley III, Ben
CB DB	1 12 13	Sanogo, MoMo Brownlee, Jarvis Clark, Kei'Trel	DB DL LB	0 10 15	Clary, Antonio Smiley III, Ben Bennett, Jr., Chico
CB DB DB	1 12 13 18	Sanogo, MoMo Brownlee, Jarvis Clark, Kei'Trel Conner, Rance	DB DL LB DB	0 10 15 20	Clary, Antonio Smiley III, Ben Bennett, Jr., Chico Sanker, Jonas
CB DB DB LB	1 12 13 18 22	Sanogo, MoMo Brownlee, Jarvis Clark, Kei'Trel Conner, Rance Abdullah, Yasir	DB DL LB DB DB	0 10 15 20 23	Clary, Antonio Smiley III, Ben Bennett, Jr., Chico Sanker, Jonas Cypress II, Fentrell
CB DB DB LB S	1 12 13 18 22 26	Sanogo, MoMo Brownlee, Jarvis Clark, Kei'Trel Conner, Rance Abdullah, Yasir Griffin, M.J.	DB DL LB DB DB DB	0 10 15 20 23 27	Clary, Antonio Smiley III, Ben Bennett, Jr., Chico Sanker, Jonas Cypress II, Fentrell Long, Langston
CB DB DB LB S DB	1 12 13 18 22 26 5	Sanogo, MoMo Brownlee, Jarvis Clark, Kei'Trel Conner, Rance Abdullah, Yasir Griffin, M.J. Minkins, Josh	DB DL LB DB DB DB DB DB	0 10 15 20 23 27 3	Clary, Antonio Smiley III, Ben Bennett, Jr., Chico Sanker, Jonas Cypress II, Fentrell Long, Langston Johnson, Anthony
CB DB DB LB S DB DL	1 12 13 18 22 26 5 5 6	Sanogo, MoMo Brownlee, Jarvis Clark, Kei'Trel Conner, Rance Abdullah, Yasir Griffin, M.J. Minkins, Josh Diaby, YaYa	DB DL DB DB DB DB DB LB	0 10 15 20 23 27 3 3	Clary, Antonio Smiley III, Ben Bennett, Jr., Chico Sanker, Jonas Cypress II, Fentrell Long, Langston Johnson, Anthony Ahern, Josh

VIRGINIA

Louisville

10-Perry, Ben, 11-Jones, Dorian, 14-Dallas, Marvin, 15-Wilson, Kam, 17-Hamilton, Jackson, 19-Williams, Popeye, 2-Jones, Chandler, 20-Turner, Maurice, 23-Cooley, Trevion, 23-Cloyd, K.J., 25-Hutchinson, D'Angelo, 28-Franklin, Trey, 3-Riley, Quincy, 31-Edwards, Zach, 32-Turner, James, 34-Quinn, T.J., 40-Travelstead, Brock, 41-Puryear, Ramon, 41-Martin, Isaac, 42-Lifson, Josh, 45-Martin, Duane, 48-Kochav, Shai, 49-Vassett, Mark, 67-Kandra, Luke, 68-Gonzalez, Michael, 84-Melton, Dez, 86-Downing, Elijah, 88-Carter, Jaelin, 9-Huggins-Bruce, Ahmari, 91-Thomas, Tawfiq, 93-Hodges, Brady, 93-Dawson, Jared, 95-Reiger, Mason

Virginia

1-Akere, Paul, 13-Stewart, Hunter, 13-Rayman, Jared, 17-Bettridge, Will, 18-Diatta, Michael, 19-Agunloye, Olasunkonmi, 20-Brown, Xavier, 21-Johnson, Donovan, 22-Gaines, Elijah, 26-Davies, Ethan, 28-Brady, Sam, 29-Herard, Dave, 30-Bracey, Stevie, 31-Gaffney, Micah, 38-Sparks, Daniel, 40-Farrell, Brendan, 42-Cross, Kendall, 44-Wood Jr., Sackett, 45-Livingston, Aidan, 49-McCarron, Josh, 5-Chalmers, Chayce, 6-Starling, Demick, 7-Jackson, James, 7-Hollins, Mike, 77-Josey, Noah, 78-Johnson III, Jestus, 79-McGhee, Colby, 8-Bratton, Darrius, 86-Wilson, Sean, 89-Rawlings, Joshua, 9-King, Coen, 93-Horton, Jonathan, 94-Faumui, Aaron, 95-Davis, Devontae, 96-Carter, Bryce





LOUISVILLE

			Drive S	tarted			Driv	ve Ended		Consumed			
Team	Qtr	Spot	Time	Obta	ined	Spot	Time		How lost	PI - Yds	TOP		
LOU	1st	LOU25	15:00	Kic	koff	LOU34	13:06		Punt	3 - 9	01:54		
LOU		LOU25	09:45	Kic	koff	LOU25	09:37		Interception	1 - 0	80:00		
LOU		LOU25	06:42	Kic	koff	LOU25	05:07		Punt	3 - 0	01:35		
LOU		LOU18	03:00	Fun	nble	LOU43	00:56		Punt	5 - 25	02:04		
LOU	2nd	LOU33	14:49	Pu	Int	UVA06	10:19		*FIELD GOAL	13 - 61	04:30		
LOU		LOU48	09:15	Pu	unt	UVA00	07:51	*	TOUCHDOWN	4 - 52	01:24		
LOU		LOU29	06:24	Pu	unt	UVA41	04:33		Interception	4 - 30	01:51		
LOU		LOU35	03:04	Interc	eption	UVA02	00:00		*FIELD GOAL	11 - 63	03:04		
LOU	3rd	LOU40	12:44	Pu	unt	UVA00	10:35	*	TOUCHDOWN	5 - 60	02:09		
LOU		LOU25	06:58	Kic	koff	LOU32	05:39		Punt	3 - 7	01:19		
LOU		LOU40	05:31	Interc	eption	UVA00	00:54	*	TOUCHDOWN	8 - 60	04:37		
LOU	4th	UVA47	13:11	Dov	wns	UVA00	11:03	*	TOUCHDOWN	5 - 47	02:08		
LOU		LOU05	08:11	Dov	wns	UVA28	00:00		End of half	13 - 67	08:11		
Louisville				Q1	Q2	Q3		Q4	H1	H2	Total		
Time of po	ossession			05:41	10:49	08:05		10:19	16:30	18:24	34:54		
3rd down c	conversions			0-3	4-7	1-2		3-3	4-10	4-5	8-15		
Average fi	eld position			LOU23	LOU36	LOU35		LOU29	LOU30	LOU33	LOU31		
4th down c	conversions			0-0	1-1	0-0		0-0	1-1	0-0	1-1		

VIRGINIA

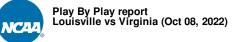
		Drive Started Drive Ended						Cons	umed		
Team	Qtr	Spot	Time	Obta	ained	Spot	Time		How lost	PI - Yds	TOP
UVA	1st	UVA36	13:06	P	unt	LOU29	09:45		*FIELD GOAL	8 - 35	03:21
UVA		UVA38	09:37	Interc	eption	LOU00	06:42	*	TOUCHDOWN	7 - 62	02:55
UVA		UVA37	05:07	P	unt	LOU18	03:00		Fumble	5 - 45	02:07
UVA		UVA20	00:56	P	unt	UVA22	14:49		Punt	3 - 2	01:07
UVA	2nd	UVA25	10:19	Kic	koff	UVA23	09:15		Punt	32	01:04
UVA		UVA25	07:51	Kic	koff	UVA34	06:24		Punt	3 - 9	01:27
UVA		UVA50	04:33	Interc	eption	LOU44	03:04		Interception	3 - 6	01:29
UVA	3rd	UVA13	15:00	Kic	koff	UVA03	12:44		Punt	310	02:16
UVA		UVA25	10:35	Kic	koff	LOU00	06:58	*	TOUCHDOWN	8 - 75	03:37
UVA		UVA20	05:39	P	unt	UVA35	05:31		Interception	1 - 15	00:08
UVA		UVA25	00:54	Kic	koff	UVA47	13:11		Downs	8 - 22	02:43
UVA	4th	UVA33	11:03	Kic	koff	LOU05	08:11		Downs	8 - 62	02:52
Virginia				Q1	Q2	Q3		Q4	H1	H2	Total
Time of pos	session			09:19	04:11	06:55	0)4:41	13:30	11:36	25:06
3rd down co	nversions			2-4	0-3	0-3		1-2	2-7	1-5	3-12
Average fiel	d position			UVA33	UVA33	UVA21	יט	VA33	UVA33	UVA23	UVA29
4th down co	onversions 0-0 0-0 1-2 0-1 0-0 1		1-3	1-3							





			Drive Sta	rted		Drive E	Ended	Consu	med
Team	Qtr	Spot	Time	Obtained	Spot	Time	How lost	PI - Yds	TOP
LOU	1st	LOU25	15:00	Kickoff	LOU34	13:06	Punt	3 - 9	01:54
UVA		UVA36	13:06	Punt	LOU29	09:45	*FIELD GOAL	8 - 35	03:21
LOU		LOU25	09:45	Kickoff	LOU25	09:37	Interception	1 - 0	80:00
UVA		UVA38	09:37	Interception	LOU00	06:42	*TOUCHDOWN	7 - 62	02:55
LOU		LOU25	06:42	Kickoff	LOU25	05:07	Punt	3 - 0	01:35
UVA		UVA37	05:07	Punt	LOU18	03:00	Fumble	5 - 45	02:07
LOU		LOU18	03:00	Fumble	LOU43	00:56	Punt	5 - 25	02:04
UVA		UVA20	00:56	Punt	UVA22	14:49	Punt	3 - 2	01:07
LOU	2nd	LOU33	14:49	Punt	UVA06	10:19	*FIELD GOAL	13 - 61	04:30
UVA		UVA25	10:19	Kickoff	UVA23	09:15	Punt	32	01:04
LOU		LOU48	09:15	Punt	UVA00	07:51	*TOUCHDOWN	4 - 52	01:24
UVA		UVA25	07:51	Kickoff	UVA34	06:24	Punt	3 - 9	01:27
LOU		LOU29	06:24	Punt	UVA41	04:33	Interception	4 - 30	01:51
UVA		UVA50	04:33	Interception	LOU44	03:04	Interception	3 - 6	01:29
LOU		LOU35	03:04	Interception	UVA02	00:00	*FIELD GOAL	11 - 63	03:04
UVA	3rd	UVA13	15:00	Kickoff	UVA03	12:44	Punt	310	02:16
LOU		LOU40	12:44	Punt	UVA00	10:35	*TOUCHDOWN	5 - 60	02:09
UVA		UVA25	10:35	Kickoff	LOU00	06:58	*TOUCHDOWN	8 - 75	03:37
LOU		LOU25	06:58	Kickoff	LOU32	05:39	Punt	3 - 7	01:19
UVA		UVA20	05:39	Punt	UVA35	05:31	Interception	1 - 15	80:00
LOU		LOU40	05:31	Interception	UVA00	00:54	*TOUCHDOWN	8 - 60	04:37
UVA		UVA25	00:54	Kickoff	UVA47	13:11	Downs	8 - 22	02:43
LOU	4th	UVA47	13:11	Downs	UVA00	11:03	*TOUCHDOWN	5 - 47	02:08
UVA		UVA33	11:03	Kickoff	LOU05	08:11	Downs	8 - 62	02:52
LOU		LOU05	08:11	Downs	UVA28	00:00	End of half	13 - 67	08:11





1st Quarter

Vinginia wing	1st Quarter	
virginia wins	toss and defers; LOU will receive; UVA will defend North end-zone.	
المعادمة المعاد	#40 B.Farrell kickoff 65 yards to the LOU00, Touchback.	
	r ive starts at 15:00 Shotgun #25 J.Jordan rush right for 3 yards gain to the LOU28 (#10 B.Smiley III; #6 N.Jackson).	
	Shotgun #25 J.Jordan rush middle for 2 yards gain to the LOU30 (#6 N.Jackson).	
3-5 LOU30	Shotgun #19 B.Domann rush right for 4 yards gain to the LOU34. End Of Play.	
4-1 LOU34	#49 M.Vassett punt 46 yards to the UVA20 #26 E.Davies return 16 yards to the UVA36 (#45 D.Martin).	
Virginia driv	a starts at 13:06 3 plays, 9 yards, 01:54	
	No Huddle-Shotgun #5 B.Armstrong pass complete deep right to #3 D.Wicks for 11 yards to the UVA47 (#13 K.Clark), 1ST	P1
110 01/100	DOWN.	• •
1-10 UVA47	No Huddle-Shotgun #5 B.Armstrong rush middle for 1 yard gain to the UVA48 (#10 B.Perry).	
	No Huddle-Shotgun #2 P.Jones rush middle for 1 yard gain to the UVA49 (#9 A.Gillotte).	Do
3-8 UVA49	No Huddle-Shotgun #5 B.Armstrong pass complete deep middle to #1 L.Davis Jr. for 25 yards to the LOU26 (#12 J.Brownlee), 1ST DOWN.	P2
1-10 LOU26	No Huddle-Shotgun #5 B.Armstrong sacked for loss of 2 yards to the LOU28 (#6 Y.Diaby, #7 M.Montgomery).	
2-12 LOU28	No Huddle-Shotgun #20 X.Brown rush middle for 1 yard loss to the LOU29 (#1 M.Sanogo; #9 A.Gillotte).	
3-13 LOU29	No Huddle-Shotgun #5 B.Armstrong pass incomplete short middle to #3 D.Wicks broken up by #12 J.Brownlee.	
4-13 LOU29	#17 W.Bettridge field goal attempt from 47 yards GOOD (H: #13 J.Rayman, LS: #45 A.Livingston), clock 09:45. Louisville 0, Virginia 3.	
	8 plays, 35 yards, 03:21	
	#40 B.Farrell kickoff 65 yards to the LOU00. Touchback.	
	rive starts at 09:45	
1-10 LOU25	No Huddle-Shotgun #19 B.Domann pass intercepted by #3 A.Johnson at UVA38, End Of Play.	
Vincinia driv	1 plays, 0 yards, 00:08	
	e starts at 09:37 No Huddle-Shotgun #20 X.Brown rush middle for 7 yards gain to the UVA45 (#10 B.Perry; #1 M.Sanogo).	
2-3 UVA45	No Huddle-Shotgun #5 B.Armstrong pass complete short left to #99 K.Thompson for 5 yards to the UVA50 (#26 M.Griffin),	P3
	1ST DOWN.	
1-10 UVA50	No Huddle-Shotgun #5 B.Armstrong sacked for loss of 5 yards to the UVA45 (#93 J.Dawson).	
2-15 UVA45	No Huddle-Shotgun #5 B.Armstrong pass complete deep middle to #44 S.Wood Jr. for 16 yards to the LOU39 (#5	P4
1-10 101139	J.Minkins), 1ST DOWN. No Huddle-Shotgun #5 B.Armstrong pass incomplete short middle to #6 D.Starling broken up by #13 K.Clark.	
2-10 LOU39	No Huddle-Shotgun #2 P.Jones rush middle for 1 yard loss to the LOU40 (#95 M.Reiger).	
	No Huddle-Shotgun #5 B.Armstrong pass complete deep left to #3 D.Wicks for 40 yards to the LOU00 TOUCHDOWN, clock	P5
1 01 100	06:42, 1ST DOWN.	
L0003	#17 W.Bettridge kick attempt good (H: #13 J.Rayman, LS: #45 A.Livingston).	
	Louisville 0. Virginia 10	
	Louisville 0, Virginia 10.	
	Louisville 0, Virginia 10. 7 plays, 62 yards, 02:55	
Louisville dr	<i>Louisville 0, Virginia 10.</i> 7 <i>plays, 62 yards, 02:55</i> #40 B.Farrell kickoff 65 yards to the LOU00, Touchback. rive starts at 06:42	
Louisville dr 1-10 LOU25	<i>Louisville 0, Virginia 10.</i> 7 <i>plays, 62 yards, 02:55</i> #40 B.Farrell kickoff 65 yards to the LOU00, Touchback. rive starts at 06:42 No Huddle-Shotgun #23 T.Cooley rush right for 0 yards to the LOU25 (#6 N.Jackson; #0 A.Clary).	
Louisville dr 1-10 LOU25 2-10 LOU25	Louisville 0, Virginia 10. 7 plays, 62 yards, 02:55 #40 B.Farrell kickoff 65 yards to the LOU00, Touchback. rive starts at 06:42 No Huddle-Shotgun #23 T.Cooley rush right for 0 yards to the LOU25 (#6 N.Jackson; #0 A.Clary). No Huddle-Shotgun #23 T.Cooley rush right for 0 yards to the LOU25 (#90 J.Carter; #10 B.Smiley III).	
Louisville dr 1-10 LOU25 2-10 LOU25 3-10 LOU25	Louisville 0, Virginia 10. 7 plays, 62 yards, 02:55 #40 B.Farrell kickoff 65 yards to the LOU00, Touchback. rive starts at 06:42 No Huddle-Shotgun #23 T.Cooley rush right for 0 yards to the LOU25 (#6 N.Jackson; #0 A.Clary). No Huddle-Shotgun #23 T.Cooley rush right for 0 yards to the LOU25 (#90 J.Carter; #10 B.Smiley III). No Huddle-Shotgun #19 B.Domann pass incomplete short right to #0 T.Hudson broken up by #3 A.Johnson.	
Louisville dr 1-10 LOU25 2-10 LOU25 3-10 LOU25 4-10 LOU25	Louisville 0, Virginia 10. 7 plays, 62 yards, 02:55 #40 B.Farrell kickoff 65 yards to the LOU00, Touchback. rive starts at 06:42 No Huddle-Shotgun #23 T.Cooley rush right for 0 yards to the LOU25 (#6 N.Jackson; #0 A.Clary). No Huddle-Shotgun #23 T.Cooley rush right for 0 yards to the LOU25 (#90 J.Carter; #10 B.Smiley III). No Huddle-Shotgun #19 B.Domann pass incomplete short right to #0 T.Hudson broken up by #3 A.Johnson. #49 M.Vassett punt 38 yards to the UVA37 fair catch by #26 E.Davies at UVA37. 3 plays, 0 yards, 01:35	
Louisville dr 1-10 LOU25 2-10 LOU25 3-10 LOU25 4-10 LOU25 Virginia drive	Louisville 0, Virginia 10. 7 plays, 62 yards, 02:55 #40 B.Farrell kickoff 65 yards to the LOU00, Touchback. rive starts at 06:42 No Huddle-Shotgun #23 T.Cooley rush right for 0 yards to the LOU25 (#6 N.Jackson; #0 A.Clary). No Huddle-Shotgun #23 T.Cooley rush right for 0 yards to the LOU25 (#90 J.Carter; #10 B.Smiley III). No Huddle-Shotgun #19 B.Domann pass incomplete short right to #0 T.Hudson broken up by #3 A.Johnson. #49 M.Vassett punt 38 yards to the UVA37 fair catch by #26 E.Davies at UVA37. 3 plays, 0 yards, 01:35 e starts at 05:07	
Louisville dr 1-10 LOU25 2-10 LOU25 3-10 LOU25 4-10 LOU25 Virginia drive 1-10 UVA37	Louisville 0, Virginia 10. 7 plays, 62 yards, 02:55 #40 B.Farrell kickoff 65 yards to the LOU00, Touchback. rive starts at 06:42 No Huddle-Shotgun #23 T.Cooley rush right for 0 yards to the LOU25 (#6 N.Jackson; #0 A.Clary). No Huddle-Shotgun #23 T.Cooley rush right for 0 yards to the LOU25 (#90 J.Carter; #10 B.Smiley III). No Huddle-Shotgun #19 B.Domann pass incomplete short right to #0 T.Hudson broken up by #3 A.Johnson. #49 M.Vassett punt 38 yards to the UVA37 fair catch by #26 E.Davies at UVA37. 3 plays, 0 yards, 01:35 e starts at 05:07 No Huddle-Shotgun #2 P.Jones rush middle for 0 yards to the UVA37 (#41 R.Puryear).	P6
Louisville dr 1-10 LOU25 2-10 LOU25 3-10 LOU25 4-10 LOU25 Virginia drive 1-10 UVA37	Louisville 0, Virginia 10. 7 plays, 62 yards, 02:55 #40 B.Farrell kickoff 65 yards to the LOU00, Touchback. rive starts at 06:42 No Huddle-Shotgun #23 T.Cooley rush right for 0 yards to the LOU25 (#6 N.Jackson; #0 A.Clary). No Huddle-Shotgun #23 T.Cooley rush right for 0 yards to the LOU25 (#90 J.Carter; #10 B.Smiley III). No Huddle-Shotgun #19 B.Domann pass incomplete short right to #0 T.Hudson broken up by #3 A.Johnson. #49 M.Vassett punt 38 yards to the UVA37 fair catch by #26 E.Davies at UVA37. 3 plays, 0 yards, 01:35 e starts at 05:07 No Huddle-Shotgun #2 P.Jones rush middle for 0 yards to the UVA37 (#41 R.Puryear). No Huddle-Shotgun #5 B.Armstrong pass complete deep left to #99 K.Thompson for 15 yards to the LOU48, out of bounds	P6
Louisville dr 1-10 LOU25 2-10 LOU25 3-10 LOU25 4-10 LOU25 Virginia drive 1-10 UVA37 2-10 UVA37	Louisville 0, Virginia 10. 7 plays, 62 yards, 02:55 #40 B.Farrell kickoff 65 yards to the LOU00, Touchback. rive starts at 06:42 No Huddle-Shotgun #23 T.Cooley rush right for 0 yards to the LOU25 (#6 N.Jackson; #0 A.Clary). No Huddle-Shotgun #23 T.Cooley rush right for 0 yards to the LOU25 (#90 J.Carter; #10 B.Smiley III). No Huddle-Shotgun #19 B.Domann pass incomplete short right to #0 T.Hudson broken up by #3 A.Johnson. #49 M.Vassett punt 38 yards to the UVA37 fair catch by #26 E.Davies at UVA37. 3 plays, 0 yards, 01:35 e starts at 05:07 No Huddle-Shotgun #2 P.Jones rush middle for 0 yards to the UVA37 (#41 R.Puryear).	P6 P7
Louisville dr 1-10 LOU25 2-10 LOU25 3-10 LOU25 4-10 LOU25 Virginia drive 1-10 UVA37 2-10 UVA37 1-10 LOU48	Louisville 0, Virginia 10. 7 plays, 62 yards, 02:55 #40 B.Farrell kickoff 65 yards to the LOU00, Touchback. tive starts at 06:42 No Huddle-Shotgun #23 T.Cooley rush right for 0 yards to the LOU25 (#6 N.Jackson; #0 A.Clary). No Huddle-Shotgun #23 T.Cooley rush right for 0 yards to the LOU25 (#90 J.Carter; #10 B.Smiley III). No Huddle-Shotgun #19 B.Domann pass incomplete short right to #0 T.Hudson broken up by #3 A.Johnson. #49 M.Vassett punt 38 yards to the UVA37 fair catch by #26 E.Davies at UVA37. <i>3 plays, 0 yards, 01:35</i> e starts at 05:07 No Huddle-Shotgun #2 P.Jones rush middle for 0 yards to the UVA37 (#41 R.Puryear). No Huddle-Shotgun #2 P.Jones rush middle for 0 yards to the UVA37 (#41 R.Puryear). No Huddle-Shotgun #2 P.Jones rush middle for 0 yards to the UVA37 (#41 R.Puryear). No Huddle-Shotgun #5 B.Armstrong pass complete deep left to #99 K.Thompson for 15 yards to the LOU48, out of bounds at LOU48, 1ST DOWN. No Huddle-Shotgun #5 B.Armstrong pass complete deep left to #99 K.Thompson for 16 yards to the LOU32 (#26 M.Griffin), out of bounds, 1ST DOWN.	
Louisville dr 1-10 LOU25 2-10 LOU25 3-10 LOU25 4-10 LOU25 Virginia drive 1-10 UVA37 2-10 UVA37 1-10 LOU48 1-10 LOU32	Louisville 0, Virginia 10. 7 plays, 62 yards, 02:55 #40 B.Farrell kickoff 65 yards to the LOU00, Touchback. tive starts at 06:42 No Huddle-Shotgun #23 T.Cooley rush right for 0 yards to the LOU25 (#6 N.Jackson; #0 A.Clary). No Huddle-Shotgun #23 T.Cooley rush right for 0 yards to the LOU25 (#90 J.Carter; #10 B.Smiley III). No Huddle-Shotgun #19 B.Domann pass incomplete short right to #0 T.Hudson broken up by #3 A.Johnson. #49 M.Vassett punt 38 yards to the UVA37 fair catch by #26 E.Davies at UVA37. 3 plays, 0 yards, 01:35 e starts at 05:07 No Huddle-Shotgun #2 P.Jones rush middle for 0 yards to the UVA37 (#41 R.Puryear). No Huddle-Shotgun #5 B.Armstrong pass complete deep left to #99 K.Thompson for 15 yards to the LOU32 (#26 M.Griffin), out of bounds, 1ST DOWN. No Huddle-Shotgun #2 P.Jones rush left for 4 yards gain to the LOU28 (#12 J.Brownlee).	
Louisville dr 1-10 LOU25 2-10 LOU25 3-10 LOU25 4-10 LOU25 Virginia drive 1-10 UVA37 2-10 UVA37 1-10 LOU48 1-10 LOU32	Louisville 0, Virginia 10. 7 plays, 62 yards, 02:55 #40 B.Farrell kickoff 65 yards to the LOU00, Touchback. tive starts at 06:42 No Huddle-Shotgun #23 T.Cooley rush right for 0 yards to the LOU25 (#6 N.Jackson; #0 A.Clary). No Huddle-Shotgun #23 T.Cooley rush right for 0 yards to the LOU25 (#90 J.Carter; #10 B.Smiley III). No Huddle-Shotgun #19 B.Domann pass incomplete short right to #0 T.Hudson broken up by #3 A.Johnson. #49 M.Vassett punt 38 yards to the UVA37 fair catch by #26 E.Davies at UVA37. 3 plays, 0 yards, 01:35 e starts at 05:07 No Huddle-Shotgun #2 P.Jones rush middle for 0 yards to the UVA37 (#41 R.Puryear). No Huddle-Shotgun #5 B.Armstrong pass complete deep left to #99 K.Thompson for 15 yards to the LOU32 (#26 M.Griffin), out of bounds, 1ST DOWN. No Huddle-Shotgun #2 P.Jones rush left for 4 yards gain to the LOU28 (#12 J.Brownlee). No Huddle-Shotgun #2 P.Jones rush left for 4 yards gain to the LOU28 (#12 J.Brownlee).	
Louisville dr 1-10 LOU25 2-10 LOU25 3-10 LOU25 4-10 LOU25 Virginia drive 1-10 UVA37 2-10 UVA37 1-10 LOU48 1-10 LOU32	Louisville 0, Virginia 10. 7 plays, 62 yards, 02:55 #40 B.Farrell kickoff 65 yards to the LOU00, Touchback. rive starts at 06:42 No Huddle-Shotgun #23 T.Cooley rush right for 0 yards to the LOU25 (#6 N.Jackson; #0 A.Clary). No Huddle-Shotgun #23 T.Cooley rush right for 0 yards to the LOU25 (#90 J.Carter; #10 B.Smiley III). No Huddle-Shotgun #19 B.Domann pass incomplete short right to #0 T.Hudson broken up by #3 A.Johnson. #49 M.Vassett punt 38 yards to the UVA37 fair catch by #26 E.Davies at UVA37. <i>3 plays, 0 yards, 01:35</i> e starts at 05:07 No Huddle-Shotgun #2 P.Jones rush middle for 0 yards to the UVA37 (#41 R.Puryear). No Huddle-Shotgun #5 B.Armstrong pass complete deep left to #99 K.Thompson for 15 yards to the LOU32 (#26 M.Griffin), out of bounds, 1ST DOWN. No Huddle-Shotgun #5 B.Armstrong pass complete deep left to #99 K.Thompson for 16 yards to the LOU32 (#26 M.Griffin), out of bounds, 1ST DOWN. No Huddle-Shotgun #5 B.Armstrong pass complete deep left to #99 K.Thompson for 16 yards to the LOU32 (#26 M.Griffin), out of bounds, 1ST DOWN. No Huddle-Shotgun #5 B.Armstrong pass complete deep left to #99 K.Thompson for 16 yards to the LOU32 (#26 M.Griffin), out of bounds, 1ST DOWN. No Huddle-Shotgun #5 B.Armstrong rush middle for 10 yards gain to the LOU18 fumbled by #5 B.Armstrong at LOU18 forced by #5 J.Minkins recovered by LOU #99 D.Tell at LOU18, End Of Play. <td></td>	
Louisville dr 1-10 LOU25 2-10 LOU25 3-10 LOU25 4-10 LOU25 Virginia drive 1-10 UVA37 2-10 UVA37 1-10 LOU48 1-10 LOU32 2-6 LOU28 Louisville dr	Louisville 0, Virginia 10. 7 plays, 62 yards, 02:55 #40 B.Farrell kickoff 65 yards to the LOU00, Touchback. rive starts at 06:42 No Huddle-Shotgun #23 T.Cooley rush right for 0 yards to the LOU25 (#6 N.Jackson; #0 A.Clary). No Huddle-Shotgun #23 T.Cooley rush right for 0 yards to the LOU25 (#90 J.Carter; #10 B.Smiley III). No Huddle-Shotgun #19 B.Domann pass incomplete short right to #0 T.Hudson broken up by #3 A.Johnson. #49 M.Vassett punt 38 yards to the UVA37 fair catch by #26 E.Davies at UVA37. <i>a plays, 0 yards, 01:35</i> e starts at 05:07 No Huddle-Shotgun #2 P.Jones rush middle for 0 yards to the UVA37 (#41 R.Puryear). No Huddle-Shotgun #5 B.Armstrong pass complete deep left to #99 K.Thompson for 15 yards to the LOU32 (#26 M.Griffin), out of bounds, 1ST DOWN. No Huddle-Shotgun #2 P.Jones rush left for 4 yards gain to the LOU28 (#12 J.Brownlee). No Huddle-Shotgun #5 B.Armstrong rush middle for 10 yards gain to the LOU18 fumbled by #5 B.Armstrong at LOU18 forced by #5 J.Minkins recovered by LOU #99 D.Tell at LOU18, End Of Play. Splays, 45 yards, 02:07	
Louisville dr 1-10 LOU25 2-10 LOU25 3-10 LOU25 4-10 LOU25 Virginia drive 1-10 UVA37 2-10 UVA37 1-10 LOU48 1-10 LOU32 2-6 LOU28 Louisville dr 1-10 LOU18	Louisville 0, Virginia 10. 7 plays, 62 yards, 02:55 #40 B.Farrell kickoff 65 yards to the LOU00, Touchback. rive starts at 06:42 No Huddle-Shotgun #23 T.Cooley rush right for 0 yards to the LOU25 (#6 N.Jackson; #0 A.Clary). No Huddle-Shotgun #23 T.Cooley rush right for 0 yards to the LOU25 (#90 J.Carter; #10 B.Smiley III). No Huddle-Shotgun #19 B.Domann pass incomplete short right to #0 T.Hudson broken up by #3 A.Johnson. #449 M.Vassett punt 38 yards to the UVA37 fair catch by #26 E.Davies at UVA37. <i>3 plays, 0 yards, 01:35</i> e starts at 05:07 No Huddle-Shotgun #2 P.Jones rush middle for 0 yards to the UVA37 (#41 R.Puryear). No Huddle-Shotgun #5 B.Armstrong pass complete deep left to #99 K.Thompson for 15 yards to the LOU48, out of bounds at LOU48, 1ST DOWN. No Huddle-Shotgun #2 P.Jones rush left for 4 yards gain to the LOU28 (#12 J.Brownlee). No Huddle-Shotgun #5 B.Armstrong pass complete deep left to #99 K.Thompson for 16 yards to the LOU32 (#26 M.Griffin), out of bounds, 1ST DOWN. No Huddle-Shotgun #2 P.Jones rush left for 4 yards gain to the LOU28 (#12 J.Brownlee). No Huddle-Shotgun #2 P.Jones rush left for 10 yards gain to the LOU18 fumbled by #5 B.Armstrong at LOU18 forced by #5 J.Minkins recovered by LOU #99 D.Tell at LOU18, End Of Play. Spl	
Louisville dr 1-10 LOU25 2-10 LOU25 3-10 LOU25 4-10 LOU25 Virginia drive 1-10 UVA37 2-10 UVA37 1-10 LOU48 1-10 LOU32 2-6 LOU28 Louisville dr 1-10 LOU18 2-7 LOU21	Louisville 0, Virginia 10. 7 plays, 62 yards, 02:55 #40 B.Farrell kickoff 65 yards to the LOU00, Touchback. tive starts at 06:42 No Huddle-Shotgun #23 T.Cooley rush right for 0 yards to the LOU25 (#6 N.Jackson; #0 A.Clary). No Huddle-Shotgun #23 T.Cooley rush right for 0 yards to the LOU25 (#6 N.Jackson; #0 A.Clary). No Huddle-Shotgun #23 T.Cooley rush right for 0 yards to the LOU25 (#6 N.Jackson; #0 A.Clary). No Huddle-Shotgun #23 T.Cooley rush right for 0 yards to the LOU25 (#6 N.Jackson; #0 A.Clary). No Huddle-Shotgun #23 T.Cooley rush right for 0 yards to the LOU25 (#6 N.Jackson; #0 A.Clary). No Huddle-Shotgun #19 B.Domann pass incomplete short right to #0 T.Hudson broken up by #3 A.Johnson. #49 M.Vassett punt 38 yards to the UVA37 fair catch by #26 E.Davies at UVA37. <i>3 plays, 0 yards, 01:35</i> e starts at 05:07 No Huddle-Shotgun #2 P.Jones rush middle for 0 yards to the UVA37 (#41 R.Puryear). No Huddle-Shotgun #2 P.Jones rush middle for 0 yards to the UVA37 (#41 R.Puryear). No Huddle-Shotgun #5 B.Armstrong pass complete deep left to #99 K.Thompson for 16 yards to the LOU32 (#26 M.Griffin), out of bounds, 1ST DOWN. No Huddle-Shotgun #2 P.Jones rush left for 4 yards gain to the LOU28 (#12 J.Brownlee).	

POWERED BY genius sports



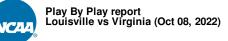
Summary	Score	Poss	R	Ρ	Х	т	3rd	4td	Rushing	Passing	Penalties
Louisville	0	05:41	0	0	1	1	0-3	0-0	8-19	0-4-1-0	0-0
Virginia	10	09:19	0	7	0	7	2-4	0-0	11-14	8-11-0-135	1-15





FIRST QUARTER									LOU				UVA		
Score									0				10		
FIRST DOWNS									1				7		
RUSHES-YARDS (NE	T)								8-19				11-14	4	
PASSING YDS (NET)									0				135		
Passes Cmp-Att-Int									0-4-1				8-11-	0	
TOTAL OFFENSE PL	AYS-YAR	DS							12-19				22-14	.9	
Fumble Returns-Yards									0-0				0-0		
Punt Returns-Yards									0-0				1-16	;	
Kickoff Returns-Yards									0-0				0-0		
Interception Returns-Y	ards								0-0				1-0		
Punts (Number-Avg)								:	3-40.3				0-0.0)	
Fumbles-Lost									0-0				1-1		
Penalties-Yards									0-0				1-15	;	
Possession Time									05:41				09:19	Э	
Third-Down Conversion	าร								0 of 3				2 of 4	4	
Fourth-Down Conversion	ons								0 of 0				0 of (0	
Red-Zone Scores-Cha	nces								0-0				0-0		
	LC	DUIS	VILLE							VIRG	INIA				
Rushing	No.	Gain	Loss	Net	TD	Lg	Avg	Rushing	No.	Gain	Loss	Net	TD	Lg	Avç
Trevion Cooley	4	6	0	6	0	3	1.5	Xavier Brown	2	7	1	6	0	7	3.0
Jawhar Jordan	2	5	0	5	0	3	2.5	Perris Jones	5	5	1	4	0	4	0.8
Brock Domann	1	4	0	4	0	4	4.0	Brennan Armstrong	4	11	7	4	0	10	1.0
Maurice Turner	1	4	0	4	0	4	4.0								
Passing	C-A-I	۲	/ds T	TD	Long	g	Sack	Passing	C-A	- -I	Yds	TD	Lon	g	Sack
Brock Domann	0-4-1		0	0	0		0	Brennan Armstrong	8-11	-0	135	1	40		2
Receiving	TAR	No.	Yards	s YA	AC	TD	Long	Receiving	TAR	No.	Yards	YA	C	TD	Long
Braden Smith	1	0	0	()	0	0	Keytaon Thompson	3	3	36	1	0	0	16
Tyler Hudson	3	0	0	()	0	0	Dontayvion Wicks	4	2	51	5	5	1	40
								Lavel Davis Jr.	2	2	32	19	9	0	25
								Sackett Wood Jr.	1	1	16	ç)	0	16
Punting	No.	Yds	Avg	Lor	ng	In20	ТВ	Punting	No.	Yds	Avg	Lor	g	In20	тв
Mark Vassett	3	121	40.3	46	6	0	0								
Punt Returns	No.		Yards		TD	L	.ong	Punt Returns	No.		Yards	-	ГD	L	ong
							-	Ethan Davies	1		16		0		16
Kick Returns	No.		Yards		TD	L	.ong	Kick Returns	No.		Yards	-	ГD	L	ong
Tackles	UA-A	1	Total		Sacks		TFL	Tackles	UA	-A	Total		Sacks		TFL
Josh Minkins	2-1		3		0.0		0.0	Nick Jackson	2-3		5		0.0		0.0
Ashton Gillotte	1-1		2		0.0		0.5	Ben Smiley III	0-2		2		0.0		0.0
Ben Perry	1-1		2		0.0		0.0	Antonio Clary	0-		1		0.0		0.0
Jarvis Brownlee	2-0		2		0.0		0.0	Jahmeer Carter	0-1		1		0.0		0.0
Qtr Time Scoring F															V-H
1st 09:45 UVA - #17	-	dae 47	vd FG 8	3-35 03	3.21										0-3
		-	•	n #5 B./											0.0





R8

P10

2nd Quarter

- 4-3 UVA27 PENALTY UVA False Start (#86 S.Wilson) 5 yards from UVA27 to UVA22. NO PLAY.
 4-8 UVA22 #38 D.Sparks punt 46 yards to the LOU32 #4 B.Smith return 1 yard to the LOU33 (#86 S.Wilson).
 - *3 plays, 2 yards, 01:07*

Louisville drive starts at 14:49

1-	10 LOU33	No Huddle-Shotgun #19 B.Domann pass complete deep left to #5 M.Ford for 17 yards to the LOU50 QB hurried by #1	P2
		P.Akere (#21 D.Johnson), 1ST DOWN.	
1-		No Huddle-Shotgun #19 B.Domann rush middle for 5 yards gain to the UVA45 (#82 K.Butler).	
2-	5 UVA45	No Huddle-Shotgun #19 B.Domann pass incomplete short middle to #5 M.Ford.	
3-	5 UVA45	No Huddle-Shotgun #25 J.Jordan rush middle for 9 yards gain to the UVA36 (#0 A.Clary), 1ST DOWN.	R3
1-	10 UVA36	No Huddle-Shotgun #25 J.Jordan rush middle for 1 yard gain to the UVA35 (#33 J.Ahern).	
		(12:51) Timeout by LOU.	
2-9	9 UVA35	No Huddle-Shotgun #19 B.Domann pass complete short left to #0 T.Hudson for 6 yards to the UVA29 (#3 A.Johnson), out of	
		bounds.	
3-3	3 UVA29	No Huddle-Shotgun #25 J.Jordan rush middle for 5 yards gain to the UVA24 (#0 A.Clary; #90 J.Carter), 1ST DOWN.	R4
1-1	10 UVA24	No Huddle-Shotgun #19 B.Domann pass incomplete short left to #5 M.Ford.	
2-	10 UVA24	No Huddle-Shotgun #19 B.Domann pass complete deep left to #0 T.Hudson for 17 yards to the UVA07 (#20 J.Sanker), 1ST	P5
		DOWN.	
1-0	G UVA07	No Huddle-Shotgun #19 B.Domann rush middle for 1 yard gain to the UVA06 (#33 J.Ahern).	
2-	G UVA06	No Huddle-Shotgun #19 B.Domann pass incomplete short right to #5 M.Ford.	
3-	G UVA06	No Huddle-Shotgun #19 B.Domann pass incomplete short right to #5 M.Ford QB hurried by #6 N.Jackson.	
4-	G UVA06	#32 J.Turner field goal attempt from 23 yards GOOD (H: #93 B.Hodges, LS: #48 S.Kochav), clock 10:19.	
		Louisville 3, Virginia 10.	
		13 plays, 61 yards, 04:30	
		#40 B.Travelstead kickoff 65 yards to the UVA00, Touchback.	
Vi	rginia driv	e starts at 10:19	
1-	10 UVA25	No Huddle-Shotgun #5 B.Armstrong pass incomplete short left to #99 K.Thompson.	
2-	10 UVA25	No Huddle-Shotgun #5 B.Armstrong sacked for loss of 2 yards to the UVA23 (#99 D.Tell).	
3-	12 UVA23	No Huddle-Shotgun #5 B.Armstrong pass incomplete short left to #99 K.Thompson.	
		#29 D Sparka numt 20 varda ta tha L OU29 #4 B Smith rature E varda ta tha L OU42 (#5 C Chalmara) DENALTY LIVA Illaga	

4-12 UVA23 #38 D.Sparks punt 39 yards to the LOU38 #4 B.Smith return 5 yards to the LOU43 (#5 C.Chalmers) PENALTY UVA Illegal Formation 5 yards from LOU43 to LOU48.

3 plays, -2 yards, 01:04

Louisville drive starts at 09:15

- 1-10 LOU48 No Huddle-Shotgun #19 B.Domann pass incomplete short right to #0 T.Hudson.
- 2-10 LOU48 No Huddle-Shotgun #25 J.Jordan rush middle for 3 yards gain to the UVA49 (#19 O.Agunloye).
- 3-7 UVA49 No Huddle-Shotgun #19 B.Domann rush middle for 5 yards gain to the UVA44 (#33 J.Ähern).
- 4-2 UVA44 No Huddle-Shotgun #19 B.Domann rush left for 44 yards gain to the UVA00 TOUCHDOWN, clock 07:51, 1ST DOWN. R6
 - UVA03 #32 J.Turner kick attempt good (H: #93 B.Hodges, LS: #48 S.Kochav)

Louisville 10, Virginia 10.

- 4 plays, 52 yards, 01:24
- #40 B.Travelstead kickoff 65 yards to the UVA00, Touchback.

Virginia drive starts at 07:51

- 1-10 UVA25 No Huddle-Shotgun #5 B.Armstrong pass complete short right to #3 D.Wicks for 7 yards to the UVA32 (#12 J.Brownlee).
- 2-3 UVA32 No Huddle-Shotgun #2 P.Jones rush middle for 2 yards gain to the UVA34 (#26 M.Griffin; #11 D.Jones).
- 3-1 UVA34 No Huddle-Shotgun #5 B.Armstrong rush middle for 0 yards to the UVA34 (#95 M.Reiger).
- 4-1 UVA34 #38 D.Sparks punt 37 yards to the LOU29 fair catch by #4 B.Smith at LOU29.

3 plays, 9 yards, 01:27

Louisville drive starts at 06:24

- 1-10 LOU29 No Huddle-Shotgun #19 B.Domann pass complete deep middle to #5 M.Ford for 19 yards to the LOU48 (#0 A.Clary), 1ST P7 DOWN.
- 1-10 LOU48 No Huddle-Shotgun #23 T.Cooley rush middle for 6 yards gain to the UVA46 (#96 B.Carter).
- 2-4 UVA46 No Huddle-Shotgun #23 T.Cooley rush middle for 5 yards gain to the UVA41 (#1 P.Akere; #8 D.Bratton), 1ST DOWN.
 1-10 UVA41 No Huddle-Shotgun #19 B.Domann pass intercepted by #0 A.Clary at UVA24 broken up by #3 A.Johnson #0 A.Clary return

26 yards to the UVA50, out of bounds at UVA50.

4 plays, 30 yards, 01:51

Virginia drive starts at 04:33

- 1-10 UVA50 No Huddle-Shotgun #20 X.Brown rush right for 0 yards to the UVA50 (#6 Y.Diaby).
- 2-10 UVA50 No Huddle-Shotgun #5 B.Armstrong pass complete short left to #85 G.Misch for 6 yards to the LOU44 (#7 M.Montgomery).
- 3-4 LOU44 No Huddle-Shotgun #5 B.Armstrong pass intercepted by #12 J.Brownlee at LOU31 #12 J.Brownlee return 4 yards to the LOU35 (#1 L.Davis Jr.).
 3 plays, 6 yards, 01:29

Louisville drive starts at 03:04

- 1-10 LOU35 No Huddle-Shotgun #23 T.Cooley rush left for 3 yards gain to the LOU38 (#6 N.Jackson; #3 A.Johnson).
- 2-7 LOU38 No Huddle-Shotgun #19 B.Domann pass incomplete short right to #4 B.Smith.
- 3-7 LOU38 No Huddle-Shotgun #19 B.Domann pass complete deep middle to #0 T.Hudson for 16 yards to the UVA46 (#20 J.Sanker), P9 1ST DOWN.
- 1-10 UVA46 No Huddle-Shotgun #23 T.Cooley rush middle for 3 yards gain to the UVA43 (#15 C.Bennett, Jr.; #19 O.Agunloye).
- 2-7 UVA43 No Huddle-Shotgun #19 B.Domann pass incomplete short left PENALTY LOU Holding (#70 T.Reid) 10 yards from UVA43 to LOU47. NO PLAY.
 2 17 LOU47. No PLAY.
- 2-17 LOU47 No Huddle-Shotgun #19 B.Domann pass complete short left to #20 M.Turner for 6 yards to the UVA47 (#7 J.Jackson).
 3-11 UVA47 No Huddle-Shotgun #19 B.Domann pass complete deep middle to #0 T.Hudson for 18 yards to the UVA29 (#9 C.King), 1ST
- DOWN.
- 1-10 UVA29 No Huddle-Shotgun #19 B.Domann pass complete deep right to #5 M.Ford for 25 yards to the UVA04 (#7 J.Jackson), 1ST P11 DOWN.
- 1-G UVA04 No Huddle-Shotgun #20 M.Turner rush middle for 2 yards gain to the UVA02 (#6 N.Jackson; #90 J.Carter).

POWERED BY genius sports



(00:24) Timeout by LOU.

2-G UVA02 No Huddle-Shotgun #19 B.Domann pass incomplete short right to #0 T.Hudson.
3-G UVA02 No Huddle-Shotgun #19 B.Domann rush right for 0 yards to the UVA02 (#10 B.Smiley III; #6 N.Jackson).

(00:02) Timeout by LOU.

4-G UVA02 #32 J.Turner field goal attempt from 20 yards GOOD (H: #93 B.Hodges, LS: #48 S.Kochav), clock 00:00.

	Louisville 13, virginia 10.													
	11 plays, 63 yards, 03:04													
	Time 1st Downs Conversions													
Summary	Score	Poss	R	Р	Х	Т	3rd	4td	Rushing	Passing	Penalties			
Louisville	13	10:49	4	6	0	10	4-7	1-1	14-92	8-16-1-124	1-10			
Virginia	0	04:11	0	0	0	0	0-3	0-0	4-0	2-5-1-13	2-10			





13-0

													111/		
SECOND QUARTER													UVA	1	
									13				0		
FIRST DOWNS	:T)							4	10 4-92				0 4-0		
RUSHES-YARDS (NE									4-92 124						
PASSING YDS (NET))								124 -16-1				13 2-5-	4	
Passes Cmp-Att-Int		000						-	-				-		
TOTAL OFFENSE PL	-	RDS						-	0-216				9-13		
Fumble Returns-Yards	5								0-0				0-0		
Punt Returns-Yards									2-6				0-0		
Kickoff Returns-Yards									0-0				0-0		
Interception Returns-Y	raras								1-4				1-26		
Punts (Number-Avg)									0-0.0				3-40		
Fumbles-Lost									0-0				0-0		
Penalties-Yards									1-10				2-10		
Possession Time Third-Down Conversio	200								0:49 • of 7				04:1 0 of		
	-								-					-	
Fourth-Down Conversion									of 1				0 of		
Red-Zone Scores-Cha		OUIS	VILLE						2-2	VIRG	NIA		0-0		
Rushing	No.	Gain	Loss	Net	TD	Lg	Avg	Rushing	No.	Gain	Loss	Net	TD	Lg	Av
Brock Domann	5	55	0	55	1	44	11.0	Perris Jones	1	2	0	2	0	2	2.0
Jawhar Jordan	4	18	0	18	0	9	4.5	Xavier Brown	1	0	0	0	0	0	0.
Trevion Cooley	4	17	0	17	0	6	4.2	Brennan Armstrong	2	0	2	-2	0	0	-1.
Maurice Turner	1	2	0	2	0	2	2.0								
Passing	C-A-	·I	Yds	TD	Lon	g	Sack	Passing	C-A-I	Y	ds 1	D	Lon	g	Sack
Brock Domann	8-16-	·1	124	0	25		0	Brennan Armstrong	2-5-1		13	0	7		1
Receiving	TAR	No.	Yards	5 Y/	AC	TD	Long	Receiving	TAR	No.	Yards	Y	AC	TD	Long
Tyler Hudson	6	4	57	2	4	0	18	Dontayvion Wicks	1	1	7	(0	0	7
Marshon Ford	7	3	61	1	3	0	25	Grant Misch	1	1	6	!	5	0	6
Maurice Turner	1	1	6	(6	0	6	Keytaon Thompson	2	0	0	(0	0	0
Braden Smith	1	0	0	(C	0	0	Lavel Davis Jr.	1	0	0	(0	0	0
Punting	No.	Yds	Avg	Loi	ng	In20	тв	Punting	No.	Yds	Avg	Lo	ng	In20	TE
								Daniel Sparks	3	122	40.7	4	6	0	0
Punt Returns	No.		Yards		TD	L	.ong	Punt Returns	No.		Yards		TD	L	ong
Braden Smith	2		6		0		5								•
Kick Returns	No.		Yards		TD	L	.ong	Kick Returns	No.		Yards		TD	L	ong
Tackles	UA-	A	Total		Sacks	;	TFL	Tackles	UA-	A	Total		Sacks	;	TFL
Dezmond Tell	1-0)	1		1.0		1.0	Antonio Clary	2-1		3		0.0		0.0
Dorian Jones	0-1		1		0.0		0.0	Josh Ahern	3-0		3		0.0		0.0
Jarvis Brownlee	1-0		1		0.0		0.0	Nick Jackson	0-3		3		0.0		0.0
M.J. Griffin	0-1		1		0.0		0.0	Anthony Johnson	1-1		2		0.0		0.0
Qtr Time Scoring								,							V-H
2nd 10:19 LOU - #32	-	r 23 vd	FG. 13-6	61. 04:3	0										3-0
2nd 07:51 LOU - #19						(ick)	4-52, 01.24								10-0
	5 D.Doma		,	,52 0.1			. 52, 51.24								10-0

2nd 00:00 LOU - #32 J.Turner 20 yd FG, 11-63, 03:04





..... _

3rd Quarter	
#40 B.Travelstead kickoff 64 yards to the UVA01 #6 D.Starling return 12 yards to the UVA13 (#13 K.Clark; #14 M.Dallas). Virginia drive starts at 15:00	
 1-10 UVA13 No Huddle-Shotgun #5 B.Armstrong pass complete short right to #1 L.Davis Jr. for 6 yards to the UVA19 (#3 Q.Riley). 2-4 UVA19 No Huddle-Shotgun #5 B.Armstrong sacked for loss of 4 yards to the UVA15 (#7 M.Montgomery). 3-8 UVA15 No Huddle-Shotgun #5 B.Armstrong sacked for loss of 4 yards to the UVA11 (#9 A.Gillotte). 4-12 UVA11 PENALTY UVA False Start 5 yards from UVA11 to UVA06. NO PLAY. 4-17 UVA06 PENALTY UVA Illegal Snap (#45 A.Livingston) 3 yards from UVA06 to UVA03. NO PLAY. 4-20 UVA03 #38 D.Sparks punt 55 yards to the LOU42 #4 B.Smith return for loss of 2 yards to the LOU40 (#45 A.Livingston; #42 	
K.Cross). 3 plays, -10 yards, 02:16	
Louisville drive starts at 12:44	
 1-10 LOU40 No Huddle-Shotgun #19 B.Domann rush middle for 5 yards gain to the LOU45 (#7 J.Jackson). 2-5 LOU45 No Huddle-Shotgun #25 J.Jordan rush right for 2 yards gain to the LOU47 (#20 J.Sanker; #7 J.Jackson). 3-3 LOU47 No Huddle-Shotgun #19 B.Domann pass complete deep right to #0 T.Hudson for 13 yards to the UVA40 (#7 J.Jackson), 1ST DOWN. 	P12
 1-10 UVA40 No Huddle-Shotgun #19 B.Domann pass complete short right to #0 T.Hudson for 8 yards to the UVA32 (#3 A.Johnson). 2-2 UVA32 No Huddle-Shotgun #19 B.Domann pass complete deep right to #5 M.Ford for 32 yards to the UVA00 TOUCHDOWN, clock 10:35, 1ST DOWN. 	P13
UVA03 #32 J.Turner kick attempt good (H: #93 B.Hodges, LS: #48 S.Kochav). Louisville 20, Virginia 10.	
5 plays. 60 yards, 02:09	
#40 B.Travelstead kickoff 65 yards to the UVA00 #6 D.Starling return 25 yards to the UVA25 (#12 J.Brownlee). Virginia drive starts at 10:35	
 1-10 UVA25 No Huddle-Shotgun #5 B.Armstrong pass complete short left to #99 K.Thompson for 6 yards to the UVA31 (#1 M.Sanogo). 2-4 UVA31 No Huddle-Shotgun #5 B.Armstrong pass complete deep left to #99 K.Thompson for 13 yards to the UVA44 (#12 J.Brownlee), 1ST DOWN. 	P8
1-10 UVA44 No Huddle-Shotgun #5 B.Armstrong pass complete deep right to #1 L.Davis Jr. for 14 yards to the LOU42 (#5 J.Minkins), 1ST DOWN.	P9
1-10 LOU42 No Huddle-Shotgun #5 B.Armstrong pass incomplete short middle to #99 K.Thompson.	
 2-10 LOU42 No Huddle-Shotgun #5 B.Armstrong rush middle for 0 yards to the LOU42 (#26 M.Griffin). 3-10 LOU42 No Huddle-Shotgun #5 B.Armstrong pass complete short left to #2 P.Jones for 5 yards to the LOU37 (#1 M.Sanogo; #12 J.Brownlee). 	
4-5 LOU37 No Huddle-Shotgun #5 B.Armstrong pass complete deep right to #3 D.Wicks for 11 yards to the LOU26 (#3 Q.Riley), out of bounds. 1ST DOWN.	P10
1-10 LOU26 No Huddle-Shotgun #5 B.Armstrong pass incomplete short left to #1 L.Davis Jr. PENALTY LOU Pass Interference (#5 J.Minkins) 15 yards from LOU26 to LOU11, 1ST DOWN. NO PLAY.	X11
1-10 LOU11 No Huddle-Shotgun #5 B.Armstrong rush middle for 11 yards gain to the LOU00 TOUCHDOWN, clock 06:58, 1ST DOWN. LOU03 #17 W.Bettridge kick attempt good (H: #13 J.Rayman, LS: #45 A.Livingston).	R12
Louisville 20, Virginia 17.	
8 plays, 75 yards, 03:37	
#40 B.Farrell kickoff 65 yards to the LOU00, Touchback. Louisville drive starts at 06:58	
 1-10 LOU25 No Huddle-Shotgun #25 J.Jordan rush right for 0 yards to the LOU25 (#6 N.Jackson; #90 J.Carter). 2-10 LOU25 No Huddle-Shotgun #19 B.Domann pass complete short right to #9 A.Huggins-Bruce for 7 yards to the LOU32 (#23 F.Cypress II), out of bounds. 	
 3-3 LOU32 No Huddle-Shotgun #19 B.Domann pass incomplete short right to #88 J.Carter broken up by #3 A.Johnson. 4-3 LOU32 #49 M.Vassett punt 48 yards to the UVA20 #26 E.Davies return 0 yards to the UVA20 (#14 M.Dallas). 3 plays, 7 yards, 01:19 	
Virginia drive starts at 05:39	
1-10 UVA20 PENALTY LOU Targeting (#14 M.Dallas) 15 yards from UVA20 to UVA35, 1ST DOWN. NO PLAY. Louisville #14 M.Dallas has been disgualified.	X13
1-10 UVA35 No Huddle-Shotgun #5 B.Armstrong pass intercepted by #26 M.Griffin at LOU40, End Of Play. 1 plays, 15 yards, 00:08	
Louisville drive starts at 05:31	D / /
1-10 LOU40 No Huddle-Shotgun #23 T.Cooley rush right for 13 yards gain to the UVA47 (#3 A.Johnson), 1ST DOWN. 1-10 UVA47 No Huddle-Shotgun #19 B.Domann rush right for 4 yards gain to the UVA43 (#3 A.Johnson).	R14
2-6 UVA43 No Huddle-Shotgun #19 B.Domann pass complete deep left to #0 T.Hudson for 23 yards to the UVA20 QB hurried by #82 K.Butler (#20 J.Sanker), 1ST DOWN.	P15
1-10 UVA20 No Huddle-Shotgun #23 T.Cooley rush left for 8 yards gain to the UVA12 (#23 F.Cypress II), out of bounds.	D 40
 2-2 UVA12 No Huddle-Shotgun #23 T.Cooley rush middle for 2 yards gain to the UVA10 (#1 P.Akere; #21 D.Johnson), 1ST DOWN. 1-G UVA10 No Huddle-Shotgun #25 J.Jordan rush left for 3 yards gain to the UVA07 (#3 A.Johnson) PENALTY LOU Holding (#70 T.Reid) 10 yards from UVA10 to UVA20. NO PLAY. (02:18) Timeout by LOU. 	R16
1-G UVA20 No Huddle-Shotgun #19 B.Domann pass complete short middle to #9 A.Huggins-Bruce for 9 yards to the UVA11 (#20 J.Sanker; #6 N.Jackson).	
2-G UVA11 PENALTY LOU Illegal Substitution 5 yards from UVA11 to UVA16. NO PLAY.	×
2-G UVA16 No Huddle-Shotgun #19 B.Domann pass incomplete short middle to #0 T.Hudson PENALTY UVA Pass Interference (#7 J.Jackson) 14 yards from UVA16 to UVA02, 1ST DOWN. NO PLAY.	X17
 1-G UVA02 No Huddle-Shotgun #23 T.Cooley rush middle for 1 yard gain to the UVA01 (#6 N.Jackson; #0 A.Clary). 2-G UVA01 No Huddle-Shotgun #23 T.Cooley rush middle for 1 yard gain to the UVA00 TOUCHDOWN, clock 00:54, 1ST DOWN. 	R18
UVA03 #32 J.Turner kick attempt good (H: #93 B.Hodges, LS: #48 S.Kochav). Louisville 27, Virginia 17.	

<u>-ouisville 27, Virginia 17.</u> 8 plays, 60 yards, 04:37

POWERED BY **Sequences**



R14

#40 B.Travelstead kickoff 65 yards to the UVA00, Touchback.

Virginia drive starts at 00:54

- 1-10 UVA25 No Huddle-Shotgun #5 B.Armstrong pass complete short middle to #99 K.Thompson for 9 yards to the UVA34 (#13 K.Clark).
- 2-1 UVA34 No Huddle-Shotgun #5 B.Armstrong rush middle for 4 yards gain to the UVA38 (#6 Y.Diaby), 1ST DOWN.

1-10 UVA38 No Huddle-Shotgun #5 B.Armstrong pass complete deep right to #99 K.Thompson for 11 yards to the UVA49 (#13 K.Clark), P15 out of bounds, 1ST DOWN.

		Time		1st D	owns		Conve	ersions			
Summary	Score	Poss	R	Р	Х	Т	3rd	4td	Rushing	Passing	Penalties
Louisville	14	08:05	3	3	1	7	1-2	0-0	9-36	6-7-0-92	4-45
Virginia	7	06:55	2	4	2	8	0-2	1-1	5-7	8-10-1-75	3-22





7-7

14-7

THIRD QUARTER								LOU				UVA			
Score								14				7			
FIRST DOWNS								7				8			
RUSHES-YARDS (NET)							9-36				5-7			
PASSING YDS (NET)								92				75			
Passes Cmp-Att-Int								6-7-0				8-10-1			
TOTAL OFFENSE PLA	YS-YAF	RDS						16-128				15-82			
Fumble Returns-Yards								0-0				0-0			
Punt Returns-Yards								12				1-0			
Kickoff Returns-Yards								0-0				2-37			
Interception Returns-Ya	ırds							1-0				0-0			
Punts (Number-Avg)								1-48.0				1-55.0)		
Fumbles-Lost								0-0				0-0			
Penalties-Yards								4-45				3-22			
Possession Time								08:05				06:55			
Third-Down Conversion	s							1 of 2				0 of 2			
Fourth-Down Conversio	ns							0 of 0				1 of 1			
Red-Zone Scores-Chan	ces							1-1				1-1			
		ouis	VILLE						VIRG			• •			
Rushing		Gain	Loss	Net	TD L	g Avg	Rushing	No.	Gain	Loss	Net	TD	Lg	Avg	
Trevion Cooley	5	25	0	25		3 5.0	Brennan Armstrong	5	15	8	7	1	11	1.4	
Brock Domann	2	9	0	9	0	5 4.5	0								
Jawhar Jordan	2	2	0	2	0	2 1.0									
Passing	C-A-I	١	/ds T	D	Long	Sack	Passing	C-A-	l	Yds	TD	Long	1	Sack	
Brock Domann	6-7-0		92	1	32	0	Brennan Armstrong	8-10-	1	75	0	14		2	
Receiving	TAR	No.	Yards	YAC	с тр	Long	Receiving	TAR	No.	Yards	S YA	C T	ГD	Long	
Tyler Hudson	3	3	44	12	0	23	Keytaon Thompson	5	4	39	17	7	0	13	
Ahmari Huggins-Bruce	2	2	16	13	0	9	Lavel Davis Jr.	2	2	20	3		0	14	
Marshon Ford	1	1	32	5	1	32	Dontayvion Wicks	2	1	11	0		0	11	
Jaelin Carter	1	0	0	0	0	0	Perris Jones	1	1	5	9		0	5	
Punting	No.	Yds	Avg	Long	a In2	0 ТВ	Punting	No.	Yds	Avg	Lon	a	In20	тв	
Mark Vassett	1	48	48.0	48	,		Daniel Sparks	1	55	55.0	55	<u> </u>	0	0	
Punt Returns	No.		Yards	T	-	Long	Punt Returns	No.		Yards		D	-	.ong	
Braden Smith	1		-2			0	Ethan Davies	1		0		0	_	0	
Kick Returns	No.		Yards	T		Long	Kick Returns	No.		Yards		D	L	.ong	
				-	_	_•g	Demick Starling	2		37		0		25	
Tackles	UA-A	1	Total	S	acks	TFL	Tackles	UA-	Α	Total		acks		TFL	
Jarvis Brownlee	2-1		3		0.0	0.0	Anthony Johnson	3-0		3		0.0		0.0	
Kei'Trel Clark	2-1		3	0.0		0.0	James Jackson	2-1		3		0.0		0.0	
Marvin Dallas	1-1		2		0.0	0.0	Jonas Sanker	1-2		3		0.0		0.0	
MoMo Sanogo	1-1		2		0.0	0.0	Nick Jackson	0-3		3		0.0		0.0	
Qtr Time Scoring P			_			0.0		0		Ū		0.0		0.0 V-Н	
sa mie scomy P	ay			19 B.Do										V-17	

3rd 06:58 UVA - #5 B.Armstrong 11 yd rush (#17 W.Bettridge kick), 8-75, 03:37

3rd 00:54 LOU - #23 T.Cooley 1 yd rush (#32 J.Turner kick), 8-60, 04:37





4th Quarter 1-10 UVA49 No Huddle-Shotgun #5 B.Armstrong pass complete deep middle to #99 K.Thompson for 15 yards to the LOU36 (#23 P16 K.Cloyd), 1ST DOWN, PENALTY UVA Illegal Block in Back (#20 X.Brown) 15 yards from LOU36 to UVA49. 1-10 UVA49 No Huddle-Shotgun #5 B.Armstrong pass incomplete short middle to #1 L.Davis Jr.. UVA49 No Huddle-Shotgun #5 B.Armstrong pass complete short left to #99 K.Thompson for 8 yards to the LOU43 (#13 K.Clark). 2-10 3-2 LOU43 No Huddle-Shotgun #20 X.Brown rush middle for 1 yard gain to the LOU42 (#99 D.Tell). 4-1 LOU42 No Huddle-Shotgun #5 B.Armstrong sacked for loss of 11 yards to the UVA47 (#95 M.Reiger). 8 plays, 22 yards, 02:43 Louisville drive starts at 13:11 1-10 UVA47 No Huddle-Shotgun #20 M.Turner rush middle for 9 yards gain to the UVA38 (#13 H.Stewart). UVA38 No Huddle-Shotgun #20 M.Turner rush middle for 3 yards gain to the UVA35 (#13 H.Stewart; #82 K.Butler), 1ST DOWN. 2-1 R19 1-10 UVA35 No Huddle-Shotgun #19 B.Domann pass complete deep middle to #9 A.Huggins-Bruce for 28 yards to the UVA07 (#21 P20 D.Johnson), 1ST DOWN. UVA07 PENALTY UVA Offside (#19 O.Agunloye) 4 yards from UVA07 to UVA03. NO PLAY. 1-G 1-G UVA03 No Huddle-Shotgun #25 J.Jordan rush middle for 2 yards gain to the UVA01 (#7 J.Jackson). UVA01 No Huddle-Shotgun #25 J.Jordan rush middle for 1 yard gain to the UVA00 TOUCHDOWN, clock 11:03. UVA03 #32 J.Turner kick attempt good (H: #93 B.Hodges, LS: #48 S.Kochav). 2-G Louisville 34, Virginia 17. 5 plays, 47 yards, 02:08 #40 B.Travelstead kickoff 32 yards to the UVA33 #6 D.Starling return 0 yards to the UVA33 (#40 B.Travelstead). Virginia drive starts at 11:03 1-10 UVA33 No Huddle-Shotgun #5 B.Armstrong pass incomplete short middle to #99 K.Thompson. 2-10 UVA33 No Huddle-Shotgun #5 B.Armstrong rush left for 4 yards gain to the UVA37 (#26 M.Griffin). UVA37 No Huddle-Shotgun #5 B.Armstrong pass complete deep middle to #44 S.Wood Jr. for 27 yards to the LOU36 (#3 Q.Riley), 3-6 P17 1ST DOWN 1-10 LOU36 No Huddle-Shotgun #5 B.Armstrong pass complete deep left to #6 D.Starling for 22 yards to the LOU14, End Of Play, 1ST P18 DOWN. 1-10 LOU14 No Huddle-Shotgun #5 B.Armstrong pass complete short middle to #44 S.Wood Jr. for 5 yards to the LOU09 (#5 J.Minkins). 2-5 LOU09 No Huddle-Shotgun #5 B.Armstrong sacked for loss of 9 yards to the LOU18 (#22 Y.Abdullah). 3-14 LOU18 No Huddle-Shotgun #5 B.Armstrong pass complete deep left to #6 D.Starling for 13 yards to the LOU05 (#3 Q.Riley), out of bounds. LOU05 No Huddle-Shotgun #7 M.Hollins rush middle for 0 yards to the LOU05 (#5 J.Minkins). 4-1 8 plays, 62 yards, 02:52 Louisville drive starts at 08:11 1-10 LOU05 No Huddle-Shotgun #23 T.Cooley rush middle for 4 yards gain to the LOU09 (#18 M.Diatta). LOU09 No Huddle-Shotgun #19 B.Domann rush left for 3 yards gain to the LOU12 (#0 A.Clary). 2-6 LOU12 No Huddle-Shotgun #23 T.Cooley rush middle for 9 yards gain to the LOU21 (#0 A.Clary; #8 D.Bratton), 1ST DOWN. R21 3-3 1-10 LOU21 No Huddle-Shotgun #23 T.Cooley rush middle for 3 yards gain to the LOU24 (#15 C.Bennett, Jr.; #95 D.Davis). 2-7 LOU24 No Huddle-Shotgun #19 B.Domann pass complete deep left to #45 D.Martin for 22 yards to the LOU46 (#7 J.Jackson; #23 P22 F.Cypress II), 1ST DOWN. 1-10 LOU46 No Huddle-Shotgun #20 M.Turner rush middle for 0 yards to the LOU46 (#13 H.Stewart). 2-10 LOU46 No Huddle-Shotgun #25 J.Jordan rush middle for 1 yard gain to the LOU47 (#19 O.Agunloye). (03:53) Timeout by UVA. 3-9 LOU47 No Huddle-Shotgun #19 B.Domann pass complete short middle to #9 A.Huggins-Bruce for 9 yards to the UVA44 (#1 P23 P.Akere), 1ST DOWN. 1-10 UVA44 No Huddle-Shotgun #20 M.Turner rush middle for 4 yards gain to the UVA40 (#21 D.Johnson; #19 O.Agunloye). 2-6 UVA40 No Huddle-Shotgun #20 M.Turner rush middle for 1 yard gain to the UVA39 (#21 D.Johnson; #19 O.Agunloye). (01:50) Timeout by UVA. UVA39 No Huddle-Shotgun #23 T.Cooley rush middle for 9 yards gain to the UVA30 (#0 A.Clary; #21 D.Johnson), 1ST DOWN. R24 3-5 1-10 UVA30 No Huddle-Shotgun #23 T.Cooley rush middle for 4 yards gain to the UVA26 (#21 D.Johnson). UVA26 Kneel down by Louisville at UVA28 for loss of 2 yards. 2-6 13 plays, 67 yards, 08:11

		Time		1st D	owns		Conve	ersions			
Summary	Score	Poss	R	Р	Х	Т	3rd	4td	Rushing	Passing	Penalties
Louisville	7	10:19	3	3	0	6	3-3	0-0	15-51	3-3-0-59	0-0
Virginia	0	04:41	0	3	0	3	1-3	0-2	515	6-8-0-90	2-19





													,		
FOURTH QUARTER								L	OU				UVA	۱.	
Score									7				0		
FIRST DOWNS									6				3		
RUSHES-YARDS (NET)							15	5-51				51	5	
PASSING YDS (NET)								:	59				90		
Passes Cmp-Att-Int								3-	-3-0				6-8-)	
TOTAL OFFENSE PLA	YS-YAF	rds						18	-110				13-7	5	
Fumble Returns-Yards								(0-0				0-0		
Punt Returns-Yards								(0-0				0-0		
Kickoff Returns-Yards								(0-0				1-0		
Interception Returns-Ya	ırds							(0-0				0-0		
Punts (Number-Avg)								0-	-0.0				0-0.0)	
Fumbles-Lost								(0-0				0-0		
Penalties-Yards								(0-0				2-19)	
Possession Time								10):19				04:4	1	
Third-Down Conversion	s							3	of 3				1 of	3	
Fourth-Down Conversio	ns							0	of 0				0 of	2	
Red-Zone Scores-Chan	ces							1	1-1				0-1		
	L	ouis\	/ILLE							VIRG	INIA				
Rushing	No.	Gain	Loss	Net	TD	Lg	Avg	Rushing	No.	Gain	Loss	Net	TD	Lg	A\
Trevion Cooley	5	29	0	29	0	9	5.8	Xavier Brown	1	1	0	1	0	1	1
Maurice Turner	5	17	0	17	0	9	3.4	Mike Hollins	1	0	0	0	0	0	0
Jawhar Jordan	3	4	0	4	1	2	1.3	Brennan Armstrong	3	4	20	-16	0	4	-5
Brock Domann	1	3	0	3	0	3	3.0								
Passing	C-A-I	Y	ds 1	D	D Long		Sack	Passing	C-A-I	I Y	′ds 1	D	Lon	g	Sac
Brock Domann	3-3-0	5	59	0	28		0	Brennan Armstrong	6-8-0	6-8-0 90		0 27			2
Receiving	TAR	No.	Yards	YA	AC	TD	Long	Receiving	TAR	No.	Yards	YA	AC	TD	Lon
Ahmari Huggins-Bruce	2	2	37	4	5	0	28	Demick Starling	2	2	35	1	5	0	22
Duane Martin	1	1	22	2	2	0	22	Sackett Wood Jr.	2	2	32	1	8	0	27
								Keytaon Thompson	3	2	23	1	1	0	15
								Lavel Davis Jr.	1	0	0	()	0	0
Punting	No.	Yds	Avg	Lor	ng	In20	ТВ	Punting	No.	Yds	Avg	Lor	ng	In20	т
Punt Returns	No.		Yards	-	TD	L	.ong	Punt Returns	No.		Yards		TD	L	Long
Kick Returns	No.		Yards	-	TD	L	.ong	Kick Returns	No.		Yards		TD	L	Long
								Demick Starling	1		0		0		0
Tackles	UA-A	4	Total	9	Sacks TFL		TFL	Tackles	UA	UA-A		al Sacl		5	TFI
Josh Minkins	2-0		2		0.0		0.0	Donovan Johnson	2-3		5	0.0			0.0
Quincy Riley	2-0		2		0.0		0.0	Antonio Clary	1-2		3	0.0		.0 (
Brock Travelstead	1-0		1		0.0		0.0	Hunter Stewart	2-1		3			0.0	
					0.0		0.0		e 1-2	n	3		0.0		0.0
Dezmond Tell	1-0		1		0.0		0.0	Olasunkonmi Agunloye	; 1-4	<	3		0.0		





Scoring Summary report Virginia vs Georgia Tech (Oct 20, 2022) Virginia (3-4, 1-3) vs Georgia Tech (3-4, 2-2)

SCORE BY QUARTERS

Team	1st	2nd	3rd	4th	Total
Virginia	7	6	3	0	16
Georgia Tech	6	3	0	0	9

SCORING SUMMARY

Qtr	Time	Scoring Play	V-H
1st	06:51	GT - #20 L.Brooks 37 yd interception return (#88 G.Stewart kick missed), 00:30	0-6
1st	02:01	UVA - #5 B.Armstrong 1 yd rush (#17 W.Bettridge kick), 9-75, 04:50	7-6
2nd	07:24	UVA - #3 D.Wicks 44 yd pass from #5 B.Armstrong (#17 W.Bettridge kick missed), 3-69, 01:07	13-6
2nd	00:24	GT - #88 G.Stewart 35 yd FG, 9-70, 00:52	13-9
3rd	06:21	UVA - #17 W.Bettridge 28 yd FG, 42, 01:58	16-9

TIME DETAILS

Kickoff time: 07:35 PM End of Game: 11:18 PM Total elapsed: 03:43

OFFICIALS

Referee: Timothy Hedgepath Umpire: Tom Laverty Linesman: Brian Perry Line judge: Deon Lawrence Back judge: Barry Hendon Field judge: Conor Clougherty Side judge: Richard Wilborn Center judge: Jon Baden Replay Official: Rusty Acree

WEATHER

Weather: Sunny 55 F Wind: East 8 mph





FULL GAME

VIRGINIA

RUSHING			No.	Ga	ain	Loss	Ν	let	TD)	Lg	Avg
Brennan Armstrong			13	9	92	1	ę	91	1		43	7.0
Xavier Brown			12	4	9	4	4	45	0		18	3.8
Perris Jones			10	2	24	7	·	17	0		11	1.7
Keytaon Thompson			1	!	5	0		5	0		5	5.0
TEAM			1	(0	1		-1	0		0	-1.0
Stevie Bracey			1	(0	1		-1	0		0	-1.0
	Tota	ls:	38	1	70	14	1	56	1		43	4.1
PASSING			C	-A-	1	Yds	1	D	Lo	ong	:	Sack
Brennan Armstrong			20	-35	-2	255		1	4	14		0
	Tot	als:	20	-35	-2	255		1	4	14		0
RECEIVING			ТА	R	No.	Yard	ds	YA	C	тс)	Long
Keytaon Thompson			10)	7	89		3	8	0		31
Dontayvion Wicks			7		4	99		4	3	1		44
Grant Misch			4		4	28		1	8	0		8
Xavier Brown			5		4	8		2	7	0		8
Lavel Davis Jr.			3		1	31		2	8	0		31
Billy Kemp			3		0	0		0)	0		0
Demick Starling			1		0	0		0)	0		0
Sean Wilson			1		0	0		0)	0		0
Sackett Wood Jr.			1		0	0		0)	0		0
	Tot	als:	35	5	20	25	5	15	54	1		44
PUNTING			No	. `	Yds	Ανο	1	Loi	ng	In	20	ТВ
Daniel Sparks			5		215	43.0)	48	3	3	3	1
TEAM			1		0	0.0		0)	()	0
	Tot	als:	6		215	35.8	3	48	B	:	3	1
RETURNS		Pu	nt		I	Kicko	ff			Inte	erce	ept
	No	Yd	s L	g	No	Yds	I	_g	No) \	/ds	Lg
Billy Kemp	4	46	3 2	2	0	0		0	0		0	0
Demick Starling	0	0)	2	24	1 :	24	0		0	0
		-		,	2	27						
Coen King	0	0	()	0	0		0	1		0	0
Totals:	0 4		6 2) 2	0 2	0 24	:	0 24	1 1	B	0	0
Totals: FIELD GOALS	-	0) 6 2 Q1) 2 r	0 2 Tir	0 24 ne	Di	0 24 ist			0 esu	0 It
Totals: FIELD GOALS Will Bettridge	-	0	(5 2 Q1 2n) 2 r d	0 2 Tir 01:	0 24 ne :16	2 Di 3	0 24 ist		MI	0 esu	0 It ED
Totals: FIELD GOALS Will Bettridge Will Bettridge	-	0	6 2 6 2 01 2n 3r) 2 d d	0 2 Tir 01: 06:	0 24 ne :16 :21	2 2	0 24 st 9	1	MI G	0 esu SSI	0 It ED
Totals: FIELD GOALS Will Bettridge Will Bettridge Will Bettridge	-	0	(5 2 Q1 2n 3r 3r	2 2 d d d	0 2 Tir 01: 06: 02:	0 24 16 21 17	2 2	0 24 9 8 8 8	1	MI: G BLC	0 SSI OO	0 It ED D KED
Totals: FIELD GOALS Will Bettridge Will Bettridge Will Bettridge KICKOFFS	-	0	(5 2 2n 3n 3n 8n	2 2 d d d	0 2 Tir 01: 06: 02: Ya	0 24 16 21 17 rds	2 2 2	0 24 9 8 9 8 8 9 Avg	1	MI G BLC TB	0 SSI OO	0 Ilt ED D (ED OB
Totals: FIELD GOALS Will Bettridge Will Bettridge Will Bettridge	-	0	(5 2 Q1 2n 3r 3r	2 d d d	0 2 Tir 01: 06: 02: Ya 2	0 24 16 21 17 17 60	2 2 2	0 24 9 8 8 8	1	MI: G BLC		0 ED D CED OB 0
Totals: FIELD GOALS Will Bettridge Will Bettridge Will Bettridge KICKOFFS Brendan Farrell	-	0	(6 2 2n 3n 3n 0 0 4 Ru	2 d d d	0 2 Tir 01: 06: 02: Ya	0 24 ne :16 :21 :17 inds 60 :v K	Di 3 2 2	0 24 9 8 8 9 8 8 9 Avg 65.0	1 [MI: G BLC TB 4		0 Ilt ED D (ED OB
Totals: FIELD GOALS Will Bettridge Will Bettridge Will Bettridge KICKOFFS Brendan Farrell ALL-PURPOSE Dontayvion Wicks	-	0	(6 2 2n 3r 3r 4 No 4 Ru) 2 d d d d	0 2 Tir 01: 06: 02: Va 2 Rc	0 24 16 21 17 60 50 K	2 2 2 7 8	0 24 9 8 9 8 8 9 8 8 9 8 8 9 8 8 8 9 8 8 9 9 8 8 9 9 8 8 9 9 8 8 9 9 9 8 8 9 9 9 8 8 9 9 9 8 8 9	1 [MI: G BLC TB 4 IR		0 It ED CD CED OB 0 Total
Totals: FIELD GOALS Will Bettridge Will Bettridge Will Bettridge KICKOFFS Brendan Farrell ALL-PURPOSE	-	0	(6 2 2n 3r 3r 4 No 4 Ru	2 2 3 3 4 4 4 5 5 5 5 5 5 5 5 5 5 5 5 5	0 2 Tir 01: 02: 02: 7a 2 Rc 99	0 24 16 21 17 60 80 80 80 80 80 80 80 80 80 80 80 80 80	2 2 2 2 7 7 7 7 7 7 7 7 7 7 7 7 7 7 7 7	0 24 39 88 99 Avg 65.0 PI	1 [MI: G BLC TB 4 IR 0		0 It ED D (ED 0 (ED 0 0 70tal 99
Totals: FIELD GOALS Will Bettridge Will Bettridge Will Bettridge KICKOFFS Brendan Farrell ALL-PURPOSE Dontayvion Wicks Keytaon Thompson	-	0	() 2 Qti 2n 3n 3n Mc 4 Ru () 5	2 2 d d d 5 sh	0 2 Tir 01: 02: Ya 2 Rc 99 88	0 24 16 21 17 60 50 K 60 50 K 60 50 (0 6) (0)	Di 3 2 2 2 2 2 2 2 2 2 2 2 2 2 2 2 2 2 2	0 24 9 8 9 Avg 655.0 PI 0 0	1 	MI: G 3LC TB 4 IR 0 0		0 1t ED D CED 0 CB 0 Total 99 94

GEORGIA TECH

RUSHING		No.	Gain	Loss	Net	TD	Lg	Avg
Hassan Hall		12	46	4	42	0	14	3.5
Dontae Smith		9	34	0	34	0	10	3.8
Malik Rutherford		1	4	0	4	0	4	4.0
Jeff Sims		3	6	5	1	0	5	0.3
Zach Gibson		12	20	45	-25	0	11	-2.1
Т	otals:	37	110	54	56	0	14	1.5
PASSING		C-	A-I	Yds	TD	Lo	ng	Sack
Zach Gibson		10-	25-0	99	0	2	5	7
Jeff Sims		6-1	11-1	47	0	2	3	1
1	Fotals:	16-	36-1	146	0	2	5	8
RECEIVING		TAF	No.	Yard	s Y/	AC	TD	Long
Nate McCollum		8	5	62	1	5	0	25
Malachi Carter		8	4	43	3	2	0	23
Hassan Hall		6	4	37	3	1	0	16
Malik Rutherford		3	2	4	1	0	0	6
Dylan Leonard		3	1	0	:	3	0	0
EJ Jenkins		3	0	0	(C	0	0
Leo Blackburn		2	0	0	(C	0	0
PeJe' Harris		2	0	0	(C	0	0
Ryan King		1	0	0	(C	0	0
1	Fotals:	36	16	146	9	1	0	25
PUNTING		No.	Yds	Avg	Lo	ng	In20	ТВ
David Shanahan		10	430	43.0	5	5	2	0
1	Fotals:	10	430	43.0	5	5	2	0

RETURNS		Punt		I	Kicko f	f	Intercept		
	No	Yds	Lg	No	Yds	Lg	No	Yds	Lg
Nate McCollum	1	0	0	0	0	0	0	0	0
LaMiles Brooks	0	0	0	0	0	0	1	37	37
Zamari Walton	0	0	0	0	0	0	1	-8	0
Totals:	1	0	0	0	0	0	2	29	37
FIELD GOALS	_	-	Qtr	т	ime	Di	st Re		ult
Gavin Stewart			2nd	0	0:24	3	5	GOC	D

KICKOFFS	No.	Yard	s	Avg	тв	OB
Gavin Stewart	3	192		64.0	1	0
ALL-PURPOSE	Rush	Rcv	KR	PR	IR	Total
Hassan Hall	42	37	0	0	0	79
Nate McCollum	0	62	0	0	0	62
Malachi Carter	0	43	0	0	0	43
LaMiles Brooks	0	0	0	0	37	37

FUMBLES

Virginia - Perris Jones 2-1,Stevie Bracey 1-1 Georgia Tech - Zach Gibson 1-1





FIRST DOWNS17Rushing6Passing8Penalty3NET YARDS RUSHING156Rushing Attempts38Average Per Rush4.1Rushing Touchdowns1Yards Gained Rushing170Yards Las Rushing255Completions-Attempts-Int2035.2Average Per Atempt7.3Average Per Completion12.8Passing Touchdowns1TOTAL OFFENSE YARDS31Total offense plays73Average Gain Per Play5.6Fumblers: Number-Lost32Penalties: Number-Sats32Penalties: Number-Sats32Puntis-YARDS6215Average Yards Per Punt35.8Net Yards Per Punt34.2Inside 20350- Yards0Touchbacks1Fair catch0Net Yards Per Ruikoff40Touchbacks4Fair Catch4Average Per Rikkoff5.6Furbles: Number-Yards-TD4.46Average Per Rikkoff5.0Net Yards Per Rikkoff5.0Net Yards Per Rikkoff4.0Touchbacks4Fair Catch >01.5Kickoff returns: Number-Yas-TD4.46Average Per Return1.5Kickoff returns: Number-Yas-TD4.0Average Per Return1.6Furble Returns: Number-Yas-TD4.0Furble Returns: Number-Yas-TD4.0Possessio	13 4 7 2 56 37 1.5
Passing 8 Penalty 36 NET YARDS RUSHING 156 Rushing Attempts 38 Average Per Rush 4.1 Rushing Touchdowns 1 Yards Gained Bushing 170 Yards Calende Bushing 144 NET YARDS PASSING 2255 Completions-Attempts-Int 20352 Average Per Attempt 7.3 Average Per Nathos 71 Total Offense plays 73 Average Yards Per Punt 35.8 Net Yards Per Punt 35.8 Net Yards Per Punt 35.8 Net Yards Per Kickoff 65.0 Net Yards Per Kickoff 65.0 Net Yards Per Kickoff 65.0 Net Yards Per Kickoff 65	7 2 56 37
Penalty 3 NET YARDS RUSHING 156 Rushing Attempts 38 Average Per Rush 4.1 Rushing Touchdowns 1 Yards Gained Rushing 170 Yards Lost Rushing 144 NET YARDS PASSING 255 Completions-Attempt 20-35-2 Average Per Completion 12.8 Passing Touchdowns 1 TOTAL OFFENSE YARDS 141 Total offense plays 73 Average Per Completion 12.8 Passing Touchdowns 1 Total offense plays 73 Average Gain Per Play 5.6 Fumbles: Number-Lost 32 Penalties: Number-Yards 10-92 PUNTS-YARDS 6215 Average Yards Per Punt 35.8 Net Yards 0 Touchbacks 1 Fair catch 0 Net Yards Per Kickoff 65.0 Net Yards Per Kickoff 65.0 Net Yards Per Kickoff 65.0 N	2 56 37
NET YARDS RUSHING156Rushing Attempts38Average Per Rush4.1Rushing Touchdowns1Yards Gained Rushing170Yards Lost Rushing14NET YARDS PASSING255Completions-Attempts-Int20.35-2Average Per Completion12.8Passing Touchdowns1TOTAL OFFENSE YARDS411Total offense plays73Average Gain Per Play5.6Fumbles : Number-Lost32Penalties: Number-Lost32Puntise: Number-Lost32Inside 20350+ Yards0Touchbacks1Fair catch0Net Yards Per Plut34.2Inside 20350+ Yards0Touchbacks1Fair catch0Net Yards Per Kickoff60Net Yards Per Kickoff0Net Yards Per Kickoff0Punt returns: Number-Yards-TD2.240Average Per Return1.5Kickoff returns: Number-Yds-TD0.00Interceptions: Number-Yds-TD0.00Punt returns: Number-Yds-TD0.00Mecellaneous Yards0Pouter0.73Yards Quarter0.73Yards Quarter0.73YardQuarter0.735Yard	56 37
Rushing Attempts38Average Per Rush4.1Rushing Touchdowns1Yards Gained Rushing170Yards Gained Rushing14NET YARDS PASSING255Completions-Attempts-Int20.35-2Average Per Completion12.8Passing Touchdowns1TOTAL OFFENSE YARDS411TOtal offense plays73Average Per Completion2.8Passing Touchdowns1Total offense plays73Average Gain Per Play5.6Fumbles: Number-Lost3-2Penalties: Number-Lost3-2PuntTs-YARDS6-215Average Yards Per Punt35.8Net Yards Per Punt34.2Inside 20350- Yards0Touchbacks1Fair catch0Average Yards Per Kickoff65.0Net Yards Per Kickoff0Net Yards Per Kickoff0Punt returns: Number-Yards-TD446-0Average Par Return11.5Kickoff returns: Number-Yds-TD0-00Punt returns: Number-Yds-TD0-00Fumble Returns: Number-Yds-TD0-00Fumble Returns: Number-Yds-TD0-00Fumble Returns: Number-Yds-TD0-00Fundle Returns: Number-Yds-TD0-00Fundle Returns: Number-Yds-TD0-00Fundle Returns: Number-Yds-TD0-00Fundle Returns: Number-Yds-TD0-00Fundle Returns: Number-Yds-TD0-00Stouarer07:35 <tr< td=""><td>37</td></tr<>	37
Average Per Rush4.1Rushing Touchdowns1Yards Gained Rushing170Yards Lost Rushing170Vards Lost Rushing170Vards Lost Rushing255Completions-Attempts-Int20.35-2Average Per Attempt7.3Average Per Completion12.8Passing Touchdowns1TOTAL OFFENSE VARDS411Total offense plays73Average Ber Attempt5.6Fumbles: Number-Lost3.2Penatities: Number-Yards10.92PUNTS-YARDS6.215Average Gain Per Play3.5Net Yards Per Punt3.5.8Net Yards Per Punt3.4.2Inside 20350+ Yards0Touchbacks1Fair catch0Net Yards Per Klokoff65.0Net Yards Per Klokoff40Touchbacks4Fair catch0Punt returns: Number-Yards-TD4.46:0Average Per Return11.5Klokoff returns: Number-Yds-TD0.0Funder Per Return12.0Funder Per Return12.0Funder Per Return13.481st Quarter0Possession Time31.481st Quarter07.523rd Quarter07.523rd Quarter07.523rd Quarter07.523rd Quarter07.523rd Quarter07.523rd Quarter07.523rd Quarter07.52Srd Quarter <t< td=""><td></td></t<>	
Rushing Touchdowns1Yards Gained Rushing170Yards Lost Rushing14NET YARDS PASSING265Completions-Attempts-Int20-35-2Average Per Completion12.8Passing Touchdowns1TOTAL OFFENSE YARDS411Total offense plays73Average Gain Per Play5.6Fumbles: Number-Lost2.2Ponties: Number-Yards10-92PUNTS-YARDS6-215Average Yards Per Punt35.8Net Yards Per Punt35.8Net Yards Per Punt35.8Net Yards Per Punt0Touchbacks1Fair catch0KICKOFF-VARDS4260Average Yards Per Kickoff65.0Net gae Per Return11.5Kickoff returns: Number-Yards-TD-0-0Average Per Return12.0Interceptions: Number-Yds-TD0-00Funble Returns: Number-Yds-TD0-00Sessension Time31.481st Quarter07.353rd Quarter07.353rd Quarter07.353rd Quarter07.353rd Quarter07.353rd Qu	1.5
Yards Gained Rushing170Yards Lost Rushing14NET YARDS PASSING255Completions-Attempts-Int20.35-2Average Per Completion12.8Passing Touchdowns1TOTAL OFFENSE YARDS411Total offense plays73Average Gain Per Play5.6Fumbles: Number-Lost3-2Penatites: Number-Lost3-2Penatites: Number-Yards10-92PUNTS-YARDS6-215Average Yards Per Punt35.8Net Yards Per Punt34.2Inside 20350+ Yards0Touchbacks1Fair catch0Net Yards Per Kickoff65.0Net Yards Per Kickoff65.0Net Yards Per Kickoff40Touchbacks4Fair Catch Yards0Punt returns: Number-Yards-TD4.46-0Average Per Return11.5Kickoff returns: Number-Yds-TD0-0-0Net Gards Per Return11.0Fur Deep Return11.0Fur Deep Return11.0Punt returns: Number-Yds-TD0-0-0Miscellaneous Yards0Puntereptions: Number-Yds-TD0-0-0Wiscellaneous Yards0Puscelsion Time31.481st Quarter07.353rd Quarter07.353rd Quarter07.353rd Quarter07.353rd Quarter07.353rd Quarter07.353rd Quarter07.35Average Per Retu	
Yards Lost Rushing 14 NET YARDS PASSING 255 Completions-Attempts-Int 20:35-2 Average Per Attempt 7.3 Average Per Completion 12.8 Passing Touchdowns 1 TOTAL OFFENSE YARDS 411 Total offense plays 73 Average Gain Per Play 5.6 Fumbles: Number-Lost 3-2 Penalties: Number-Yards 10:92 PUNTS-YARDS 62:15 Average Gain Per Play 5.6 Fumbles: Number-Yards 10:92 PUNTS-YARDS 62:15 Average Yards Per Punt 34.2 Inside 20 3 50+ Yards 0 Touchbacks 1 Fair catch 0 Verage Yards Per Klickoff 65.0 Net Yards Per Klickoff 40 Touchbacks 4 Fair Catch Yards 0 Verage Per Return 11.5 KickOFF-YARDS 2:24:0 Average Per Return 12:0	0
NET YARDS PASSING255Completions-Attempts-Int20-35-2Average Per Attempt7.3Average Per Completion12.8Passing Touchdowns1TOTAL OFFENSE YARDS411Total offense plays73Average Gain Per Play5.6Fumbles: Number-Lost3-2Penaltics: Number-Yards0.92PUNTS-YARDS6-215Average Yards Per Punt35.8Net Yards Per Punt35.8Net Yards Per Punt3.1Fair catch0Touchbacks1Fair catch0Net Yards Per Kickoff400Touchbacks1Fair Catch Yards0Punt tertums: Number-Yards-TD44600Average Per Return11.5Cickoff returns: Number-Yds-TD10.02Average Per Return12.0nterceptions: Number-Yds-TD0Average Per Return12.0nterceptions: Number-Yds-TD0.0Cickoff returns: Number-Yds-TD0.0Average Per Return13.481st Quarter0.32nd Quarter0.7353rd Quarter0.7353rd Quarter0.7353rd Quarter0.7353rd Quarter0.752Third-Down Conversions2.14Fourth-Down Conversions1.3	110
Completions-Attempts-Int 20/35-2 Average Per Attempt 7.3 Average Per Completion 12.8 Passing Touchdowns 1 TOTAL OFFENSE YARDS 411 Total offense plays 73 Average Gain Per Play 5.6 Fumbles: Number-Vards 0.92 PUNTS-YARDS 6.215 Average Yards Per Punt 35.8 Net Yards 0 Yards 0 Touchbacks 1 Fair catch 0 KCICCFF-VARDS 4.260 Average Yards Per Kickoff 40 Touchbacks 1 Fair catch 0 KCICCFF-VARDS 4.260 Average Per Kickoff 40 Touchbacks 4 Fair Catch Yards 0 Punt returns: Number-Yards-TD 4.46-0 Average Per Retum 11.5 Kickoff returns: Number-Yds-TD 1-0-0 Fundeeus Yards 0 Possession Time 31:48 1st Quar	54
Average Per Attempt 7.3 Average Per Completion 12.8 Passing Touchdowns 1 TOTAL OFFENSE YARDS 411 Total offense plays 73 Average Gain Per Play 5.6 Fumbles: Number-Lost 3-2 Penalties: Number-Yards 10-92 PUNTS-YARDS 6-215 Average Yards Per Punt 35.8 Net Yards Per Punt 34.2 Inside 20 3 50+ Yards 0 Touchbacks 1 Fair catch 0 Average Yards Per Kickoff 65.0 Net Yards Per Kickoff 65.0 Net Yards Per Kickoff 40 Touchbacks 4 Fair catch 0 Average Per Kickoff 40 Touchbacks 4 Fair Catch Yards 0 Punt returns: Number-Yards-TD 2.24-0 Average Per Return 11.5 Kickoff returns: Number-Yds-TD 0-0 Wiscellaneous Yards 0	146
Average Per Completion 12.8 Passing Touchdowns 1 TOTAL OFFENSE YARDS 411 Total offense plays 73 Average Gain Per Play 5.6 -umbles: Number-Lost 3-2 Penalties: Number-Yards 10-92 PUNTS-YARDS 6-215 Average Yards Per Punt 35.8 Net Yards Per Punt 34.2 Inside 20 3 50-4 Yards 0 Touchbacks 1 Fair catch 0 KICKOFF-YARDS 4260 Average Yards Per Kickoff 65.0 Net Yards Per Kickoff 40 Touchbacks 4 Fair Catch Yards 0 Out returms: Number-Yards-TD 446-0 Average Per Return 11.5 Yickoff returns: Number-Yds-TD 2-24-0 Average Per Return 10-0 Interceptions: Number-Yds-TD 0 O 0 0 O 0 0 O 0 0 <td>16-36-1</td>	16-36-1
Passing Touchdowns1TOTAL OFFENSE YARDS411Total offense plays73Average Gain Per Play5.6Fumbles: Number-Lost3.2Penalties: Number-Yards10.92PUNTS-YARDS6.215Average Yards Per Punt35.8Net Yards Per Punt34.2Inside 20350+ Yards0Touchbacks1Fair catch0KCKOFF-YARDS4.260Average Yards Per Kickoff65.0Net yards Per Kickoff40Touchbacks1Fair catch0Vorage Yards Per Kickoff40Ouchbacks1Fair Catch Yards0Punt returns: Number-Yards-TD4.460Average Per Return11.5Kickoff returns: Number-Yds-TD0.0Outheachs0Possession Time31.481st Quarter0.32nd Quarter0.32nd Quarter0.533rd Quarter0.53Churt-Down Conversions2.14Fourth-Down Conversions1.3	4.1
Passing Touchdowns1TOTAL OFFENSE YARDS411Total offense plays73Average Gain Per Play5.6Fumbles: Number-Lost3-2Penalties: Number-Yards10-92PUNTS-YARDS6-215Average Yards Per Punt35.8Net Yards Per Punt34.2Inside 20350+ Yards0Touchbacks1Fair catch0Average Yards Per Kickoff65.0Net Yards Per Kickoff40Touchbacks4Fair Catch Yards0Ouchbacks1Fair Catch Yards0Punt returns: Number-Yards-TD446-0Average Per Return11.5Kickoff returns: Number-Yds-TD2-24-0Average Per Return10-00Funceptions: Number-Yds-TD0-00-00Viscellareous Yards0Possession Time31:481st Quarter05:192nd Quarter05:31Avdarde05:31Catdurater05:32Chird-Down Conversions2-14Fourth-Down Conversions2-14	9.1
Total offense plays73Average Gain Per Play5.6-umbles: Number-Lost3-2Penalties: Number-Yards10-92PUNTS-YARDS6-215Average Yards Per Punt35.8Net Yards Per Punt34.2Inside 20350+ Yards0Touchbacks1Fair catch0Average Yards Per Kickoff400Average Yards Per Kickoff400Touchbacks4Fair Catch0Average Yards Per Kickoff400Touchbacks4Fair Catch Yards0Punt returms: Number-Yards-TD4-460Average Per Return11.5Cickoff returns: Number-Yds-TD1-0.0Punt returns: Number-Yds-TD1-0.0Furble Returns: Number-Yds-TD1-0.0Furble Returns: Number-Yds-TD0.0Possession Time31:481st Quarter07:353rd Quarter07:352Churder Per Return10:022nd Quarter07:552Chird-Down Conversions2-14Fourth-Down Conversions1-3	0
Average Gain Per Play 5.6 Fumbles: Number-Lost 3-2 Penalties: Number-Yards 10-92 PUNTS-YARDS 6-215 Average Yards Per Punt 35.8 Net Yards Per Punt 34.2 Inside 20 3 50+ Yards 0 Touchbacks 1 Fair catch 0 KICKOFF-YARDS 4-260 Average Yards Per Kickoff 65.0 Net Yards Per Kickoff 65.0 Net Yards Per Kickoff 65.0 Net Yards Per Kickoff 40 Touchbacks 4 Fair Catch Yards 0 Punt returms: Number-Yards-TD 4-46-0 Average Per Retum 11.5 Kickoff returns: Number-Yds-TD 1-0.0 Fumble Returns: Number-Yds-TD 0 Posession Time 12.0 Therceptions: Number-Yds-TD 0-0-0 Wiscellaneous Yards 0 Posession Time 31:48 1st Quarter 06:19 2nd Quarter 00:22 <td>202</td>	202
Fumbles: Number-Lost 3-2 Penalties: Number-Yards 10-92 PUNTS-YARDS 6-215 Average Yards Per Punt 35.8 Net Yards Per Punt 34.2 Inside 20 3 50+ Yards 0 Touchbacks 1 Fair catch 0 (CKCOFF-YARDS 4-260 Average Yards Per Kickoff 65.0 Net Yards Per Kickoff 40 Touchbacks 4 Fair catch 0 Average Yards Per Kickoff 40 Touchbacks 4 Fair Catch Yards 0 Punt returms: Number-Yds-TD 4-46.0 Average Per Return 11.5 Kickoff returns: Number-Yds-TD 2-24.0 Average Per Return 12.0 nterceptions: Number-Yds-TD 0 Subsellaneous Yards 0 Possession Time 31:48 1st Quarter 06:19 2nd Quarter 00:22 4th Quarter 07:35 3rd Q	73
Penalties: Number-Yards10-92PUNTS-YARDS6-215Average Yards Per Punt35.8Net Yards Per Punt34.2Inside 20350+ Yards0Touchbacks1Fair catch0Average Yards Per Kickoff4260Average Yards Per Kickoff40Touchbacks4Fair catch0Average Yards Per Kickoff40Touchbacks4Fair Catch Yards0Punt returns: Number-Yards-TD4-46-0Average Per Return11.5Kickoff returns: Number-Yds-TD2-24-0Average Per Return12.0nterceptions: Number-Yds-TD0-0Funcelaneous Yards0Possession Time31:481st Quarter06:192nd Quarter07:353rd Quarter10:024th Quarter07:52Third-Down Conversions2-14Fourth-Down Conversions1-3	2.8
Penalties: Number-Yards 10-92 PUNTS-YARDS 6-215 Average Yards Per Punt 35.8 Net Yards Per Punt 34.2 Inside 20 3 50+ Yards 0 Touchbacks 1 Fair catch 0 QCKOFF-YARDS 4-260 Average Yards Per Kickoff 40 Touchbacks 4 Fair catch 0 QCKOFF-YARDS 4-260 Average Yards Per Kickoff 40 Touchbacks 4 Fair Catch Yards 0 Punt returns: Number-Yards-TD 4-46-0 Average Per Return 11.5 Kickoff returns: Number-Yds-TD 2-24-0 Average Per Return 12.0 nterceptions: Number-Yds-TD 0-0 Wiscellaneous Yards 0 O 0 Possession Time 31:48 1st Quarter 07:35 3rd Quarter 07:352 Yindy Deversions 2-14 Fourth-Down Conversions <td>1-1</td>	1-1
Average Yards Per Punt35.8Net Yards Per Punt34.2Inside 20350+ Yards0Touchbacks1Fair catch0KICKOFF-YARDS4-260Average Yards Per Kickoff65.0Net Yards Per Kickoff40Touchbacks4Fair Catch Yards0Punt returns: Number-Yards-TD4-46-0Average Per Return11.5Kickoff returns: Number-Yds-TD2-24-0Average Per Return12.0nterceptions: Number-Yds-TD0-0-0"uiscellaneous Yards0Possession Time31:481st Quarter06:192nd Quarter07:353rd Quarter10:024th Quarter07:52Third-Down Conversions2-14Fourth-Down Conversions1-3	7-56
Net Yards Per Punt 34.2 Inside 20 3 50+ Yards 0 Touchbacks 1 Fair catch 0 CICKOFF-YARDS 4-260 Average Yards Per Kickoff 65.0 Net Yards Per Kickoff 40 Touchbacks 4 Fair Catch Yards 0 Punt returns: Number-Yards-TD 4-46-0 Average Per Return 11.5 Kickoff returns: Number-Yds-TD 2-24-0 Average Per Return 12.0 nterceptions: Number-Yds-TD 0-0-0 Fuiscellaneous Yards 0 Possession Time 31:48 1st Quarter 0 2nd Quarter 00:02 4th Quarter 07:35 3rd Quarter 10:02 4th Quarter 07:35 Courth-Down Conversions 2-14	10-430
Net Yards Per Punt 34.2 Inside 20 3 50+ Yards 0 Touchbacks 1 Fair catch 0 CICKOFF-YARDS 4-260 Average Yards Per Kickoff 65.0 Net Yards Per Kickoff 40 Touchbacks 4 Fair Catch Yards 0 Punt returns: Number-Yards-TD 4-46-0 Average Per Return 11.5 Kickoff returns: Number-Yds-TD 2-24-0 Average Per Return 12.0 nterceptions: Number-Yds-TD 0-0-0 Fuiscellaneous Yards 0 Possession Time 31:48 1st Quarter 0 2nd Quarter 00:02 4th Quarter 07:35 3rd Quarter 10:02 4th Quarter 07:35 Courth-Down Conversions 2-14	43.0
Inside 20350+ Yards0Touchbacks1Fair catch0CICKOFF-YARDS4-260Average Yards Per Kickoff65.0Net Yards Per Kickoff40Touchbacks4Fair Catch Yards0Punt returns: Number-Yards-TD4-46-0Average Per Return11.5Kickoff returns: Number-Yds-TD2-24-0Average Per Return12.0nterceptions: Number-Yds-TD1-0-0Fumble Returns: Number-Yds-TD0O0Sossession Time31:481st Quarter07:353rd Quarter10:024th Quarter07:52Third-Down Conversions2-14Fourth-Down Conversions1-3	38.4
Touchbacks1Fair catch0KICKOFF-YARDS4-260Average Yards Per Kickoff65.0Net Yards Per Kickoff40Touchbacks4Fair Catch Yards0Punt returns: Number-Yards-TD4-46-0Average Per Return11.5Kickoff returns: Number-Yds-TD2-24-0Average Per Return12.0nterceptions: Number-Yds-TD0-0Fumble Returns: Number-Yds-TD0-0Sessession Time31:481st Quarter02nd Quarter07:353rd Quarter10:024th Quarter07:52Third-Down Conversions2-14Fourth-Down Conversions1-3	2
Touchbacks1Fair catch0 KCKOFF-YARDS 4-260Average Yards Per Kickoff65.0Net Yards Per Kickoff40Touchbacks4Fair Catch Yards0Punt returns: Number-Yards-TD4-46-0Average Per Return11.5Kickoff returns: Number-Yds-TD2-24-0Average Per Return1-0-0Turceptions: Number-Yds-TD0Poussession Time0Possession Time31:481st Quarter07:353rd Quarter10:024th Quarter07:52Third-Down Conversions2-14Fourth-Down Conversions1-3	2
Fair catch0KICKOFF-YARDS4-260Average Yards Per Kickoff65.0Net Yards Per Kickoff40Touchbacks4Fair Catch Yards0Punt returns: Number-Yards-TD4-46-0Average Per Return11.5Kickoff returns: Number-Yds-TD2-24-0Average Per Return12.0nterceptions: Number-Yds-TD1-0-0Fumble Returns: Number-Yds-TD0Scickoff returns: Number-Yds-TD0.0Scickoff returns: Number-Yds-TD1.0-0Fumble Returns: Number-Yds-TD0.0Scillaneous Yards0Possession Time31:481st Quarter07:353rd Quarter07:353rd Quarter07:52Third-Down Conversions2-14Fourth-Down Conversions1-3	0
Average Yards Per Kickoff65.0Net Yards Per Kickoff40Touchbacks4Fair Catch Yards0Punt returns: Number-Yards-TD4-46-0Average Per Return11.5Kickoff returns: Number-Yds-TD2-24-0Average Per Return12.0nterceptions: Number-Yds-TD1-0-0Fumble Returns: Number-Yds-TD0Possession Time31:481st Quarter0Possession Time02nd Quarter07:353rd Quarter10:024th Quarter07:52Fhird-Down Conversions2-14Fourth-Down Conversions1-3	2
Average Yards Per Kickoff65.0Net Yards Per Kickoff40Touchbacks4Fair Catch Yards0Punt returns: Number-Yards-TD4-46-0Average Per Return11.5Kickoff returns: Number-Yds-TD2-24-0Average Per Return12.0nterceptions: Number-Yds-TD1-0-0Fumble Returns: Number-Yds-TD0Fumble Returns: Number-Yds-TD0Fumble Returns: Number-Yds-TD0Fumble Returns: Number-Yds-TD0Fumble Returns: Number-Yds-TD0Possession Time31:481st Quarter06:192nd Quarter07:353rd Quarter10:024th Quarter07:52Third-Down Conversions2-14Fourth-Down Conversions1-3	3-192
Net Yards Per Kickoff40Touchbacks4Fair Catch Yards0Punt returns: Number-Yards-TD4-46-0Average Per Return11.5Kickoff returns: Number-Yds-TD2-24-0Average Per Return12.0nterceptions: Number-Yds-TD1-0-0Fumble Returns: Number-Yds-TD0-0-0Fumble Returns: Number-Yds-TD0Fumble Returns: Number-Yds-TD0Possession Time31:481st Quarter07:353rd Quarter10:024th Quarter07:52Fhird-Down Conversions2-14Fourth-Down Conversions1-3	64.0
Touchbacks4Fair Catch Yards0Punt returns: Number-Yards-TD4-46-0Average Per Return11.5Kickoff returns: Number-Yds-TD2-24-0Average Per Return12.0Average Per Return1-0-0Turber-Yds-TD1-0-0Fumble Returns: Number-Yds-TD0Fumble Returns: Number-Yds-TD0Possession Time31:481st Quarter06:192nd Quarter07:353rd Quarter10:024th Quarter07:52Fhird-Down Conversions2-14Fourth-Down Conversions1-3	47.7
Fair Catch Yards0Punt returns: Number-Yards-TD4-46-0Average Per Return11.5Kickoff returns: Number-Yds-TD2-24-0Average Per Return12.0Average Per Return10.0nterceptions: Number-Yds-TD0-0-0Fumble Returns: Number-Yds-TD0.0Fumble Returns: Number-Yds-TD0.0Sessession Time31:481st Quarter06:192nd Quarter07:353rd Quarter10:024th Quarter07:52Find-Down Conversions2-14Fourth-Down Conversions1-3	1
Punt returns: Number-Yards-TD4-46-0Average Per Return11.5Kickoff returns: Number-Yds-TD2-24-0Average Per Return12.0nterceptions: Number-Yds-TD1-0-0Fumble Returns: Number-Yds-TD0-0-0Wiscellaneous Yards0Possession Time31:481st Quarter06:192nd Quarter07:353rd Quarter10:024th Quarter07:52Fhird-Down Conversions2-14Fourth-Down Conversions1-3	0
Average Per Return11.5Kickoff returns: Number-Yds-TD2-24-0Average Per Return12.0nterceptions: Number-Yds-TD1-0-0Fumble Returns: Number-Yds-TD0-0-0Miscellaneous Yards0Possession Time31:481st Quarter06:192nd Quarter07:353rd Quarter10:024th Quarter07:52Fhird-Down Conversions2-14Fourth-Down Conversions1-3	1-0-0
Kickoff returns: Number-Yds-TD2-24-0Average Per Return12.0nterceptions: Number-Yds-TD1-0-0Fumble Returns: Number-Yds-TD0-0-0Miscellaneous Yards0Possession Time31:481st Quarter06:192nd Quarter07:353rd Quarter10:024th Quarter07:52Fhird-Down Conversions2-14Fourth-Down Conversions1-3	0.0
Average Per Return12.0nterceptions: Number-Yds-TD1-0-0Fumble Returns: Number-Yds-TD0-0-0Miscellaneous Yards0Possession Time31:481st Quarter06:192nd Quarter07:353rd Quarter10:024th Quarter07:52Fhird-Down Conversions2-14Fourth-Down Conversions1-3	0-0-0
Number-Yds-TD1-0-0Fumble Returns: Number-Yds-TD0-0-0Miscellaneous Yards0Possession Time31:481st Quarter06:192nd Quarter07:353rd Quarter10:024th Quarter07:52Fhird-Down Conversions2-14Fourth-Down Conversions1-3	0.0
Fumble Returns: Number-Yds-TD0-0-0Miscellaneous Yards0Possession Time31:481st Quarter06:192nd Quarter07:353rd Quarter10:024th Quarter07:52Fhird-Down Conversions2-14Fourth-Down Conversions1-3	2-29-1
Miscellaneous Yards0Possession Time31:481st Quarter06:192nd Quarter07:353rd Quarter10:024th Quarter07:52Fhird-Down Conversions2-14Fourth-Down Conversions1-3	0-0-0
Possession Time31:481st Quarter06:192nd Quarter07:353rd Quarter10:024th Quarter07:52Fhird-Down Conversions2-14Fourth-Down Conversions1-3	0
1st Quarter06:192nd Quarter07:353rd Quarter10:024th Quarter07:52Third-Down Conversions2-14Fourth-Down Conversions1-3	28:12
2nd Quarter07:353rd Quarter10:024th Quarter07:52Third-Down Conversions2-14Fourth-Down Conversions1-3	08:41
3rd Quarter10:024th Quarter07:52Fhird-Down Conversions2-14Fourth-Down Conversions1-3	07:25
4th Quarter07:52Third-Down Conversions2-14Fourth-Down Conversions1-3	04:58
Fhird-Down Conversions2-14Fourth-Down Conversions1-3	07:08
Fourth-Down Conversions 1-3	6-21
	0-1
Touchdowns 1-3	1_2
Field goals 1-3	1-2 0-2
•	0-2
•	0-2 1-2
PAT Kicks 1-2	0-2 1-2 0-0
2Pts Conversions 0-0	0-2 1-2 0-0 0-1
Field Goals 1-3 Points off Turnover 3	0-2 1-2 0-0





FULL GAME

#	Name	Solo	Ast	Total	Sacks-Yds	TFL-Yds	FF	FR-Yds	Int-Yds	BrUp	Blks	QBH
6	Nick Jackson	5	3	8	2.0-14	2.0-14	0	1-0	0-0	0	0	0
15	Chico Bennett, Jr.	4	3	7	2.0-11	2.0-11	0	0-0	0-0	0	0	0
94	Aaron Faumui	3	3	6	0.5-3	0.5-3	0	0-0	0-0	0	0	0
7	James Jackson	1	5	6	0.0-0	0.0-0	0	0-0	0-0	0	0	1
9	Coen King	4	1	5	0.0-0	0.0-0	0	0-0	1-0	0	0	0
20	Jonas Sanker	2	3	5	0.0-0	0.0-0	0	0-0	0-0	2	0	0
82	Kameron Butler	1	4	5	0.5-3	0.5-3	0	0-0	0-0	0	0	0
0	Antonio Clary	3	1	4	0.0-0	0.0-0	0	0-0	0-0	0	0	0
1	Paul Akere	1	3	4	2.0-17	2.0-17	0	0-0	0-0	0	0	0
3	Anthony Johnson	1	2	3	0.0-0	0.0-0	0	0-0	0-0	2	0	0
19	Olasunkonmi Agunloye	2	0	2	0.0-0	1.0-2	0	0-0	0-0	0	0	0
18	Michael Diatta	2	0	2	1.0-2	2.0-6	0	0-0	0-0	0	0	0
23	Fentrell Cypress II	1	1	2	0.0-0	0.0-0	0	0-0	0-0	3	0	0
90	Jahmeer Carter	1	1	2	0.0-0	0.0-0	0	0-0	0-0	0	0	0
32	Ronnie Walker Jr.	1	0	1	0.0-0	0.0-0	0	0-0	0-0	0	0	0
10	Ben Smiley III	0	1	1	0.0-0	0.0-0	0	0-0	0-0	0	0	0
30	Stevie Bracey	0	1	1	0.0-0	0.0-0	0	0-0	0-0	0	0	0
	Totals	32	32	64	8.0-50	10.0-56	0	1-0	1-0	7	0	1

GEORGIA TECH

# Name		Solo	Ast	Total	Sacks-Yds	TFL-Yds	FF	FR-Yds	Int-Yds	BrUp	Blks	QBH
1 Charlie Thomas		6	3	9	0.0-0	2.0-3	0	0-0	0-0	0	0	0
20 LaMiles Brooks		5	4	9	0.0-0	1.5-2	0	1-0	1-37	2	0	0
6 Keion White		6	1	7	0.0-0	2.0-4	0	0-0	0-0	0	0	0
2 Ayinde Eley		2	4	6	0.0-0	0.5-1	0	0-0	0-0	0	0	1
29 Clayton Powell-Lee		3	1	4	0.0-0	0.0-0	0	0-0	0-0	1	0	0
9 Kyle Kennard		1	3	4	0.0-0	0.0-0	0	0-0	0-0	0	0	0
0 Myles Sims		2	1	3	0.0-0	0.0-0	0	0-0	0-0	0	0	0
16 KJ Wallace		2	1	3	0.0-0	0.0-0	0	0-0	0-0	0	0	0
22 Kaleb Edwards		2	1	3	0.0-0	0.0-0	1	0-0	0-0	0	0	0
88 Zeek Biggers		1	2	3	0.0-0	0.0-0	0	0-0	0-0	1	1	0
32 Sylvain Yondjouen		2	0	2	0.0-0	0.0-0	0	0-0	0-0	0	0	0
99 D'Quan Douse		1	1	2	0.0-0	1.0-1	0	0-0	0-0	0	0	0
40 Trenilyas Tatum		1	1	2	0.0-0	0.0-0	1	0-0	0-0	0	0	0
7 Zamari Walton		1	1	2	0.0-0	0.0-0	0	0-0	18	1	0	0
67 Joe Fusile		1	0	1	0.0-0	0.0-0	0	0-0	0-0	0	0	0
43 Noah Collins		1	0	1	0.0-0	0.0-0	0	0-0	0-0	0	0	0
15 Sirad Bryant		1	0	1	0.0-0	0.0-0	0	0-0	0-0	0	0	0
26 Rodney Shelley		0	1	1	0.0-0	0.0-0	0	0-0	0-0	0	0	0
6 Dylan McDuffie		0	1	1	0.0-0	0.0-0	0	0-0	0-0	0	0	0
97 Akelo Stone		0	1	1	0.0-0	0.0-0	0	0-0	0-0	0	0	0
8 Makius Scott		0	1	1	0.0-0	0.0-0	0	0-0	0-0	0	0	0
21 Daylon Gordon		0	0	0	0.0-0	0.0-0	0	0-0	0-0	0	1	0
18 Ahmari Harvey		0	0	0	0.0-0	0.0-0	0	1-0	0-0	0	0	0
	Totals	38	28	66	0.0-0	7.0-11	2	2-0	2-29	5	2	1





OFFENSE

Davis Jr., Lavel

Jones, Perris

Furnish, Ty

Thompson, Keytaon

Wicks, Dontayvion

Armstrong, Brennan

Leech, Jonathan

Devine, Derek

Taylor, Logan

Josey, Noah

Misch, Grant

DEFENSE

Clary, Antonio

Sanker, Jonas

Jackson, Nick

Jackson, James

Butler, Kameron

Carter, Jahmeer

Faumui, Aaron

King, Coen

Bennett, Jr., Chico

Cypress II, Fentrell

Johnson, Anthony

VIRGINIA

##

1

19

2

3

5

51

65

67

68

77

85

##

0

15

20

23

3

6

7

82

9

90

94

Pos

WR

WR

RB

WR

QB

OL

OL

OL

OL

OL

ΤE

Pos

DB

LB

DB

DB

DB

LB

LB

DL

DB

DL

DL

GEORGIA TECH

		-	
Pos	##	OFFENSE	
WR	0	Jenkins, EJ	
QB	10	Sims, Jeff	
TE	2	Leonard, Dylan	
RB	3	Hall, Hassan	
OL	54	Williams, Jordan	
OL	55	Robinson II, Corey	
OL	67	Fusile, Joe	
WR	7	Carter, Malachi	
OL	71	Quick, Pierce	
OL	72	Franklin, Weston	
WR	8	McCollum, Nate	
Pos	##	DEFENSE	
DB	0	Sims, Myles	
LB	1	Thomas, Charlie	
DB	16	Wallace, KJ	
LB	2	Eley, Ayinde	
DB	20	Brooks, LaMiles	
DB	29	Powell-Lee, Clayton	
DL	6	White, Keion	
DB	7	Walton, Zamari	
DL	8	Scott, Makius	
DL	9	Kennard, Kyle	

Virginia

1-Akere, Paul, 10-Smiley III, Ben, 13-Rayman, Jared, 16-McDonald, Trey, 17-Bettridge, Will, 18-Diatta, Michael, 19-Agunloye, Olasunkonmi, 20-Brown, Xavier, 21-Johnson, Donovan, 22-Gaines, Elijah, 26-Baker, Jaylon, 27-Long, Langston, 29-Herard, Dave, 30-Bracey, Stevie, 31-Gaffney, Micah, 32-Walker Jr., Ronnie, 33-Brady, Sam, 38-Sparks, Daniel, 4-Kemp, Billy, 40-Farrell, Brendan, 41-Perry, D'Sean, 44-Wood Jr., Sackett, 45-Livingston, Aidan, 49-McCarron, Josh, 5-Chalmers, Chayce, 51-Attaway, Ryan, 52-Boley, McKale, 6-Starling, Demick, 71-Teter, Zachary, 76-Flores, John Paul, 78-Johnson III, Jestus, 8-Bratton, Darrius, 86-Wilson, Sean, 89-Rawlings, Joshua, 91-Camper, Jack, 93-Horton, Jonathan

99

Douse, D'Quan

DL

Georgia Tech

1-Blackburn, Leo, 10-McCawley, Taylor, 11-King, Ryan, 11-Harris, Kevin, 12-Rutherford, Malik, 15-Gibson, Zach, 15-Bryant, Sirad, 18-Harvey, Ahmari, 18-Harris, PeJe', 21-Gordon, Daylon, 22-Edwards, Kaleb, 23-Gee, Khari, 24-Johnson, Kenan, 26-Shelley, Rodney, 27-Robinson, Josh, 32-Yondjouen, Sylvain, 33-Meiguez, Tyson, 4-Smith, Dontae, 4-Allen, Derrik, 40-Tatum, Trenilyas, 43-Shanahan, David, 43-Collins, Noah, 46-Freer, Henry, 49-Carroll, Grey, 5-Chimedza, T.K., 52-Long, Cade, 6-McDuffie, Dylan, 60-Vaipulu, Paula, 79-Lay III, William, 85-Ward, Billy, 88-Stewart, Gavin, 88-Biggers, Zeek, 97-Stone, Akelo





VIRGINIA

			Drive S	started			Dri	ive Ende	d	Cons	umed
Team	Qtr	Spot	Time	Obta	ined	Spot	Time		How lost	PI - Yds	TOP
UVA	1st	UVA42	13:49	Pu	nt	GT39	12:50		Fumble	3 - 19	00:59
UVA		UVA20	07:21	Interce	eption	UVA23	06:51		Interception	2 - 3	00:30
UVA		UVA25	06:51	Kicl	coff	GT00	02:01		*TOUCHDOWN	9 - 75	04:50
UVA	2nd	UVA21	14:43	Pu	nt	UVA36	14:22		Interception	3 - 15	00:21
UVA		UVA15	11:47	Pu	nt	UVA14	09:24		Punt	31	02:23
UVA		UVA31	08:31	Pu	nt	GT00	07:24		*TOUCHDOWN	3 - 69	01:07
UVA		UVA45	04:36	Pu	nt	GT22	01:16		Missed FG	9 - 33	03:20
UVA		UVA03	00:24	Kick	coff	UVA03	00:00		End of half	2 - 0	00:24
UVA	3rd	UVA14	14:54	Kick	coff	GT47	12:33		Punt	5 - 39	02:21
UVA		UVA39	11:09	Pu	nt	GT45	09:23		Punt	5 - 16	01:46
UVA		GT09	08:19	Fum	nble	GT11	06:21		*FIELD GOAL	42	01:58
UVA		UVA34	05:25	Pu	nt	GT12	02:17		Missed FG	8 - 54	03:08
UVA		UVA48	00:43	Pu	nt	GT27	13:30		Downs	6 - 25	02:13
UVA	4th	UVA24	11:52	Pu	nt	UVA37	09:40		Punt	6 - 12	02:12
UVA		UVA09	08:18	Pu	nt	GT43	05:18		Punt	5 - 48	03:00
UVA		GT48	01:46	Dov	vns	GT48	00:36		Punt	3 - 0	01:10
Virginia				Q1	Q2	Q3		Q4	H1	H2	Total
Time of po	ssession			06:19	07:35	10:02		07:52	13:54	17:54	31:48
3rd down o	conversions	i		2-3	0-3	0-5		0-3	2-6	0-8	2-14
Average fi	eld position			UVA29	UVA23	UVA45		UVA28	UVA25	UVA39	UVA32

0-1

0-1

1-1

0-2

1-3

0-0

0-0

1-1

GEORGIA TECH

4th down conversions

4th down conversions

			Drive	Started			Drive End	ded	Consu	imed
Team	Qtr	Spot	Time	Obtaine	d	Spot	Time	How lost	PI - Yds	TOP
GT	1st	GT25	15:00	Kickof		GT29	13:49	Punt	3 - 4	01:11
GT		GT39	12:50	Fumble)	UVA08	07:21	Interception	11 - 53	05:29
GT		GT25	02:01	Kickof	F	GT39	14:43	Punt	4 - 14	02:18
GT	2nd	GT18	14:22	Intercepti	ion	GT32	11:47	Punt	6 - 14	02:35
GT		GT28	09:24	Punt		GT24	08:31	Punt	34	00:53
GT		GT25	07:24	Kickoff	f	GT39	04:36	Punt	6 - 14	02:48
GT		GT22	01:16	FieldGoalM	issed	UVA08	00:24	*FIELD GOAL	9 - 70	00:52
GT	3rd	GT05	12:33	Punt		GT11	11:09	Punt	3 - 6	01:24
GT		GT04	09:23	Punt		GT09	08:19	Fumble	3 - 5	01:04
GT		GT25	06:21	Kickoff	f	GT28	05:25	Punt	3 - 3	00:56
GT		GT20	02:17	FieldGoalM	issed	GT17	00:43	Punt	33	01:34
GT	4th	GT27	13:30	Downs		GT21	11:52	Punt	36	01:38
GT		UVA36	09:40	Punt		UVA42	08:18	Punt	36	01:22
GT		GT07	05:18	Punt		GT48	01:46	Downs	11 - 41	03:32
GT		GT20	00:36	Punt		GT37	00:00	End of half	3 - 17	00:36
Georgia T	Fech			Q1	Q2	Q3	Q4	H1	H2	Total
Time of po	ossession			08:41	07:25	04:58	07:08	16:06	12:06	28:12
3rd down o	conversion	S		2-5	3-7	0-4	1-5	5-12	1-9	6-21
Average fi	ield positio	n		GT30	GT23	GT14	GT30	GT26	GT22	GT24



0-0

0-1

0-0

0-1

0-1

0-0



			Drive	Started		Drive I	Ended	Consu	med
Team	Qtr	Spot	Time	Obtained	Spot	Time	How lost	PI - Yds	TOP
GT	1st	GT25	15:00	Kickoff	GT29	13:49	Punt	3 - 4	01:11
UVA		UVA42	13:49	Punt	GT39	12:50	Fumble	3 - 19	00:59
GT		GT39	12:50	Fumble	UVA08	07:21	Interception	11 - 53	05:29
UVA		UVA20	07:21	Interception	UVA23	06:51	Interception	2 - 3	00:30
UVA		UVA25	06:51	Kickoff	GT00	02:01	*TOUCHDOWN	9 - 75	04:50
GT		GT25	02:01	Kickoff	GT39	14:43	Punt	4 - 14	02:18
UVA	2nd	UVA21	14:43	Punt	UVA36	14:22	Interception	3 - 15	00:21
GT		GT18	14:22	Interception	GT32	11:47	Punt	6 - 14	02:35
UVA		UVA15	11:47	Punt	UVA14	09:24	Punt	31	02:23
GT		GT28	09:24	Punt	GT24	08:31	Punt	34	00:53
UVA		UVA31	08:31	Punt	GT00	07:24	*TOUCHDOWN	3 - 69	01:07
GT		GT25	07:24	Kickoff	GT39	04:36	Punt	6 - 14	02:48
UVA		UVA45	04:36	Punt	GT22	01:16	Missed FG	9 - 33	03:20
GT		GT22	01:16	FieldGoalMissed	UVA08	00:24	*FIELD GOAL	9 - 70	00:52
UVA		UVA03	00:24	Kickoff	UVA03	00:00	End of half	2 - 0	00:24
UVA	3rd	UVA14	14:54	Kickoff	GT47	12:33	Punt	5 - 39	02:21
GT		GT05	12:33	Punt	GT11	11:09	Punt	3 - 6	01:24
UVA		UVA39	11:09	Punt	GT45	09:23	Punt	5 - 16	01:46
GT		GT04	09:23	Punt	GT09	08:19	Fumble	3 - 5	01:04
UVA		GT09	08:19	Fumble	GT11	06:21	*FIELD GOAL	42	01:58
GT		GT25	06:21	Kickoff	GT28	05:25	Punt	3 - 3	00:56
UVA		UVA34	05:25	Punt	GT12	02:17	Missed FG	8 - 54	03:08
GT		GT20	02:17	FieldGoalMissed	GT17	00:43	Punt	33	01:34
UVA		UVA48	00:43	Punt	GT27	13:30	Downs	6 - 25	02:13
GT	4th	GT27	13:30	Downs	GT21	11:52	Punt	36	01:38
UVA		UVA24	11:52	Punt	UVA37	09:40	Punt	6 - 12	02:12
GT		UVA36	09:40	Punt	UVA42	08:18	Punt	36	01:22
UVA		UVA09	08:18	Punt	GT43	05:18	Punt	5 - 48	03:00
GT		GT07	05:18	Punt	GT48	01:46	Downs	11 - 41	03:32
UVA		GT48	01:46	Downs	GT48	00:36	Punt	3 - 0	01:10
GT		GT20	00:36	Punt	GT37	00:00	End of half	3 - 17	00:36



R3

1st Quarter

Virginia wins toss and defers; GT will receive; UVA will defend North end-zone. #40 B.Farrell kickoff 65 yards to the GT00, Touchback.

Georgia Tech drive starts at 15:00

- No Huddle-Shotgun #10 J.Sims pass complete short right to #8 N.McCollum for 5 yards to the GT30 (#6 N.Jackson). 1-10 GT25
- 2-5 GT30 No Huddle-Shotgun #10 J.Sims pass complete short left to #7 M.Carter for 4 yards to the GT34 (#20 J.Sanker; #23 F.Cypress II).
- 3-1 GT34 PENALTY GT False Start (#54 J.Williams) 5 yards from GT34 to GT29. NO PLAY.
- 3-6 GT29 No Huddle-Shotgun #10 J.Sims pass incomplete short left to #7 M.Carter broken up by #3 A.Johnson QB hurried by #7 J.Jackson.
- GT29 #43 D.Shanahan punt 29 yards to the UVA42. 4-6

3 plays, 4 yards, 01:11

Virginia drive starts at 13:49

- 1-10 UVA42 No Huddle-Shotgun #5 B.Armstrong pass complete short left to #19 K.Thompson for 4 yards to the UVA46 (#29 C.Powell-Lee)
- UVA46 No Huddle-Shotgun #2 P.Jones rush middle for 4 yards gain to the UVA50 (#99 D.Douse; #6 K.White). 2-6
- UVA50 No Huddle-Shotgun #2 P.Jones rush middle for 11 yards gain to the GT39 fumbled by #2 P.Jones at GT44 forced by #40 3-2 T.Tatum recovered by GT #20 L.Brooks at GT39, End Of Play. The previous play is under review. The ruling on the field stands.

Georgia Tech drive starts at 12:50

- No Huddle-Shotgun #3 H.Hall rush middle for 2 yards gain to the GT41 (#94 A.Faumui; #3 A.Johnson). 1-10 GT39
- GT41 No Huddle-Shotgun #3 H.Hall rush middle for 3 yards gain to the GT44 (#0 A.Clary). 2-8
- 3-5 GT44 No Huddle-Shotgun #10 J.Sims pass complete deep right to #7 M.Carter for 23 yards to the UVA33 (#6 N.Jackson), 1ST P1 DOWN.

3 plays, 19 yards, 00:59

- 1-10 UVA33 (11:23) No Huddle-Shotgun #4 D.Smith rush middle for 3 yards gain to the UVA30 (#3 A.Johnson; #82 K.Butler).
- UVA30 No Huddle-Shotgun #4 D.Smith rush left for 10 yards gain to the UVA20 (#9 C.King), 1ST DOWN. R2 2-7
- (10:24) No Huddle-Shotgun #4 D.Smith rush left for 2 yards gain to the UVA18 (#9 C.King). 1-10 UVA20
- UVA18 No Huddle-Shotgun #4 D.Smith rush middle for 6 yards gain to the UVA12 (#15 C.Bennett, Jr.) 2-8
- 3-2 UVA12 No Huddle-Shotgun #4 D.Smith rush middle for 2 yards gain to the UVA10 (#94 A.Faumui), 1ST DOWN.
- 1-G UVA10
- (08:51) No Huddle-Shotgun #4 D.Smith rush middle for 2 yards gain to the UVA08 (#6 N.Jackson; #1 P.Akere). No Huddle-Shotgun #10 J.Sims pass complete short right to #2 D.Leonard for 0 yards to the UVA08 (#6 N.Jackson; #20 2-G UVA08 J.Sanker).
- 3-G UVA08 No Huddle-Shotgun #10 J.Sims pass intercepted by #9 C.King at UVA00 broken up by #23 F.Cypress II, Touchback. 11 plays, 53 yards, 05:29

Virginia drive starts at 07:21

1-10 UVA20 No Huddle-Shotgun #5 B.Armstrong pass complete short right to #20 X.Brown for 3 yards to the UVA23 (#2 A.Eley).

- UVA23 No Huddle-Shotgun #5 B.Armstrong pass intercepted by #20 L.Brooks at UVA37 broken up by #29 C.Powell-Lee #20 L.Brooks return 37 vards to the UVA00 TOUCHDOWN, clock 06:51. 2-7

	UVA03	#88 G.Stewart kick attempt failed (H: #43 D.Shanahan, LS: #52 C.Long).	
		Virginia 0, Georgia Tech 6.	
		2 plays, 3 yards, 00:30	
		#88 G.Stewart kickoff 65 yards to the UVA00, Touchback.	
Virgi	nia drive	starts at 06:51	
1-10	UVA25	No Huddle-Shotgun #5 B.Armstrong pass complete deep right to #1 L.Davis Jr. for 31 yards to the GT44 (#29 C.Powell-Lee). 1ST DOWN.	P1
1-10	GT44	No Huddle-Shotgun #2 P.Jones rush right for 3 yards gain to the GT41 (#1 C.Thomas; #88 Z.Biggers).	
		No Huddle-Shotgun #2 P.Jones rush middle for 1 yard gain to the GT40 (#0 M.Sims).	
3-6	GT40	No Huddle-Shotgun #5 B.Armstrong pass complete deep middle to #19 K.Thompson for 15 yards to the GT25 (#16	P2
		K.Wallace), 1ST DOWN.	
1-10	GT25	(05:07) No Huddle-Shotgun #2 P.Jones rush middle for 1 yard gain to the GT24 (#9 K.Kennard; #16 K.Wallace).	
	GT24	No Huddle-Shotoun #2 P.Jones rush middle for 1 yard gain to the GT23 (#6 K.White).	
3-8	GT23	No Huddle-Shotgun #5 B.Armstrong pass incomplete short left to #19 K.Thompson PENALTY GT Pass Interference (#16	X3
		K.Wallace) 9 yards from GT23 to GT14, 1ST DOWN. NO PLAY.	
1-10	GT14	No Huddle-Shotgun #5 B.Armstrong pass incomplete short right to #19 K.Thompson PENALTY GT Pass Interference (#20	X4
		L.Brooks) 12 yards from GT14 to GT02, 1ST DOWN. NO PLAY.	
1-G	GT02	No Huddle-Shotgun #20 X.Brown rush middle for 2 yards loss to the GT04 (#6 K.White).	
2-G	GT04	No Huddle-Shotgun #20 X.Brown rush middle for 3 yards gain to the GT01 (#20 L.Brooks).	
3-G	GT01	(02:26) No Huddle-Shotgun #5 B.Armstrong rush middle for 1 yard gain to the GT00 TOUCHDOWN, clock 02:01.	
	GT03	#17 W.Bettridge kick attempt good (H: #13 J.Rayman, LS: #45 A.Livingston).	
		Virginia 7, Georgia Tech 6.	
		9 plays 75 yards 04:50	

aras, 04:50 #40 B.Farrell kickoff 65 yards to the GT00, Touchback.

Georgia Tech drive starts at 02:01

ſ

No Huddle-Shotgun #10 J.Sims pass complete deep right to #8 N.McCollum for 17 yards to the GT42, out of bounds at 1-10 GT25 P4 GT42, 1ST DOWN.

- 1-10 GT42 No Huddle #12 M.Rutherford rush left for 4 yards gain to the GT46 (#20 J.Sanker).
- GT46 No Huddle-Shotgun #10 J.Sims pass complete short left to #12 M.Rutherford for 2 yards loss to the GT44 (#19 O.Agunloye). 2-6
- 3-8 GT44 No Huddle-Shotgun #10 J.Sims sacked for loss of 5 yards to the GT39 (#6 N.Jackson).

		Time		1st D	owns		Conve	rsions			
Summary	Score	Poss	R	Р	Х	Т	3rd	4td	Rushing	Passing	Penalties
Virginia	7	06:19	0	2	2	4	2-3	0-0	9-23	4-5-1-53	0-0
Georgia Tech	6	08:41	2	2	0	4	2-5	0-0	10-29	6-8-1-47	3-26

POWERED BY genius sports







FIRST QUARTER									UVA				GT		
Score									7				6		
FIRST DOWNS									4				4		
RUSHES-YARDS (NE	T)								9-23				10-2	9	
PASSING YDS (NET)									53				47		
Passes Cmp-Att-Int									4-5-1				6-8-1	1	
TOTAL OFFENSE PL	AYS-YAF	RDS							14-76				18-7	6	
Fumble Returns-Yards									0-0				0-0		
Punt Returns-Yards									0-0				0-0		
Kickoff Returns-Yards									0-0				0-0		
Interception Returns-Y	ards								1-0				1-37	,	
Punts (Number-Avg)									0-0.0				1-29.	0	
Fumbles-Lost									1-1				0-0		
Penalties-Yards									0-0				3-26	5	
Possession Time									06:19				08:4	1	
Third-Down Conversion	าร								2 of 3				2 of	5	
Fourth-Down Conversion	ons								0 of 0				0 of	0	
Red-Zone Scores-Char	nces								1-1				0-1		
	,	VIRGI	NIA						GEO	ORGI	A TECH				
Rushing	No.	Gain	Loss	Net	TD	Lg	Avg	Rushing	No.	Gain	Loss	Net	TD	Lg	Avç
Perris Jones	6	21	0	21	0	11	3.5	Dontae Smith	6	25	0	25	0	10	4.2
Xavier Brown	2	3	2	1	0	3	0.5	Hassan Hall	2	5	0	5	0	3	2.5
Brennan Armstrong	1	1	0	1	1	1	1.0	Malik Rutherford	1	4	0	4	0	4	4.0
								Jeff Sims	1	0	5	-5	0	0	-5.0
Passing	C-A-I	Y	ds T	D	Long		Sack	Passing	C-A-I	Y	(ds 1	D	Long	g	Sack
Brennan Armstrong	4-5-1	5	53	0	31		0	Jeff Sims	6-8-1		47	0	23		1
Receiving	TAR	No.	Yards	YA	с т	D	Long	Receiving	TAR	No.	Yards	Y	AC	TD	Long
Keytaon Thompson	3	2	19	7	,	0	15	Malachi Carter	4	2	27	1	1	0	23
Lavel Davis Jr.	1	1	31	28	В	0	31	Nate McCollum	2	2	22	7	7	0	17
Xavier Brown	1	1	3	9)	0	3	Dylan Leonard	1	1	0	(3	0	0
								Malik Rutherford	1	1	-2	()	0	0
Punting	No.	Yds	Avg	Lon	ng l	ln20	TB	Punting	No.	Yds	Avg	Loi	ng	In20	тв
-					-			David Shanahan	1	29	29.0	29		0	0
Punt Returns	No.		Yards	٦	ΓD	L	ong	Punt Returns	No.		Yards		TD	L	ong
Kick Returns	No.		Yards	٦	ΓD	L	ong	Kick Returns	No.		Yards		TD	L	ong
Tackles	UA-A	4	Total	ę	Sacks		TFL	Tackles	UA-A	۱	Total	:	Sacks		TFL
Nick Jackson	3-2		5		1.0		1.0	Keion White	2-1		3		0.0		1.0
Jonas Sanker	1-2		3		0.0		0.0	Clayton Powell-Lee	2-0		2		0.0		0.0
Aaron Faumui	1-1		2		0.0		0.0	KJ Wallace	1-1		2		0.0		0.0
Anthony Johnson	0-2		2		0.0		0.0	Ayinde Eley	1-0		1		0.0		0.0
Qtr Time Scoring F	Play														V-H
1st 06:51 GT - #20 L	-	37 yd ir	nterceptic	n retur	n (#88	G.Ste	wart kick r	missed), 00:30							0-6
1st 02:01 UVA - #5		•			•			,							7-6



R5

2nd Quarter

4-13 GT39 #43 D.Shanahan punt 40 yards to the UVA21.

4 plays, 14 yards, 02:18

Virginia drive starts at 14:43

- 1-10 UVA21 No Huddle-Shotgun #5 B.Armstrong pass incomplete short middle to #4 B.Kemp.
- 2-10 UVA21 No Huddle-Shotgun #5 B.Armstrong pass incomplete short left to #4 B.Kemp broken up by #88 Z.Biggers.
- 3-10 UVA21 No Huddle-Shotgun #5 B.Armstrong pass incomplete short right to #3 D.Wicks PENALTY GT Roughing The Passer (#32 X5 S.Yondjouen) 15 yards from UVA21 to UVA36, 1ST DOWN. NO PLAY.

3 plays, 15 yards, 00:21

1-10 UVA36 No Huddle-Shotgun #5 B.Armstrong pass intercepted by #7 Z.Walton at GT26 #7 Z.Walton return for loss of 8 yards to the GT18, End Of Play.

Georgia Tech drive starts at 14:22

- 1-10 GT18 No Huddle-Shotgun #3 H.Hall rush middle for 1 yard gain to the GT19 (#7 J.Jackson; #82 K.Butler).
- 2-9 GT19 No Huddle-Shotgun #3 H.Hall rush right for 4 yards gain to the GT23 (#20 J.Sanker; #82 K.Butler).
- No Huddle-Shotgun #10 J.Sims rush right for 5 yards gain to the GT28, out of bounds at GT28, 1ST DOWN. 3-5 GT23
- 1-10 GT28 No Huddle-Shotgun #10 J.Sims rush middle for 1 yard gain to the GT29 (#94 A.Faumui).
- GT29 No Huddle-Shotgun #3 H.Hall rush middle for 3 yards gain to the GT32 (#7 J.Jackson; #90 J.Carter). 2-9
- 3-6 GT32 No Huddle-Shotgun #10 J.Sims pass incomplete short left to #0 E.Jenkins.
- 4-6 GT32 #43 D.Shanahan punt 53 yards to the UVA15 fair catch by #4 B.Kemp at UVA15.
 - 6 plays, 14 yards, 02:35

Virginia drive starts at 11:47

- 1-10 UVA15 No Huddle-Shotgun #20 X.Brown rush middle for 0 yards to the UVA15 (#16 K.Wallace; #6 K.White) PENALTY UVA Personal Foul 7 yards from UVA15 to UVA08. NO PLAY.
- 1-17 UVA08 No Huddle-Shotgun #5 B.Armstrong pass complete short left to #19 K.Thompson for 5 yards to the UVA13 (#20 L.Brooks).
- 2-12 UVA13 No Huddle-Shotgun #5 B.Armstrong rush middle for 3 yards gain to the UVA16 (#1 C.Thomas).
- UVA16 No Huddle-Shotgun #5 B.Armstrong pass complete short left to #20 X.Brown for 2 yards loss to the UVA14 (#20 L.Brooks). 3-9
- 4-11 UVA14 #38 D.Sparks punt 48 yards to the GT38 #8 N.McCollum return 0 yards to the GT38 (#32 R.Walker Jr.) PENALTY GT Holding (#33 T.Meiguez) 10 yards from GT38 to GT28.
 - 3 plays, -1 yards, 02:23

Georgia Tech drive starts at 09:24

- No Huddle-Shotgun #10 J.Sims pass incomplete short middle to #1 L.Blackburn broken up by #3 A.Johnson. 1-10 GT28
- No Huddle-Shotgun #3 H.Hall rush middle for 4 yards loss to the GT24 (#18 M.Diatta). 2-10 GT28
- No Huddle-Shotgun #10 J.Sims pass incomplete short middle to #8 N.McCollum. 3-14 GT24
- 4-14 GT24 #43 D.Shanahan punt 45 yards to the UVA31 fair catch by #4 B.Kemp at UVA31.
 - 3 plays, -4 yards, 00:53

Virginia drive starts at 08:31

- 1-10 UVA31 No Huddle-Shotgun #2 P.Jones rush middle for 3 yards gain to the UVA34 (#2 A.Eley; #9 K.Kennard).
- UVA34 No Huddle-Shotgun #5 B.Armstrong pass complete deep left to #19 K.Thompson for 22 yards to the GT44 (#20 L.Brooks), 2-7 P6 1ST DOWN.
- 1-10 GT44 (07:45) No Huddle-Shotgun #5 B.Armstrong pass complete deep left to #3 D.Wicks for 44 yards to the GT00 TOUCHDOWN, P7 clock 07:24, 1ST DOWN.

3 plays, 69 yards, 01:07

#17 W.Bettridge kick attempt failed (H: #13 J.Rayman, LS: #45 A.Livingston) GT03 Virginia 13, Georgia Tech 6.

#40 B.Farrell kickoff 65 yards to the GT00, Touchback.

Georgia Tech drive starts at 07:24

- 1-10 GT25 PENALTY GT False Start 5 yards from GT25 to GT20. NO PLAY.
- No Huddle-Shotgun #15 Z.Gibson rush left for 1 yard gain to the GT21 (#7 J.Jackson). 1-15 GT20
- No Huddle-Shotgun #15 Z.Gibson pass incomplete short right to #8 N.McCollum broken up by #20 J.Sanker. 2-14 GT21
- 3-14 GT21 No Huddle-Shotgun #15 Z.Gibson pass complete deep middle to #3 H.Hall for 16 yards to the GT37 (#6 N.Jackson; #7 P6 J.Jackson), 1ST DOWN.
- 1-10 GT37 (06:25) No Huddle-Shotgun #15 Z.Gibson pass complete short right to #12 M.Rutherford for 6 yards to the GT43 (#82 K.Butler)
- 2-4 GT43 No Huddle-Shotgun #15 Z.Gibson sacked for loss of 4 yards to the GT39 (#15 C.Bennett, Jr.).
- GT39 3-8 No Huddle-Shotgun #15 Z.Gibson pass incomplete short right to #3 H.Hall.
- 4-8 GT39 #43 D.Shanahan punt 38 yards to the UVA23 #4 B.Kemp return 22 yards to the UVA45 (#67 J.Fusile). 6 plays, 14 yards, 02:48

Virginia drive starts at 04:36

- 1-10 UVA45 No Huddle-Shotgun #20 X.Brown rush left for 18 yards gain to the GT37 (#29 C.Powell-Lee), 1ST DOWN. **R8**
- No Huddle-Shotgun #20 X.Brown rush middle for 2 yards loss to the GT39 (#6 K.White). 1-10 GT37
- No Huddle-Shotgun #5 B.Armstrong rush middle for 7 yards gain to the GT32 (#43 N.Collins). 2-12 GT39
- 3-5 GT32 No Huddle-Shotgun #5 B.Armstrong rush left for 2 yards gain to the GT30 (#6 K.White).
- (02:13) Timeout by UVA
- 4-3 GT30 No Huddle-Shotgun #5 B.Armstrong pass complete short right to #3 D.Wicks for 6 yards to the GT24, End Of Play, 1ST Pg DOWN.
- 1-10 GT24 (02:05) No Huddle-Shotgun #2 P.Jones rush right for 2 yards loss to the GT26 (#1 C.Thomas).
- (01:32) Timeout by GT
- 2-12 GT26 No Huddle-Shotgun #5 B.Armstrong pass complete short right to #85 G.Misch for 4 yards to the GT22, out of bounds at GT22
- 3-8 GT22 No Huddle-Shotgun #5 B.Armstrong pass incomplete short left to #3 D.Wicks.
- #17 W.Bettridge field goal attempt from 39 yards NO GOOD (H: #13 J.Rayman, LS: #45 A.Livingston), clock 01:16. 4-8 GT22
 - 9 plays, 33 yards, 03:20

Georgia Tech drive starts at 01:16

No Huddle-Shotgun #15 Z.Gibson pass complete deep left to #8 N.McCollum for 25 yards to the GT47, out of bounds at P7 1-10 GT22 GT47, 1ST DOWN.





1-10	GT47	No Huddle-Shotgun #15 Z.Gibson rush right for 7 yards gain to the UVA46 (#15 C.Bennett, Jr.) PENALTY UVA Personal	X8
		Foul 15 yards from UVA46 to UVA31, 1ST DOWN.	
1-10	UVA31	No Huddle-Shotgun #15 Z.Gibson pass incomplete short right to #18 P.Harris.	
2-10	UVA31	No Huddle-Shotgun #15 Z.Gibson pass incomplete short right to #18 P.Harris.	
3-10	UVA31	(00:53) No Huddle-Shotgun #3 H.Hall rush left for 14 yards gain to the UVA17, out of bounds at UVA17, 1ST DOWN.	R9
1-10	UVA17	(00:47) No Huddle-Shotgun #15 Z.Gibson sacked for loss of 2 yards to the UVA19 (#18 M.Diatta).	
		(00:41) Timeout by GT.	
2-12	UVA19	No Huddle-Shotgun #15 Z.Gibson rush right for 11 yards gain to the UVA08 (#0 A.Clary).	
3-1	UVA08	No Huddle-Shotgun #15 Z.Gibson pass incomplete short left to #0 E.Jenkins.	
4-1	UVA08	#88 G.Stewart field goal attempt from 35 yards GOOD (H: #43 D.Shanahan, LS: #46 H.Freer), clock 00:24.	
		Virginia 13, Georgia Tech 9.	
		A player 70 yards 00:52	

9 plays, 70 yards, 00:52 #88 G.Stewart kickoff 62 yards to the UVA03 #6 D.Starling return 0 yards to the UVA03, End Of Play. Virginia drive starts at 00:24 1-10 UVA03 Kneel down by Virginia at UVA02 for loss of 1 yards. (00:13) Timeout by GT.

2-11 UVA02 No Huddle #5 B.Armstrong rush middle for 1 yard gain to the UVA03 (#6 K.White). 2 plays, 0 yards, 00:24

Time 1st Downs Conversions

		TIME		1310	OWIIS		COIIVE	51510115			
Summary	Score	Poss	R	Р	Х	Т	3rd	4td	Rushing	Passing	Penalties
Virginia	6	07:35	1	3	1	5	0-3	1-1	9-29	6-10-1-79	2-22
Georgia Tech	3	07:25	2	2	1	5	3-7	0-0	12-37	3-11-0-47	3-30





SECOND QUARTER									UVA				GT		
Score									6				3		
FIRST DOWNS									5				5		
RUSHES-YARDS (NET)								9-29				12-37	7	
PASSING YDS (NET)									79				47		
Passes Cmp-Att-Int									6-10-1				3-11-	C	
TOTAL OFFENSE PLA	YS-YA	RDS							19-108				23-84	ł	
Fumble Returns-Yards									0-0				0-0		
Punt Returns-Yards									1-22				1-0		
Kickoff Returns-Yards									1-0				0-0		
Interception Returns-Ya	ırds								0-0				18		
Punts (Number-Avg)									1-48.0				4-44.	C	
Fumbles-Lost									0-0				0-0		
Penalties-Yards									2-22				3-30		
Possession Time									07:35				07:25	5	
Third-Down Conversion	s								0 of 3				3 of 7	7	
Fourth-Down Conversio	ns								1 of 1				0 of ()	
Red-Zone Scores-Chan	ces								0-0				1-1		
		VIRG	INIA						GE		A TECH				
Rushing	No.	Gain	Loss	Net	TD	Lg	Avg	Rushing	No.	Gain	Loss	Net	TD	Lg	Av
Xavier Brown	2	18	2	16	0	18	8.0	Hassan Hall	5	22	4	18	0	14	3.6
Brennan Armstrong	4	13	0	13	0	7	3.2	Zach Gibson	5	19	6	13	0	11	2.6
Perris Jones	2	3	2	1	0	3	0.5	Jeff Sims	2	6	0	6	0	5	3.0
TEAM	1	0	1	-1	0	0	-1.0		-	Ũ	Ũ	0	Ū	Ū	0.0
Passing	C-A-	•		TD	Long	-	Sack	Passing	C-A-	I Y	ds 1	D	Lond	1	Sack
Brennan Armstrong	6-10-		79	1	44		0	Zach Gibson	3-8-0			0	25	,	2
Diennan Annstiong	0.10		75				U	Jeff Sims	0-3-0			0	0		0
Receiving	TAR	No.	Yards	YA	с т	D	Long	Receiving	TAR	No.	Yards	YA	С	TD	Long
Dontayvion Wicks	3	2	50	29) 1	1	44	Nate McCollum	3	1	25	3		0	25
Keytaon Thompson	2	2	27	7	()	22	Hassan Hall	2	1	16	12	2	0	16
Grant Misch	1	1	4	1			4	Malik Rutherford	1	1	6	10		0	6
Xavier Brown	1	1	-2	3	-		0	EJ Jenkins	2	0	0	0		0	0
Punting	No.	Yds	Avg	Lon		n20	TB	Punting	No.	Yds	Avg	Lon		In20	тв
Daniel Sparks	1	48	48.0	48	0	0	0	David Shanahan	4	176	44.0	53	-	1	0
Punt Returns	No.	-10	Yards		D		ong	Punt Returns	No.	170	Yards		D		ong
Billy Kemp	1		22		0		22	Nate McCollum	1		0		0		0
Kick Returns	No.		Yards		D		ong	Kick Returns	No.		Yards		D.		ong
Demick Starling	1		0		0		0								- 3
Tackles	UA-	A	Total		acks		TFL	Tackles	UA-	A	Total	S	acks		TFL
James Jackson	1-3		4		0.0		0.0	Keion White	3-()	3		0.0		1.0
	1-2		3		0.0		0.0	LaMiles Brooks	3-(3		0.0		1.0
Kameron Butler			2		1.0		1.0	Charlie Thomas	2-0		2		0.0		1.0
Kameron Butler Chico Bennett, Jr	2-0									•	-		5.0		
Chico Bennett, Jr.	2-0 2-0				10		20	Avinde Flev	0-1	L	1		0.0		00
	2-0		2		1.0		2.0	Ayinde Eley	0-1	l	1		0.0		0.0 V-H



R12

R13

3rd Quarter

#88 G.Stewart kickoff 65 yards to the UVA00 #6 D.Starling return 24 yards to the UVA24 (#26 R.Shelley; #40 T.Tatum) PENALTY UVA Holding 10 yards from UVA24 to UVA14.

Virginia drive starts at 14:54

- 1-10 UVA14 No Huddle-Shotgun #5 B.Armstrong rush middle for 11 yards gain to the UVA25, End Of Play, 1ST DOWN.
 1-10 UVA25 No Huddle-Shotgun #5 B.Armstrong pass complete deep left to #19 K.Thompson for 31 yards to the GT44 (#7 Z.Walton), 1ST DOWN, PENALTY UVA Illegal Block in Back 10 yards from GT44 to UVA46.
 1-10 UVA46 (14:11) No Huddle-Shotgun #2 P.Jones rush right for 1 yard loss to the UVA45 (#99 D.Douse).
 2-11 UVA45 No Huddle-Shotgun #5 B.Armstrong pass complete short middle to #85 G.Misch for 8 yards to the GT47 (#2 A.Eley; #20 L.Brooks).
- 3-3 GT47 No Huddle-Shotgun #5 B.Armstrong pass incomplete short right to #19 K.Thompson.
- 4-3 GT47 #38 D.Sparks punt 42 yards to the GT05.

5 plays, 39 yards, 02:21

Georgia Tech drive starts at 12:33

- 1-10 GT05 No Huddle-Shotgun #3 H.Hall rush middle for 1 yard gain to the GT06 (#90 J.Carter).
- 2-9 GT06 No Huddle-Shotgun #15 Z.Gibson pass incomplete short left to #0 E.Jenkins.
- 3-9 GT06 No Huddle-Shotgun #3 H.Hall rush middle for 5 yards gain to the GT11 (#7 J.Jackson; #9 C.King).
- 4-4 GT11 #43 D.Shanahan punt 49 yards to the UVA40 #4 B.Kemp return 9 yards to the UVA49 (#22 K.Edwards) PENALTY UVA
 - Illegal Block in Back 10 yards from UVA49 to UVA39.

3 plays, 6 yards, 01:24

Virginia drive starts at 11:09

- 1-10 UVA39 No Huddle-Shotgun #19 K.Thompson rush left for 5 yards gain to the UVA44, End Of Play.
- 2-5 UVA44 No Huddle-Shotgun #20 X.Brown rush left for 6 yards gain to the UVA50 (#6 K.White), 1ST DOWN.
- 1-10 UVA50 (10:30) No Huddle-Shotgun #5 B.Armstrong pass complete short left to #19 K.Thompson for 5 yards to the GT45 (#20 L.Brooks).
- 2-5 GT45 No Huddle-Shotgun #5 B.Armstrong pass incomplete short left to #3 D.Wicks.
- 3-5 GT45 No Huddle-Shotgun #5 B.Armstrong pass incomplete short middle to #4 B.Kemp.
- 4-5 GT45 #38 D.Sparks punt 41 yards to the GT04.
- 5 plays, 16 yards, 01:46

Georgia Tech drive starts at 09:23

- 1-10 GT04 No Huddle-Shotgun #4 D.Smith rush middle for 3 yards gain to the GT07 (#15 C.Bennett, Jr.).
- 2-7 GT07 No Huddle-Shotgun #4 D.Smith rush middle for 2 yards gain to the GT09 (#0 A.Clary; #15 C.Bennett, Jr.).
- 3-5 GT09 No Huddle-Shotgun #15 Z.Gibson rush middle for 0 yards to the GT09 fumbled by #15 Z.Gibson at GT05 recovered by UVA #6 N.Jackson at GT09, End Of Play.

3 plays, 5 yards, 01:04

- Virginia drive starts at 08:19 1-G GT09 No Huddle-Shotgun #2 P.Jones rush middle for 4 yards loss to the GT13 fumbled by #2 P.Jones at GT13 recovered by UVA #5 B.Armstrong at GT13, End Of Play.
- 2-G GT13 No Huddle-Shotgun #5 B.Armstrong pass complete short left to #19 K.Thompson for 7 yards to the GT06 (#0 M.Sims; #1 C.Thomas).
- 3-G GT06 PENALTY UVA False Start (#1 L.Davis Jr.) 5 yards from GT06 to GT11. NO PLAY.
- 3-G GT11 No Huddle-Shotgun #5 B.Armstrong pass incomplete short left to #1 L.Davis Jr...
- 4-G GT11 #17 W.Bettridge field goal attempt from 28 yards GOOD (H: #13 J.Rayman, LS: #45 A.Livingston), clock 06:21.

Virginia 16, Georgia Tech 9. 4 plays, -2 yards, 01:58

#40 B.Farrell kickoff 65 yards to the GT00, Touchback.

Georgia Tech drive starts at 06:21

- 1-10 GT25 No Huddle-Shotgun #15 Z.Gibson pass incomplete short right to #2 D.Leonard.
- 2-10 GT25 No Huddle-Shotgun #3 H.Hall rush middle for 3 yards gain to the GT28 (#7 J.Jackson; #10 B.Smiley III).
- 3-7 GT28 No Huddle-Shotgun #15 Z.Gibson pass incomplete short middle to #3 H.Hall.
- 4-7 GT28 #43 D.Shanahan punt 48 yards to the UVA24 #4 B.Kemp return 10 yards to the UVA34 (#22 K.Edwards; #6 D.McDuffie).
 - 3 plays, 3 yards, 00:56

Virginia drive starts at 05:25

- 1-10 UVA34 No Huddle-Shotgun #5 B.Armstrong rush left for 1 yard gain to the UVA35, out of bounds at UVA35.
- 2-9 UVA35 No Huddle-Shotgun #5 B.Armstrong rush middle for 11 yards gain to the UVA46 (#7 Z.Walton; #9 K.Kennard), 1ST DOWN.
- 1-10 UVA46 No Huddle-Shotgun #20 X.Brown rush left for 2 yards gain to the UVA48 (#2 A.Eley; #97 A.Stone).
- 2-8 UVA48 No Huddle-Shotgun #5 B.Armstrong pass complete deep left to #3 D.Wicks for 37 yards to the GT15, out of bounds at P14 GT15, 1ST DOWN.

8 plays, 54 yards, 03:08

- 1-10 GT15 PENALTY UVA False Start (#67 D.Devine) 5 yards from GT15 to GT20. NO PLAY.
- 1-15 GT20 No Huddle-Shotgun #5 B.Armstrong pass incomplete short left to #20 X.Brown.
- 2-15 GT20 No Huddle-Shotgun #5 B.Armstrong pass complete short right to #20 X.Brown for 8 yards to the GT12 (#1 C.Thomas).
- 3-7 GT12 No Huddle-Shotgun #5 B.Armstrong pass incomplete short left to #3 D.Wicks broken up by #7 Z.Walton.
- 4-7 GT12 #17 W.Bettridge field goal attempt from 29 yards NO GOOD blocked by #88 Z.Biggers (H: #13 J.Rayman, LS: #45 A.Livingston), clock 02:17, out of bounds at GT00.

Georgia Tech drive starts at 02:17

- 1-10 GT20 No Huddle #3 H.Hall rush middle for 2 yards gain to the GT22 (#30 S.Bracey; #94 A.Faumui).
- 2-8 GT22 No Huddle-Shotgun #15 Z.Gibson sacked for loss of 5 yards to the GT17 (#1 P.Akere, #15 C.Bennett, Jr.).
- 3-13 GT17 No Huddle-Shotgun #15 Z.Gibson pass incomplete short middle to #12 M.Rutherford.
- 4-13 GT17 #43 D.Shanahan punt 40 yards to the UVA43 #4 B.Kemp return 5 yards to the UVA48 (#15 S.Bryant).
 - 3 plays, -3 yards, 01:34

Virginia drive starts at 00:43

- 1-10 UVA48 No Huddle-Shotgun #5 B.Armstrong pass complete short left to #85 G.Misch for 8 yards to the GT44 (#16 K.Wallace)
- 2-2 GT44 No Huddle-Shotgun #20 X.Brown rush right for 10 yards gain to the GT34 (#20 L.Brooks; #29 C.Powell-Lee), 1ST DÓWN. R15





		Time		1st D	owns		Conve	ersions			
Summary	Score	Poss	R	Р	Х	Т	3rd	4td	Rushing	Passing	Penalties
Virginia	3	10:02	4	2	0	6	0-4	0-0	9-41	7-13-0-104	5-40
Georgia Tech	0	04:58	0	0	0	0	0-4	0-0	8-11	0-4-0-0	0-0





													Alle	luance	5. 2300
THIRD QUARTER									UVA				GT		
Score									3				0		
FIRST DOWNS									6				0		
RUSHES-YARDS (NE	T)								9-41				8-11		
PASSING YDS (NET)									104				0		
Passes Cmp-Att-Int									7-13-0				0-4-0)	
TOTAL OFFENSE PL	AYS-YA	RDS							22-145				12-1	1	
Fumble Returns-Yards									0-0				0-0		
Punt Returns-Yards									3-24				0-0		
Kickoff Returns-Yards									1-24				0-0		
Interception Returns-Y	ards								0-0				0-0		
Punts (Number-Avg)									2-41.5				3-45.	7	
Fumbles-Lost									1-0				1-1		
Penalties-Yards									5-40				0-0		
Possession Time									10:02				04:5	8	
Third-Down Conversior	ns								0 of 4				0 of	4	
Fourth-Down Conversion	ons								0 of 0				0 of	0	
Red-Zone Scores-Cha	nces								1-2				0-0		
		VIRG	iINIA						GE	ORGI	A TECH				
Rushing	No.	Gain	Loss	Net	TD	Lg	Avg	Rushing	No.	Gain	Loss	Net	TD	Lg	Av
Brennan Armstrong	3	23	0	23	0	11	7.7	Hassan Hall	4	11	0	11	0	5	2.
Xavier Brown	3	18	0	18	0	10	6.0	Dontae Smith	2	5	0	5	0	3	2.5
Keytaon Thompson	1	5	0	5	0	5	5.0	Zach Gibson	2	0	5	-5	0	0	-2.
Perris Jones	2	0	5	-5	0	0	-2.5								
Passing	C-A-	-1	Yds	TD	Lon	g	Sack	Passing	C-A-	I Y	′ds T	D	Lon	g	Sack
Brennan Armstrong	7-13-	-0	104	0	37		0	Zach Gibson	0-4-0)	0	0	0		1
Receiving	TAR	No.	Yards	S YA	AC	TD	Long	Receiving	TAR	No.	Yards	Y	AC	TD	Long
Keytaon Thompson	4	3	43	24	4	0	31	EJ Jenkins	1	0	0	()	0	0
Grant Misch	2	2	16	1:	2	0	8	Dylan Leonard	1	0	0	()	0	0
Dontayvion Wicks	3	1	37	6	6	0	37	Hassan Hall	1	0	0	()	0	0
Xavier Brown	2	1	8	1:	3	0	8	Malik Rutherford	1	0	0	()	0	0
Punting	No.	Yds	Avg	Lor	ng	In20	тв	Punting	No.	Yds	Avg	Loi	ng	In20	TE
Daniel Sparks	2	83	41.5	42	2	2	0	David Shanahan	3	137	45.7	49	9	0	0
Punt Returns	No.		Yards	-	TD	L	ong	Punt Returns	No.		Yards		TD	L	ong
Billy Kemp	3		24		0		10								
Kick Returns	No.		Yards	-	TD	L	ong	Kick Returns	No.		Yards		TD	L	ong
Demick Starling	1		24		0		24								
Tackles	UA-	Α	Total	\$	Sacks		TFL	Tackles	UA-	Α	Total	:	Sacks		TFL
Chico Bennett, Jr.	1-2)	3		0.5		0.5	LaMiles Brooks	1-2	2	3		0.0		0.0
Onico Dennett, or.															
	0-2		2		0.0		0.0	Ayinde Eley	0-2	2	2		0.0		0.0
James Jackson Aaron Faumui		2			0.0 0.0		0.0 0.0	Ayinde Eley Charlie Thomas	0-2 1-1		2 2		0.0 0.0		0.0 0.0

Qtr Time Scoring Play

3rd 06:21 UVA - #17 W.Bettridge 28 yd FG, 4--2, 01:58

V-Н 3-0





R17

4th Quarter

- 1-10 GT34 No Huddle-Shotgun #5 B.Armstrong pass incomplete short middle to #86 S.Wilson QB hurried by #2 A.Eley.
- 2-10 GT34 No Huddle-Shotgun #5 B.Armstrong pass complete short right to #85 G.Misch for 8 yards to the GT26 (#32 S.Yondjouen).
- 3-2 GT26 No Huddle-Shotgun #5 B.Armstrong pass complete short right to #20 X.Brown for 1 yard loss to the GT27 (#1 C.Thomas).
- 4-3 GT27 No Huddle-Shotgun #5 B.Armstrong pass incomplete short left to #19 K.Thompson broken up by #20 L.Brooks.

6 plays, 25 yards, 02:13

Georgia Tech drive starts at 13:30

- 1-10 GT27 No Huddle-Shotgun #15 Z.Gibson pass incomplete short right to #2 D.Leonard broken up by #20 J.Sanker.
- 2-10 GT27 No Huddle-Shotgun #4 D.Smith rush middle for 4 yards gain to the GT31 (#19 O.Agunloye).
- 3-6 GT31 No Huddle-Shotgun #15 Z.Gibson sacked for loss of 10 yards to the GT21 (#15 C.Bennett, Jr., #1 P.Akere).
- 4-16 GT21 #43 D.Shanahan punt 55 yards to the UVA24.
 - 3 plays, -6 yards, 01:38

Virginia drive starts at 11:52

- 1-10 UVA24 No Huddle-Shotgun #5 B.Armstrong pass complete deep middle to #3 D.Wicks for 12 yards to the UVA36 (#2 A.Eley), 1ST P16 DOWN.
- 1-10 UVA36 No Huddle-Shotgun #20 X.Brown rush right for 5 yards gain (5) to the UVA41 (#88 Z.Biggers; #20 L.Brooks) PENALTY UVA Holding 10 yards from UVA41 to UVA31.
- 1-15 UVA31 No Huddle-Shotgun #5 B.Armstrong rush middle for 5 yards gain to the UVA36, End Of Play.
- 2-10 UVA36 No Huddle-Shotgun #20 X.Brown rush middle for 1 yard gain to the UVA37 (#9 K.Kennard).
- 3-9 UVA37 No Huddle-Shotgun #5 B.Armstrong pass incomplete short right to #1 L.Davis Jr..
- 4-9 UVA37 #38 D.Sparks punt 0 yards to the UVA37 blocked by #21 D.Gordon recovered by UVA #30 S.Bracey at UVA37 No Huddle #30 S.Bracey rush middle for 1 yard loss to the UVA36 fumbled by #30 S.Bracey at UVA33 forced by #22 K.Edwards recovered by GT #18 A.Harvey at UVA36, End Of Play.
 6 plays, 12 yards, 02:12

Georgia Tech drive starts at 09:40

- 1-10 UVA36 No Huddle-Shotgun #15 Z.Gibson pass incomplete short middle to #1 L.Blackburn.
- 2-10 UVA36 No Huddle-Shotgun #15 Z.Gibson pass incomplete short right to #11 R.King broken up by #23 F.Cypress II.
- 3-10 UVA36 No Huddle-Shotgun #15 Z.Gibson sacked for loss of 6 yards to the UVA42 (#94 A.Faumui, #82 K.Butler).
- 4-16 UVA42 #43 D.Shanahan punt 33 yards to the UVA09.

3 plays, -6 yards, 01:22

Virginia drive starts at 08:18

- 1-10 UVA09 No Huddle-Shotgun #20 X.Brown rush right for 0 yards to the UVA09 (#8 M.Scott; #1 C.Thomas).
- 2-10 UVA09 No Huddle-Shotgun #5 B.Armstrong rush middle for 43 yards gain to the GT48 (#0 M.Sims), 1ST DOWN.
- 1-10 GT48 (07:19) No Huddle #20 X.Brown rush right for 1 yard gain to the GT47 (#88 Z.Biggers).
- 2-9 GT47 No Huddle #5 B.Armstrong rush middle for 4 yards gain to the GT43 (#1 C.Thomas).
- 3-5 GT43 No Huddle #5 B.Armstrong pass incomplete short middle to #44 S.Wood Jr. broken up by #20 L.Brooks.
- 4-5 GT43 #38 D.Sparks punt 36 yards to the GT07.

5 plays, 48 yards, 03:00

Georgia Tech drive starts at 05:18

- 1-10 GT07 No Huddle-Shotgun #15 Z.Gibson pass complete short right to #3 H.Hall for 5 yards to the GT12 (#23 F.Cypress II).
- 2-5 GT12 No Huddle-Shotgun #15 Z.Gibson pass incomplete short right to #8 N.McCollum.
- 3-5 GT12 No Huddle-Shotgun #15 Z.Gibson sacked for loss of 9 yards to the GT03 (#1 P.Akere).
- 4-14 GT03 #43 D.Shanahan punt 43 yards to the GT46, out of bounds at GT46 PENALTY UVA Leaping (#1 P.Akere) 15 yards from X10 GT03 to GT18, 1ST DOWN. NO PLAY.
- 1-10 GT18 No Huddle-Shotgun #15 Z.Gibson pass complete short right to #7 M.Carter for 4 yards to the GT22 (#9 C.King).
- 2-6 GT22 No Huddle-Shotgun #15 Z.Gibson pass complete deep right to #7 M.Carter for 12 yards to the GT34 (#0 A.Clary), 1ST P11 DOWN.
- 1-10 GT34 (03:16) No Huddle-Shotgun #15 Z.Gibson pass incomplete short right to #7 M.Carter.
- 2-10 GT34 No Huddle-Shotgun #15 Z.Gibson pass complete short right to #8 N.McCollum for 6 yards to the GT40 (#20 J.Sanker). #20 J.Sanker injured on the play.
- 3-4 GT40 No Huddle-Shotgun #15 Z.Gibson pass incomplete short right to #1 L.Blackburn PENALTY GT Face Mask offsetting UVA Holding offsetting. NO PLAY.
- 3-4 GT40 No Huddle-Shotgun #15 Z.Gibson pass complete short middle to #8 N.McCollum for 9 yards to the GT49 (#3 A.Johnson), P12 1ST DOWN.
- 1-10 GT49 No Huddle-Shotgun #15 Z.Gibson pass complete short right to #2 D.Leonard for 0 yards to the GT49 (#0 A.Clary) PENALTY GT Illegal Touch-Pass (#2 D.Leonard).
- 2-10 GT49 No Huddle-Shotgun #3 H.Hall rush right for 8 yards gain to the UVA43 (#9 C.King).
- 3-2 UVA43 No Huddle-Shotgun #15 Z.Gibson sacked for loss of 9 yards to the GT48 (#6 N.Jackson).
- (01:50) Timeout by GT.
- 4-11 GT48 No Huddle-Shotgun #15 Z.Gibson pass incomplete short middle to #7 M.Carter broken up by #23 F.Cypress II.

11 plays, 41 yards, 03:32

Virginia drive starts at 01:46

1-10 GT48 No Huddle #20 X.Brown rush middle for 3 yards gain to the GT45 (#32 S.Yondjouen).

- (01:40) Timeout by GT
- 2-7 GT45 No Huddle-Shotgun #5 B.Armstrong rush left for 3 yards gain to the GT42 (#1 C.Thomas).
- (01:35) Timeout by GT
- 3-4 GT42 No Huddle-Shotgun #5 B.Armstrong rush right for 1 yard loss to the GT43 (#2 A.Eley; #20 L.Brooks).
- 4-5 GT43 PENALTY UVA Delay Of Game 5 yards from GT43 to GT48. NO PLAY.
- 4-10 GT48 #38 D.Sparks punt 48 yards to the GT00, Touchback. 3 plays, 0 yards, 01:10

Georgia Tech drive starts at 00:36

- 1-10 GT20 No Huddle-Shotgun #15 Z.Gibson pass complete deep middle to #3 H.Hall for 11 yards to the GT31 (#94 A.Faumui), 1ST P13 DOWN.
- 1-10 GT31 No Huddle-Shotgun #15 Z.Gibson pass complete short right to #3 H.Hall for 5 yards to the GT36 (#6 N.Jackson).
- 2-5 GT36 No Huddle-Shotgun #15 Z.Gibson rush left for 1 yard gain to the GT37, End Of Play.





3 plays, 17 yards, 00:36

		Time		1st D	owns		Conve	ersions			
Summary	Score	Poss	R	Р	Х	Т	3rd	4td	Rushing	Passing	Penalties
Virginia	0	07:52	1	1	0	2	0-4	0-2	11-63	3-7-0-19	3-30
Georgia Tech	0	07:08	0	3	1	4	1-5	0-1	721	7-13-0-52	1-0





FOURTH QUARTER									UVA				GT		
Score									0				0		
FIRST DOWNS									2				4		
RUSHES-YARDS (NE	ET)								11-63				72	1	
PASSING YDS (NET))								19				52		
Passes Cmp-Att-Int									3-7-0				7-13-	0	
TOTAL OFFENSE PL	AYS-YA	RDS							18-82				20-3	1	
Fumble Returns-Yards	5								0-0				0-0		
Punt Returns-Yards									0-0				0-0		
Kickoff Returns-Yards	;								0-0				0-0		
Interception Returns-Y	ards								0-0				0-0		
Punts (Number-Avg)									3-28.0				2-44.	0	
Fumbles-Lost									1-1				0-0		
Penalties-Yards									3-30				1-0		
Possession Time									07:52				07:0	В	
Third-Down Conversio	ns								0 of 4				1 of	5	
Fourth-Down Conversi	ions								0 of 2				0 of	1	
Red-Zone Scores-Cha	inces								0-0				0-0		
		VIRGI	NIA						G	EORG	IA TECH	ł			
Rushing	No.	Gain	Loss	Net	TD	Lg	Avg	Rushing	No.	Gain	Loss	Net	TD	Lg	Avg
Brennan Armstrong	5	55	1	54	0	43	10.8	Hassan Hall	1	8	0	8	0	8	8.0
Xavier Brown	5	10	0	10	0	5	2.0	Dontae Smith	1	4	0	4	0	4	4.0
Stevie Bracey	1	0	1	-1	0	0	-1.0	Zach Gibson	5	1	34	-33	0	1	-6.6
Passing	C-A-I	Y	ds 1	D	Long	1	Sack	Passing	C-	A-I	Yds	TD	Lon	g	Sack
Brennan Armstrong	3-7-0	1	19	0	12		0	Zach Gibson	7-1	13-0	52	0	12		4
Receiving	TAR	No.	Yards	YA	C	TD	Long	Receiving	TAF	R No.	Yards	s YA	AC	TD	Long
Dontayvion Wicks	1	1	12	8	3	0	12	Hassan Hall	3	3	21	1	9	0	11

0							0
Dontayvion Wicks	1	1	12	8	0	12	Hassan Hall
Grant Misch	1	1	8	5	0	8	Malachi Carter
Xavier Brown	1	1	-1	2	0	0	Nate McCollum
Sean Wilson	1	0	0	0	0	0	Leo Blackburn
Punting	No.	Yds	Avg	Long	In20	тв	Punting
Daniel Sparks	2	84	42.0	48	1	1	David Shanahan
TEAM	1	0	0.0	0	0	0	
Punt Returns	No.		Yards	TD	L	ong	Punt Returns
Kick Returns	No.		Yards	TD	L	ong	Kick Returns
Tackles	UA-	A	Total	Sack	s	TFL	Tackles
Aaron Faumui	1-1		2	0.5		0.5	Charlie Thomas
Coen King	2-0		2	0.0		0.0	Ayinde Eley
Nick Jackson	2-0		2	1.0		1.0	LaMiles Brooks
Paul Akere	1-1		2	1.5		1.5	Sylvain Yondjouen
Qtr Time Scoring I	Play						

Malachi Carter	4	2	16	21	0	12
Nate McCollum	3	2	15	5	0	9
Leo Blackburn	1	0	0	0	0	0
Punting	No.	Yds	Avg	Long	In20	тв
David Shanahan	2	88	44.0	55	1	0
Punt Returns	No.		Yards	TD	Le	ong
Punt Returns Kick Returns	No. No.		Yards Yards	TD TD		ong ong
		A			L	•
Kick Returns	No.		Yards	TD	L	ong
Kick Returns Tackles	No. UA-		Yards Total	TD	L	ong TFL

2

0.0

0.0 **V-H**

2-0





SCORE BY QUARTERS

Team	1st	2nd	3rd	4th	OT1	OT2	OT3	OT4	Total
Miami (FL)	0	3	0	3	3	3	0	2	14
Virginia	0	0	3	3	3	3	0	0	12

SCORING SUMMARY

Qtr	Time	Scoring Play	V-H
2nd	00:00	MIA - #30 A.Borregales 38 yd FG, 6-35, 01:45	3-0
3rd	10:42	UVA - #17 W.Bettridge 27 yd FG, 8-66, 04:18	3-3
4th	12:11	UVA - #17 W.Bettridge 24 yd FG, 10-59, 04:06	3-6
4th	00:00	MIA - #30 A.Borregales 20 yd FG, 13-53, 05:29	6-6
OT1	00:00	MIA - #30 A.Borregales 42 yd FG, 3-0	9-6
OT1	00:00	UVA - #17 W.Bettridge 41 yd FG, 4-1	9-9
OT2	00:00	UVA - #17 W.Bettridge 41 yd FG, 4-1	9-12
OT2	00:00	MIA - #30 A.Borregales 37 yd FG, 4-6	12-12
OT4	00:00	MIA - #13 J.Garcia rush	14-12

TIME DETAILS

Kickoff time: 12:33 PM End of Game: 04:04 PM Total elapsed: 03:30

OFFICIALS

Referee: Jeff Flanagan Umpire: Michael Wooten Linesman: Matthew Fitzgerald Line judge: Kirk Lewis Back judge: Michael Griffith Field judge: Wayne Rundell Side judge: Christopher Bynum Center judge: Art Brown Replay Official: Thomas Considine

WEATHER

Weather: Sunny





MIAMI (FL)

RUSHING		No.	Gain	Loss	Net	TD	Lg	Avg
Henry Parrish Jr.		24	115	2	113	0	18	3 4.7
Jacurri Brown		5	28	0	28	0	12	2 5.6
Lucious Stanley		3	18	0	18	0	12	6.0
Romello Brinson		1	0	3	-3	0	0	-3.0
Jake Garcia		5	7	16	-9	0	4	-1.8
Te	otals:	38	168	21	147	0	18	3.9
PASSING		C-	A-I	Yds	TD	Lor	ng	Sack
Jake Garcia		15-	31-0	125	0	23	3	2
Jacurri Brown		0-	1-0	0	0	0		0
Romello Brinson		0-	0-0	0	0	0		1
1	Totals:	15-	32-0	125	0	23	3	3
RECEIVING		TAF	No.	Yard	s YA	C .	TD	Long
Colbie Young		8	5	46	1	7	0	23
Will Mallory		4	3	22	(3	0	8
Brashard Smith		7	2	16	ţ	5	0	12
Xavier Restrepo		2	1	11	:	3	0	11
Frank Ladson Jr.		2	1	10	ţ	5	0	10
Jacolby George		1	1	9		7	0	9
Key'Shawn Smith		6	1	7		1	0	7
Henry Parrish Jr.		2	1	4	2	2	0	4
	Totals:	32	15	125		6	0	23

PUNTING			No.	Yds	ł	Avg	Lo	ng	In20)	тв
Lou Hedley			8	308	З	8.5	4	В	5		1
	Tot	als:	8	308	3	8.5	4	B	5		1
RETURNS		Pun	t		Kic	koff		Intercept			
	No	Yds	s Lg	No	Y	ds	Lg	No	Yc	ls	Lg
Jacolby George	3	49	18	0		0	0	0	C		0
Brashard Smith	0	0	0	2	Ę	54	34	0	C)	0
Totals:	3	49	18	2	Ę	54	34	0	C		0
FIELD GOALS		•	Qtr	-	Tin	ne	Di	st	R	esi	ult
Andres Borregales			2nd	(00:	00	3	8	G	00	DD
Andres Borregales			4th	(00:	00	2	0	G	00	DD
Andres Borregales			OT1	(00:	00	4	2	G	00	DD
Andres Borregales			OT2	2 (00:	00	3	7	G	00	DD
KICKOFFS			No.	Ya	rd	S	Avg		ΤВ		ОВ
Andres Borregales			1	6	65		65.0)	1		0
ALL-PURPOSE			Rush	Rc	v	KR	P	R	IR	Т	otal
Henry Parrish Jr.			113	4		0	C)	0	1	17
Brashard Smith			0	16	6	54	C)	0		70
Jacolby George			0	9		0	4	9	0		58
Colbie Young			0	46	3	0	C)	0		46
FUMBLES							-				

Miami (FL) - Jake Garcia 1-0

Virginia - None

VIRGINIA

RUSHING			No.	Ga	in	Loss	Ne	et '	TD	Lç	Avg
Brennan Armstrong			20	9	1	24	67	7	0	20	3.4
Perris Jones			7	33	3	5	28	3	0	13	4.0
Mike Hollins			2	16	6	0	16	6	0	14	8.0
Xavier Brown			4	9)	1	8		0	6	2.0
	Tota	ls:	33	14	9	30	11	9	0	20	3.6
PASSING			C	-A-I		Yds	ТС	`	Lor	na	Sack
Brennan Armstrong				25-	0	208	0	, 	64	-	5
Keytaon Thompson				-1-0		200	0		0	_	0
Reytaon mompson	Tot	als:	-	-26-		208	0		64		5
	101	ais.	15	20-	0	200	U	I	0-	•	5
RECEIVING			TAF	R	No.	Yard	s	YA		ΓD	Long
Keytaon Thompson			7		5	41		9		0	30
Billy Kemp			5		5	28		18		0	15
Mike Hollins			1		1	64		67		0	64
Lavel Davis Jr.			3		1	47		4		0	47
Dontayvion Wicks			4		1	14		1		0	14
Sackett Wood Jr.			1		1	9		2		0	9
Xavier Brown			1		1	5		10		0	5
Sean Wilson			1		0	0		0		0	0
Grant Misch			3		0	0		0		0	0
	Tot	als:	26		15	208	;	111		0	64
PUNTING			No.	Y	′ds	Avg	L	.on	g	In20) TB
Daniel Sparks			6	2	261	43.5		51		1	0
	Tot	als:	6	2	261	43.5	;	51		1	0
RETURNS		Pu	nt		I	Kicko	ff		I	nter	cept
	No	Yd	,	,	No	Yds	Lç	,	No	Yd	
Ethan Davies	1	2			0	0	0		0	0	-
Totals:	1	2	2		0	0	0		0	0	0
FIELD GOALS			Q	tr	-	Time		Dis	t	R	esult
Will Bettridge			3r	ď	-	10:42		27		G	OOD
Will Bettridge			4t	h	-	12:11		24		G	OOD
Will Bettridge			0	Г1	(00:00		41		G	OOD
Will Bettridge			0	Г2	(00:00		41		G	OOD
KICKOFFS			No		Ya	rds	A	vg	٦	ГВ	OB
			3		1	94	64	1.7		1	0
Brendan Farrell			-			-	-				
Brendan Farrell ALL-PURPOSE			Rus	sh	Rc			PR	1	R	Total
						v Kl 4 0	2		-	R 0	Total 80

0

0

47

41 0

0

0

0

0

0

47

41



Lavel Davis Jr.

Keytaon Thompson



FULL GAME	MIA	UVA
FIRST DOWNS	17	14
Rushing	8	7
Passing	8	6
Penalty	1	1
NET YARDS RUSHING	147	119
Rushing Attempts	38	33
Average Per Rush	3.9	3.6
Rushing Touchdowns	0	0
Yards Gained Rushing	168	149
Yards Lost Rushing	21	30
NET YARDS PASSING	125	208
Completions-Attempts-Int	15-32-0	15-26-0
Average Per Attempt	3.9	8.0
Average Per Completion	8.3	13.9
Passing Touchdowns	0	0
TOTAL OFFENSE YARDS	272	327
Total offense plays	70	59
Average Gain Per Play	3.9	5.5
Fumbles: Number-Lost	1-0	0-0
Penalties: Number-Yards	5-22	6-50
PUNTS-YARDS	8-308	6-261
Average Yards Per Punt	38.5	43.5
Net Yards Per Punt	35.8	35.3
Inside 20	5	1
50+ Yards	0	1
Touchbacks	1	0
Fair catch	5	2
KICKOFF-YARDS	1-65	3-194
Average Yards Per Kickoff	65.0	64.7
Net Yards Per Kickoff	40	38.3
Touchbacks	1	1
Fair Catch Yards	0	0
Punt returns: Number-Yards-TD	3-49-0	1-2-0
Average Per Return	16.3	2.0
Kickoff returns: Number-Yds-TD	2-54-0	0-0-0
Average Per Return	27.0	0.0
Interceptions: Number-Yds-TD	0-0-0	0-0-0
Fumble Returns: Number-Yds-TD	0-0-0	0-0-0
Miscellaneous Yards		0-0-0
	0	
Possession Time	32:42	27:18
1st Quarter	10:18	04:42
2nd Quarter	07:26	07:34
3rd Quarter	05:17	09:43
4th Quarter	09:41	05:19
Third-Down Conversions	5-17	5-16
Fourth-Down Conversions	0-0	0-1
Red-Zone Scores-Chances	3-3	3-4
Touchdowns	0-3	0-4
Field goals	3-3	3-4
Sacks By: Number-Yards	5-23	3-19
PAT Kicks	0-0	0-0
2Pts Conversions	1-2	0-2
Field Goals	4-4	4-4
Points off Turnover	0	0





FULL GAME MIAMI (FL)

#	Name		Solo	Ast	Total	Sacks-Yds	TFL-Yds	FF	FR-Yds	Int-Yds	BrUp	Blks	QBH
45	Mitchell Agude		3	4	7	0.5-5	1.0-6	0	0-0	0-0	0	0	0
40	Caleb Johnson		5	1	6	0.0-0	2.0-5	0	0-0	0-0	0	0	0
56	Leonard Taylor		3	3	6	1.5-9	4.0-20	0	0-0	0-0	0	0	0
24	Kamren Kinchens		5	0	5	0.0-0	0.0-0	0	0-0	0-0	2	0	0
12	Jahfari Harvey		3	1	4	1.0-0	2.0-1	0	0-0	0-0	0	0	0
11	Corey Flagg, Jr.		3	1	4	0.0-0	0.0-0	0	0-0	0-0	1	0	0
7	Al Blades, Jr.		3	0	3	0.0-0	0.0-0	0	0-0	0-0	0	0	0
81	Jared Harrison-Hunte		3	0	3	1.0-7	1.0-7	0	0-0	0-0	0	0	0
23	Te'Cory Couch		2	1	3	0.0-0	0.0-0	0	0-0	0-0	0	0	0
15	Avantae Williams		2	0	2	0.0-0	0.0-0	0	0-0	0-0	0	0	0
6	Darrell Jackson		1	1	2	0.0-0	0.0-0	0	0-0	0-0	0	0	0
32	Nyjalik Kelly		1	0	1	1.0-2	1.0-2	0	0-0	0-0	0	0	0
31	Wesley Bissainthe		1	0	1	0.0-0	0.0-0	0	0-0	0-0	0	0	0
2	Tyrique Stevenson		1	0	1	0.0-0	0.0-0	0	0-0	0-0	2	0	0
8	DJ Ivey		1	0	1	0.0-0	0.0-0	0	0-0	0-0	1	0	0
34	Ryan Ragone		1	0	1	0.0-0	0.0-0	0	0-0	0-0	0	0	0
44	Antonio Moultrie		0	1	1	0.0-0	0.0-0	0	0-0	0-0	0	0	0
99	Elijah Roberts		0	1	1	0.0-0	0.0-0	0	0-0	0-0	0	0	0
		Totals	38	14	52	5.0-23	11.0-41	0	0-0	0-0	6	0	0
VIR	GINIA												

#	Name	Solo	Ast	Total	Sacks-Yds	TFL-Yds	FF	FR-Yds	Int-Yds	BrUp	Blks	QBH
6	Nick Jackson	4	10	14	0.0-0	0.5-1	0	0-0	0-0	1	0	0
9	Coen King	9	4	13	0.0-0	0.0-0	0	0-0	0-0	1	0	0
7	James Jackson	4	2	6	0.0-0	0.0-0	0	0-0	0-0	1	0	0
20	Jonas Sanker	3	3	6	0.0-0	0.5-0	0	0-0	0-0	0	0	0
0	Antonio Clary	2	4	6	1.0-3	1.0-3	0	0-0	0-0	0	0	0
94	Aaron Faumui	2	3	5	0.5-4	1.5-6	0	0-0	0-0	0	0	1
30	Stevie Bracey	2	3	5	0.0-0	0.0-0	0	0-0	0-0	0	0	0
82	Kameron Butler	0	4	4	0.5-3	0.5-3	0	0-0	0-0	0	0	0
3	Anthony Johnson	3	0	3	0.0-0	0.0-0	0	0-0	0-0	2	0	0
15	Chico Bennett, Jr.	1	2	3	1.0-9	1.0-9	1	0-0	0-0	0	0	3
1	Paul Akere	0	3	3	0.0-0	0.0-0	0	0-0	0-0	0	0	0
29	Dave Herard	2	0	2	0.0-0	0.0-0	0	0-0	0-0	0	0	0
23	Fentrell Cypress II	1	1	2	0.0-0	0.0-0	0	0-0	0-0	2	0	0
90	Jahmeer Carter	1	1	2	0.0-0	0.0-0	0	0-0	0-0	0	0	0
19	Olasunkonmi Agunloye	1	0	1	0.0-0	0.0-0	0	0-0	0-0	0	0	0
91	Jack Camper	0	1	1	0.0-0	0.0-0	0	0-0	0-0	0	0	0
10	Ben Smiley III	0	1	1	0.0-0	0.0-0	0	0-0	0-0	0	0	0
88	Karson Gay	0	1	1	0.0-0	0.0-0	0	0-0	0-0	0	0	0
2	Perris Jones	0	1	1	0.0-0	0.0-0	0	0-0	0-0	0	0	0
	Totals	35	44	79	3.0-19	5.0-22	1	0-0	0-0	7	0	4





MIAMI (FL)

Pos	##	OFFENSE	Pos	##	OFFENSE
WR	12	Smith, Brashard	RB	2	Jones, Perris
QB	13	Garcia, Jake	WR	3	Wicks, Dontayvion
WR	15	George, Jacolby	QB	5	Armstrong, Brennan
WR	5	Smith, Key'Shawn	OL	51	Furnish, Ty
OL	51	Scaife, Jr., DJ	OL	65	Leech, Jonathan
OL	53	Clark, Jakai	OL	67	Devine, Derek
OL	73	Cooper, Anez	OL	68	Taylor, Logan
OL	74	Campbell, Jr., John	OL	77	Josey, Noah
WR	8	Ladson Jr., Frank	TE	85	Misch, Grant
TE	85	Mallory, Will	WR	86	Wilson, Sean
WR	88	Young, Colbie	WR	99	Thompson, Keytaon
Pos	##	DEFENSE	Pos	##	DEFENSE
LB	11	Flagg, Jr., Corey	DB	0	Clary, Antonio
DB	2	Stevenson, Tyrique	LB	15	Bennett, Jr., Chico
DB	23	Couch, Te'Cory	DB	20	Sanker, Jonas
DB	24	Kinchens, Kamren	DB	23	Cypress II, Fentrell
LB	40	Johnson, Caleb	DB	3	Johnson, Anthony
LB	45	Agude, Mitchell	LB	6	Jackson, Nick
				-	
DL	56	Taylor, Leonard	LB	7	Jackson, James
	56 6	Taylor, Leonard Jackson, Darrell	DL	7 82	Jackson, James Butler, Kameron
DL					,
DL DL DB DB	6	Jackson, Darrell	DL	82	Butler, Kameron

VIRGINIA

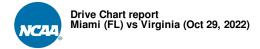
Miami (FL)

0-Brinson, Romello, 11-Brown, Jacurri, 12-Harvey, Jahfari, 13-Williams, Chantz, 15-Williams, Avantae, 16-Curtis, Malik, 18-Brantley, Kahlil, 21-Parrish Jr., Henry, 24-Stanley, Lucious, 25-Washington, Keshawn, 27-Balom, Brian, 29-Dunson, Isaiah, 3-Frierson, Gilbert, 30-Borregales, Andres, 31-Bissainthe, Wesley, 32-Kelly, Nyjalik, 34-Ragone, Ryan, 4-Smith, Keontra, 44-Moultrie, Antonio, 49-Napper, Mason, 53-Peterson, Lucas, 55-Lichtenstein, Jacob, 58-James, Clay, 64-Rivers, Jalen, 7-Restrepo, Xavier, 72-Washington, Chris, 80-Arroyo, Elijah, 81-Harrison-Hunte, Jared, 82-Horton, Isaiah, 86-Potter, Fred, 91-Miller, Jordan, 94-Hedley, Lou, 99-Roberts, Elijah

Virginia

1-Davis Jr., Lavel, 1-Akere, Paul, 10-Smiley III, Ben, 13-Rayman, Jared, 16-Woolfolk, Jay, 16-McDonald, Trey, 17-Bettridge, Will, 18-Diatta, Michael, 19-Agunloye, Olasunkonmi, 20-Brown, Xavier, 22-Gaines, Elijah, 26-Davies, Ethan, 29-Herard, Dave, 30-Bracey, Stevie, 31-Gaffney, Micah, 38-Sparks, Daniel, 4-Kemp, Billy, 40-Farrell, Brendan, 44-Wood Jr., Sackett, 45-Livingston, Aidan, 49-McCarron, Josh, 5-Chalmers, Chayce, 51-Attaway, Ryan, 6-Starling, Demick, 7-Hollins, Mike, 71-Teter, Zachary, 76-Flores, John Paul, 78-Johnson III, Jestus, 8-Bratton, Darrius, 81-Witmer, Jack, 88-Gay, Karson, 91-Camper, Jack, 93-Horton, Jonathan





MIAMI (FL)

			Drive Starte	ed		Drive Ended Consumed		ned	
Team	Qtr	Spot	Time	Obtained	Spot	Time	How lost	PI - Yds	TOP
MIA	1st	MIA35	15:00	Kickoff	MIA47	12:40	Punt	5 - 12	02:20
MIA		MIA20	10:17	Punt	MIA33	06:57	Punt	6 - 13	03:20
AIM		MIA25	04:48	Punt	UVA37	00:10	Punt	9 - 38	04:38
MIA	2nd	MIA49	14:04	Punt	UVA43	13:31	Punt	3 - 8	00:33
AIM		MIA14	08:49	Punt	MIA49	03:41	Punt	8 - 35	05:08
AIM		MIA45	01:45	Punt	UVA20	00:00	*FIELD GOAL	6 - 35	01:45
AIM	3rd	MIA25	10:42	Kickoff	MIA47	08:01	Punt	6 - 22	02:4
AIM		MIA01	03:53	Downs	MIA24	01:17	Punt	4 - 23	02:36
MIA	4th	MIA20	12:11	Kickoff	MIA47	07:59	Punt	7 - 27	04:12
MIA		MIA45	05:29	Punt	UVA02	00:00	*FIELD GOAL	13 - 53	05:29
MIA	OT1	UVA24	00:00	Kickoff	UVA24	00:00	*FIELD GOAL	3 - 0	00:00
MIA	OT2	UVA25	00:00	Kickoff	UVA19	00:00	*FIELD GOAL	4 - 6	00:00

Miami (FL)	Q1	Q2	Q3	Q4	OT1	OT2	H1	H2	ОТ	Total
Time of possession	10:18	07:26	05:17	09:41	00:00	00:00	17:44	14:58	00:00	32:42
3rd down conversions	2-5	1-4	1-3	1-3	0-1	0-1	3-9	2-6	0-2	5-17
Average field position	MIA27	MIA36	MIA13	MIA33			MIA31	MIA23		MIA28
4th down conversions	0-0	0-0	0-0	0-0	0-0	0-0	0-0	0-0	0-0	0-0

VIRGINIA

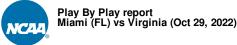
			Drive St	tarted			Drive	e Ended			Consur	ned
Team	Qtr	Spot	Time	Obt	ained	Spot	Time		How lost	. I	PI - Yds	TOP
UVA	1st	UVA18	12:40	Р	unt	UVA40	10:17		Punt		6 - 22	02:23
UVA		UVA21	06:57	P	unt	UVA30	04:48		Punt		3 - 9	02:09
UVA		UVA20	00:10	Р	unt	UVA18	14:04		Punt		32	01:06
UVA	2nd	UVA08	13:31	P	unt	MIA49	08:49		Punt		8 - 43	04:42
UVA		UVA17	03:41	Р	unt	UVA26	01:45		Punt		3 - 9	01:56
UVA	3rd	UVA25	15:00	Kie	ckoff	MIA09	10:42	*	FIELD GOAL		8 - 66	04:18
UVA		UVA17	08:01	P	unt	MIA01	03:53		Downs		9 - 82	04:08
UVA		UVA35	01:17	P	unt	MIA06	12:11	*	FIELD GOAL		10 - 59	04:06
UVA	4th	UVA11	07:59	P	unt	UVA25	05:29		Punt		5 - 14	02:30
UVA	OT1	MIA25	00:00	Kie	ckoff	MIA24	00:00	*	FIELD GOAL		4 - 1	00:00
UVA	OT2	MIA25	00:00	Kid	ckoff	MIA24	00:00	*	FIELD GOAL		4 - 1	00:00
Virginia			Q1	Q2	Q3	Q4	OT1	OT2	H1	H2	ОТ	Total
Time of po	ssession		04:42	07:34	09:43	05:19	00:00	00:00	12:16	15:02	00:00	27:18
3rd down d	conversions		1-4	1-3	3-6	0-1	0-1	0-1	2-7	3-7	0-2	5-16
Average fi	eld position		UVA20	UVA13	UVA26	UVA11			UVA17	UVA22		UVA19
4th down o	conversions		0-0	0-0	0-1	0-0	0-0	0-0	0-0	0-1	0-0	0-1





			Drive Starte	ed		Drive E	nded	Consur	ned
Team	Qtr	Spot	Time	Obtained	Spot	Time	How lost	PI - Yds	TOP
MIA	1st	MIA35	15:00	Kickoff	MIA47	12:40	Punt	5 - 12	02:20
UVA		UVA18	12:40	Punt	UVA40	10:17	Punt	6 - 22	02:23
MIA		MIA20	10:17	Punt	MIA33	06:57	Punt	6 - 13	03:20
UVA		UVA21	06:57	Punt	UVA30	04:48	Punt	3 - 9	02:09
MIA		MIA25	04:48	Punt	UVA37	00:10	Punt	9 - 38	04:38
UVA		UVA20	00:10	Punt	UVA18	14:04	Punt	32	01:06
MIA	2nd	MIA49	14:04	Punt	UVA43	13:31	Punt	3 - 8	00:33
UVA		UVA08	13:31	Punt	MIA49	08:49	Punt	8 - 43	04:42
MIA		MIA14	08:49	Punt	MIA49	03:41	Punt	8 - 35	05:08
UVA		UVA17	03:41	Punt	UVA26	01:45	Punt	3 - 9	01:56
MIA		MIA45	01:45	Punt	UVA20	00:00	*FIELD GOAL	6 - 35	01:45
UVA	3rd	UVA25	15:00	Kickoff	MIA09	10:42	*FIELD GOAL	8 - 66	04:18
MIA		MIA25	10:42	Kickoff	MIA47	08:01	Punt	6 - 22	02:41
UVA		UVA17	08:01	Punt	MIA01	03:53	Downs	9 - 82	04:08
MIA		MIA01	03:53	Downs	MIA24	01:17	Punt	4 - 23	02:36
UVA		UVA35	01:17	Punt	MIA06	12:11	*FIELD GOAL	10 - 59	04:06
MIA	4th	MIA20	12:11	Kickoff	MIA47	07:59	Punt	7 - 27	04:12
UVA		UVA11	07:59	Punt	UVA25	05:29	Punt	5 - 14	02:30
MIA		MIA45	05:29	Punt	UVA02	00:00	*FIELD GOAL	13 - 53	05:29
MIA	OT1	UVA24	00:00	Kickoff	UVA24	00:00	*FIELD GOAL	3 - 0	00:00
UVA		MIA25	00:00	Kickoff	MIA24	00:00	*FIELD GOAL	4 - 1	00:00
UVA	OT2	MIA25	00:00	Kickoff	MIA24	00:00	*FIELD GOAL	4 - 1	00:00
AIN		UVA25	00:00	Kickoff	UVA19	00:00	*FIELD GOAL	4 - 6	00:00





R1

R4

1st Quarter

Virginia wins toss and defers; MIA will receive; UVA will defend South end-zone.

#40 B.Farrell kickoff 64 yards to the MIA01 #12 B.Smith return 34 yards to the MIA35 (#29 D.Herard), out of bounds.

Miami (FL) drive starts at 15:00

- 1-10 MIA35 No Huddle-Shotgun #21 H.Parrish Jr. rush middle for 5 yards gain to the MIA40 (#0 A.Clary).
- 2-5 MIA40 PENALTY MIA False Start (#73 A Cooper) 5 yards from MIA40 to MIA35. NO PLAY.
- 2-10 MIA35 No Huddle-Shotgun #13 J.Garcia pass complete short middle to #8 F.Ladson Jr. for 10 yards to the MIA45 (#20 J.Sanker), P1 1ST DOWN.
- 1-10 MIA45 No Huddle-Shotgun #21 H.Parrish Jr. rush middle for 2 yards gain to the MIA47 (#82 K.Butler; #6 N.Jackson).
- 2-8 MIA47 No Huddle-Shotgun #13 J.Garcia pass incomplete short left to #8 F.Ladson Jr. broken up by #23 F.Cypress II.
- 3-8 MIA47 No Huddle-Shotgun #13 J.Garcia pass incomplete short left to #21 H.Parrish Jr..
- 4-8 MIA47 #94 L.Hedley punt 35 yards to the UVA18 fair catch by #26 E.Davies at UVA18.

5 plays, 12 yards, 02:20

Virginia drive starts at 12:40

- 1-10 UVA18 No Huddle-Shotgun #5 B.Armstrong pass incomplete short left to #3 D.Wicks.
- 2-10 UVA18 No Huddle-Shotgun #2 P.Jones rush middle for 3 yards loss to the UVA15 (#56 L.Taylor).
- 3-13 UVA15 No Huddle-Shotgun #5 B.Armstrong rush middle for 20 yards gain to the UVA35 (#15 A.Williams), 1ST DOWN.
- 1-10 UVA35 No Huddle-Shotgun #5 B.Armstrong pass incomplete short middle to #86 S.Wilson broken up by #11 C.Flagg, Jr.
- 2-10 UVA35 No Huddle-Shotgun #5 B.Armstrong pass complete short left to #20 X.Brown for 5 yards to the UVA40 (#24 K.Kinchens).
- 3-5 UVA40 No Huddle-Shotgun #5 B.Armstrong pass incomplete short middle to #99 K.Thompson broken up by #2 T.Stevenson.
- 4-5 UVA40 #38 D.Sparks punt 40 yards to the MIA20, out of bounds at MIA20.

6 plays, 22 yards, 02:23

Miami (FL) drive starts at 10:17

- 1-10 MIA20 No Huddle-Shotgun #21 H.Parrish Jr. rush middle for 3 yards gain to the MIA23 (#0 A.Clary; #9 C.King)
- 2-7 MIA23 No Huddle-Shotgun #13 J.Garcia pass complete short left to #5 K.Smith for 7 yards to the MIA30 (#23 F.Cypress II), 1ST P2 DOWN.
- 1-10 MIA30 No Huddle-Shotgun #13 J.Garcia pass complete deep left to #88 C.Young for 11 yards to the MIA41 (#3 A.Johnson), 1ST P3 DOWN.
- 1-10 MIA41 PENALTY MIA False Start (#51 D.Scaife, Jr.) 5 yards from MIA41 to MIA36. NO PLAY.
- 1-15 MIA36 No Huddle-Shotgun #11 J.Brown rush middle for 4 yards gain to the MIA40 (#90 J.Carter).
- 2-11 MIA40 No Huddle-Shotgun #11 J.Brown pass incomplete short left to #5 K.Smith.
- 3-11 MIA40 No Huddle-Shotgun #13 J.Garcia sacked for loss of 7 yards to the MIA33 (#94 A.Faumui, #82 K.Butler).
- 4-18 MIA33 #94 L.Hedley punt 48 yards to the UVA19 #26 E.Davies return 2 yards to the UVA21 (#23 T.Couch).
 - 6 plays, 13 yards, 03:20

Virginia drive starts at 06:57

- 1-10 UVA21 No Huddle-Shotgun #5 B.Armstrong rush left for 5 yards gain to the UVA26 (#24 K.Kinchens).
- 2-5 UVA26 No Huddle-Shotgun #2 P.Jones rush middle for 2 yards gain to the UVA28 (#45 M.Agude).
- 3-3 UVA28 No Huddle-Shotgun #7 M.Hollins rush middle for 2 yards gain to the UVA30 (#45 M.Ägude).
- 4-1 UVA30 #38 D.Sparks punt 45 yards to the MIA25 fair catch by #15 J.George at MIA25.

3 plays, 9 yards, 02:09

Miami (FL) drive starts at 04:48

- 1-10 MIA25 No Huddle-Shotgun #21 H.Parrish Jr. rush middle for 1 yard gain to the MIA26 (#91 J.Camper; #9 C.King).
- 2-9 MIA26 No Huddle-Shotgun #13 J.Garcia pass complete short left to #85 W.Mallory for 8 yards to the MIA34 (#30 S.Bracey; #0
- A.Clary)
- 3-1 MIA34 No Huddle-Shotgun #11 J.Brown rush middle for 12 yards gain to the MIA46 (#30 S.Bracey), 1ST DOWN.
- 1-10 MIA46 No Huddle-Shotgun #13 J.Garcia pass incomplete short middle to #5 K.Smith.
- 2-10 MIA46 No Huddle-Shotgun #13 J.Garcia pass complete short right to #88 C.Young for 9 yards to the UVA45 (#3 A.Johnson), out of bounds.
- 3-1 UVA45 No Huddle-Shotgun #13 J.Garcia pass complete short left to #12 B.Smith for 4 yards to the UVA41 (#6 N.Jackson), 1ST P5 DOWN.
 - (01:49) Timeout by UVA.
- 1-10 UVA41 No Huddle-Shotgun #0 R.Brinson sacked for loss of 3 yards to the UVA44 (#0 A.Clary).
- 2-13 UVA44 No Huddle-Shotgun #13 J.Garcia pass incomplete short left to #7 X.Restrepo.
- 3-13 UVA44 No Huddle-Shotgun #21 H.Parrish Jr. rush right for 7 yards gain to the UVA37 (#15 C.Bennett, Jr.; #6 N.Jackson). (00:19) Timeout by MIA.
- 4-6 UVA37 #94 L.Hedley punt 37 yards to the UVA00, Touchback.

9 plays, 38 yards, 04:38

Virginia drive starts at 00:10

- 1-10 UVA20 No Huddle-Shotgun #5 B.Armstrong pass incomplete short left to #85 G.Misch.
- 2-10 UVA20 No Huddle-Shotgun #5 B.Armstrong sacked for loss of 0 yards to the UVA20 (#12 J.Harvey).

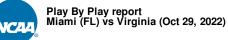
		Time		1st D	owns		Conve	ersions			
Summary	Score	Poss	R	Р	Х	Т	3rd	4td	Rushing	Passing	Penalties
Miami (FL)	0	10:18	1	4	0	5	2-5	0-0	9-24	6-11-0-49	2-10
Virginia	0	04:42	1	0	0	1	1-3	0-0	6-26	1-5-0-5	0-0





FIRST QUARTER								Λ	/IA				UVA		
Score									0				0		
FIRST DOWNS									5				1		
RUSHES-YARDS (NET)							9	-24				6-26		
PASSING YDS (NET)									49				5		
Passes Cmp-Att-Int								6-	11-0				1-5-0	1	
TOTAL OFFENSE PLA	YS-YAF	RDS						20	0-73				11-31		
Fumble Returns-Yards								(0-0				0-0		
Punt Returns-Yards								(0-0				1-2		
Kickoff Returns-Yards								1	-34				0-0		
Interception Returns-Ya	rds							(0-0				0-0		
Punts (Number-Avg)								3-	40.0				2-42.	5	
Fumbles-Lost								(0-0				0-0		
Penalties-Yards								2	2-10				0-0		
Possession Time								10	0:18				04:42	2	
Third-Down Conversions	5							2	of 5				1 of 3	3	
Fourth-Down Conversion	ns							0	of 0				0 of 0)	
Red-Zone Scores-Chan	ces							(0-0				0-0		
	N	/IAM	l (FL)							VIRGI	NIA				
Rushing	No.	Gain	Loss	Net	TD	Lg	Avg	Rushing	No.	Gain	Loss	Net	TD	Lg	Avg
Henry Parrish Jr.	5	18	0	18	0	7	3.6	Brennan Armstrong	3	25	0	25	0	20	8.3
Jacurri Brown	2	16	0	16	0	12	8.0	Mike Hollins	1	2	0	2	0	2	2.0
Romello Brinson	1	0	3	-3	0	0	-3.0	Perris Jones	2	2	3	-1	0	2	-0.5
Jake Garcia	1	0	7	-7	0	0	-7.0								
Passing	C-A-I		Yds	TD	Lon	g	Sack	Passing	C-A-I			ΓD	Long	I	Sack
Jake Garcia	6-10-0		49	0	11		1	Brennan Armstrong	1-5-0		5	0	5		1
Jacurri Brown	0-1-0		0	0	0		0								
Receiving	TAR	No.	Yards	YA YA	C	TD	Long	Receiving	TAR	No.	Yards	Y/	NC 1	TD	Long
Colbie Young	2	2	20	1		0	11	Xavier Brown	1	1	5	1	0	0	5
Frank Ladson Jr.	2	1	10	5	5	0	10	Dontayvion Wicks	1	0	0	()	0	0
Will Mallory	1	1	8	2		0	8	Sean Wilson	1	0	0	C		0	0
Key'Shawn Smith	3	1	7	1		0	7	Keytaon Thompson	1	0	0	C)	0	0
Punting	No.	Yds	Avg	Lor	-	In20	ТВ	Punting	No.	Yds	Avg	Lor	•	In20	ТВ
Lou Hedley	3	120	40.0	48	3	1	1	Daniel Sparks	2	85	42.5	45	5	0	0
Punt Returns	No.		Yards	-	ΓD	L	.ong	Punt Returns	No.		Yards		TD	L	ong
								Ethan Davies	1		2		0		2
Kick Returns	No.		Yards	-	ΓD	L	.ong	Kick Returns	No.		Yards	•	TD	L	ong
Brashard Smith	1		34		0		34								
Tackles	UA-A	۱.	Total	9	Sacks	;	TFL	Tackles	UA-A	4	Total	:	Sacks		TFL
Kamren Kinchens	2-0		2		0.0		0.0	Antonio Clary	2-2		4		1.0		1.0
Mitchell Agude	2-0		2		0.0		0.0	Nick Jackson	1-2		3		0.0		0.0
Avantae Williams	1-0		1		0.0		0.0	Anthony Johnson	2-0		2		0.0		0.0
Jahfari Harvey	1-0		1		1.0		1.0	Coen King	0-2		2		0.0		0.0
Qtr Time Scoring Pl	ay														V-H





2nd Quarter

3-10 UVA20 No Huddle-Shotgun #5 B.Armstrong sacked for loss of 2 yards to the UVA18 (#32 N.Kelly).

4-12 UVA18 #38 D.Sparks punt 51 yards to the MIA31 #15 J.George return 18 yards to the MIA49, out of bounds at MIA49.

3 plays, -2 yards, 01:06

Miami (FL) drive starts at 14:04

- 1-10 MIA49 No Huddle-Shotgun #13 J.Garcia pass complete short right to #85 W.Mallory for 8 yards to the UVA43 (#20 J.Sanker).
- UVA43 No Huddle-Shotgun #13 J.Garcia pass incomplete short middle to #5 K.Smith broken up by #3 A.Johnson. 2-2
- 3-2 UVA43 No Huddle-Shotgun #13 J.Garcia pass incomplete short left to #12 B.Smith.
- (13:36) Timeout by MIA.
- UVA43 #94 L.Hedley punt 35 yards to the UVA08 fair catch by #4 B.Kemp at UVA08. 4-2 3 plays, 8 yards, 00:33

Virginia drive starts at 13:31

- 1-10 UVA08 No Huddle-Shotgun #5 B.Armstrong pass complete deep middle to #4 B.Kemp for 15 yards to the UVA23 (#24 K.Kinchens), P2 1ST DOWN.
- 1-10 UVA23 No Huddle-Shotgun #5 B.Armstrong sacked for loss of 10 yards to the UVA13 (#45 M.Agude, #56 L.Taylor).
- 2-20 UVA13 No Huddle-Shotgun #5 B.Armstrong pass complete short right to #4 B.Kemp for 6 yards to the UVA19 (#6 D.Jackson).
- 3-14 UVA19 No Huddle-Shotgun #5 B.Armstrong rush middle for 16 yards gain to the UVA35 (#11 C.Flagg, Jr.; #44 A.Moultrie), 1ST **R**3 DOWN. R4
- 1-10 UVA35 No Huddle-Shotgun #7 M.Hollins rush right for 14 yards gain to the UVA49 (#7 A.Blades, Jr.), 1ST DOWN.
- 1-10 UVA49 No Huddle-Shotgun #5 B.Armstrong rush middle for 1 yard gain to the UVA50 (#12 J.Harvey).
- UVA50 No Huddle-Shotgun #2 P.Jones rush left for 7 yards gain to the MIA43 (#31 W.Bissainthe). 2-9
- No Huddle-Shotgun #5 B.Armstrong pass complete short right to #2 P.Jones for 2 yards to the MIA41, End Of Play 3-2 MIA43
- PENALTY UVA Pass Interference (#86 S.Wilson) 15 yards from MIA43 to UVA42. NO PLAY.
- 3-17 UVA42 No Huddle-Shotgun #5 B.Armstrong rush left for 9 yards gain to the MIA49, out of bounds at MIA49.
- 4-8 MIA49 #38 D.Sparks punt 35 yards to the MIA14 fair catch by #15 J.George at MIA14.
 - 8 plays, 43 yards, 04:42

Miami (FL) drive starts at 08:49

- 1-10 MIA14 No Huddle-Shotgun #21 H.Parrish Jr. rush middle for 18 yards gain to the MIA32 (#3 A.Johnson), 1ST DOWN. R6
- No Huddle-Shotgun #21 H.Parrish Jr. rush right for 5 yards gain to the MIA37 (#30 S.Bracey). 1-10 MIA32
- 2-5 MIA37 No Huddle-Shotgun #21 H.Parrish Jr. rush middle for 4 yards gain to the MIA41 (#7 J.Jackson).
- 3-1 MIA41 No Huddle-Shotgun #24 L.Stanley rush middle for 3 yards gain to the MIA44 (#19 O.Agunloye), 1ST DOWN. R7 No Huddle-Shotgun #13 J.Garcia pass complete deep left to #7 X.Restrepo for 11 yards to the UVA45 (#7 J.Jackson), 1ST P8
- 1-10 MIA44 DOWN
- 1-10 UVA45 No Huddle-Shotgun #13 J.Garcia rush middle for 4 yards gain to the UVA41 (#10 B.Smiley III; #6 N.Jackson).
- UVA41 No Huddle-Shotgun #13 J.Garcia pass complete short right to #88 C.Young for 1 yard loss to the UVA42 QB hurried by #15 2-6 C.Bennett, Jr. (#6 N.Jackson; #20 J.Sanker).
- UVA42 No Huddle-Shotgun #13 J.Garcia sacked for loss of 9 yards to the MIA49 (#15 C.Bennett, Jr.), fumble by #13 J.Garcia 3-7 recovered by MIA #13 J.Garcia at MIA49, End Of Play.
- 4-16 MIA49 #94 L.Hedley punt 34 yards to the UVA17, out of bounds at UVA17.
- 8 plays, 35 yards, 05:08

Virginia drive starts at 03:41

- 1-10 UVA17 No Huddle-Shotgun #20 X.Brown rush middle for 2 yards gain to the UVA19 (#56 L.Taylor; #45 M.Agude).
- UVA19 No Huddle-Shotgun #5 B.Armstrong rush middle for 7 yards gain to the UVA26, End Of Play. 2-8
- UVA26 No Huddle-Shotgun #5 B.Armstrong pass complete short right to #4 B.Kemp for 0 yards to the UVA26 (#23 T.Couch). 3-1
- UVA26 #38 D.Sparks punt 43 yards to the MIA31 #15 J.George return 14 yards to the MIA45 (#30 S.Bracey; #88 K.Gay). 4-1

3 plays, 9 yards, 01:56

Miami (FL) drive starts at 01:45

- 1-10 MIA45 No Huddle-Shotgun #21 H.Parrish Jr. rush middle for 3 yards gain to the MIA48 (#1 P.Akere; #7 J.Jackson)
- No Huddle-Shotgun #13 J.Garcia pass complete deep right to #88 C.Young for 23 yards to the UVA29 (#9 C.King), out of Pg 2-7 MIA48 bounds, 1ST DOWN.
- 1-10 UVA29 No Huddle-Shotgun #21 H.Parrish Jr. rush right for 9 yards gain to the UVA20 (#9 C.King).
- 2-1 UVA20 No Huddle-Shotgun #21 H.Parrish Jr. rush right for 2 yards loss to the UVA22 (#94 A.Faumui)
- UVA22 No Huddle-Shotgun #13 J.Garcia rush middle for 2 yards gain to the UVA20 (#6 N.Jackson; #82 K.Butler). 3-3
 - (00:02) Timeout by MIA.
 - (00:02) Timeout by UVA. (00:02) Timeout by UVA.
- UVA20 #30 A.Borregales field goal attempt from 38 yards GOOD (H: #94 L.Hedley, LS: #49 M.Napper), clock 00:00.

Miami (FL) 3, Virginia 0. 6 plays, 35 yards, 01:45

		Time		1st D	owns		Conve	ersions			
Summary	Score	Poss	R	Р	Х	Т	3rd	4td	Rushing	Passing	Penalties
Miami (FL)	3	07:26	2	2	0	4	1-4	0-0	10-37	4-6-0-41	0-0
Virginia	0	07:34	2	1	0	3	1-4	0-0	9-44	3-3-0-21	1-15



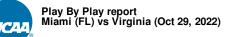


3-0

_													711101	laanoe	. 1071
SECOND QUARTER									MIA				UVA	۱.	
Score									3				0		
FIRST DOWNS									4				3		
RUSHES-YARDS (NE	T)								10-37				9-44	Ļ	
PASSING YDS (NET)									41				21		
Passes Cmp-Att-Int									4-6-0				3-3-0)	
TOTAL OFFENSE PL	AYS-YAF	rds							16-78				12-6	5	
Fumble Returns-Yards									0-0				0-0		
Punt Returns-Yards									2-32				0-0		
Kickoff Returns-Yards									0-0				0-0		
Interception Returns-Y	ards								0-0				0-0		
Punts (Number-Avg)								:	2-34.5				3-43.	0	
Fumbles-Lost									1-0				0-0		
Penalties-Yards									0-0				1-15	5	
Possession Time									07:26				07:34	4	
Third-Down Conversion	ns								1 of 4				1 of	4	
Fourth-Down Conversion	ons								0 of 0				0 of	0	
Red-Zone Scores-Char	nces								1-1				0-0		
	Ν	ЛІАМІ	(FL)							VIRG	INIA				
Rushing	No.	Gain	Loss	Net	TD	Lg	Avg	Rushing	No.	Gain	Loss	Net	TD	Lg	Avg
Henry Parrish Jr.	6	39	2	37	0	18	6.2	Brennan Armstrong	6	33	12	21	0	16	3.5
Lucious Stanley	1	3	0	3	0	3	3.0	Mike Hollins	1	14	0	14	0	14	14.0
Jake Garcia	3	6	9	-3	0	4	-1.0	Perris Jones	1	7	0	7	0	7	7.0
								Xavier Brown	1	2	0	2	0	2	2.0
Passing	C-A-I	Y	ds T	D	Long		Sack	Passing	C-A-I	Y	′ds [·]	TD	Long	g	Sack
Jake Garcia	4-6-0	4	41	0	23		1	Brennan Armstrong	3-3-0	2	21	0	15		2
Receiving	TAR	No.	Yards	YA	с т	D	Long	Receiving	TAR	No.	Yards	s Y	AC	TD	Long
Colbie Young	2	2	22	2	: (0	23	Billy Kemp	3	3	21	1	9	0	15
Xavier Restrepo	1	1	11	3	6 (0	11								
Will Mallory	1	1	8	3	. (0	8								
Key'Shawn Smith	1	0	0	0) (0	0								
Punting	No.	Yds	Avg	Lon	ig l	n20	тв	Punting	No.	Yds	Avg	Lo	ng	In20	тв
Lou Hedley	2	69	34.5	35		2	0	Daniel Sparks	3	129	43.0	5	1	1	0
Punt Returns	No.		Yards	Т	ГD	L	ong	Punt Returns	No.		Yards		TD	L	ong
Jacolby George	2		32		0		18								-
Kick Returns	No.		Yards	Г	٢D	L	ong	Kick Returns	No.		Yards		TD	L	ong
Tackles	UA-A	١	Total	S	Sacks		TFL	Tackles	UA-A	4	Total		Sacks		TFL
Leonard Taylor	0-2		2		0.5		0.5	James Jackson	2-1		3		0.0		0.0
Mitchell Agude			2		0.5		0.5	Nick Jackson	0-3		3		0.0		0.5
	0-2		4												
•	0-2 1-0		1		0.0		0.0	Coen King	2-0		2		0.0		0.0
Al Blades, Jr. Antonio Moultrie							0.0 0.0	Coen King Jonas Sanker	2-0 1-1		2 2				0.0 0.5

2nd 00:00 MIA - #30 A.Borregales 38 yd FG, 6-35, 01:45





3rd Quarter

		3rd Quarter	
		#30 A.Borregales kickoff 65 yards to the UVA00, Touchback.	
Virg	inia drive	e starts at 15:00	
		No Huddle-Shotgun #5 B.Armstrong pass complete short right to #4 B.Kemp for 4 yards loss to the UVA21 (#40 C.Johnson). No Huddle-Shotgun #5 B.Armstrong rush middle for 1 yard loss to the UVA20 (#12 J.Harvey).	
		No Huddle-Shotgun #5 B.Armstrong pass complete deep middle to #99 K.Thompson for 30 yards to the UVA50 (#15 A.Williams), 1ST DOWN.	P5
1-10	UVA50	No Huddle-Shotgun #5 B.Armstrong pass complete deep left to #1 L.Davis Jr. for 47 yards to the MIA03, End Of Play, 1ST DOWN.	P6
1-G	MIA03	No Huddle-Shotgun #5 B.Armstrong pass complete short middle to #99 K.Thompson for 7 yards loss to the MIA10 (#56 L.Taylor).	
2-G	MIA10		
3-G	MIA09		
4-G	MIA09	#17 W.Bettridge field goal attempt from 27 yards GOOD (H: #13 J.Rayman, LS: #45 A.Livingston), clock 10:42.	
		Miami (FL) 3, Virginia 3.	
		8 plays, 66 yards, 04:18	
		#40 B.Farrell kickoff 65 yards to the MIA00, Touchback.	
Miar	ni (FL) d	rive starts at 10:42	
1-10	MIA25	No Huddle-Shotgun #21 H.Parrish Jr. rush middle for 3 yards gain to the MIA28 (#7 J.Jackson; #94 A.Faumui).	
2-7	MIA28	No Huddle-Shotgun #13 J.Garcia pass complete short middle to #85 W.Mallory for 6 yards to the MIA34 (#9 C.King).	
3-1	MIA34		R10
		No Huddle-Shotgun #21 H.Parrish Jr. rush middle for 5 yards gain to the MIA47 (#94 A.Faumui).	
2-5	MIA47	No Huddle-Shotgun #13 J.Garcia pass incomplete short left to #88 C.Young.	
3-5	MIA47	No Huddle-Shotgun #13 J.Garcia pass incomplete short right to #5 K.Smith broken up by #6 N.Jackson.	
4-5	MIA47	#94 L.Hedley punt 36 yards to the UVA17 fair catch by #4 B.Kemp at UVA17.	
		6 plays, 22 yards, 02:41	
		e starts at 08:01	
		No Huddle-Shotgun #20 X.Brown rush right for 6 yards gain to the UVA23 (#2 T.Stevenson).	
2-4		PENALTY UVA False Start 5 yards from UVA23 to UVA18. NO PLAY.	
2-9	UVA18	No Huddle-Shotgun #5 B.Armstrong pass complete deep middle to #3 D.Wicks for 14 yards to the UVA32 (#24 K.Kinchens), 1ST DOWN.	P7
		No Huddle-Shotgun #5 B.Armstrong rush left for 0 yards to the UVA32 (#40 C.Johnson).	
0 10	111/400	No Huddle Chatgun #20 X Brown ruch left for 1 yard gain to the LIV/A22 (#11 C Elega, Jr)	

- 2-10 UVA32 No Huddle-Shotgun #20 X.Brown rush left for 1 yard gain to the UVA33 (#11 C.Flagg, Jr.).
- 3-9 UVA33 No Huddle-Shotgun #5 B.Armstrong pass complete deep left to #7 M.Hollins for 64 yards to the MIA03 (#8 D.Ivey), 1ST PX9 DOWN, PENALTY MIA Personal Foul 2 yards from MIA03 to MIA01, 1ST DOWN.
- 1-G MIA01 No Huddle-Shotgun #20 X.Brown rush middle for 1 yard loss to the MIA02 (#40 C.Johnson).
- 2-G MIA02 No Huddle-Shotgun #5 B.Armstrong pass complete short middle to #99 K.Thompson for 1 yard to the MIA01 (#12 J.Harvey; #6 D.Jackson).
- 3-G MIA01 No Huddle-Shotgun #99 K.Thompson pass incomplete short middle to #85 G.Misch broken up by #24 K.Kinchens. (03:58) Timeout by UVA.
- 4-G MIA01 No Huddle-Shotgun #5 B.Armstrong pass incomplete short middle to #85 G.Misch. 9 plays, 82 yards, 04:08

Miami (FL) drive starts at 03:53

- 1-10 MIA01 No Huddle-Shotgun #21 H.Parrish Jr. rush middle for 5 yards gain to the MIA06 (#15 C.Bennett, Jr.; #82 K.Butler) PENALTY UVA Offside (#15 C.Bennett, Jr.) 5 yards from MIA01 to MIA06. NO PLAY.
- 1-5 MIA06 No Huddle-Shotgun #21 H.Parrish Jr. rush middle for 4 yards gain to the MIA10 (#9 C.King) PENALTY UVA Face Mask (#9 X11 C.King) 15 yards from MIA10 to MIA25, 1ST DOWN.
- 1-10 MIA25 No Huddle-Shotgun #13 J.Garcia pass incomplete short right to #12 B.Smith.
- 2-10 MIA25 No Huddle-Shotgun #13 J.Garcia pass complete short left to #88 C.Young for 4 yards to the MIA29 (#9 C.King).
- 3-6 MIA29 PENALTY MIA False Start (#53 J.Clark) 5 yards from MIA29 to MIA24. NO PLAY
- 3-11 MIA24 No Huddle-Shotgun #13 J.Garcia pass incomplete short middle to #12 B.Smith QB hurried by #15 C.Bennett, Jr..
- 4-11 MIA24 #94 L.Hedley punt 41 yards to the UVA35 fair catch by #4 B.Kemp at UVA35. 4 plays, 23 yards, 02:36

Virginia drive starts at 01:17

- 1-10 UVA35 No Huddle-Shotgun #5 B.Armstrong pass incomplete short middle to #1 L.Davis Jr..
- 2-10 UVA35 No Huddle-Shotgun #5 B.Armstrong pass complete short middle to #99 K.Thompson for 9 yards to the UVA44 (#34 R.Ragone).
- 3-1 UVA44 No Huddle-Shotgun #2 P.Jones rush middle for 2 yards gain to the UVA46 (#45 M.Agude; #99 E.Roberts), 1ST DOWN.
 1-10 UVA46 No Huddle-Shotgun #5 B.Armstrong rush middle for 18 yards gain to the MIA36, out of bounds at MIA36, 1ST DOWN,
 PENALTY MIA Illegal Substitution declined.

		Time		1st D	owns		Conve	ersions			
Summary	Score	Poss	R	Р	Х	Т	3rd	4td	Rushing	Passing	Penalties
Miami (FL)	0	05:17	1	0	1	2	1-3	0-0	4-20	2-6-0-10	2-7
Virginia	3	09:43	2	4	1	7	3-5	0-1	9-26	8-11-0-154	3-25





THIRD QUARTER									MIA				UVA		
Score									0				3		
FIRST DOWNS									2				7		
RUSHES-YARDS (NE	ET)								4-20				9-26		
PASSING YDS (NET)								10				154		
Passes Cmp-Att-Int								:	2-6-0				8-11-0)	
TOTAL OFFENSE PI	AYS-YA	RDS							10-30				20-180)	
Fumble Returns-Yard	5								0-0				0-0		
Punt Returns-Yards									0-0				0-0		
Kickoff Returns-Yards	;								0-0				0-0		
Interception Returns-	/ards								0-0				0-0		
Punts (Number-Avg)								2	2-38.5				0-0.0		
Fumbles-Lost									0-0				0-0		
Penalties-Yards									2-7				3-25		
Possession Time								(05:17				09:43		
Third-Down Conversio	ons								l of 3				3 of 5	;	
Fourth-Down Convers	ions							() of 0				0 of 1		
Red-Zone Scores-Cha	ances								0-0				2-3		
		MIAMI	(FL)							VIRG	INIA				
Rushing	No.	Gain	Loss	Net	TD	Lg	Avg	Rushing	No.	Gain	Loss	Net	TD	Lg	A
Henry Parrish Jr.	3	12	0	12	0	5	4.0	Brennan Armstrong	5	19	1	18	0	18	;
Jacurri Brown	1	8	0	8	0	8	8.0	Xavier Brown	3	7	1	6	0	6	
								Perris Jones	1	2	0	2	0	2	:
Passing	C-A-I	Y	ds T	D	Long		Sack	Passing	C-A	-1	Yds	TD	Long	1	Sa
Jake Garcia	2-6-0	1	0	0	6		0	Brennan Armstrong	8-10	-0	154	0	64		0
								Keytaon Thompson	0-1-	0	0	0	0		0
Receiving	TAR	No.	Yards	YA	СТ	D	Long	Receiving	TAR	No.	Yards	YA	AC -	TD	Lo
Will Mallory	1	1	6	1	C)	6	Keytaon Thompson	4	4	33	-2	2	0	3
Colbie Young	2	1	4	4	0)	4	Mike Hollins	1	1	64	6	7	0	6
Key'Shawn Smith	1	0	0	0	C)	0	Lavel Davis Jr.	2	1	47	4	1	0	4
Brashard Smith	2	0	0	0	C)	0	Dontayvion Wicks	1	1	14	1	l	0	1
Punting	No.	Yds	Avg	Lon	g li	n20	тв	Punting	No.	Yds	Avg	Lor	ng	In20	
Lou Hedley	2	77	38.5	41	-	1	0				-		-		
Punt Returns	No.		Yards	Т	D	L	ong	Punt Returns	No.		Yards	•	TD	L	ong
Kick Returns	No.		Yards	г	٢D		ong	Kick Returns	No.		Yards		TD		ong
Tackles	UA-/		Total		Sacks		TFL	Tackles	UA-	A	Total		Sacks	-	TF
Caleb Johnson	3-0		3		0.0		2.0	Coen King	3-1		4		0.0		0.
Jahfari Harvey	1-1		2		0.0		1.0	Aaron Faumui	1-1		2		0.0		0.
o a man man v o y	1-1		2		0.0		0.0	Antonio Clary	0-1		1		0.0		0.
-			-		0.0		0.0	/ into no olary					0.0		
Mitchell Agude Avantae Williams	1-0		1		0.0		0.0	James Jackson	0-1		1		0.0		0.





3 3

09:41

05:19

Virginia

Miami (FL)

4 2

2

0

6 3

1-3 0-2

0-0 0-0

13-60 5-21

3-6-0-25 3-5-0-28

1-5 1-5

4th Quarter

						4th Qu	arter				
1-10	MIA36	No Huddle-Sho	tgun #5 B./	Armstron	g pass complet	te deep m	iddle to #4 E	3.Kemp for	11 yards to the	MIA25 (#11 C.F	lagg, Jr.), P12
1-10	MIA25	1ST DOWN. No Huddle-Sho	taun #2 P	lones rus	h middle for 1	3 vards a	ain to the ML	012 (#24 K	Kinchens) 191		R13
1-10	MIA12	No Huddle-Sho	taun #5 B./	Armstron	n pass incomp	lete short	middle to #1	L Davis Jr	broken up by	#8 D.lvev.	1110
2-10	MIA12	No Huddle-Sho	taun #5 B./	Armstron	a rush middle f	or 8 vard	s gain to the	MIA04 (#7	A.Blades, Jr.).	"o Diiroy.	
	MIA04		taun #2 P.,	Jones rus	sh middle for 2	vards los	s to the MIA)6 (#45 M.A	Agude: #56 L.Ta	avlor).	
		#17 W.Bettridge									
							Virginia 6.		- 3 1	,	
							ards, 04:06				
		#40 B.Farrell kie		ards to the	e MIA00 #12 B.	Smith ret	urn 20 yards	to the MIA	20 (#29 D.Hera	ırd).	
	• •	rive starts at 12		D		.			N	······································	
	MIA20										n; #23 P12
2-7	MIA23	No Huddle-Sho F.Cypress II), 1			ass complete s	snort ieit t	0 #15 J.Geo	rge for 9 ya	ards to the MIA:	32 (#6 N.Jackson	1; #23 P12
1 10	MIA32				Ir ruch middlo	for A var	de agin to the	- MIA36 (#	Q C King)		
-	MIA36	No Huddle-Sho								Jackson) 1ST [DOWN. R13
		No Huddle-Sho									
1 10		C.Bennett, Jr	igun # 10 0	. Gui olu p				anory bronk			oy #10
2-10	MIA42	No Huddle-Sho	taun #13 J	.Garcia p	ass complete s	short left t	o #21 H.Parı	rish Jr. for 4	4 vards to the N	IIA46 (#6 N.Jack	(son).
	MIA46	No Huddle-Sho								,	,
4-5	MIA47	#94 L.Hedley pi							,		
			-				ards, 04:12				
		e starts at 07:59									
1-10	UVA11	No Huddle-Sho		Armstron	g pass complet	te short ri	ght to #44 S.	Wood Jr. fo	or 9 yards to the	e UVA20 (#23 T.	.Couch;
0 4		#40 C.Johnson)									
		No Huddle-Sho									R14
		No Huddle-Sho								(e).	
		PENALTY UVA No Huddle-Sho								ha 111/105 (#7 1	Pladas
2-22	UVAI/	Jr.).	tgun #5 Б./	Amstron	y pass comple		yni io #99 K.	mompson	ior o yarus to t	ne UVA25 (#7 A	Diaues,
3-14	LIVA25	No Huddle-Sho	taun #5 B	Armstron	n nass incomp	lete short	middle to #9	9 K Thomp	nson broken un	by #2 T Stevens	son
		#38 D.Sparks p									
			,				ards, 02:30		,	· · · · · ·	
	• •	rive starts at 05									
1-10	MIA45	No Huddle-Sho A.Faumui.	tgun #13 J	l.Garcia p	ass incomplete	e short rig	ht to #88 C.	oung brok	en up by #3 A.J	lohnson QB hurr	ied by #94
2-10	MI 445	No Huddle-Sho	taun #13.1	l Garcia n	ass complete (leen mide	lle to #12 B	Smith for 1	2 vards to the L	VA43 (#20 J Sa	nker) 1ST P14
2 10	1011/140	DOWN.	igun #100	.cai cia p						WA40 (#20 0.0a	
1-10	UVA43	No Huddle-Sho	taun #21 H	I.Parrish	Jr. rush left for	7 vards o	ain to the U	/A36 (#6 N	.Jackson).		
		No Huddle-Sho								Jackson.	
	UVA36	No Huddle-Sho	tgun #21 ⊢	I.Parrish .	Jr. rush middle	for 6 yar	ds gain to the	e UVA30 (#	94 A.Faumui; #	90 J.Carter), 1S	T DOWN. R15
1-10	UVA30	No Huddle-Sho	tgun #21 H	I.Parrish	Jr. rush middle	for 5 yar	ds gain to the	e UVA25 (#	¹ 7 J.Jackson).		
		No Huddle-Sho) J.Sanker), 1ST	DOWN. R16
		No Huddle-Sho									-
2-7	UVA10	No Huddle-Sho		I.Parrish	Jr. rush middle	for 7 yar	ds gain to the	e UVA03 (#	6 N.Jackson; #	9 C.King), 1ST E	DOWN. R17
	1.1.1.0.0	(01:29) Timeou						00 (110 11 1			
1-G	UVA03	No Huddle-Sho		Brown ru	isn middle for	i yard gai	n to the UVA	02 (#6 N.J	ackson; #15 C.I	Bennett, Jr.).	
20		(01:20) Timeou		Dorrich	Ir ruch middle	for 0 year	do to the LN/	۸ <u>۵۵ (#۵</u> ۲۰	(ing)		
2-0		No Huddle-Sho	llogal Sub	n. Marrish (101 U yar		402 (#9 U.ľ ∧∨	xing).		
3-G	UVAU2	PENALTY MIA I (00:16) Timeou		รแนแบก ว	yarus ironi UV		VAUL NO PI	_AT.			
3-G	11//407	No Huddle-Sho		Parrich	Ir rush middle	for 5 var	ds gain to the	<u>א</u> ון ב∣	9 C King)		
00	51,107	(00:03) Timeou				.o. o yun	as gain to the		5 G.I		
4-G	UVA02	#30 A.Borregale		al attempt	from 20 yards	GOOD (H: #94 L.Hec	lley, LS: #4	9 M.Napper), c	lock 00:00.	
							Virginia 6.				
					13 p	lays, 53 y	ards, 05:29				
			-		4.1 B		•	•			
S	2012	Coore	Time	D	1st Downs	т	Convers		Duching	Dessing	Penalties
Sumn Miam		Score	Poss 09:41	R 4	P X 2 0	<u> </u>	3rd 1-3	4td	Rushing	Passing	1-5





FOURTH QUARTER	MIA	UVA
Score	3	3
FIRST DOWNS	6	3
RUSHES-YARDS (NET)	13-60	5-21
PASSING YDS (NET)	25	28
Passes Cmp-Att-Int	3-6-0	3-5-0
TOTAL OFFENSE PLAYS-YARDS	19-85	10-49
Fumble Returns-Yards	0-0	0-0
Punt Returns-Yards	1-17	0-0
Kickoff Returns-Yards	1-20	0-0
Interception Returns-Yards	0-0	0-0
Punts (Number-Avg)	1-42.0	1-47.0
Fumbles-Lost	0-0	0-0
Penalties-Yards	1-5	1-5
Possession Time	09:41	05:19
Third-Down Conversions	1 of 3	0 of 2
Fourth-Down Conversions	0 of 0	0 of 0
Red-Zone Scores-Chances	1-1	0-0
MIAMI (FL)	VIRGINIA	

	-		· · · -/				
Rushing	No.	Gain	Loss	Net	TD	Lg	Avg
Henry Parrish Jr.	8	40	0	40	0	7	5.0
Lucious Stanley	2	15	0	15	0	12	7.5
Jacurri Brown	2	4	0	4	0	3	2.0
Jake Garcia	1	1	0	1	0	1	1.0
Passing	C-A-I	Y	′ds	TD	Lon	g	Sack
Jake Garcia	3-6-0		25	0	12		0
Receiving	TAR	No.	Yard	s YA	C	TD	Long
Brashard Smith	2	1	12	C)	0	12
Jacolby George	1	1	9	7	,	0	9
Henry Parrish Jr.	1	1	4	2	2	0	4
Will Mallory	1	0	0	C)	0	0
Punting	No.	Yds	Avg	Lor	ıg	In20	тв
Lou Hedley	1	42	42.0	42	2	1	0
Punt Returns	No.		Yards	-	ΓD	L	.ong
Jacolby George	1		17		0		17
Kick Returns	No.		Yards	-	ΓD	L	.ong
Brashard Smith	1		20		0		20
Tackles	UA-	Α	Total	9	Sacks	5	TFL
Al Blades, Jr.	2-0		2		0.0		0.0
Caleb Johnson	1-1		2		0.0		0.0
Corey Flagg, Jr.	1-0		1		0.0		0.0
							4.0
Jared Harrison-Hunte	1-0	1	1		1.0		1.0

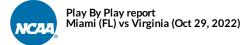
 4th
 12:11
 UVA - #17 W.Bettridge 24 yd FG, 10-59, 04:06

 4th
 00:00
 MIA - #30 A.Borregales 20 yd FG, 13-53, 05:29

VIRGINIA								
Rushing	No.	Gain	Loss	Net	TD	Lg	Avg	
Perris Jones	3	22	2	20	0	13	6.7	
Brennan Armstrong	2	8	7	1	0	8	0.5	

C-A-I	Y	′ds 1	'D Loi	ng	Sack	
3-5-0	2	28	0 1 [.]	1	1	
TAR	No.	Yards	YAC	TD	Long	
1	1	11	0	0	11	
1	1	9	2	0	9	
2	1	8	11	0	8	
1	0	0	0	0	0	
No.	Yds	Avg	Long	In20	тв	
1	47	47.0	47	0	0	
No.		Yards	TD	L	Long	
No.		Yards	TD	L	Long	
UA-A		Total	Sack	S	TFL	
2-5		7	0.0		0.0	
4-1		5	0.0		0.0	
1-2		3	0.0		0.0	
2-0		2	0.0		0.0	
					V-H	
					0-3	
					3-3	
	3-5-0 TAR 1 1 2 1 No. 1 No. No. UA-A 2-5 4-1 1-2	3-5-0 2 TAR No. 1 1 1 1 2 1 1 0 No. Yds 1 47 No. Yds Value 1 2 1 1 47 No. Yds UA-A 2-5 4-1 1-2	3-5-0 28 TAR No. Yards 1 1 11 1 1 9 2 1 8 1 0 0 No. Yds Avg 1 47 47.0 No. Yards I 47 47.0 No. Yards I 47 10 I 47 10 I 47 10 I 47 10 I 5 1-2 I-2 3	3-5-0 28 0 1 TAR No. Yards YAC 1 1 11 0 1 1 9 2 2 1 8 11 1 0 0 0 No. Yds Avg Long 1 47 47.0 47 No. Yards TD No. Yards TD UA-A Total Sack 2-5 7 0.0 4-1 5 0.0 1-2 3 0.0	3-5-0 28 0 11 TAR No. Yards YAC TD 1 1 11 0 0 1 1 9 2 0 1 1 9 2 0 2 1 8 11 0 1 0 0 0 0 1 1 9 2 0 2 1 8 11 0 1 0 0 0 0 1 47 Arg Long In20 1 47 47.0 47 0 No. Yards TD L No. Yards TD L UA-A Total Sacks 2-5 7 0.0 4-1 5 0.0 1-2 3 0.0	





Overtime 1

Miami (FL) drive starts at 00:00

2-9	UVA24	No Huddle-Shotgun #13 J.Garcia pass incomplete short right to #12 B.Smith	1.

3-9 UVA24 No Huddle-Shotgun #13 J.Garcia pass incomplete short right to #88 C.Young broken up by #23 F.Cypress II. 4-9

#30 A.Borregales field goal attempt from 42 yards GOOD (H: #94 L.Hedley, LS: #49 M.Napper), clock 00:00. UVA24

Mia	mi	(FL)	9, Vir	ginia	6.
~		_		~ ~ ~	~

3 plays, 0 yards, 00:00

Virginia drive starts at 00:00

1-10 MIA25 No Huddle-Shotgun #5 B.Armstrong rush left for 1 yard gain to the MIA24 (#40 C.Johnson).

MIA24 No Huddle-Shotgun #5 B.Armstrong rush right for 4 yards gain to the MIA20 (#11 C.Flagg, Jr.). 2-9 3-5

MIA20

No Huddle-Shotgun #5 B.Armstrong sacked for loss of 4 yards to the MIA24 (#56 L.Taylor). #17 W.Bettridge field goal attempt from 41 yards GOOD (H: #13 J.Rayman, LS: #45 A.Livingston), clock 00:00. MIA24 4-9

Μ	ian	ni	(FL) 9	, Vir	gi	nia	9.	
4	1 pl	ay	′s, 1	l ya	ards,	, 0	0:0	0	

Time				1st D	owns		Conve	rsions			
Summary	Score	Poss	R	Р	Х	Т	3rd	4td	Rushing	Passing	Penalties
Miami (FL)	3	00:00	0	0	0	0	0-1	0-0	0-0	0-2-0-0	0-0
Virginia	3	00:00	0	0	0	0	0-1	0-0	3-1	0-0-0-0	0-0

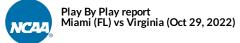




Overtime 2 Virginia drive starts at 00:00 MIA25 No Huddle-Shotgun #5 B.Armstrong rush left for 1 yard gain to the MIA24 (#81 J.Harrison-Hunte). 1-10 2-9 MIA24 No Huddle-Shotgun #5 B.Armstrong pass incomplete short right to #3 D.Wicks. 3-9 MIA24 No Huddle-Shotgun #5 B.Armstrong pass incomplete short left to #3 D.Wicks broken up by #24 K.Kinchens. MIA24 #17 W.Bettridge field goal attempt from 41 yards GOOD (H: #13 J.Rayman, LS: #45 A.Livingston), clock 00:00. 4-9 Miami (FL) 9, Virginia 12. 4 plays, 1 yards, 00:00 Miami (FL) drive starts at 00:00 1-10 UVA25 No Huddle-Shotgun #21 H.Parrish Jr. rush right for 2 yards gain to the UVA23 (#6 N.Jackson). No Huddle-Shotgun #13 J.Garcia pass incomplete short left to #5 K.Smith. 2-8 UVA23 (15:00) Timeout by MIA. 3-8 UVA23 No Huddle-Shotgun #21 H.Parrish Jr. rush right for 4 yards gain to the UVA19 (#82 K.Butler; #1 P.Akere). UVA19 #30 A.Borregales field goal attempt from 37 yards GOOD (H: #94 L.Hedley, LS: #49 M.Napper), clock 00:00. 4-4 Miami (FL) 12, Virginia 12. 4 plays, 6 yards, 00:00

Time					owns		Conve	rsions			
Summary	Score	Poss	R	Р	Х	Т	3rd	4td	Rushing	Passing	Penalties
Miami (FL)	3	00:00	0	0	0	0	0-1	0-0	2-6	0-1-0-0	0-0
Virginià	3	00:00	0	0	0	0	0-1	0-0	1-1	0-2-0-0	0-0





Overtime 3

Miami (FL) drive starts at 00:00 UVA03 #13 J.Garcia pass attempt failed.

0 plays, 0 yards, 00:00

Virginia drive starts at MIA03 PENALTY UVA False Start (#51 T.Furnish) 5 yards from MIA03 to MIA08. NO PLAY. 0 plays, 0 yards, 00:00

Virginia drive starts at

MIA08 #5 B.Armstrong pass attempt failed.

0 plays, 0 yards, 00:00





Overtime 4

Virginia drive starts at MIA03

#5 B.Armstrong pass attempt failed. Ò plays, 0 yards, 00:00

Miami (FL) drive starts at UVA03

#13 J.Garcia rush attempt Successful. Miami (FL) 14, Virginia 12. 0 plays, 0 yards, 00:00





SCORE BY QUARTERS

Team	1st	2nd	3rd	4th	Total
North Carolina	3	7	14	7	31
Virginia	7	7	7	7	28

SCORING SUMMARY

Qtr	Time	Scoring Play	V-H
1st	10:48	UVA - #5 B.Armstrong 4 yd rush (#17 W.Bettridge kick), 9-65, 04:12	0-7
1st	06:32	UNC - #98 N.Burnette 35 yd FG, 11-58, 04:16	3-7
2nd	06:47	UNC - #10 D.Maye 5 yd rush (#98 N.Burnette kick), 13-80, 05:45	10-7
2nd	02:04	UVA - #20 X.Brown 3 yd rush (#17 W.Bettridge kick), 13-75, 04:43	10-14
3rd	12:05	UNC - #21 E.Green 4 yd rush (#98 N.Burnette kick), 8-75, 02:55	17-14
3rd	07:49	UVA - #32 R.Walker Jr. 1 yd rush (#17 W.Bettridge kick), 10-75, 04:16	17-21
3rd	04:13	UNC - #11 J.Downs 19 yd pass from #10 D.Maye (#98 N.Burnette kick), 8-71, 03:36	24-21
4th	13:19	UNC - #21 E.Green 22 yd pass from #10 D.Maye (#98 N.Burnette kick), 11-80, 04:45	31-21
4th	03:24	UVA - #5 B.Armstrong 8 yd rush (#17 W.Bettridge kick), 7-71, 00:59	31-28

TIME DETAILS

Kickoff time: 12:03 PM End of Game: 03:20 PM Total elapsed: 03:16

OFFICIALS

Referee: Marcus Woods Umpire: Jim Eckl Linesman: Troy Gray Line judge: Jim Casey Back judge: Keith Parham Field judge: Jim Biddle Side judge: Rick Santilli Center judge: Ryan Wingers Replay Official: Chris Junjulas

WEATHER

Weather: Sunny





TD

0 15 4.7

2 11

1 8

1

4 15 4.8

Long

40

40

Lg Avg

4 3.4

5.3

5.0

Sack

1

1

FULL GAME

NORTH CAROLINA

RUSHING			No.	G	ain	Le	oss	Net	т	D	Lg	3	Avg
Elijah Green			22		92		1	91	Τ.	1	17	7	4.1
Drake Maye			16		95	:	21	74		1	26	6	4.6
TEAM			2		0		3	-3	(C	0		-1.5
	Tota	ls:	40	1	87	1	25	162	:	2	26	6	4.0
		•											
PASSING			(C-A	-1	Y	ds	TD	L	.on	ıg	S	ack
Drake Maye			26	6-37	7-0	2	93	2		32	2		4
	Tot	als:	20	6-37	7-0	2	93	2		32	2		4
RECEIVING			TA	١R	No.	. \	Yard	s Y	AC	٦	٢D	L	ong
Josh Downs			1	6	15		166		83		1		32
Antoine Green			7	7	3		33		13		0		15
Kamari Morales			З	3	2		23		12		0		15
J.J. Jones			e	6	2		21		4		0		14
Elijah Green			2	2	1		22	1	24		1		22
D.J. Jones			1	1	1		14	1	20		0		14
Gavin Blackwell			1	1	1		9		0		0		9
Kobe Paysour			1	l	1		5		0		0		5
	Tot	als:	3	7	26		293	1	56		2		32
PUNTING			No).	Yds	\$	Avg	Lo	ong		n20)	ΤВ
Ben Kiernan			3	}	165	;	55.0	6	64		1		2
	Tot	als:	3	\$	165	5	55.0	e	64		1		2
DETUDNO		D			1		alvaf	<i>z</i>					
RETURNS	NI-	Pur			N		ckof				nter		
hat Dense	No	Yd	-	-g	No) '	Yds	Lg		lo	Yd	-	Lg
Josh Downs	2	57		38	0		0	0		0	0		0
George Pettaway	0	0		0	1		29	29)	0		0
Antoine Green	0	0		0	1		20	20) 1	0		0
Storm Duck	0	0		0	0		0	0	_	•	0		0
Totals: FIELD GOALS	2	57		38 Qtr	2	Tin	49 ne	29 ח	ist	1	0 B(esi	0
Noah Burnette			-	st		06:	-	1	35			00	
KICKOFFS			1	ы. о.		arc		Av		T	в		OB
Noah Burnette			-	6. 6		388	-	64.			3	T	1
ALL-PURPOSE			1	Jsh		cv	KF		'R		R	T	otal
Josh Downs			1	0	1	66	0	5	57	(0	2	223
Elijah Green				91		22	0		0		0		13
			1				1 0		-		-		

74

0

0

33 20

0

0 0

0 0 74

53

RUSHING No. Gain Loss Net Mike Hollins 16 76 1 75 Brennan Armstrong 12 71 7 64 6 Ronnie Walker Jr. 30 30 0 Xavier Brown 5 17 0 17 Totals: 39 194 186 8 PASSING Yds TD C-A-I Brennan Armstrong 17-35-1 232 0 Totals: 17-35-1 232 0

VIRGINIA

RECEIVING			TAR	No.	Yards	; Y/	AC	TD	Long
Sackett Wood Jr.			8	6	94	4	.9	0	33
Sean Wilson			8	5	61	!	5	0	15
Billy Kemp			7	2	17	2	2	0	12
Demick Starling			6	1	40	!	5	0	40
Xavier Brown			2	1	7	8	3	0	7
Ethan Davies			2	1	7	(C	0	7
Grant Misch			1	1	6	(C	0	6
Luke Wentz			1	0	0	(C	0	0
	Tot	als:	35	17	232	6	9	0	40
PUNTING			No.	Yds	Avg	Lo	ng	In20	ТВ
Daniel Sparks			4	187	46.8	5	2	0	1
Brennan Armstrong			1	32	32.0	3	2	0	1
	Tot	als:	5	219	43.8	5	2	0	2
RETURNS		Pun	t	I	Kickoff		I	nterc	ept
	No	Yds	: Lg	No	Yds	Lg	No	Yd	s Lg
Demials Otavilian							-	-	
Demick Starling	0	0	0	2	48	34	0	0	0

FIELD GOALS	Qtr	Tim	е	Dist	R	esult
KICKOFFS	No.	Yard	s	Avg	тв	OB
Brendan Farrell	4	260		65.0	3	0
ALL-PURPOSE	Rush	Rcv	KR	PR	IR	Total
Sackett Wood Jr.	0	94	0	0	0	94
Demick Starling	0	40	48	0	0	88
Mike Hollins	75	0	0	0	0	75
Brennan Armstrong	64	0	0	0	0	64

Antoine Green FUMBLES North Carolina - None

Drake Maye

Virginia - None





FULL GAME	UNC	UVA
FIRST DOWNS	29	25
Rushing	10	11
Passing	16	13
Penalty	3	1
NET YARDS RUSHING	162	186
Rushing Attempts	40	39
Average Per Rush	4.0	4.8
Rushing Touchdowns	2	4
Yards Gained Rushing	187	194
Yards Lost Rushing	25	8
NET YARDS PASSING	293	232
Completions-Attempts-Int	26-37-0	17-35-1
Average Per Attempt	7.9	6.6
Average Per Completion	11.3	13.6
Passing Touchdowns	2	0
TOTAL OFFENSE YARDS	455	418
Total offense plays	77	74
Average Gain Per Play	5.9	5.6
Fumbles: Number-Lost	0-0	0-0
Penalties: Number-Yards	5-45	8-47
PUNTS-YARDS	3-165	5-219
Average Yards Per Punt	55.0	43.8
Net Yards Per Punt	41.7	24.4
Inside 20	1	0
50+ Yards	2	2
Touchbacks	2	2
Fair catch	0	1
KICKOFF-YARDS	6-388	4-260
Average Yards Per Kickoff	64.7	65.0
Net Yards Per Kickoff	38.5	39
Touchbacks	3	3
Fair Catch Yards	0	0
Punt returns: Number-Yards-TD	2-57-0	0-0-0
Average Per Return	28.5	0.0
Kickoff returns: Number-Yds-TD	2-49-0	2-48-0
Average Per Return	24.5	24.0
nterceptions: Number-Yds-TD	1-0-0	0-0-0
Fumble Returns: Number-Yds-TD	0-0-0	0-0-0
Aiscellaneous Yards	0	0
Possession Time	33:38	26:22
1st Quarter	07:01	07:59
2nd Quarter	06:43	08:17
3rd Quarter	09:35	05:25
4th Quarter	10:19	04:41
Fhird-Down Conversions	7-14	7-13
Fourth-Down Conversions	2-3	1-1
Red-Zone Scores-Chances	4-5	4-4
Touchdowns	3-5	4-4
Field goals	1-5	0-4
Sacks By: Number-Yards	1-7	4-21
PAT Kicks	4-4	4-21
2Pts Conversions	4-4 0-0	4-4 0-0
Field Goals	1-1	
iciu Uudis	0	0-0 0





FULL GAME NORTH CAROLINA

#	Name	Solo	Ast	Total	Sacks-Yds	TFL-Yds	FF	FR-Yds	Int-Yds	BrUp	Blks	QBH
33	Cedric Gray	10	6	16	1.0-7	2.0-8	0	0-0	0-0	2	0	0
27	Giovanni Biggers	4	4	8	0.0-0	0.0-0	0	0-0	0-0	0	0	0
9	Cam'Ron Kelly	5	1	6	0.0-0	0.0-0	0	0-0	0-0	0	0	0
25	Kaimon Rucker	3	1	4	0.0-0	0.0-0	0	0-0	0-0	0	0	0
16	DeAndre Boykins	2	2	4	0.0-0	0.0-0	0	0-0	0-0	2	0	0
23	Power Echols	2	2	4	0.0-0	0.0-0	0	0-0	0-0	0	0	0
2	Don Chapman	2	2	4	0.0-0	0.0-0	0	0-0	0-0	0	0	0
4	Travis Shaw	3	0	3	0.0-0	0.0-0	0	0-0	0-0	0	0	0
1	Tony Grimes	1	2	3	0.0-0	0.0-0	0	0-0	0-0	0	0	0
98	Kevin Hester Jr.	0	3	3	0.0-0	0.0-0	0	0-0	0-0	0	0	0
17	Chris Collins	1	1	2	0.0-0	0.0-0	0	0-0	0-0	0	0	0
98	Noah Burnette	1	0	1	0.0-0	0.0-0	0	0-0	0-0	0	0	0
41	Kedrick Bingley-Jones	0	1	1	0.0-0	0.0-0	0	0-0	0-0	0	0	0
5	Jahvaree Ritzie	0	1	1	0.0-0	0.0-0	0	0-0	0-0	0	0	0
31	Will Hardy	0	1	1	0.0-0	0.0-0	0	0-0	0-0	0	0	0
44	Randy Caldwell	0	1	1	0.0-0	0.0-0	0	0-0	0-0	0	0	0
45	Jake Harkleroad	0	1	1	0.0-0	0.0-0	0	0-0	0-0	0	0	0
6	Lejond Cavazos	0	1	1	0.0-0	0.0-0	0	0-0	0-0	0	0	0
3	Storm Duck	0	1	1	0.0-0	0.0-0	0	0-0	1-0	2	0	0
8	Myles Murphy	0	1	1	0.0-0	0.0-0	0	0-0	0-0	0	0	0
	Totals	34	32	66	1.0-7	2.0-8	0	0-0	1-0	6	0	0

VIRGINIA

#	Name	Solo	Ast	Total	Sacks-Yds	TFL-Yds	FF	FR-Yds	Int-Yds	BrUp	Blks	QBH
7	James Jackson	7	4	11	1.0-6	1.0-6	0	0-0	0-0	0	0	0
9	Coen King	7	2	9	0.0-0	0.0-0	0	0-0	0-0	0	0	1
6	Nick Jackson	4	5	9	1.0-6	1.5-6	0	0-0	0-0	0	0	2
94	Aaron Faumui	1	7	8	0.0-0	0.5-1	0	0-0	0-0	0	0	0
20	Jonas Sanker	6	0	6	0.0-0	0.0-0	0	0-0	0-0	0	0	0
0	Antonio Clary	4	2	6	0.0-0	0.0-0	0	0-0	0-0	0	0	0
23	Fentrell Cypress II	5	0	5	0.0-0	0.0-0	0	0-0	0-0	0	0	0
19	Olasunkonmi Agunloye	2	1	3	1.0-4	1.0-4	0	0-0	0-0	0	0	0
82	Kameron Butler	1	2	3	0.0-0	0.0-0	0	0-0	0-0	0	0	1
3	Anthony Johnson	1	1	2	0.0-0	0.0-0	0	0-0	0-0	0	0	0
1	Paul Akere	1	1	2	1.0-5	1.0-5	0	0-0	0-0	0	0	1
90	Jahmeer Carter	0	2	2	0.0-0	0.0-0	0	0-0	0-0	0	0	0
15	Chico Bennett, Jr.	1	0	1	0.0-0	0.0-0	0	0-0	0-0	0	0	0
38	Daniel Sparks	1	0	1	0.0-0	0.0-0	0	0-0	0-0	0	0	0
20	Xavier Brown	0	1	1	0.0-0	0.0-0	0	0-0	0-0	0	0	0
85	Grant Misch	0	1	1	0.0-0	0.0-0	0	0-0	0-0	0	0	0
31	Micah Gaffney	0	1	1	0.0-0	0.0-0	0	0-0	0-0	0	0	0
29	Dave Herard	0	1	1	0.0-0	0.0-0	0	0-0	0-0	0	0	0
91	Jack Camper	0	1	1	0.0-0	0.0-0	0	0-0	0-0	0	0	0
	Totals	41	32	73	4.0-21	5.0-22	0	0-0	0-0	0	0	5





NORTH CAROLINA

-					
Pos	##	OFFENSE	Pos	##	OFFENSE
QB	10	Maye, Drake	WR	4	Kemp, Billy
WR	11	Downs, Josh	TE	44	Wood Jr., Sackett
RB	21	Green, Elijah	QB	5	Armstrong, Brennan
WR	3	Green, Antoine	OL	51	Furnish, Ty
WR	5	Jones, J.J.	WR	6	Starling, Demick
OL	63	Montilus, Ed	OL	65	Leech, Jonathan
OL	65	Gaynor, Corey	OL	67	Devine, Derek
OL	72	Richards, Asim	OL	68	Taylor, Logan
OL	75	Rolland, Spencer	RB	7	Hollins, Mike
OL	76	Barnes, William	OL	77	Josey, Noah
TE	88	Morales, Kamari	TE	85	Misch, Grant
Pos	##	DEFENSE	Pos	##	DEFENSE
DB	1	Grimes, Tony	DB	0	Clary, Antonio
DB	16	Boykins, DeAndre	LB	15	Bennett, Jr., Chico
DL	17	Collins, Chris	DB	20	Sanker, Jonas
LB	23	Echols, Power	DB	23	Cypress II, Fentrell
DB	27	Biggers, Giovanni	DB	3	Johnson, Anthony
DB	3	Duck, Storm	LB	6	Jackson, Nick
LB	33	Gray, Cedric	LB	7	Jackson, James
DL	5	Ritzie, Jahvaree	DL	82	Butler, Kameron
DL	8	Murphy, Myles	DB	9	King, Coen
DB	9	Kelly, Cam'Ron	DL	90	Carter, Jahmeer
DL	98	Hester Jr., Kevin	DL	94	Faumui, Aaron

VIRGINIA

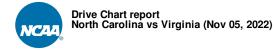
North Carolina

0-Conley, Ja'Qurious, 11-Dillworth, RaRa, 13-Egbuna, Obi, 15-Hollins, DeAndre, 18-Nesbit, Bryson, 18-Holliday, Christopher, 2-Chapman, Don, 2-Blackwell, Gavin, 23-Pettaway, George, 24-Hamrick, Malaki, 25-Rucker, Kaimon, 26-Jones, D.J., 29-Allen, Marcus, 31-Hardy, Will, 36-Brooks, Jalen, 4-Shaw, Travis, 41-Bingley-Jones, Kedrick, 44-Caldwell, Randy, 45-Harkleroad, Jake, 52-Adorno, Jonathan, 53-Macrae, Gibson, 57-Baker, Cayden, 6-Cavazos, Lejond, 61-Little, Drew, 62-Triplett, Spencer, 64-McGowan, Malik, 8-Paysour, Kobe, 81-Copenhaver, John, 82-Karr, Kendall, 83-Olson, Justin, 91-Kiernan, Ben, 92-Maynard, Cole, 93-Cowan, Jacolbe, 98-Burnette, Noah

Virginia

1-Akere, Paul, 13-Rayman, Jared, 16-Woolfolk, Jay, 16-McDonald, Trey, 17-Bettridge, Will, 18-Diatta, Michael, 18-Clifford, Josh, 19-Agunloye, Olasunkonmi, 20-Brown, Xavier, 22-Gaines, Elijah, 26-Davies, Ethan, 27-Long, Langston, 28-Brady, Sam, 29-Herard, Dave, 30-Bracey, Stevie, 31-Gaffney, Micah, 32-Walker Jr., Ronnie, 38-Sparks, Daniel, 40-Farrell, Brendan, 45-Livingston, Aidan, 49-McCarron, Josh, 5-Chalmers, Chayce, 51-Attaway, Ryan, 52-Boley, McKale, 71-Teter, Zachary, 76-Flores, John Paul, 8-Bratton, Darrius, 80-Wentz, Luke, 86-Wilson, Sean, 88-Gay, Karson, 89-Rawlings, Joshua, 91-Camper, Jack, 93-Horton, Jonathan





NORTH CAROLINA

			Drive Sta	rted		Drive B	Consumed		
Team	Qtr	Spot	Time	Obtained	Spot	Time	How lost	PI - Yds	TOP
UNC	1st	UNC25	10:48	Kickoff	UVA17	06:32	*FIELD GOAL	11 - 58	04:16
UNC		UNC22	04:22	Interception	UVA49	01:37	Punt	6 - 29	02:45
UNC	2nd	UNC20	12:32	Punt	UVA00	06:47	*TOUCHDOWN	13 - 80	05:45
UNC		UNC25	02:04	Kickoff	UNC25	01:21	Punt	3 - 0	00:43
UNC		UNC39	00:15	Punt	UVA38	00:00	End of half	2 - 23	00:15
UNC	3rd	UNC25	15:00	Kickoff	UVA00	12:05	*TOUCHDOWN	8 - 75	02:55
UNC		UNC29	07:49	Kickoff	UVA00	04:13	*TOUCHDOWN	8 - 71	03:36
UNC		UNC20	03:04	Punt	UVA00	13:19	*TOUCHDOWN	11 - 80	04:45
UNC	4th	UNC36	11:18	Punt	UNC48	07:35	Punt	7 - 12	03:43
UNC		UVA37	05:54	Punt	UVA29	04:23	Downs	4 - 8	01:31
UNC		UVA23	03:24	Kickoff	UVA03	00:00	End of half	5 - 20	03:24

North Carolina	Q1	Q2	Q3	Q4	H1	H2	Total
Time of possession	07:01	06:43	09:35	10:19	13:44	19:54	33:38
3rd down conversions	1-3	1-2	4-5	1-4	2-5	5-9	7-14
Average field position	UNC24	UNC28	UNC25	UVA41	UNC26	UNC42	UNC35
4th down conversions	0-0	0-0	1-1	1-2	0-0	2-3	2-3

VIRGINIA

Average field position

4th down conversions

	I		Drive Star	ed			Driv	ve Ended		Consu	Imed
Team	Qtr	Spot	Time	Obtained	1	Spot	Time		How lost	PI - Yds	TOP
UVA	1st	UVA35	15:00	Kickoff		UNC00	10:48	*7	FOUCHDOWN	9 - 65	04:12
UVA		UVA25	06:32	Kickoff		UNC39	04:22		Interception	6 - 36	02:10
UVA		UVA20	01:37	Punt		UNC32	12:32		Punt	10 - 48	04:05
UVA	2nd	UVA25	06:47	Kickoff		UNC00	02:04	*7	FOUCHDOWN	13 - 75	04:43
UVA		UVA11	01:21	Punt		UVA30	00:15		Punt	6 - 19	01:06
UVA	3rd	UVA25	12:05	Kickoff		UNC00	07:49	*7	FOUCHDOWN	10 - 75	04:16
UVA		UVA35	04:13	Kickoff		UVA48	03:04		Punt	5 - 13	01:09
UVA	4th	UVA14	13:19	Kickoff		UVA22	11:18		Punt	3 - 8	02:01
UVA		UVA20	07:35	Punt		UVA32	05:54		Punt	5 - 12	01:41
UVA		UVA29	04:23	Downs		UNC00	03:24	*7	FOUCHDOWN	7 - 71	00:59
Virginia				Q1	Q2	G	3	Q4	H1	H2	Total
Time of po	ssession		0	7:59	08:17	05	:25	04:41	16:16	10:06	26:22
3rd down c	onversions			2-3	3-4	1-	-3	1-3	5-7	2-6	7-13

UVA30

1-1

UVA21

0-0

UVA23

0-0

UVA25

1-1

UVA24

1-1

UVA27

0-0

UVA18

0-0





			Drive Sta	rted		Drive E	Ended	Consu	Consumed		
Team	Qtr	Spot	Time	Obtained	Spot	Time	How lost	PI - Yds	TOP		
UVA	1st	UVA35	15:00	Kickoff	UNC00	10:48	*TOUCHDOWN	9 - 65	04:12		
UNC		UNC25	10:48	Kickoff	UVA17	06:32	*FIELD GOAL	11 - 58	04:16		
UVA		UVA25	06:32	Kickoff	UNC39	04:22	Interception	6 - 36	02:10		
UNC		UNC22	04:22	Interception	UVA49	01:37	Punt	6 - 29	02:45		
UVA		UVA20	01:37	Punt	UNC32	12:32	Punt	10 - 48	04:05		
UNC	2nd	UNC20	12:32	Punt	UVA00	06:47	*TOUCHDOWN	13 - 80	05:45		
UVA		UVA25	06:47	Kickoff	UNC00	02:04	*TOUCHDOWN	13 - 75	04:43		
UNC		UNC25	02:04	Kickoff	UNC25	01:21	Punt	3 - 0	00:43		
UVA		UVA11	01:21	Punt	UVA30	00:15	Punt	6 - 19	01:06		
UNC		UNC39	00:15	Punt	UVA38	00:00	End of half	2 - 23	00:15		
UNC	3rd	UNC25	15:00	Kickoff	UVA00	12:05	*TOUCHDOWN	8 - 75	02:55		
UVA		UVA25	12:05	Kickoff	UNC00	07:49	*TOUCHDOWN	10 - 75	04:16		
UNC		UNC29	07:49	Kickoff	UVA00	04:13	*TOUCHDOWN	8 - 71	03:36		
UVA		UVA35	04:13	Kickoff	UVA48	03:04	Punt	5 - 13	01:09		
UNC		UNC20	03:04	Punt	UVA00	13:19	*TOUCHDOWN	11 - 80	04:45		
UVA	4th	UVA14	13:19	Kickoff	UVA22	11:18	Punt	3 - 8	02:01		
UNC		UNC36	11:18	Punt	UNC48	07:35	Punt	7 - 12	03:43		
UVA		UVA20	07:35	Punt	UVA32	05:54	Punt	5 - 12	01:41		
UNC		UVA37	05:54	Punt	UVA29	04:23	Downs	4 - 8	01:31		
UVA		UVA29	04:23	Downs	UNC00	03:24	*TOUCHDOWN	7 - 71	00:59		
UNC		UVA23	03:24	Kickoff	UVA03	00:00	End of half	5 - 20	03:24		



				. .				
North Carolina wina tasa	and deferes LIVA	will receives I						
North Carolina wins toss #98 N.Bu Virginia drive starts at	rnette kickoff 64 y					VA35 (#98 N.B	urnette), out of bounds.	
1-10 UVA35 No Huddl		rmstrong pas	s complete sh	ort left to	#44 S.Wood Jr. for 5	vards to the l	JVA40 (#33 C.Grav).	
							A45 (#27 G.Biggers), 1ST	P1
1-10 UVA45 No Huddl	e-Shotgun #5 B.A	rmstrong rush	n left for 4 yard	ds gain to	the UVA49 (#33 C.0	Gray).		_
2-6 UVA49 No Huddl	e-Shotgun #5 B.A	rmstrong rusł	n left for 8 yard	ds gain to	the UNC43, out of b	ounds at UNC	43, 1ST DOWN.	R2
1-10 UNC43 No Huddl 2-10 UNC43 No Huddl						0 varde to the	LINC23 (#27 G Biggers:	P3
	ay), 1ST DOWN.	inistiony pas	s complete de		#44 3.0000 01.101 2			13
1-10 UNC23 No Huddl		Brown rush m	niddle for 4 yai	ds gain to	the UNC19 (#33 C	Gray).		
2-6 UNC19 No Huddl								R4
1-G UNC04 No Huddl UNC03 #17 W.Be	e-Shotgun #5 B.A	rmstrong rust	1 left for 4 yar	ds gain to	the UNC00 TOUCH	DOWN, clock 1	0:48.	
	allinge kick allern	рі доба (п. #	North Caro					
				65 yards,	•			I
	rrell kickoff 65 yar	ds to the UNC						
North Carolina drive st				بمام مرمانم الم				
1-10 UNC25 No Huddl 2-1 UNC34 No Huddl							ackson)	
							0 (#20 J.Sanker), 1ST	P1
DOWN.	•		·	•				
1-10 UNC40 No Huddl								Do
2-10 UNC40 No Huddl		Maye pass co	omplete deep	right to #8	8 K.Morales for 15	ards to the UV	A45 (#7 J.Jackson), out	P2
1-10 UVA45 No Huddl	s, 1ST DOWN. e-Shotaun #10 D	Mave pass co	omplete deep	left to #11	J Downs for 12 var	ds to the LIVA3	3 (#0 A Clary) out of	P3
	ST DOWN.	inayo pado oc			oldonno for fill yar			10
1-10 UVA33 No Huddl						King), 1ST DOV	VN.	R4
1-G UVA07 No Huddl								
2-G UVA07 No Huddl 3-G UVA06 PENALTY						a to the UVAU6	, End Of Play.	
3-G UVA11 No Huddl						son).		
4-G UVA17 #98 N.Bu	rnette field goal a	ttempt from 3	5 yards GOO) (H: #92	C.Maynard, LS: #62	S.Triplett), clo	ck 06:32.	
			North Caro	,				
#98 N Bu	rnette kickoff 65 y	ards to the U		58 yards, ack	04:16			
Virginia drive starts at	06:32			4011.				
1-10 UVA25 No Huddl	e-Shotgun #5 B.A							
2-10 UVA25 No Huddl								DE
3-4 UVA31 No Huddl 1ST DOW		rmstrong pas	s complete de	ep lett to	#86 S. Wilson for 15	yards to the U	VA46 (#27 G.Biggers),	P5
1-10 UVA46 No Huddl 1ST DOW	e-Shotgun #5 B.A	rmstrong pas	s complete de	ep middle	to #86 S.Wilson for	13 yards to the	e UNC41 (#9 C.Kelly),	P6
1-10 UNC41 PENALTY		(#68 L.Taylor) 5 vards from	UNC41 t	0 UNC46. NO PLAY	•		
1-15 UNC46 No Huddl	e-Shotgun #5 B.A	rmstrong pas	s complete sh	ort right to	#20 X.Brown for 7	yards to the UN	NC39 (#9 C.Kelly).	
2-8 UNC39 No Huddl	e-Shotgun #5 B.A	rmstrong pas	s intercepted	oy #3 S.D	uck at UNC22 broke	n up by #33 C.	Gray, End Of Play.	
North Carolina drive st	arts at 04:22		6 plays, 3	36 yards,	02:10			
1-10 UNC22 No Huddl		Maye pass co	omplete short	right to #3	A.Green for 7 yards	s to the UNC29	(#23 F.Cypress II).	
					ne UNC32 (#9 Ć.Kin			R5
1-10 UNC32 No Huddl							DOWN.	R6
1-10 UNC49 No Huddl	e-Shotaun #21 E.						vekson)	
		Mayo ruch mi						
	e-Shotgun #10 D.							
3-8 UVA49 No Huddl 4-8 UVA49 #91 B.Kie	e-Shotgun #10 D. e-Shotgun #10 D.	Maye pass in	complete sho	rt right to a	the UVA49 (#94 A.F #5 J.Jones QB hurrie			
4-8 UVA49 #91 B.Kie	e-Shotgun #10 D. e-Shotgun #10 D. rnan punt 49 yard	Maye pass in	complete sho 00, Touchbacl	rt right to a	t5 J.Jones QB hurrie			
4-8 UVA49 #91 B.Kie Virginia drive starts at	e-Shotgun #10 D. e-Shotgun #10 D. man punt 49 yard 01:37	Maye pass in ds to the UVA	complete shor 00, Touchbacl <i>6 plays, 2</i>	t right to # <. 29 yards,	ŧ5 J.Jones QB hurrie 02:45	ed by #1 P.Ake	re. É	
4-8 UVA49 #91 B.Kie Virginia drive starts at 1-10 UVA20 No Huddl	e-Shotgun #10 D. e-Shotgun #10 D. man punt 49 yard 01:37 e-Shotgun #7 M.H	Maye pass in ds to the UVA Hollins rush le	complete sho 00, Touchback <i>6 plays, 2</i> ft for 8 yards g	t right to i «. 29 <i>yards,</i> jain to the	#5 J.Jones QB hurrie <i>02:45</i> UVA28 (#41 K.Bing	ed by #1 P.Ake ley-Jones; #9 (re. É	
4-8 UVA49 #91 B.Kie Virginia drive starts at 1-10 UVA20 No Huddl 2-2 UVA28 No Huddl	e-Shotgun #10 D. e-Shotgun #10 D. man punt 49 yard 01:37 e-Shotgun #7 M.H e-Shotgun #7 M.H	Maye pass in ds to the UVA Hollins rush le Hollins rush le	complete shoi 00, Touchbacl <i>6 plays, 2</i> ft for 8 yards g ft for 1 yard ga	t right to a c. 29 <i>yards,</i> gain to the ain to the l	ŧ5 J.Jones QB hurrie 02:45	ed by #1 P.Ake ley-Jones; #9 (re. ´ C.Kelly).	R7
4-8 UVA49 #91 B.Kie Virginia drive starts at 1-10 UVA20 No Huddl 2-2 UVA28 No Huddl 3-1 UVA29 No Huddl 1-10 UVA34 No Huddl	e-Shotgun #10 D. e-Shotgun #10 D. rnan punt 49 yard e-Shotgun #7 M.H e-Shotgun #7 M.H e #5 B.Armstrong e-Shotgun #32 R.	Maye pass in ds to the UVA Hollins rush le Hollins rush le rush middle f Walker Jr. rus	complete shoi 00, Touchbacl <i>6 plays, 2</i> ft for 8 yards <u>g</u> ft for 1 yard ga for 5 yards gai sh middle for 8	t right to # c. 29 yards, gain to the ain to the U h to the U yards ga	≴5 J.Jones QB hurrie 02:45 UVA28 (#41 K.Bing JVA29 (#4 T.Shaw) VA34 (#27 G.Bigger in to the UVA42 (#9	ed by #1 P.Ake ley-Jones; #9 (s; #33 C.Gray) C.Kelly).	re. C.Kelly). , 1ST DOWN.	
4-8 UVA49 #91 B.Kie Virginia drive starts at 1-10 UVA20 No Huddl 2-2 UVA28 No Huddl 3-1 UVA29 No Huddl	e-Shotgun #10 D. e-Shotgun #10 D. rnan punt 49 yard e-Shotgun #7 M.H e-Shotgun #7 M.H e #5 B.Armstrong e-Shotgun #32 R.	Maye pass in ds to the UVA Hollins rush le Hollins rush le rush middle f Walker Jr. rus	complete shoi 00, Touchbacl <i>6 plays, 2</i> ft for 8 yards <u>g</u> ft for 1 yard ga for 5 yards gai sh middle for 8	t right to # c. 29 yards, gain to the ain to the U h to the U yards ga	≴5 J.Jones QB hurrie 02:45 UVA28 (#41 K.Bing JVA29 (#4 T.Shaw) VA34 (#27 G.Bigger in to the UVA42 (#9	ed by #1 P.Ake ley-Jones; #9 (s; #33 C.Gray) C.Kelly).	re. C.Kelly). , 1ST DOWN.	R7 R8
4-8 UVA49 #91 B.Kie Virginia drive starts at 1-10 UVA20 No Huddl 2-2 UVA28 No Huddl 3-1 UVA29 No Huddl 1-10 UVA34 No Huddl	e-Shotgun #10 D. e-Shotgun #10 D. rnan punt 49 yard e-Shotgun #7 M.H e-Shotgun #7 M.H e #5 B.Armstrong e-Shotgun #32 R.	Maye pass in ds to the UVA Hollins rush le Hollins rush le rush middle f Walker Jr. rus Walker Jr. rus	complete shoi 00, Touchbacl <i>6 plays, 2</i> ft for 8 yards <u>g</u> ft for 1 yard ga for 5 yards gai sh middle for 8	t right to # c. 29 yards, gain to the ain to the U h to the U yards ga	≴5 J.Jones QB hurrie 02:45 UVA28 (#41 K.Bing JVA29 (#4 T.Shaw) VA34 (#27 G.Bigger in to the UVA42 (#9	ed by #1 P.Ake ley-Jones; #9 (s; #33 C.Gray) C.Kelly).	re. C.Kelly). , 1ST DOWN.	

		Time		1st D	owns		Conve	ersions			
Summary	Score	Poss	R	Р	Х	Т	3rd	4td	Rushing	Passing	Penalties
North Carolina	3	07:01	3	3	0	6	1-3	0-0	8-50	5-8-0-42	1-5
Virginia	7	07:59	4	4	0	8	2-2	0-0	11-70	6-9-1-65	1-5





FIRST QUARTER								UNC				UVA		
Score								3				7		
FIRST DOWNS								6				8		
RUSHES-YARDS (N	ET)							8-50				11-70	0	
PASSING YDS (NET)							42				65		
Passes Cmp-Att-Int								5-8-0				6-9-1	1	
TOTAL OFFENSE P	LAYS-YAF	rds						16-92				20-13	5	
Fumble Returns-Yard	S							0-0				0-0		
Punt Returns-Yards								0-0				0-0		
Kickoff Returns-Yard	S							0-0				1-34	ŀ	
Interception Returns-	Yards							1-0				0-0		
Punts (Number-Avg)								1-49.0				0-0.0)	
Fumbles-Lost								0-0				0-0		
Penalties-Yards								1-5				1-5		
Possession Time								07:01				07:59	9	
Third-Down Conversion	ons							1 of 3				2 of 2	2	
Fourth-Down Convers	sions							0 of 0				0 of (0	
Red-Zone Scores-Cha	ances							1-1				1-1		
	NOR	TH C	AROLIN	4					VIRG	NIA				
Rushing	No.	Gain	Loss	Net	TD L	.g Avg	Rushing	No.	Gain	Loss	Net	TD	Lg	Avç
Elijah Green	5	29	1	28	0 -	7 5.6	Mike Hollins	4	30	0	30	0	15	7.5
Drake Maye	3	28	6	22	0 2	26 7.3	Brennan Armstrong	4	21	0	21	1	8	5.2
							Ronnie Walker Jr.	2	15	0	15	0	8	7.5
							Xavier Brown	1	4	0	4	0	4	4.0
Passing	C-A-I	١	/ds T	DI	ong	Sack	Passing	C-A-I	Y	ds 1	D	Long	g	Sack
Drake Maye	5-8-0		42 ()	15	1	Brennan Armstrong	6-9-1	(65	0	20		0
Receiving	TAR	No.	Yards	YAC	; TD	Long	Receiving	TAR	No.	Yards	YA	C	TD	Long
Josh Downs	3	3	20	14	0	12	Sean Wilson	3	3	33	1		0	15
Kamari Morales	2	1	15	6	0	15	Sackett Wood Jr.	2	2	25	10	3	0	20
Antoine Green	2	1	7	0	0	7	Xavier Brown	1	1	7	8		0	7
J.J. Jones	1	0	0	0	0	0	Demick Starling	2	0	0	0		0	0
Punting	No.	Yds	Avg	Long	ln2	0 TB	Punting	No.	Yds	Avg	Lon	g	In20	тв
Ben Kiernan	1	49	49.0	49	0	1								
Punt Returns	No.		Yards	TC)	Long	Punt Returns	No.		Yards	٦	ГD	L	ong
Kick Returns	No.		Yards	TC)	Long	Kick Returns	No.		Yards	1	ГD	L	ong
						•	Demick Starling	1		34		0		34
Tackles	UA-A	1	Total	Sa	acks	TFL	Tackles	UA-	Α	Total	5	Sacks		TFL
Cedric Gray	3-2		5	C).0	0.0	Aaron Faumui	0-3		3		0.0		0.5
Cam'Ron Kelly	3-1		4	C).0	0.0	Nick Jackson	2-1		3		1.0		1.5
Giovanni Biggers	2-2		4).0	0.0	Antonio Clary	1-1		2		0.0		0.0
Chris Collins	1-1		2		0.0	0.0	Coen King	2-0		2		0.0		0.0
Qtr Time Scoring							ů –							V-H
1st 10:48 UVA - #5	-	na 4	/d rush (#*	7 W Bo	ttridae k	ick) 9-65	4.12							0-7
	ຸມ.ກາມອິດປ	/''y +)	ru iusii (#	, ww.De	unuye N	ion <i>j</i> , 3-00,	T. 1 G							0-7





1-10 UVA49 No Huddle-Shotgun #5 B.Armstrong pass incomplete short left to #6 D.Starling.

			No Huddle-Shotgun #5 B.Armstrong pass incomplete short left to #6 D.Starling. No Huddle-Shotgun #5 B.Armstrong pass complete deep left to #44 S.Wood Jr. for 14 yards to the UNC37 (#33 C.Gray;	P9
	1-10		#16 D.Boykins), 1ST DOWN. No Huddle-Shotgun #20 X.Brown rush right for 4 yards gain to the UNC33 (#27 G.Biggers).	
			No Huddle-Shotgun #7 M.Hollins rush middle for 1 yard loss to the UNC34 (#33 C.Gray).	
			No Huddle-Shotgun #7 M.Hollins rush right for 2 yards gain to the UNC32 (#23 P.Echols).	
	4-5	UNC32	#5 B.Armstrong punt 32 yards to the UNC00, Touchback. 10 plays, 48 yards, 04:05	
			a drive starts at 12:32	
			No Huddle-Shotgun #10 D.Maye rush middle for 7 yards gain to the UNC27, End Of Play. No Huddle-Shotgun #21 E.Green rush middle for 14 yards gain to the UNC41 (#20 J.Sanker), 1ST DOWN.	R7
			No Huddle-Shotgun #10 D.Maye pass complete short left to #11 J.Downs for 1 yard to the UNC42 (#7 J.Jackson).	117
			No Huddle-Shotgun #10 D.Maye pass incomplete short left to #5 J.Jones QB hurried by #6 N.Jackson.	ПО
	3-9	UNC42	No Huddle-Shotgun #10 D.Maye pass complete deep left to #11 J.Downs for 11 yards to the UVA47 (#20 J.Sanker), 1ST DOWN.	P8
	1-10	UVA47	No Huddle-Shotgun #10 D.Maye pass complete short right to #88 K.Morales for 8 yards to the UVA39 (#7 J.Jackson; #3 A.Johnson).	
	2-2	UVA39	No Huddle-Shotgun #10 D.Maye pass complete short middle to #5 J.Jones for 7 yards to the UVA32 (#23 F.Cypress II), 1ST DOWN.	P9
	1-10	UVA32	No Huddle-Shotgun #21 E.Green rush middle for 2 yards gain to the UVA30 (#94 A.Faumui) PENALTY UNC Personal Foul (#88 K.Morales) 15 yards from UVA32 to UVA47. NO PLAY.	
		UVA47	No Huddle-Shotgun #10 D.Maye pass complete short right to #11 J.Downs for 1 yard to the UVA46 (#20 J.Sanker).	
			No Huddle-Shotgun #10 D.Maye pass incomplete short left to #88 K.Morales PENALTY UVA Pass Interference (#20 J.Sanker) 15 yards from UVA46 to UVA31, 1ST DOWN. NO PLAY.	X10
		UVA31 UVA31	No Huddle-Shotgun #10 D.Maye pass incomplete short middle to #3 A.Green. No Huddle-Shotgun #10 D.Maye rush right for 11 yards gain to the UVA20, out of bounds at UVA20, 1ST DOWN.	R11
			No Huddle-Shotgun #10 D.Maye pass complete deep left to #11 J.Downs for 14 yards to the UVA06 (#23 F.Cypress II), 1ST DOWN.	
			No Huddle-Shotgun #10 D.Maye rush middle for 1 yard gain to the UVA05 (#6 N.Jackson; #7 J.Jackson).	
	2-G	UVA05	No Huddle-Shotgun #10 D.Maye rush left for 5 yards gain to the UVA00 TOUCHDOWN, clock 06:47. #98 N.Burnette kick attempt good (H: #92 C.Maynard, LS: #62 S.Triplett).	
Γ		07403	North Carolina 10, Virginia 7.	
-			13 plays, 80 yards, 05:45	
	Virair	nia drive	#98 N.Burnette kickoff 65 yards to the UVA00, Touchback. starts at 06:47	
	1-10	UVA25	No Huddle-Shotgun #5 B.Armstrong pass incomplete short left to #4 B.Kemp.	
			No Huddle-Shotgun #7 M.Hollins rush middle for 2 yards gain to the UVA27 (#33 C.Gray).	D10
		UVA27 UVA38	No Huddle-Shotgun #5 B.Armstrong rush left for 11 yards gain to the UVA38 (#33 C.Gray; #23 P.Echols), 1ST DOWN. No Huddle-Shotgun #7 M.Hollins rush right for 5 yards gain to the UVA43 (#9 C.Kelly).	R10
			No Huddle-Shotgun #5 B.Armstrong pass complete short left to #85 G.Misch for 6 yards to the UVA49 (#33 C.Gray), 1ST DOWN.	P11
			No Huddle-Shotgun #5 B.Armstrong rush left for 11 yards gain to the UNC40 (#33 C.Gray), 1ST DOWN.	R12
			No Huddle-Shotgun #5 B.Armstrong pass complete short left to #26 E.Davies for 7 yards to the UNC33 (#16 D.Boykins). No Huddle-Shotgun #32 R.Walker Jr. rush left for 5 yards gain to the UNC28 (#2 D.Chapman; #5 J.Ritzie), 1ST DOWN.	R13
	1-10	UNC28	PENALTY UNC Delay Of Game (#5 J.Ritzie) 5 yards from UNC28 to UNC23. NO PLAY.	1110
	1-5	UNC23	No Huddle-Shotgun #32 R.Walker Jr. rush left for 7 yards gain to the UNC16 (#23 P.Echols), 1ST DOWN.	R14
	2-10	UNC16	No Huddle-Shotgun #5 B.Armstrong pass incomplete short middle to #6 D.Starling broken up by #3 S.Duck. No Huddle-Shotgun #20 X.Brown rush middle for 2 yards gain to the UNC14 (#4 T.Shaw).	
			No Huddle-Shotgun #5 B.Armstrong pass complete deep left to #44 S.Wood Jr. for 11 yards to the UNC03 (#27 G.Biggers; #31 W.Hardy), 1ST DOWN.	P15
	1-G	UNC03	No Huddle-Shotgun #20 X.Brown rush middle for 3 yards gain to the UNC00 TOUCHDOWN, clock 02:04.	
г		UNC03	#17 W.Bettridge kick attempt good (H: #13 J.Rayman, LS: #45 A.Livingston).	
L			North Carolina 10, Virginia 14. 13 plays, 75 yards, 04:43	
		• •	#40 B.Farrell kickoff 65 yards to the UNC00, Touchback.	
			a drive starts at 02:04 No Huddle-Shotgun #10 D.Maye pass complete short left to #8 K.Paysour for 5 yards to the UNC30 (#23 F.Cypress II).	
			No Huddle-Shotgun #10 D.Maye pass incomplete short right to #3 A.Green.	
			No Huddle-Shotgun #10 D.Maye sacked for loss of 5 yards to the UNC25 (#1 P.Akere). (01:29) Timeout by UVA.	
	4-10	UNC25	#91 B.Kiernan punt 64 yards to the UVA11, out of bounds at UVA11.	
	Virgir	nia drive	<i>3 plays, 0 yards, 00:43</i> starts at 01:21	
			No Huddle-Shotgun #7 M.Hollins rush left for 7 yards gain to the UVA18 (#1 T.Grimes). (01:13) Timeout by UNC.	
	2-3	UVA18	No Huddle-Shotgun #7 M.Hollins rush left for 2 yards gain to the UVA20 (#33 C.Gray). (01:08) Timeout by UNC.	
	3-1 1-10		No Huddle-Shotgun #7 M.Hollins rush middle for 5 yards gain to the UVA25 (#27 G.Biggers), 1ST DOWN. No Huddle-Shotgun #5 B.Armstrong pass incomplete short right to #6 D.Starling.	R16
	2-10	UVA25	No Huddle-Shotgun #5 B.Armstrong rush middle for 5 yards gain to the UVA30 (#33 C.Gray; #98 K.Hester Jr.).	
	3-5		No Huddle-Shotaun #5 B Armstrong pass incomplete short middle to #11 S Wood Ir, broken up by #33 C Gray	

2nd Quarter

- UVA30 No Huddle-Shotgun #5 B.Armstrong pass incomplete short middle to #44 S.Wood Jr. broken up by #33 C.Gray. UVA30 #38 D.Sparks punt 50 yards to the UNC20 #11 J.Downs return 19 yards to the UNC39 (#20 X.Brown; #85 G.Misch). 3-5
- 4-5 6 plays, 19 yards, 01:06

North Carolina drive starts at 00:15

POWERED BY genius sports



1-10 UNC39 No Huddle-Shotgun #10 D.Maye rush middle for 3 yards gain to the UNC42 (#15 C.Bennett, Jr.).

(00:07) Timeout by UNC. 2-7 UNC42 No Huddle-Shotgun #10 D.Maye pass complete deep left to #11 J.Downs for 20 yards to the UVA38 (#7 J.Jackson), 1ST P13 DOWN. 2 plays, 23 yards, 00:15

		Time		1st D	owns		Conve	ersions			
Summary	Score	Poss	R	Р	Х	Т	3rd	4td	Rushing	Passing	Penalties
North Carolina	7	06:43	2	4	1	7	1-2	0-0	7-36	8-11-0-67	2-20
Virginia	7	08:17	5	3	0	8	3-5	0-0	15-70	4-9-0-38	1-15





							l	JNC				UVA		
Score								7				7		
FIRST DOWNS								7				8		
RUSHES-YARDS (NE	ET)						7	7-36				15-70)	
PASSING YDS (NET))							67				38		
Passes Cmp-Att-Int							8	-11-0				4-9-0)	
TOTAL OFFENSE PL	AYS-YA	RDS					18	3-103				24-10	8	
Fumble Returns-Yards	6							0-0				0-0		
Punt Returns-Yards								1-19				0-0		
Kickoff Returns-Yards	;							0-0				0-0		
nterception Returns-	ards							0-0				0-0		
Punts (Number-Avg)							1.	-64.0				2-41.0	C	
Fumbles-Lost								0-0				0-0		
Penalties-Yards								2-20				1-15		
Possession Time							0	6:43				08:17	7	
Third-Down Conversio	ns						-	of 2				3 of 5		
Fourth-Down Convers	-							of 0				0 of 0		
Red-Zone Scores-Cha								1-1				1-1		
		тн си		Δ					VIRGI	ΝΙΔ				
Rushing	No.	Gain	Loss	Net TI) Lg	Avg	Rushing	No.	Gain	Loss	Net	TD	Lg	Av
Drake Maye	6	27	5	22 1		3.7	Brennan Armstrong	3	27	0	27	0	11	9.
Elijah Green	1	14	0	14 0		14.0	Mike Hollins	7	23	1	22	0	7	3.
	•	••	Ū				Ronnie Walker Jr.	2	12	0	12	0	7	6.0
							Xavier Brown		. –		9	1		3.0
								3	y y	0	м		4	
Passing	C-A-	1	Yds]	FD Lo	ona	Sack		3 C-A-I	9 Y	0 ds T	-		4	
	C-A- 8-11-				ong	Sack	Passing	C-A-I	Y	ds T	D.	Long		Sack
Drake Maye	C-A- 8-11- TAR	0	67	0 2	20	1	Passing Brennan Armstrong	-	Y	ds T 38	-	Long	1	Sack 0
Drake Maye Receiving	8-11- TAR	0 No.	67 Yards	0 2 YAC	20 TD	1 Long	Passing Brennan Armstrong Receiving	C-A-I 4-9-0 TAR	Y No.	ds T 38 Yards	0 0 YA	Long 14 AC	J TD	Sack 0 Long
Drake Maye Receiving Josh Downs	8-11-	0	67 Yards 47	0 2 YAC 28	20 TD 0	1 Long 20	Passing Brennan Armstrong	C-A-I 4-9-0	Y	ds T 38	р О УА	Long 14 AC 6	J TD 0	Sack 0 Long 14
Drake Maye Receiving Josh Downs Kamari Morales	8-11- TAR 5 1	0 No. 5 1	67 Yards 47 8	0 2 YAC 28 6	20 TD 0 0	1 Long 20 8	Passing Brennan Armstrong Receiving Sackett Wood Jr. Ethan Davies	C-A-I 4-9-0 TAR 3 1	No.	ds T 38 Yards 25 7	D 0 Y 1 0 0	Long 14 AC 6	TD 0 0	Sack 0 Long 14 7
Drake Maye Receiving Josh Downs Kamari Morales J.J. Jones	8-11- TAR 5 1 2	0 No. 5 1 1	67 Yards 47 8 7	0 2 YAC 28 6 2	20 TD 0 0 0	1 Long 20 8 7	Passing Brennan Armstrong Receiving Sackett Wood Jr. Ethan Davies Grant Misch	C-A-I 4-9-0 TAR 3 1 1	No. 2 1 1	ds T 38 7 25 7 6 6	D 0 Y 1 0 0 0 0 0	Long 14 AC 6	TD 0 0 0	Sack 0 Long 14 7 6
Drake Maye Receiving Josh Downs Kamari Morales J.J. Jones Kobe Paysour	8-11- TAR 5 1 2 1	0 No. 5 1 1 1 1	67 Yards 47 8 7 5	0 28 28 6 2 0	20 TD 0 0 0 0 0	1 Long 20 8 7 5	PassingBrennan ArmstrongReceivingSackett Wood Jr.Ethan DaviesGrant MischDemick Starling	C-A-I 4-9-0 TAR 3 1 1 3	No. 2 1 1 0	ds T 38 Yards 25 7 6 0	D 0 Y 1 0 0 0 0 0 0 0	Long 14 AC 6))	TD 0 0 0 0	Sack 0 Long 14 7 6 0
Drake Maye Receiving Josh Downs Kamari Morales J.J. Jones Kobe Paysour Punting	8-11- TAR 5 1 2 1 No.	0 No. 5 1 1 1 1 Yds	67 Yards 47 8 7 5 Avg	0 2 YAC 28 6 2 0 Long	20 TD 0 0 0 0 0 0 In20	1 Long 20 8 7 5 TB	PassingBrennan ArmstrongReceivingSackett Wood Jr.Ethan DaviesGrant MischDemick StarlingPunting	C-A-I 4-9-0 TAR 3 1 1 3 No.	No. 2 1 1 0 Yds	ds T 38 7 25 7 6 0 Avg	р р р р р р р р р р р р р р р р р р р	Long 14 AC 6)))) 19	TD 0 0 0 0 0 0 0 In20	Sack 0 14 7 6 0 TE
Drake Maye Receiving Josh Downs Kamari Morales J.J. Jones Kobe Paysour Punting	8-11- TAR 5 1 2 1	0 No. 5 1 1 1 1	67 Yards 47 8 7 5	0 28 28 6 2 0	20 TD 0 0 0 0 0	1 Long 20 8 7 5	PassingBrennan ArmstrongReceivingSackett Wood Jr.Ethan DaviesGrant MischDemick StarlingPuntingDaniel Sparks	C-A-I 4-9-0 TAR 3 1 1 3 No. 1	Y No. 2 1 0 Yds 50	ds T 38 7 25 7 6 0 Avg 50.0	р С С С С С С С С С С С С С	Long 14 AC 6))))))	TD 0 0 0 0 0 In20 0	Sack 0 14 7 6 0 TE 0
Drake Maye Receiving Josh Downs Kamari Morales J.J. Jones Kobe Paysour Punting Ben Kiernan	8-11- TAR 5 1 2 1 No. 1	0 No. 5 1 1 1 1 Yds	67 Yards 47 8 7 5 Avg 64.0	0 2 YAC 28 6 2 0 Long 64	20 TD 0 0 0 0 0 0 0 0 0 0 0 0 1 n20	1 Long 20 8 7 5 TB 0	PassingBrennan ArmstrongReceivingSackett Wood Jr.Ethan DaviesGrant MischDemick StarlingPuntingDaniel SparksBrennan Armstrong	C-A-I 4-9-0 TAR 3 1 1 3 No. 1 1 1	No. 2 1 1 0 Yds	ds T 38 Yards 25 7 6 0 Avg 50.0 32.0 32.0	D 0 11 0 0 0 0 0 0 0 0 0 0 0 0 0 0 0 0 0	Long 14 6 0 0 0 0 0 0 0 0 0 0 0 0 0 0 0 0 0 0	TD 0 0 0 0 0 0 In20 0 0	Sack 0 14 7 6 0 TE 0 1
Passing Drake Maye Receiving Josh Downs Kamari Morales J.J. Jones Kobe Paysour Punting Ben Kiernan Punt Returns Josh Downs	8-11- TAR 5 1 2 1 No. 1 No.	0 No. 5 1 1 1 1 Yds	67 Yards 47 8 7 5 Avg 64.0 Yards	0 2 YAC 28 6 2 0 Long 64 TD	20 TD 0 0 0 0 0 0 0 0 0 0 0 0 1 n20	1 Long 20 8 7 5 TB 0 .ong	PassingBrennan ArmstrongReceivingSackett Wood Jr.Ethan DaviesGrant MischDemick StarlingPuntingDaniel Sparks	C-A-I 4-9-0 TAR 3 1 1 3 No. 1	Y No. 2 1 0 Yds 50	ds T 38 7 25 7 6 0 Avg 50.0	D 0 11 0 0 0 0 0 0 0 0 0 0 0 0 0 0 0 0 0	Long 14 AC 6))))))	TD 0 0 0 0 0 0 In20 0 0	Sack 0 14 7 6 0 TE 0
Drake Maye Receiving Josh Downs Kamari Morales J.J. Jones Kobe Paysour Punting Ben Kiernan Punt Returns Josh Downs	8-11- TAR 5 1 2 1 No. 1 No. 1	0 No. 5 1 1 1 1 Yds	67 Yards 47 8 7 5 Avg 64.0 Yards 19	0 2 YAC 28 6 2 0 Long 64 TD	20 TD 0 0 0 0 0 1 n20 1	1 Long 20 8 7 5 TB 0 .ong 19	PassingBrennan ArmstrongReceivingSackett Wood Jr.Ethan DaviesGrant MischDemick StarlingPuntingDaniel SparksBrennan ArmstrongPunt Returns	C-A-I 4-9-0 TAR 3 1 1 3 No. 1 1 1 No.	Y No. 2 1 0 Yds 50	ds T 38 4 Yards 25 7 6 0 4vg 50.0 32.0 Yards 4vg	D 0 11 0 0 0 0 0 0 0 0 0 0 0 0 0 0 0 0 0	Long 14 AC)))))) 2 TD	TD 0 0 0 0 0 In20 0 0 0 L	Sack 0 14 7 6 0 TE 0 1 0 0
Drake Maye Receiving Josh Downs Kamari Morales J.J. Jones Kobe Paysour Punting Ben Kiernan Punt Returns Josh Downs Kick Returns	8-11- TAR 5 1 2 1 No. 1 No. 1 No. 1 No.	0 No. 5 1 1 1 Yds 64	67 Yards 47 8 7 5 Avg 64.0 Yards 19 Yards	0 2 YAC 28 6 2 0 Long 64 TD 0 TD	20 TD 0 0 0 0 0 1 1 L	1 Long 20 8 7 5 TB 0 .ong 19 .ong	PassingBrennan ArmstrongReceivingSackett Wood Jr.Ethan DaviesGrant MischDemick StarlingPuntingDaniel SparksBrennan ArmstrongPunt ReturnsKick Returns	C-A-I 4-9-0 TAR 3 1 1 3 No. 1 1 1 No. No.	Y No. 2 1 1 0 Yds 50 32	ds T 38 7 25 7 6 0 Avg 50.0 32.0 Yards Yards Yards	D 7 7 7 7 7 7 7 7 7 7 7 7 7 7 7 7 7 7 7	Long 14 AC 6))))) 2 TD	TD 0 0 0 0 0 In20 0 0 0 L	Sack 0 Long 14 7 6 0 TE 0 1 0 0 1 0 0
Drake Maye Receiving Josh Downs Kamari Morales J.J. Jones Kobe Paysour Punting Ben Kiernan Punt Returns Josh Downs Kick Returns Fackles	8-11- TAR 5 1 2 1 No. 1 No. 1 No. UA-J	0 No. 5 1 1 1 Yds 64	67 Yards 47 8 7 5 Avg 64.0 Yards 19 Yards Yards	0 2 YAC 28 6 2 0 Long 64 TD 0 TD Sac	20 TD 0 0 0 1 1 L ks	1 Long 20 8 7 5 TB 0	PassingBrennan ArmstrongReceivingSackett Wood Jr.Ethan DaviesGrant MischDemick StarlingPuntingDaniel SparksBrennan ArmstrongPunt ReturnsKick ReturnsTackles	C-A-I 4-9-0 TAR 3 1 1 3 No. 1 1 1 No. No. No. UA-	Y No. 2 1 1 0 Yds 50 32	ds T 38 7 25 7 6 0 Avg 50.0 32.0 Yards Yards Total	D 7 7 7 7 7 7 7 7 7 7 7 7 7 7 7 7 7 7 7	Long 14 AC 6))))))))))))))))))	TD 0 0 0 0 0 In20 0 0 0 L	Sack 0 Long 14 7 6 0 TE 0 1 0 1 0 0 1 0 0 1 0 1 0 1 0 1 1 0 1 1 0 1 1 0 1 1 1 1 1 1 1 1 1 1 1 1 1
Drake Maye Receiving Josh Downs Kamari Morales J.J. Jones Kobe Paysour Punting Ben Kiernan Punt Returns Josh Downs Kick Returns Fackles Cedric Gray	8-11- TAR 5 1 2 1 No. 1 No. 1 No. UA- 5-3	0 No. 5 1 1 1 Yds 64	67 Yards 47 8 7 5 Avg 64.0 Yards 19 Yards Yards 7 total 8	0 2 YAC 28 6 2 0 Long 64 TD 0 TD Sac 0.0	20 TD 0 0 0 0 1 n20 1 L ks	1 Long 20 8 7 5 TB 0 .ong 19 .ong TFL 1.0	PassingBrennan ArmstrongReceivingSackett Wood Jr.Ethan DaviesGrant MischDemick StarlingPuntingDaniel SparksBrennan ArmstrongPunt ReturnsKick ReturnsTacklesJames Jackson	C-A-I 4-9-0 TAR 3 1 1 3 No. 1 1 1 No. No. UA- 2-2	Y No. 2 1 1 0 Yds 50 32	ds T 38 7 38 25 7 6 0 4 50.0 32.0 Yards 32.0 Yards 7 4 4	D 7 7 7 7 7 7 7 7 7 7 7 7 7 7 7 7 7 7 7	Long 14 AC 6 0 0 0 0 0 0 0 0 0 0 0 0 0 0 0 0 0 0	TD 0 0 0 0 0 In20 0 0 0 L	Sack 0 Long 14 7 6 0 TE 0 0 1 0 0 TFL 0.0
Drake Maye Receiving Josh Downs Kamari Morales J.J. Jones Kobe Paysour Punting Ben Kiernan Punt Returns Josh Downs Kick Returns Tackles Cedric Gray Giovanni Biggers	8-11- TAR 5 1 2 1 No. 1 No. 1 No. UA-J 5-3 2-1	0 No. 5 1 1 1 Yds 64	67 Yards 47 8 7 5 Avg 64.0 Yards 19 Yards Yards 8 3	0 2 YAC 28 6 2 0 Long 64 TD 0 TD Sac 0.0 0.0	20 TD 0 0 0 0 1 n20 1 L ks	1 Long 20 8 7 5 TB 0 .ong 19 .ong TFL 1.0 0.0	PassingBrennan ArmstrongReceivingSackett Wood Jr.Ethan DaviesGrant MischDemick StarlingPuntingDaniel SparksBrennan ArmstrongPunt ReturnsKick ReturnsTacklesJames JacksonFentrell Cypress II	C-A-I 4-9-0 TAR 3 1 1 3 No. 1 1 1 No. No. UA- 2-2 3-0	Y No. 2 1 1 0 Yds 50 32	ds T 38 7 38 25 7 6 0 4 50.0 32.0 Yards 32.0 Yards 4 3 3	D 7 7 7 7 7 7 7 7 7 7 7 7 7 7 7 7 7 7 7	Long 14 AC 6 9 9 9 9 9 9 9 9 9 9 9 9 9	TD 0 0 0 0 0 In20 0 0 0 L	Sack 0 Long 14 7 6 0 TI 00 1 00 1 00 0 0 0 0 0 0 0 0 0 0 0 0
Drake Maye Receiving Josh Downs Kamari Morales J.J. Jones Kobe Paysour Punting Ben Kiernan Punt Returns Josh Downs Kick Returns Tackles Cedric Gray Giovanni Biggers Power Echols	8-11- TAR 5 1 2 1 No. 1 No. 1 No. UA-J 5-3 2-1 2-1	0 No. 5 1 1 1 Yds 64 A	67 Yards 47 5 4vg 64.0 4vg 64.0 19 Yards 19 Yards 3 3 3 3	0 2 YAC 28 6 2 0 Long 64 TD 0 TD 00 TD 0.0 0.0 0.0	20 TD 0 0 0 0 0 1 1 L ks 0 0 0	1 Long 20 8 7 5 TB 0 .ong 19 .ong TFL 1.0 0.0 0.0	PassingBrennan ArmstrongReceivingSackett Wood Jr.Ethan DaviesGrant MischDemick StarlingPuntingDaniel SparksBrennan ArmstrongPunt ReturnsKick ReturnsJames JacksonFentrell Cypress IIJonas Sanker	C-A-I 4-9-0 TAR 3 1 1 3 No. 1 1 1 No. No. UA-J 2-2 3-0 3-0 3-0	Y No. 2 1 1 0 Yds 50 32 A	ds T 38 4 25 7 6 0 Avg 50.0 32.0 32.0 Yards 4 7 3 32.0 3	D 7 7 7 7 7 7 7 7 7 7 7 7 7 7 7 7 7 7 7	Long 14 AC 6 0 0 0 0 0 0 0 0 0 0 0 0 0	TD 0 0 0 0 0 In20 0 0 0 L	Sack 0 Long 14 7 6 0 0 1 0 0 1 0 0 0 0 0 0 0 0 0 0 0 0 0
Drake Maye Receiving Josh Downs Kamari Morales J.J. Jones Kobe Paysour Punting Ben Kiernan Punt Returns Josh Downs Kick Returns Fackles Cedric Gray Giovanni Biggers	8-11- TAR 5 1 2 1 No. 1 No. 1 No. 1 No. 1 No. 2-1 2-1 1-1	0 No. 5 1 1 1 Yds 64 A	67 Yards 47 8 7 5 Avg 64.0 Yards 19 Yards Yards 8 3	0 2 YAC 28 6 2 0 Long 64 TD 0 TD Sac 0.0 0.0	20 TD 0 0 0 0 0 1 1 L ks 0 0 0	1 Long 20 8 7 5 TB 0 .ong 19 .ong TFL 1.0 0.0	PassingBrennan ArmstrongReceivingSackett Wood Jr.Ethan DaviesGrant MischDemick StarlingPuntingDaniel SparksBrennan ArmstrongPunt ReturnsKick ReturnsTacklesJames JacksonFentrell Cypress II	C-A-I 4-9-0 TAR 3 1 1 3 No. 1 1 1 No. No. UA- 2-2 3-0	Y No. 2 1 1 0 Yds 50 32 A	ds T 38 7 38 25 7 6 0 4 50.0 32.0 Yards 32.0 Yards 4 3 3	D 7 7 7 7 7 7 7 7 7 7 7 7 7 7 7 7 7 7 7	Long 14 AC 6 9 9 9 9 9 9 9 9 9 9 9 9 9	TD 0 0 0 0 0 In20 0 0 0 L	Sack 0 Long 14 7 6 0 TE 00 1 00 0 TE 00 0.0 0.0



3rd Quarter

Summary	Score Poss R P X T 3rd 4td Rushing Passing Penaltie	es
Summer	Time 1st Downs Conversions Score Poss P P X T 3rd 4td Pushing Passing Penaltic	06
2-7 UVA49 3-5 UVA47	No Huddle-Shotgun #21 E.Green rush right for 2 yards gain to the UVA47 (#6 N.Jackson; #9 C.King). No Huddle-Shotgun #10 D.Maye pass complete deep left to #26 D.Jones for 14 yards to the UVA33 (#9 C.King), 1ST DOWN.	P23
	DOWN. No Huddle-Shotgun #21 E.Green rush middle for 3 yards gain to the UVA49 (#19 O.Agunloye).	
	No Huddle-Shotgun #21 E.Green rush left for 4 yards gain to the UNC33 (#91 J.Camper; #82 K.Butler), 1ST DOWN. No Huddle-Shotgun #10 D.Maye pass complete deep right to #3 A.Green for 15 yards to the UNC48 (#20 J.Sanker), 1ST	R21 P22
1-10 UNC20	na drive starts at 03:04 No Huddle-Shotgun #10 D.Maye pass complete short middle to #11 J.Downs for 9 yards to the UNC29 (#9 C.King).	
4-10 UVA48	#38 D.Sparks punt 52 yards to the UNC00, Touchback. 5 plays, 13 yards, 01:09	
2-10 UVA48 3-10 UVA48	No Huddle-Shotgun #5 B.Armstrong pass incomplete short left to #86 S.Wilson. No Huddle-Shotgun #5 B.Armstrong pass incomplete short right to #4 B.Kemp broken up by #3 S.Duck.	
1-10 UVA48	No Huddle-Shotgun #7 M.Hollins rush left for 5 yards gain to the UVA48 (#25 K.Rucker), 1ST DOWN. No Huddle-Shotgun #5 B.Armstrong pass incomplete short right to #4 B.Kemp.	R21
1-10 UVA35	No Huddle-Shotgun #7 M.Hollins rush right for 8 yards gain to the UVA43 (#9 C.Kelly).	
Virginia driv	#98 N.Burnette kickoff 64 yards to the UVA01, out of bounds at UVA01. e starts at 04:13	
	North Carolina 24, Virginia 21. 8 plays, 71 yards, 03:36	
	 4.13, 1ST DOWN. #98 N.Burnette kick attempt good (H: #92 C.Maynard, LS: #62 S.Triplett). 	
2-4 UVA15	No Huddle-Shotgun #10 D.Maye sacked for loss of 4 yards to the UVA19 (#19 O.Agunloye). No Huddle-Shotgun #10 D.Maye pass complete deep left to #11 J.Downs for 19 yards to the UVA00 TOUCHDOWN, clock	P20
	1ST DOWN. No Huddle-Shotgun #21 E.Green rush middle for 6 yards gain to the UVA15 (#82 K.Butler).	
	DOWN.	P19
2-7 UVA47	No Huddle-Shotgun #10 D.Maye pass incomplete short left to #11 J.Downs QB hurried by #6 N.Jackson. No Huddle-Shotgun #10 D.Maye pass complete deep left to #11 J.Downs for 15 yards to the UVA32 (#94 A.Faumui), 1ST	P18
1-10 UNC50	No Huddle-Shotgun #10 D.Maye rush middle for 3 yards gain to the UVA47 (#7 J.Jackson).	R17
	#40 B.Farrell kickoff 65 yards to the UNC00 #23 G.Pettaway return 29 yards to the UNC29 (#31 M.Gaffney; #29 D.Herard). na drive starts at 07:49	
	North Carolina 17, Virginia 21. 10 plays, 75 yards, 04:16	
	No Huddle-Shotgun #32 R.Walker Jr. rush middle for 1 yard gain to the UNC00 TOUCHDOWN, clock 07:49. #17 W.Bettridge kick attempt good (H: #13 J.Rayman, LS: #45 A.Livingston).	
	No Huddle-Shotgun #5 B.Armstrong pass complete deep right to #44 S.Wood Jr. for 33 yards to the UNC01 (#2 D.Chapman), 1ST DOWN.	P20
	No Huddle-Shotgun #5 B.Armstrong pass complete deep right to #86 S.Wilson for 15 yards to the UNC34 (#16 D.Boykins), out of bounds, 1ST DOWN.	P19
2-17 UVA49	No Huddle-Shotgun #5 B.Armstrong sacked for loss of 7 yards to the UVA49 (#33 C.Gray). No Huddle-Shotgun #5 B.Armstrong rush left for 2 yards gain to the UNC49, out of bounds at UNC49.	- / ·
4-1 UNC46		R18
2-10 UVA45 3-5 UVA50	No Huddle-Shotgun #7 M.Hollins rush left for 5 yards gain to the UVA50 (#2 D.Chapman; #1 T.Grimes). No Huddle-Shotgun #5 B.Armstrong rush middle for 4 yards gain to the UNC46 (#25 K.Rucker).	
1-10 UVA45	PENALTY UNC Face Mask (#2 D.Chapman) 15 yards from UVA30 to UVA45, 1ST DOWN. No Huddle-Shotgun #5 B.Armstrong pass incomplete short left to #86 S.Wilson.	
•		X17
	<i>8 plays, 75 yards, 02:55</i> #98 N.Burnette kickoff 65 yards to the UVA00, Touchback.	
0 1/100	North Carolina 17, Virginia 14.	
	No Huddle-Shotgun #21 E.Green rush middle for 4 yards gain to the UVA00 TOUCHDOWN, clock 12:05. #98 N.Burnette kick attempt good (H: #92 C.Maynard, LS: #62 S.Triplett).	
2-1 UVA15	No Huddle-Shotgun #10 D.Maye rush right for 11 yards gain to the UVA04, out of bounds at UVA04, 1ST DOWN. (12:09) Timeout by UNC.	R16
1-10 UVA24	DOWN. No Huddle-Shotgun #10 D.Maye pass complete short right to #2 G.Blackwell for 9 yards to the UVA15, out of bounds at UVA15.	
	No Huddle-Shotgun #10 D.Maye pass incomplete short right to #3 A.Green. No Huddle-Shotgun #10 D.Maye pass complete deep middle to #11 J.Downs for 32 yards to the UVA24 (#9 C.King), 1ST	P15
	DOWN.	
3-5 UNC30		P14
2-10 UNC25	No Huddle-Shotgun #21 E.Green rush middle for 0 yards to the UNC25 (#94 A.Faumui; #90 J.Carter). No Huddle-Shotgun #10 D.Maye rush middle for 5 yards gain to the UNC30 (#7 J.Jackson; #0 A.Clary). No Huddle-Shotgun #10 D.Maye pass complete deep middle to #5 J.Jones for 14 yards to the UNC44 (#0 A.Clary), 1ST	P14

Play By Play report Date: Nov 00 North Carolina vs Virginia (Nov 05, 2022) Site: Charlottesville, Virginia (Nov 05, 2022) Stadium: Scott Stadium: Scott Station Attendance												
North Carolina	14	09:35	3	7	0	10	4-4	0-0	11-55	9-11-0-138	1-15	
Virginia	7	05:25	2	2	1	5	1-3	1-1	8-20	3-7-0-53	0-0	





14-7

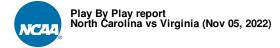
THIRD QUARTER								JNC				UVA	4	
Score								14				7		
FIRST DOWNS								10				5		
RUSHES-YARDS (NE	ET)						1	1-55				8-20)	
PASSING YDS (NET)							138				53		
Passes Cmp-Att-Int							9	-11-0				3-7-0	0	
TOTAL OFFENSE PI	LAYS-YAI	RDS					22	2-193				15-7	3	
Fumble Returns-Yards	S							0-0				0-0		
Punt Returns-Yards								0-0				0-0		
Kickoff Returns-Yards	3							1-29				0-0		
Interception Returns-	rards							0-0				0-0		
Punts (Number-Avg)							()-0.0				1-52.	0	
Fumbles-Lost								0-0				0-0		
Penalties-Yards								1-15				0-0		
Possession Time							C	9:35				05:2	5	
Third-Down Conversio	ons						4	of 4				1 of	3	
Fourth-Down Convers	ions						C	of 0				1 of	1	
Red-Zone Scores-Cha	ances							2-2				1-1		
	NOR	тн си	AROLIN	Α					VIRG	INIA				
Rushing	No.	Gain	Loss	Net	TD L	g Avg	Rushing	No.	Gain	Loss	Net	TD	Lg	Av
Drake Maye	5	40	4	36	0 2	1 7.2	Mike Hollins	3	18	0	18	0	8	6.0
Elijah Green	6	19	0	19	1 (3.2	Ronnie Walker Jr.	2	3	0	3	1	2	1.5
							Brennan Armstrong	3	6	7	-1	0	4	-0.
Passing	C-A-	I	Yds	TD	Long	Sack	Passing	C-A-I	Y	′ds 1	D	Lon	g	Sack
Drake Maye	9-11-	0	138	1	32	1	Brennan Armstrong	3-7-0		53	0	33		1
Receiving	TAR	No.	Yards	YA	с тр	Long	Receiving	TAR	No.	Yards	YA	AC	TD	Long
Josh Downs	6	5	86	41	1	32	Sackett Wood Jr.	1	1	33	1	5	0	33
Antoine Green	2	1	15	2	0	15	Sean Wilson	3	1	15	4	1	0	15
J.J. Jones	1	1	14	2	0	14	Billy Kemp	3	1	5	()	0	5
D.J. Jones	1	1	14	20	0	14								
Punting	No.	Yds	Avg	Lon	g In2	0 ТВ	Punting	No.	Yds	Avg	Lor	ng	In20	TE
					-		Daniel Sparks	1	52	52.0	52	2	0	1
Punt Returns	No.		Yards	Т	D	Long	Punt Returns	No.		Yards		TD	L	.ong
Kick Returns	No.		Yards	Т	D	Long	Kick Returns	No.		Yards		TD	L	.ong
George Pettaway	1		29		0	29								
Tackles	UA-	A	Total	S	acks	TFL	Tackles	UA-	Α	Total	:	Sacks	;	TFL
Don Chapman	2-1		3		0.0	0.0	Coen King	4-1		5		0.0		0.0
Cedric Gray	2-0		2		1.0	1.0	Aaron Faumui	1-1		2		0.0		0.0
Kaimon Rucker	2-0		2		0.0	0.0	Antonio Clary	1-1		2		0.0		0.0
Cam'Ron Kelly	1-0		1		0.0	0.0	James Jackson	1-1		2		0.0		0.0
Qtr Time Scoring	Play													V-H
3rd 12:05 UNC - #2	-	4 vd r	rush (#98	N.Burne	ette kick).	8-75. 02:55								7-0
3ra 12:05 UNG - #/														

3rd 04:13 UNC - #11 J.Downs 19 yd pass from #10 D.Maye (#98 N.Burnette kick), 8-71, 03:36





		4th Quarter	
1-10	UVA33	No Huddle-Shotgun #10 D.Maye pass incomplete short right to #5 J.Jones QB hurried by #82 K.Butler.	
		No Huddle-Shotgun #10 D.Maye pass complete short middle to #11 J.Downs for 9 yards to the UVA24 (#0 A.Clary). No Huddle-Shotgun #10 D.Maye rush middle for 0 yards to the UVA24 (#90 J.Carter; #94 A.Faumui).	
4-1	UVA24	No Huddle-Shotgun #21 E.Green rush middle for 2 yards gain to the UVA22 (#7 J.Jackson), 1ST DOWN.	R24
1-10	UVA22	No Huddle-Shotgun #10 D.Maye pass complete deep right to #21 E.Green for 22 yards to the UVA00 TOUCHDOWN, clock 13:19, 1ST DOWN.	P25
	UVA03	#98 N.Burnette kick attempt good (H: #92 C.Maynard, LS: #62 S.Triplett).	
		North Carolina 31, Virginia 21. 11 plays, 80 yards, 04:45	
		#98 N.Burnette kickoff 65 yards to the UVA00 #6 D.Starling return 14 yards to the UVA14 (#44 R.Caldwell; #45	
Virg	inia drive	J.Harkleroad). • starts at 13:19	
1-10	UVA14	No Huddle-Shotgun #7 M.Hollins rush right for 8 yards gain to the UVA22 (#2 D.Chapman) PENALTY UVA Holding (#67 D.Devine) 6 yards from UVA14 to UVA08. NO PLAY.	
1-16	UVA08	No Huddle-Shotgun #7 M.Hollins rush middle for 5 yards gain to the UVA13 (#6 L.Cavazos; #98 K.Hester Jr.).	
		No Huddle-Shotgun #5 B.Armstrong pass incomplete short middle to #4 B.Kemp broken up by #16 D.Boykins. No Huddle-Shotgun #5 B.Armstrong rush left for 9 yards gain to the UVA22 (#25 K.Rucker).	
4-2		(11:25) Timeout by UVA. #38 D.Sparks punt 42 yards to the UNC36 fair catch by #11 J.Downs at UNC36.	
		3 plays, 8 yards, 02:01	
		n a drive starts at 11:18 No Huddle-Shotgun #21 E.Green rush middle for 7 yards gain to the UNC43 (#0 A.Clary).	
2-3	UNC43	No Huddle-Shotgun #21 E.Green rush middle for 2 yards gain to the UNC45 (#6 N.Jackson; #1 P.Akere).	
3-1 4-1	UNC45 UNC45	No Huddle-Shotgun #21 E.Green rush middle for 0 yards to the UNC45 (#6 N.Jackson; #19 O.Agunloye). No Huddle-Shotgun #21 E.Green rush middle for 3 yards gain to the UNC48 (#6 N.Jackson), 1ST DOWN.	R26
1-10	UNC48	No Huddle-Shotgun #10 D.Maye pass incomplete short right to #21 E.Green QB hurried by #9 C.King.	
		No Huddle-Shotgun #10 D.Maye sacked for loss of 6 yards to the UNC42 (#7 J.Jackson). No Huddle-Shotgun #10 D.Maye pass complete deep right to #3 A.Green for 11 yards to the UVA47 (#3 A.Johnson).	
		PENALTY UNC Delay Of Game 5 yards from UVA47 to UNC48. NO PLAY. #91 B.Kiernan punt 52 yards to the UVA00, Touchback.	
		7 plays, 12 yards, 03:43	
•		e starts at 07:35 No Huddle-Shotgun #20 X.Brown rush middle for 4 yards gain to the UVA24 (#27 G.Biggers; #3 S.Duck).	
2-6	UVA24	PENALTY UVA False Start (#65 J.Leech) 5 yards from UVA24 to UVA19. NO PLAY.	P22
		No Huddle-Shotgun #5 B.Armstrong pass complete deep left to #86 S.Wilson for 13 yards to the UVA32, out of bounds at UVA32, 1ST DOWN.	F22
		No Huddle-Shotgun #5 B.Armstrong pass incomplete short right to #20 X.Brown. No Huddle-Shotgun #7 M.Hollins rush left for 0 yards to the UVA32 (#8 M.Murphy; #25 K.Rucker).	
3-10	UVA32	No Huddle-Shotgun #5 B.Armstrong pass incomplete short right to #86 S.Wilson.	
4-10	UVA32	(06:11) Timeout by UVA. #38 D.Sparks punt 43 yards to the UNC25 #11 J.Downs return 38 yards to the UVA37 (#38 D.Sparks).	
		5 plays, 12 yards, 01:41	
1-10	UVA37	No Huddle-Shotgun #10 D.Maye pass incomplete short left to #5 J.Jones.	
		No Huddle-Shotgun #21 E.Green rush middle for 4 yards gain to the UVA33 (#7 J.Jackson). No Huddle-Shotgun #21 E.Green rush middle for 3 yards gain to the UVA30 (#94 A.Faumui; #82 K.Butler).	
4-3		No Huddle-Shotgun #21 E.Green rush middle for 1 yard gain to the UVA29 (#6 N.Jackson).	
Virg	inia drive	4 plays, 8 yards, 01:31	
1-10	UVA29	No Huddle-Shotgun #5 B.Armstrong pass complete deep right to #44 S.Wood Jr. for 11 yards to the UVA40 (#33 C.Gray; #23 P.Echols), 1ST DOWN.	P23
1-10	UVA40	No Huddle-Shotgun #5 B.Armstrong pass incomplete short middle to #4 B.Kemp broken up by #16 D.Boykins. The previous	
2-10	UVA40	play is under review. The ruling on the field stands. No Huddle-Shotgun #5 B.Armstrong pass complete deep right to #6 D.Starling for 40 yards to the UNC20, out of bounds at	P24
1_10		UNC20, 1ST DOWN. No Huddle-Shotgun #5 B.Armstrong pass incomplete short left to #44 S.Wood Jr	
2-10	UNC20	No Huddle-Shotgun #5 B.Armstrong pass incomplete short middle to #26 E.Davies.	_
3-10	UNC20	No Huddle-Shotgun #5 B.Armstrong pass complete deep left to #4 B.Kemp for 12 yards to the UNC08 (#1 T.Grimes; #16 D.Boykins), 1ST DOWN.	P25
1-G	UNC08	No Huddle-Shotgun #5 B.Armstrong rush left for 8 yards gain to the UNC00 TOUCHDOWN, clock 03:24.	
	UNCU3	#17 W.Bettridge kick attempt good (H: #13 J.Rayman, LS: #45 A.Livingston). North Carolina 31, Virginia 28.	
		<i>7 plays, 71 yards, 00:59</i> #40 B.Farrell onside kickoff 13 yards to the UVA48 #3 A.Green return 20 yards to the UVA28, End Of Play PENALTY UVA	
	h 0	Offside (#8 D.Bratton) 5 yards from UVA28 to UVA23.	
		na drive starts at 03:24 No Huddle-Shotgun #21 E.Green rush middle for 3 yards gain to the UVA20 (#9 C.King).	
2-7	UVA20	No Huddle-Shotgun #21 E.Green rush middle for 5 yards gain to the UVA15 (#9 C.King; #94 A.Faumui).	D07
3-2	UVAI5	No Huddle-Shotgun #10 D.Maye pass complete short left to #11 J.Downs for 4 yards to the UVA11, End Of Play, 1ST DOWN.	P27
1-10 1-5	UVA11 UVA06	PENALTY UVA Offside (#94 A.Faumui) 5 yards from UVA11 to UVA06. NO PLAY. Kneel down by #10 D.Maye at UVA08 for loss of 2 yards PENALTY UVA Personal Foul (#82 K.Butler) 4 yards from UVA08	X28
		to UVA04, 1ST DOWN.	
1-G	UVA04	PENALTY UVA UNS: Unsportsmanlike Conduct (#19 O.Agunloye) 2 yards from UVA04 to UVA02, 1ST DOWN. NO PLAY.	X29
		POWERED BY genius sports	



1-G UVA02 Kneel down by #10 D.Maye at UVA03 for loss of 1 yards. 5 plays, 20 yards, 03:24

		Time		1st D	owns		Conve	rsions			
Summary	Score	Poss	R	Р	Х	Т	3rd	4td	Rushing	Passing	Penalties
North Carolina	7	10:19	2	2	2	6	1-5	2-3	14-21	4-7-0-46	1-5
Virginia	7	04:41	0	4	0	4	1-3	0-0	5-26	4-10-0-76	6-27





FOURTH QUARTER										UNC				UVA		
Score										7				7		
FIRST DOWNS										6				4		
RUSHES-YARDS (NE	T)									14-21				5-26	6	
PASSING YDS (NET)	1									46				76		
Passes Cmp-Att-Int										4-7-0				4-10-	0	
TOTAL OFFENSE PL	AYS-YAF	RDS								21-67				15-10)2	
Fumble Returns-Yards	6									0-0				0-0		
Punt Returns-Yards										1-38				0-0		
Kickoff Returns-Yards										1-20				1-14	ŀ	
Interception Returns-Y	'ards									0-0				0-0		
Punts (Number-Avg)										1-52.0				2-42.	5	
Fumbles-Lost										0-0				0-0		
Penalties-Yards										1-5				6-27	,	
Possession Time										10:19				04:4	1	
Third-Down Conversio	ns									1 of 5				1 of	3	
Fourth-Down Conversi	ons									2 of 3				0 of	0	
Red-Zone Scores-Cha	nces									0-1				1-1		
	NOR	тн си	AROLIN	4							VIRG	INIA				
Rushing	No.	Gain	Loss	Net	TD	Lg	Avg		Rushing	No.	Gain	Loss	Net	TD	Lg	Avg
Elijah Green	10	30	0	30	0	7	3.0		Brennan Armstrong	2	17	0	17	1	9	8.5
TEAM	2	0	3	-3	0	0	-1.5		Mike Hollins	2	5	0	5	0	5	2.5
Drake Maye	2	0	6	-6	0	0	-3.0		Xavier Brown	1	4	0	4	0	4	4.0
Passing	C-A-I	١	/ds T	D	Long	9	Sack		Passing	C-A	\-I	Yds	TD	Lon	g	Sack
Drake Maye	4-7-0		46	1	22		1		Brennan Armstrong	4-10)-0	76	0	40		0
Receiving	TAR	No.	Yards	YA	C	TD	Long		Receiving	TAR	No.	Yards	Y	AC	TD	Long
Josh Downs	2	2	13	0		0	9		Demick Starling	1	1	40	ł	5	0	40
Elijah Green	2	1	22	24	1	1	22		Sean Wilson	2	1	13	()	0	13
Antoine Green	1	1	11	11	1	0	11		Billy Kemp	3	1	12	:	2	0	12
J.J. Jones	2	0	0	0		0	0		Sackett Wood Jr.	2	1	11	!	5	0	11
Punting	No.	Yds	Avg	Lon	g	In20	тв		Punting	No.	Yds	Avg	Lo	ng	In20	тв
Ben Kiernan	1	52	52.0	52		0	1		Daniel Sparks	2	85	42.5	4	3	0	0
Punt Returns	No.		Yards	٦	D	L	ong		Punt Returns	No.		Yards		TD	L	ong
Josh Downs	1		38		0		38									
Kick Returns	No.		Yards	٦	D	L	ong		Kick Returns	No.		Yards		TD	L	ong
Antoine Green	1		20		0		20		Demick Starling	1		14		0		14
Tackles	UA-A	4	Total	S	Sacks		TFL		Tackles	UA	-A	Total		Sacks		TFL
Kaimon Rucker	1-1		2		0.0		0.0		Nick Jackson	2-	2	4		0.0		0.0
Cedric Gray	0-1		1		0.0		0.0		Aaron Faumui	0-	3	3		0.0		0.0
DeAndre Boykins	0-1		1		0.0		0.0		James Jackson	3-		3		1.0		1.0
Giovanni Biggers	0-1		1		0.0		0.0		Antonio Clary	2-		2		0.0		0.0
Qtr Time Scoring																V-H
4th 13:19 UNC - #2	-	22 vd	pass from	ם #10 ר) May	e (#98	N.Burnet	te kir	ck) 11-80 04·45							7-0
4th 03:24 UVA - #5			•			•			,,,,,,,,,,,,,,,,,,,,,,,,,,,,,,,,,,,,,,,							7-7





SCORE BY QUARTERS

Team	1st	2nd	3rd	4th	Total
Pittsburgh	28	0	3	6	37
Virginia	0	0	7	0	7

SCORING SUMMARY

Qtr	Time	Scoring Play	V-H
1st	14:55	PITT - #12 M.Devonshire 29 yd interception return (#90 B.Sauls kick), 00:05	7-0
1st	14:44	PITT - #14 M.Williams 39 yd interception return (#90 B.Sauls kick), 00:11	14-0
1st	08:04	PITT - #2 I.Abanikanda 1 yd rush (#90 B.Sauls kick), 8-63, 03:56	21-0
1st	02:33	PITT - #15 B.Means 31 yd pass from #9 K.Slovis (#90 B.Sauls kick), 8-62, 02:44	28-0
3rd	07:21	PITT - #90 B.Sauls 25 yd FG, 10-54, 03:59	31-0
3rd	03:48	UVA - #8 M.Fields 9 yd pass from #5 B.Armstrong (#17 W.Bettridge kick), 9-75, 03:33	31-7
4th	08:21	PITT - #90 B.Sauls 27 yd FG, 14-54, 05:48	34-7
4th	02:23	PITT - #90 B.Sauls 39 yd FG, 7-20, 04:20	37-7

TIME DETAILS

Kickoff time: 12:03 PM End of Game: 03:11 PM Total elapsed: 03:07

OFFICIALS

Referee: Stuart Mullins Umpire: Johnnie Forte Linesman: Steve Clein Line judge: Jim Slayton Back judge: Ken Bushey Field judge: Hans Wittelsberger Side judge: Milton Britton Center judge: Scott Held Replay Official: Keith Roden

WEATHER

Weather: Sunny





FULL GAME

PITTSBURGH

RUSHING			No.	G	ain	Los	s	Net	Т	כ	Lg	Avg
Israel Abanikanda			24	1	21	0		121	1		13	5.0
Rodney Hammond Jr.			13	3	39	0		39	0		8	3.0
C'Bo Flemister			8	3	38	0		38	0		9	4.8
TEAM			3		0	9		-9	0		0	-3.0
	Tota	ls:	48	1	98	9		189	1		13	3.9
PASSING			C	-A-	-I	Yds	s	TD	Lo	ong	3	Sack
Kedon Slovis			14	-24	l-0	208	3	1	;	37		0
	Tot	als:	14	-24	I-0	208	3	1		37		0
RECEIVING			TA	R	No.	Ya	Irds	YA	AC	Т	D	Long
Konata Mumpfield			8		7	6	60	1	2	C)	14
Bub Means			4		3	9	90	3	1	1		37
Jared Wayne			7		2	4	40	3	3	C)	23
Vincent Davis			1		1	-	10	9	Э	C)	10
Israel Abanikanda			1		1		8	ę	Э	C)	8
Gavin Bartholomew			1		0		0	()	C)	0
Karter Johnson			1		0		0	()	C)	0
	Tot	als:	23	3	14	2	80	6	4	1		37
PUNTING			No).	Yds	A	vg	Lo	ng	Ir	120	ТВ
Caleb Junko			3		114	38	3.0	4	8		0	0
Sam Vander Haar			1		37	37	7.0	3	7		1	0
	Tot	als:	4		151	37	7.8	4	8		1	0
RETURNS		Pu	nt			Kicl	koff			Int	erc	ept
	No	Yd	s L	.g	No	Yc	ls	Lg	No	כ כ	Yds	; Lg
M.J. Devonshire	5	72	2 3	31	0	C)	0	1		29	29
Vincent Davis	1	13	3 1	3	0	C)	0	0		0	0
Marquis Williams	0	0	(0	0	C)	0	1		39	39
Totals:	6	85	5 3	31	0	0)	0	2		68	39
FIELD GOALS			Q	tr	Т	ime		Dist	:		Res	
Ben Sauls			2r	nd	-	4:01		54				SED
Ben Sauls			31	rd	0	7:21		25			GO	
Ben Sauls				th		8:21		27			GO	
Ben Sauls			41		1	2:23		39			GO	
KICKOFFS			No	-	1	ards		Avg		TE		OB
Ben Sauls			8			520		65.0		8		0
ALL-PURPOSE			.	ısh	Ro		KR	P		IR	_	Total
Israel Abanikanda				21		3	0	C		0	_	129
M.J. Devonshire				0)	0	7		29		101
Bub Means				0	9	-	0	C		0		90
Konata Mumpfield			(0	6	0	0	C)	0		60
FUMBLES												

Pittsburgh - TEAM 2-0 Virginia - None

VIRGINIA

RUSHING			No.	Gain	Loss	Net	TD	Lg	Avg
Mike Hollins			8	23	0	23	0	9	2.9
Ronnie Walker Jr.			4	10	0	10	0	6	2.5
Xavier Brown			2	5	0	5	0	5	2.5
Brennan Armstrong			10	23	69	-46	0	12	-4.6
	Tota	ls:	24	61	69	-8	0	12	-0.3
PASSING			C-	-A-I	Yds	TD	Lo	ng	Sack
Brennan Armstrong			17-	32-2	152	1	2	0	8
	Tot	als:	17-	32-2	152	1	2	0	8
RECEIVING			TAF	R No.	Yard	s Y/	AC	TD	Long
Malachi Fields			6	5	58	4	4	1	15
Billy Kemp			8	4	38	1	0	0	20
Sean Wilson			7	3	25	1	0	0	10
Mike Hollins			3	3	22	2	7	0	12
Sackett Wood Jr.			4	1	5	;	3	0	5
Xavier Brown			1	1	4	4	4	0	4
Demick Starling			2	0	0	(C	0	0
Dillon Tennyson			1	0	0	(C	0	0
	Tot	als:	32	17	152	5	8	1	20
PUNTING			No.	Yds	s Avg	Lo	ng	In20	ТВ
Daniel Sparks			8	409	51.1	6	3	0	1
	Tot	als:	8	409	51.1	6	3	0	1
RETURNS		Pur	nt		Kicko	ff	I	ntero	ept
	No Yds		s Lo) No	Yds	Lg	No	Yd	s Lg
Billy Kemp	1	0	0	0	0	0	0	0	0

RETURNS		Punt			KICKOT	т	Ir	iterce	ρτ
	No	Yds	Lg	No	Yds	Lg	No	Yds	Lg
Billy Kemp	1	0	0	0	0	0	0	0	0
Totals:	1	0	0	0	0	0	0	0	0

FIELD GOALS	Qtr	Time	Dist	Result
Will Bettridge	2nd	00:20	43	MISSED

KICKOFFS	No.	Yard	s .	Avg	тв	OB
Brendan Farrell	2	130		65.0	2	0
ALL-PURPOSE	Rush	Rcv	KR	PR	IR	Total
Malachi Fields	0	58	0	0	0	58
Mike Hollins	23	22	0	0	0	45
Billy Kemp	0	38	0	0	0	38
Sean Wilson	0	25	0	0	0	25





FULL GAME	PITT	UVA
FIRST DOWNS	21	14
Rushing	13	5
Passing	8	7
Penalty	0	2
NET YARDS RUSHING	189	-8
Rushing Attempts	48	24
Average Per Rush	3.9	-0.3
Rushing Touchdowns	1	0
Yards Gained Rushing	198	61
Yards Lost Rushing	9	69
NET YARDS PASSING	208	152
Completions-Attempts-Int	14-24-0	17-32-2
Average Per Attempt	8.7	4.8
Average Per Completion	14.9	8.9
Passing Touchdowns	1	1
TOTAL OFFENSE YARDS	397	144
Total offense plays	72	56
Average Gain Per Play	5.5	2.6
Fumbles: Number-Lost	2-0	0-0
Penalties: Number-Yards	9-82	1-5
PUNTS-YARDS	4-151	8-409
Average Yards Per Punt	37.8	51.1
Net Yards Per Punt	37.8	39.2
Inside 20	1	0
50+ Yards	0	4
Touchbacks	0	1
Fair catch	0	0
KICKOFF-YARDS	8-520	2-130
Average Yards Per Kickoff	65.0	65.0
Net Yards Per Kickoff	40	40
Touchbacks	8	2
Fair Catch Yards	0	0
Punt returns: Number-Yards-TD	6-85-0	1-0-0
Average Per Return	14.2	0.0
Kickoff returns: Number-Yds-TD	0-0-0	0-0-0
Average Per Return	0.0	0.0
nterceptions: Number-Yds-TD	2-68-2	0-0-0
Fumble Returns: Number-Yds-TD	0-0-0	0-0-0
Aliscellaneous Yards	0	0
Possession Time	36:02	23:58
1st Quarter	07:25	07:35
2nd Quarter	08:33	06:27
3rd Quarter	08:00	07:00
4th Quarter	12:04	02:56
Third-Down Conversions	6-15	2-13
Fourth-Down Conversions	1-1	1-2
Red-Zone Scores-Chances	3-3	1-2
Touchdowns	1-3	1-2
Field goals	2-3	0-2
Sacks By: Number-Yards	8-69	0-0
Sacks By: Number-Yards PAT Kicks	4-4	1-1
2Pts Conversions	0-0	0-0
Field Goals	3-4	0-1
Points off Turnover	14	0





FULL GAME PITTSBURGH

#	Name		Solo	Ast	Total	Sacks-Yds	TFL-Yds	FF	FR-Yds	Int-Yds	BrUp	Blks	QBH
7	SirVocea Dennis		4	4	8	0.0-0	0.0-0	0	0-0	0-0	1	0	0
32	Shayne Simon		3	3	6	0.0-0	0.0-0	0	0-0	0-0	0	0	0
8	Calijah Kancey		3	1	4	3.5-31	3.5-31	0	0-0	0-0	0	0	1
10	Tylar Wiltz		2	2	4	0.0-0	0.0-0	0	0-0	0-0	0	0	0
0	Judson Tallandier II		2	2	4	1.0-8	1.0-8	0	0-0	0-0	0	0	0
87	Habakkuk Baldonado		2	1	3	1.0-4	1.0-4	0	0-0	0-0	0	0	0
31	Erick Hallett II		2	1	3	0.0-0	0.0-0	0	0-0	0-0	1	0	0
25	A.J. Woods		1	2	3	0.0-0	0.0-0	0	0-0	0-0	0	0	0
11	Bangally Kamara		1	2	3	0.0-0	0.0-0	0	0-0	0-0	0	0	2
2	David Green		2	0	2	0.0-0	0.0-0	0	0-0	0-0	0	0	0
95	Devin Danielson		1	1	2	0.0-0	0.0-0	0	0-0	0-0	0	0	0
6	John Morgan III		1	1	2	1.5-13	1.5-13	0	0-0	0-0	0	0	0
5	Deslin Alexandre		1	1	2	1.0-13	1.0-13	0	0-0	0-0	0	0	0
14	Marquis Williams		1	0	1	0.0-0	0.0-0	0	0-0	1-39	0	0	0
57	Bam Brima		1	0	1	0.0-0	0.0-0	0	0-0	0-0	0	0	0
23	Solomon DeShields		1	0	1	0.0-0	0.0-0	0	0-0	0-0	1	0	0
9	Brandon Hill		0	1	1	0.0-0	0.0-0	0	0-0	0-0	0	0	0
12	M.J. Devonshire		0	0	0	0.0-0	0.0-0	0	0-0	1-29	0	0	0
		Totals	28	22	50	8.0-69	8.0-69	0	0-0	2-68	3	0	3

VIRGINIA

#	Name	Se	olo	Ast	Total	Sacks-Yds	TFL-Yds	FF	FR-Yds	Int-Yds	BrUp	Blks	QBH
0	Antonio Clary		5	8	13	0.0-0	0.0-0	0	0-0	0-0	0	0	0
6	Nick Jackson		5	6	11	0.0-0	0.0-0	0	0-0	0-0	1	0	1
9	Coen King		4	7	11	0.0-0	0.0-0	0	0-0	0-0	0	0	0
27	Langston Long		4	3	7	0.0-0	0.0-0	0	0-0	0-0	0	0	0
23	Fentrell Cypress II		6	0	6	0.0-0	0.0-0	0	0-0	0-0	2	0	0
7	James Jackson	;	2	3	5	0.0-0	0.0-0	0	0-0	0-0	0	0	0
25	Terrell Jones		4	0	4	0.0-0	0.0-0	0	0-0	0-0	0	0	0
82	Kameron Butler	;	3	1	4	0.0-0	0.0-0	0	0-0	0-0	0	0	0
3	Anthony Johnson	;	3	1	4	0.0-0	0.0-0	0	0-0	0-0	1	0	1
94	Aaron Faumui	;	3	0	3	0.0-0	0.0-0	0	0-0	0-0	0	0	0
90	Jahmeer Carter		1	2	3	0.0-0	0.0-0	0	0-0	0-0	0	0	0
41	D'Sean Perry	;	2	0	2	0.0-0	0.0-0	0	0-0	0-0	0	0	0
20	Jonas Sanker		1	0	1	0.0-0	0.0-0	0	0-0	0-0	0	0	0
22	Elijah Gaines		1	0	1	0.0-0	0.0-0	0	0-0	0-0	0	0	0
31	Micah Gaffney		1	0	1	0.0-0	0.0-0	0	0-0	0-0	0	0	0
1	Paul Akere		0	1	1	0.0-0	0.0-0	0	0-0	0-0	0	0	0
18	Michael Diatta		0	1	1	0.0-0	0.0-0	0	0-0	0-0	0	0	0
13	Hunter Stewart		0	1	1	0.0-0	0.0-0	0	0-0	0-0	0	0	0
	Тс	otals 4	15	34	79	0.0-0	0.0-0	0	0-0	0-0	4	0	2





PITTSBURGH

Pos	##	OFFENSE	Pos	##	OFFENSE
WR	14	Mumpfield, Konata	WR	4	Kemp, Billy
WR	15	Means, Bub	TE	44	Wood Jr., Sackett
RB	2	Abanikanda, Israel	QB	5	Armstrong, Brennan
WR	5	Wayne, Jared	OL	51	Furnish, Ty
OL	53	Kradel, Jake	WR	6	Starling, Demick
OL	55	Minor, Marcus	OL	65	Leech, Jonathan
OL	60	Drexel, Owen	OL	67	Devine, Derek
OL	76	Goncalves, Matt	OL	68	Taylor, Logan
OL	78	Taylor, Branson	RB	7	Hollins, Mike
TE	86	Bartholomew, Gavin	OL	77	Josey, Noah
QB	9	Slovis, Kedon	WR	86	Wilson, Sean
Pos	##	DEFENSE	Pos	##	DEFENSE
Pos LB	## 11	DEFENSE Kamara, Bangally	Pos DB	## 0	DEFENSE Clary, Antonio
LB	11	Kamara, Bangally	DB	0	Clary, Antonio
LB DB	11 12	Kamara, Bangally Devonshire, M.J.	DB LB	0 15	Clary, Antonio Bennett, Jr., Chico
LB DB DB	11 12 14	Kamara, Bangally Devonshire, M.J. Williams, Marquis	DB LB DB	0 15 23	Clary, Antonio Bennett, Jr., Chico Cypress II, Fentrell
LB DB DB DB	11 12 14 31	Kamara, Bangally Devonshire, M.J. Williams, Marquis Hallett II, Erick	DB LB DB DB	0 15 23 27	Clary, Antonio Bennett, Jr., Chico Cypress II, Fentrell Long, Langston
LB DB DB DB LB	11 12 14 31 32	Kamara, Bangally Devonshire, M.J. Williams, Marquis Hallett II, Erick Simon, Shayne	DB LB DB DB DB	0 15 23 27 3	Clary, Antonio Bennett, Jr., Chico Cypress II, Fentrell Long, Langston Johnson, Anthony
LB DB DB DB LB DL	11 12 14 31 32 5	Kamara, Bangally Devonshire, M.J. Williams, Marquis Hallett II, Erick Simon, Shayne Alexandre, Deslin	DB LB DB DB DB LB	0 15 23 27 3 6	Clary, Antonio Bennett, Jr., Chico Cypress II, Fentrell Long, Langston Johnson, Anthony Jackson, Nick
LB DB DB DB LB DL LB	11 12 14 31 32 5 7	Kamara, Bangally Devonshire, M.J. Williams, Marquis Hallett II, Erick Simon, Shayne Alexandre, Deslin Dennis, SirVocea	DB LB DB DB LB LB	0 15 23 27 3 6 7	Clary, Antonio Bennett, Jr., Chico Cypress II, Fentrell Long, Langston Johnson, Anthony Jackson, Nick Jackson, James
LB DB DB DB LB DL LB DL	11 12 14 31 32 5 7 8	Kamara, Bangally Devonshire, M.J. Williams, Marquis Hallett II, Erick Simon, Shayne Alexandre, Deslin Dennis, SirVocea Kancey, Calijah	DB LB DB DB LB LB DL	0 15 23 27 3 6 7 82	Clary, Antonio Bennett, Jr., Chico Cypress II, Fentrell Long, Langston Johnson, Anthony Jackson, Nick Jackson, James Butler, Kameron

VIRGINIA

Pittsburgh

0-Tallandier II, Judson, 10-Wiltz, Tylar, 10-Barden, Jaylon, 12-Patti, Nick, 17-Okunlola, Samuel, 2-Green, David, 20-McIntyre, Javon, 20-Alston, Myles, 22-O'Brien, P.J., 22-Davis, Vincent, 23-DeShields, Solomon, 24-Flemister, C'Bo, 25-Woods, A.J., 28-Biglow, Noah, 3-Wright, Kyi, 37-Hall, Stephon, 4-Johnson, Nahki, 4-Carter, Daniel, 41-Lewis, Jehvonn, 46-Vardzel, Peter, 49-Floyd, Byron, 50-Collier, Jason, 54-Bennett, Dylan, 54-Andersen, Trey, 57-Brima, Bam, 58-Moore, Terrence, 59-Lapi, Nick, 6-Morgan III, John, 6-Hammond Jr., Rodney, 61-Jacoby, Ryan, 68-Zubovic, Blake, 70-Baer, Ryan, 74-Enos Jr., Terrence, 8-Johnson, Karter, 84-McConnachie, Jake, 90-Sauls, Ben, 90-Jules, Deandre, 92-Guess, Cam, 92-Bentley, Tyler, 94-Vander Haar, Sam, 94-Donald, Elliot, 95-Junko, Caleb, 96-Maloney, Chris

Virginia

1-Akere, Paul, 10-Tennyson, Dillon, 13-Stewart, Hunter, 13-Rayman, Jared, 17-Bettridge, Will, 18-Diatta, Michael, 19-Agunloye, Olasunkonmi, 20-Sanker, Jonas, 20-Brown, Xavier, 22-Gaines, Elijah, 25-Jones, Terrell, 28-Brady, Sam, 29-Herard, Dave, 30-Bracey, Stevie, 31-Gaffney, Micah, 32-Walker Jr., Ronnie, 38-Sparks, Daniel, 40-Farrell, Brendan, 41-Perry, D'Sean, 42-Cross, Kendall, 45-Livingston, Aidan, 5-Chalmers, Chayce, 51-Attaway, Ryan, 52-Boley, McKale, 71-Teter, Zachary, 76-Flores, John Paul, 78-Johnson III, Jestus, 8-Fields, Malachi, 8-Bratton, Darrius, 85-Misch, Grant, 89-Rawlings, Joshua, 93-Horton, Jonathan, 96-Carter, Bryce





PITTSBURGH

			Drive	Started		Drive B	Ended	Consu	med
Team	Qtr	Spot	Time	Obtained	Spot	Time	How lost	PI - Yds	TOP
PITT	1st	PITT37	12:00	Punt	UVA00	08:04	*TOUCHDOWN	8 - 63	03:56
PITT		PITT38	05:17	Punt	UVA00	02:33	*TOUCHDOWN	8 - 62	02:44
PITT		PITT25	00:45	Punt	PITT22	13:06	Punt	33	02:39
PITT	2nd	PITT20	11:17	Punt	PITT41	07:47	Punt	6 - 21	03:30
PITT		PITT36	06:50	Punt	UVA36	04:01	Missed FG	7 - 28	02:49
PITT		PITT25	00:20	FieldGoalMissed	PITT25	00:00	End of half	1 - 0	00:20
PITT	3rd	PITT25	15:00	Kickoff	UVA47	13:08	Punt	6 - 28	01:52
PITT		PITT39	11:20	Punt	UVA07	07:21	*FIELD GOAL	10 - 54	03:59
PITT		PITT25	03:48	Kickoff	PITT32	01:39	Punt	3 - 7	02:09
PITT	4th	PITT37	14:09	Punt	UVA09	08:21	*FIELD GOAL	14 - 54	05:48
PITT		UVA41	06:43	Downs	UVA21	02:23	*FIELD GOAL	7 - 20	04:20
PITT		PITT25	01:56	Punt	PITT35	00:00	End of half	3 - 10	01:56

Pittsburgh	Q1	Q2	Q3	Q4	H1	H2	Total
Time of possession	07:25	08:33	08:00	12:04	15:58	20:04	36:02
3rd down conversions	3-4	1-3	2-5	0-3	4-7	2-8	6-15
Average field position	PITT33	PITT27	PITT30	PITT40	PITT30	PITT35	PITT33
4th down conversions	0-0	0-0	0-0	1-1	0-0	1-1	1-1

VIRGINIA

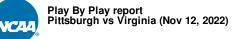
			Driv	e Started			Drive En	ded	Cons	umed
Team	Qtr	Spot	Time	Ob	tained	Spot	Time	How lost	PI - Yds	TOP
UVA	1st	UVA25	15:00	Ki	ckoff	UVA25	14:55	Interception	1 - 0	00:05
UVA		UVA25	14:55	Ki	ckoff	UVA25	14:44	Interception	1 - 0	00:11
UVA		UVA25	14:44	Ki	ckoff	UVA39	12:00	Punt	5 - 14	02:44
UVA		UVA25	08:04	Ki	ckoff	UVA28	05:17	Punt	6 - 3	02:47
UVA		UVA25	02:33	Ki	ckoff	UVA18	00:45	Punt	37	01:48
UVA	2nd	UVA30	13:06	F	Punt	UVA39	11:17	Punt	3 - 9	01:49
UVA		UVA28	07:47	F	Punt	UVA35	06:50	Punt	3 - 7	00:57
UVA		UVA36	04:01	FieldG	oalMissed	PITT25	00:20	Missed FG	9 - 39	03:41
UVA	3rd	UVA10	13:08	F	Punt	UVA05	11:20	Punt	35	01:48
UVA		UVA25	07:21	Ki	ckoff	PITT00	03:48	*TOUCHDOWN	9 - 75	03:33
UVA		UVA33	01:39	F	Punt	UVA40	14:09	Punt	5 - 7	02:30
UVA	4th	UVA25	08:21	Ki	ckoff	UVA41	06:43	Downs	6 - 16	01:38
UVA		UVA25	02:23	Ki	ckoff	UVA25	01:56	Punt	3 - 0	00:27
Virginia				Q1	Q2	Q3	Q4	H1	H2	Total
Time of po	ssession			07:35	06:27	07:00	02:56	14:02	09:56	23:58
3rd down c	onversion	S		1-4	1-4	0-3	0-2	2-8	0-5	2-13
Average fie	eld positio	n		UVA25	UVA31	UVA23	UVA25	UVA27	UVA24	UVA26
4th down c	onversion	S		0-0	0-0	1-1	0-1	0-0	1-2	1-2





			Drive	Started		Drive E	Ended	Consu	med
Team	Qtr	Spot	Time	Obtained	Spot	Time	How lost	PI - Yds	TOP
UVA	1st	UVA25	15:00	Kickoff	UVA25	14:55	Interception	1 - 0	00:05
UVA		UVA25	14:55	Kickoff	UVA25	14:44	Interception	1 - 0	00:11
UVA		UVA25	14:44	Kickoff	UVA39	12:00	Punt	5 - 14	02:44
PITT		PITT37	12:00	Punt	UVA00	08:04	*TOUCHDOWN	8 - 63	03:56
UVA		UVA25	08:04	Kickoff	UVA28	05:17	Punt	6 - 3	02:47
PITT		PITT38	05:17	Punt	UVA00	02:33	*TOUCHDOWN	8 - 62	02:44
UVA		UVA25	02:33	Kickoff	UVA18	00:45	Punt	37	01:48
PITT		PITT25	00:45	Punt	PITT22	13:06	Punt	33	02:39
UVA	2nd	UVA30	13:06	Punt	UVA39	11:17	Punt	3 - 9	01:49
PITT		PITT20	11:17	Punt	PITT41	07:47	Punt	6 - 21	03:30
UVA		UVA28	07:47	Punt	UVA35	06:50	Punt	3 - 7	00:57
PITT		PITT36	06:50	Punt	UVA36	04:01	Missed FG	7 - 28	02:49
UVA		UVA36	04:01	FieldGoalMissed	PITT25	00:20	Missed FG	9 - 39	03:41
PITT		PITT25	00:20	FieldGoalMissed	PITT25	00:00	End of half	1 - 0	00:20
PITT	3rd	PITT25	15:00	Kickoff	UVA47	13:08	Punt	6 - 28	01:52
UVA		UVA10	13:08	Punt	UVA05	11:20	Punt	35	01:48
PITT		PITT39	11:20	Punt	UVA07	07:21	*FIELD GOAL	10 - 54	03:59
UVA		UVA25	07:21	Kickoff	PITT00	03:48	*TOUCHDOWN	9 - 75	03:33
PITT		PITT25	03:48	Kickoff	PITT32	01:39	Punt	3 - 7	02:09
UVA		UVA33	01:39	Punt	UVA40	14:09	Punt	5 - 7	02:30
PITT	4th	PITT37	14:09	Punt	UVA09	08:21	*FIELD GOAL	14 - 54	05:48
UVA		UVA25	08:21	Kickoff	UVA41	06:43	Downs	6 - 16	01:38
PITT		UVA41	06:43	Downs	UVA21	02:23	*FIELD GOAL	7 - 20	04:20
UVA		UVA25	02:23	Kickoff	UVA25	01:56	Punt	3 - 0	00:27
PITT		PITT25	01:56	Punt	PITT35	00:00	End of half	3 - 10	01:56





1st Quarter

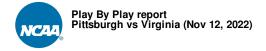
		1st Quarter	
Pittsb	urgh win	s toss and defers; UVA will receive; PIT will defend North end-zone.	
		#90 B.Sauls kickoff 65 yards to the UVA00, Touchback.	
		starts at 15:00	
1-10	UVA25	No Huddle-Shotgun #5 B.Armstrong pass intercepted by #12 M.Devonshire at UVA29 #12 M.Devonshire return 29 yards to	
	111/402	the UVA00 TOUCHDOWN, clock 14:55. #90 B.Sauls kick attempt good (H: #92 C.Guess, LS: #49 B.Floyd).	
	UVA03	Pittsburgh 7, Virginia 0.	
		1 plays, 0 yards, 00:05	
		#90 B.Sauls kickoff 65 yards to the UVA00, Touchback.	
Virgir	nia drive	starts at 14:55	
		No Huddle-Shotgun #5 B.Armstrong pass intercepted by #14 M.Williams at UVA39 #14 M.Williams return 39 yards to the	
		UVA00 TOUCHĎOWN, clock 14:44.	
	UVA03	#90 B.Sauls kick attempt good (H: #92 C.Guess, LS: #49 B.Floyd).	
		Pittsburgh 14, Virginia 0.	
		1 plays, 0 yards, 00:11	
	ala duiva	#90 B.Sauls kickoff 65 yards to the UVA00, Touchback.	
•		starts at 14:44 No. Lividio Shatava #7 Milalling ruch middle for Overde to the LIV/AGE (#07 LI Deldenade: #05 D. Denisleen)	
1-10		No Huddle-Shotgun #7 M.Hollins rush middle for 0 yards to the UVA25 (#87 H.Baldonado; #95 D.Danielson). No Huddle-Shotgun #5 B.Armstrong rush left for 11 yards gain to the UVA36 (#7 S.Dennis), 1ST DOWN.	R1
2-10 1 10		PENALTY UVA False Start 5 yards from UVA36 to UVA31. NO PLAY.	пі
		No Huddle-Shotgun #7 M.Hollins rush middle for 3 yards gain to the UVA34 (#7 S.Dennis; #32 S.Simon).	
2-12		No Huddle-Shotgun #5 B.Armstrong pass complete short left to #44 S.Wood Jr. for 5 yards to the UVA39 (#7 S.Dennis).	
		No Huddle-Shotgun #5 B.Armstrong pass incomplete short right to #86 S.Wilson.	
4-7	UVA39	#38 D.Sparks punt 44 yards to the PITT17 #12 M.Devonshire return 20 yards to the PITT37 (#23 F.Cypress II).	
		5 plays, 14 yards, 02:44	
Pittsł	burgh di	ive starts at 12:00	
		No Huddle-Shotgun #2 I.Abanikanda rush middle for 5 yards gain to the PITT42 (#27 L.Long).	
		No Huddle-Shotgun #2 I.Abanikanda rush middle for 5 yards gain to the PITT47 (#7 J.Jackson; #6 N.Jackson), 1ST DOWN.	
1-10	PITT47	No Huddle-Shotgun #9 K.Slovis pass complete deep middle to #15 B.Means for 37 yards to the UVA16 (#9 C.King), out of	P2
		bounds, 1ST DOWN.	
		No Huddle-Shotgun #2 I.Abanikanda rush middle for 4 yards gain to the UVA12 (#6 N.Jackson).	
2-6	UVA12	No Huddle-Shotgun #2 I.Abanikanda rush middle for 3 yards gain to the UVA09 (#94 A.Faumui).	D 0
5-3 1 C		No Huddle-Shotgun #2 I.Abanikanda rush middle for 8 yards gain to the UVA01 (#9 C.King), 1ST DOWN. No Huddle-Shotgun #2 I.Abanikanda rush middle for 0 yards to the UVA01 (#9 C.King).	R3
2-G		No Huddle-Shotgun #2 I.Abanikanda rush middle for 1 yard gain to the UVA01 (#9 C.Ning).	
2-0	UVA03	#90 B.Sauls kick attempt good (H: #92 C.Guess, LS: #49 B.Floyd).	
	01/100	Pittsburgh 21, Virginia 0.	
		8 plays, 63 yards, 03:56	
		#90 B.Sauls kickoff 65 yards to the UVA00, Touchback.	
		starts at 08:04	
		No Huddle-Shotgun #7 M.Hollins rush middle for 4 yards gain to the UVA29 (#7 S.Dennis).	
		No Huddle-Shotgun #7 M.Hollins rush middle for 2 yards gain to the UVA31 (#10 T.Wiltz; #7 S.Dennis).	
3-4	UVA31	No Huddle-Shotgun #5 B.Armstrong pass complete short right to #8 M.Fields for 5 yards to the UVA36 (#32 S.Simon), 1ST	P2
		DOWN.	
1-10		No Huddle-Shotgun #5 B.Armstrong pass incomplete short left to #8 M.Fields.	
		No Huddle-Shotgun #32 R.Walker Jr. rush left for 1 yard gain to the UVA37 (#9 B.Hill; #10 T.Wiltz).	
		No Huddle-Shotgun #5 B.Armstrong sacked for loss of 9 yards to the UVA28 (#6 J.Morgan III, #8 C.Kancey). #38 D.Sparks punt 40 yards to the PITT32 #12 M.Devonshire return 6 yards to the PITT38, out of bounds at PITT38.	
4-10	01420	<i>#30 D.Sparks punt 40 yards to the FTT 132 #12 M.Devolising Feturity yards to the FTT 136, out of bounds at FTT 136.</i> 6 plays, 3 yards, 02:47	
Pittsł	burah di	ive starts at 05:17	
		No Huddle-Shotgun #6 R.Hammond Jr. rush middle for 3 yards gain to the PITT41 (#0 A.Clary; #9 C.King).	
		No Huddle-Shotgun #9 K.Slovis pass incomplete short middle to #5 J.Wayne broken up by #23 F.Cypress II.	
		No Huddle-Shotgun #9 K.Slovis pass complete deep left to #5 J.Wayne for 17 yards to the UVA42 (#20 J.Sanker), out of	P4
		bounds, 1ST DOWN.	
		No Huddle-Shotgun #9 K.Slovis pass complete short right to #14 K.Mumpfield for 5 yards to the UVA37 (#23 F.Cypress II).	
		No Huddle-Shotgun #6 R.Hammond Jr. rush middle for 5 yards gain to the UVA32 (#90 J.Carter), 1ST DOWN.	R5
		No Huddle-Shotgun #6 R.Hammond Jr. rush middle for 1 yard gain to the UVA31 (#6 N.Jackson; #0 A.Clary).	
		No Huddle-Shotgun #9 K.Slovis pass incomplete short right to #86 G.Bartholomew.	Do
3-9	UVA31	No Huddle-Shotgun #9 K.Slovis pass complete deep middle to #15 B.Means for 31 yards to the UVA00 TOUCHDOWN,	P6
	UVA03	clock 02:33, 1ST DOWN.	
	07403	#90 B.Sauls kick attempt good (H: #92 C.Guess, LS: #49 B.Floyd). Pittsburgh 28, Virginia 0.	
		8 plays, 62 yards, 02:44	
		#90 B.Sauls kickoff 65 yards to the UVA00, Touchback.	
Virair	nia drive	starts at 02:33	
		No Huddle-Shotgun #7 M.Hollins rush right for 1 yard gain to the UVA26 (#7 S.Dennis; #5 D.Alexandre).	
		No Huddle-Shotgun #7 M.Hollins rush left for 0 yards to the UVA26 (#95 D.Danielson).	
3-9	UVA26	No Huddle-Shotgun #5 B.Armstrong sacked for loss of 8 yards to the UVA18 (#0 J.Tallandier II).	
4-17	UVA18	#38 D.Sparks punt 47 yards to the PITT35 #12 M.Devonshire return 3 yards to the PITT38 (#85 G.Misch) PENALTY PITT	
		Illegal Block in Back (#4 N. Johnson) 10 yards from PITT35 to PITT25	

- Illegal Block in Back (#4 N.Johnson) 10 yards from PITT35 to PITT25.
 - 3 plays, -7 yards, 01:48

Pittsburgh drive starts at 00:45

1-10 PITT25 No Huddle-Shotgun Pittsburgh rush left for 7 yards loss to the PITT18 fumbled by Pittsburgh at PITT25 recovered by PITT





#2 I.Abanikanda at PITT18, End Of Play.

		Time		1st D	owns		Conve	ersions			
Summary	Score	Poss	R	Р	Х	Т	3rd	4td	Rushing	Passing	Penalties
Pittsburgh	28	07:25	3	3	0	6	3-3	0-0	11-28	4-6-0-90	1-10
Virginia	0	07:35	1	1	0	2	1-4	0-0	10-5	2-6-2-10	1-5





FIRST QUARTER									PITT				UVA	1	
Score									28				0		
FIRST DOWNS									6				2		
RUSHES-YARDS (NET)								11-28				10-5		
PASSING YDS (NET)									90				10		
Passes Cmp-Att-Int									4-6-0				2-6-2	2	
TOTAL OFFENSE PLA	YS-YAF	DS						1	7-118				16-1	5	
Fumble Returns-Yards									0-0				0-0		
Punt Returns-Yards									2-26				0-0		
Kickoff Returns-Yards									0-0				0-0		
Interception Returns-Ya	urds								2-68				0-0		
Punts (Number-Avg)									0-0.0				3-43.	7	
Fumbles-Lost									2-0				0-0		
Penalties-Yards									1-10				1-5		
Possession Time									07:25				07:3	5	
Third-Down Conversion	s							;	3 of 3				1 of	4	
Fourth-Down Conversio	ns							(0 of 0				0 of (C	
Red-Zone Scores-Chan	ces								1-1				0-0		
	PI	ттѕві	JRGH							VIRG	INIA				
Rushing	No.	Gain	Loss	Net	TD	Lg	Avg	Rushing	No.	Gain	Loss	Net	TD	Lg	Avg
Israel Abanikanda	7	26	0	26	1	8	3.7	Mike Hollins	6	10	0	10	0	4	1.7
Rodney Hammond Jr.	3	9	0	9	0	5	3.0	Ronnie Walker Jr.	1	1	0	1	0	1	1.0
TEAM	1	0	7	-7	0	0	-7.0	Brennan Armstrong	3	11	17	-6	0	11	-2.0
Passing	C-A-I	Y	ds T	D	Long	ł	Sack	Passing	C-A-	·ΙΥ	′ds T	D	Long	3	Sack
Kedon Slovis	4-6-0	9	90	1	37		0	Brennan Armstrong	2-6-2	2	10	0	5		2
Receiving	TAR	No.	Yards	YA	NC '	TD	Long	Receiving	TAR	No.	Yards	YA	C	TD	Long
Bub Means	2	2	68	g)	1	37	Sackett Wood Jr.	2	1	5	3	}	0	5
Jared Wayne	2	1	17	C)	0	17	Malachi Fields	2	1	5	()	0	5
Konata Mumpfield	1	1	5	C)	0	5	Billy Kemp	1	0	0	()	0	0
Gavin Bartholomew	1	0	0	C)	0	0	Sean Wilson	1	0	0	()	0	0
Punting	No.	Yds	Avg	Lor	g	In20	тв	Punting	No.	Yds	Avg	Lor	ng	In20	тв
								Daniel Sparks	3	131	43.7	47	7	0	0
Punt Returns	No.		Yards	-	ΓD	L	ong	Punt Returns	No.		Yards		TD	L	ong
M.J. Devonshire	2		26		0		20								
Kick Returns	No.		Yards		ΓD	L	ong	Kick Returns	No.		Yards		TD	L	ong
Tackles	UA-A	۱	Total	9	Sacks		TFL	Tackles	UA		Total	:	Sacks		TFL
SirVocea Dennis	3-3		6		0.0		0.0	Coen King	3-		4		0.0		0.0
			2		0.0		0.0	Nick Jackson	1-2		3		0.0		0.0
Devin Danielson	1-1						~ ~	Antonio Clary	0-2	2	2		A A		0.0
Shayne Simon	1-1		2		0.0		0.0						0.0		
			2 2		0.0 0.0		0.0	Fentrell Cypress II	2-0		2		0.0		0.0
Shayne Simon Tylar Wiltz Qtr Time Scoring P	1-1 0-2 lay		2		0.0		0.0	Fentrell Cypress II	2-(V-H
Shayne Simon Tylar Wiltz Otr Time Scoring P 1st 14:55 PITT - #12	1-1 0-2 Iay M.Devor		2 29 yd inte		0.0 on retu		0.0) B.Sauls k	Fentrell Cypress II ick), 00:05	2-(
Shayne Simon Tylar Wiltz Qtr Time Scoring P 1st 14:55 PITT - #12 1st 14:44 PITT - #14	1-1 0-2 Iay M.Devor M.Williar	ms 39 y	2 29 yd inte yd interce	eption r	0.0 on retu	(#90 E	0.0) B.Sauls k .Sauls kick	Fentrell Cypress II ick), 00:05	2-(V-H 7-0 14-0
Shayne Simon Tylar Wiltz Otr Time Scoring P 1st 14:55 PITT - #12	1-1 0-2 Iay M.Devor M.Willian .Abanika	ms 39 y Inda 1 y	2 29 yd inte yd interco yd rush (i	eption r #90 B.S	0.0 on retu return (Sauls k	(#90 B kick), 8	0.0) B.Sauls k .Sauls kick 3-63, 03:56	Fentrell Cypress II ick), 00:05), 00:11	2-0						V-Н 7-0





2nd Quarter

2-17 PITT18 No Huddle-Shotgun #9 K.Slovis pass complete deep right to #2 I.Abanikanda for 16 yards to the PITT34 (#27 L.Long) PENALTY PITT Holding (#5 J.Wayne) 8 yards from PITT18 to PITT10. NO PLAY. 2-25 PITT10 No Huddle-Shotgun #2 I.Abanikanda rush middle for 4 yards gain to the PITT14 (#6 N.Jackson) 3-21 PITT14 No Huddle-Shotgun #9 K.Slovis pass complete short right to #2 I.Abanikanda for 8 yards to the PITT22 (#7 J.Jackson), out of bounds. 4-13 PITT22 #95 C.Junko punt 48 yards to the UVA30 #4 B.Kemp return 0 yards to the UVA30 (#31 E.Hallett II). 3 plays, -3 yards, 02:39 Virginia drive starts at 13:06 1-10 UVA30 No Huddle-Shotgun #5 B.Armstrong pass complete short left to #20 X.Brown for 4 yards to the UVA34 (#0 J.Tallandier II). No Huddle-Shotgun #20 X.Brown rush left for 5 yards gain to the UVA39 (#0 J.Tallandier II; #32 S.Simon). 2-6 UVA34 UVA39 No Huddle-Shotgun #20 X.Brown rush middle for 0 yards to the UVA39 (#10 T.Wiltz). 3-1 UVA39 #38 D.Sparks punt 61 yards to the PITT00, Touchback. 4-1 3 plays, 9 yards, 01:49 Pittsburgh drive starts at 11:17 1-10 PITT20 No Huddle-Shotgun #9 K.Slovis pass complete short right to #14 K.Mumpfield for 8 yards to the PITT28 (#23 F.Cypress II). No Huddle-Shotgun #24 C.Flemister rush middle for 1 yard gain to the PITT29 (#27 L.Long). 2-2 PITT28 3-1 PITT29 No Huddle-Shotgun #24 C.Flemister rush middle for 9 yards gain to the PITT38 (#0 A.Clary; #90 J.Carter), 1ST DOWN. R7 1-10 PITT38 No Huddle-Shotgun #9 K.Slovis pass complete short right to #24 C.Flemister for 6 yards to the PITT44 (#7 J.Jackson) PENALTY PITT Holding 10 yards from PITT38 to PITT28. NO PLAY. 1-20 PITT28 No Huddle-Shotgun #9 K.Slovis pass complete short left to #14 K.Mumpfield for 6 yards to the PITT34 (#27 L.Long). 2-14 PITT34 No Huddle-Shotgun #9 K.Slovis pass complete short right to #14 K.Mumpfield for 7 yards to the PITT41 (#23 F.Cypress II). 3-7 PITT41 No Huddle-Shotgun #9 K.Slovis pass incomplete short right to #5 J.Wayne broken up by #3 A.Johnson. 4-7 PITT41 #95 C.Junko punt 31 yards to the UVA28, out of bounds at UVA28. 6 plays, 21 yards, 03:30 Virginia drive starts at 07:47 1-10 UVA28 No Huddle-Shotgun #5 B.Armstrong pass incomplete short middle to #6 D.Starling. 2-10 UVA28 No Huddle-Shotgun #5 B.Armstrong pass complete short left to #4 B.Kemp for 7 yards to the UVA35 (#10 T.Wiltz), out of bounds. (07:09) Timeout by PIT. 3-3 UVA35 No Huddle-Shotgun #5 B.Armstrong pass incomplete short left to #4 B.Kemp. UVA35 #38 D.Sparks punt 60 yards to the PITT05 #12 M.Devonshire return 31 yards to the PITT36 (#82 K.Butler). 4-3 3 plays, 7 yards, 00:57 Pittsburgh drive starts at 06:50 1-10 PITT36 No Huddle-Shotgun #2 I.Abanikanda rush middle for 3 yards gain to the PITT39 (#6 N.Jackson). 2-7 PITT39 No Huddle-Shotgun #9 K Slovis pass complete deep right to #14 K Mumpfield for 12 yards to the UVA49 (#22 E Gaines), **P8** 1ST DOWN. No Huddle-Shotgun #2 I.Abanikanda rush middle for 12 yards gain to the UVA37 (#9 C.King; #0 A.Clary), 1ST DOWN. 1-10 UVA49 R9 1-10 UVA37 No Huddle-Shotgun #9 K.Slovis pass complete short right to #2 I.Abanikanda for 1 yard to the UVA36, out of bounds at UVA36 PENALTY PITT Holding (#8 K.Johnson) 10 yards from UVA37 to UVA47. NO PLAY. No Huddle-Shotgun #6 R.Hammond Jr. rush middle for 8 yards gain to the UVA39 (#82 K.Butler). 1-20 UVA47 2-12 UVA39 No Huddle-Shotgun #6 R.Hammond Jr. rush middle for 3 yards gain to the UVA36 (#9 C.King; #82 K.Butler). No Huddle-Shotgun #9 K.Slovis pass incomplete short left to #5 J.Wayne. 3-9 UVA36 UVA36 #90 B.Sauls field goal attempt from 54 yards NO GOOD (H: #92 C.Guess, LS: #49 B.Floyd), clock 04:01. 4-9 7 plays, 28 yards, 02:49 Virginia drive starts at 04:01 1-10 UVA36 No Huddle-Shotgun #5 B.Armstrong pass complete deep middle to #8 M.Fields for 14 yards to the UVA50 (#7 S.Dennis), P3 1ST DOWN. 1-10 PITT50 No Huddle-Shotgun #5 B.Armstrong sacked for loss of 8 yards to the UVA42 (#6 J.Morgan III). 2-18 UVA42 No Huddle-Shotgun #5 B.Armstrong pass complete short left to #86 S.Wilson for 9 yards to the PITT49 (#25 A.Woods; #32 S.Simon). 3-9 PITT49 No Huddle-Shotgun #5 B.Armstrong pass complete deep left to #8 M.Fields for 15 yards to the PITT34 (#0 J.Tallandier II; P4 #25 A.Woods), 1ST DOWN. 1-10 PITT34 No Huddle-Shotgun #5 B.Armstrong pass incomplete short left to #8 M.Fields PENALTY PITT Holding (#25 A.Woods) 10 X5 yards from PITT34 to PITT24, 1ST DOWN. NO PLAY. 1-10 PITT24 No Huddle-Shotgun #5 B.Armstrong pass complete short right to #86 S.Wilson for 10 yards to the PITT14 (#7 S.Dennis; #11 P6 B.Kamara), 1ST DOWN. 1-10 PITT14 No Huddle-Shotgun #5 B.Armstrong pass incomplete short right to #86 S.Wilson. 2-10 PITT14 No Huddle-Shotgun #32 R.Walker Jr. rush middle for 2 yards gain to the PITT12 (#87 H.Baldonado). PITT12 No Huddle-Shotgun #5 B.Armstrong sacked for loss of 13 yards to the PITT25 (#5 D.Alexandre). 3-8 (00:24) Timeout by PIT. 4-21 PITT25 #17 W.Bettridge field goal attempt from 43 yards NO GOOD (H: #13 J.Rayman, LS: #45 A.Livingston), clock 00:20. 9 plays, 39 yards, 03:41 Pittsburgh drive starts at 00:20 1-10 PITT25 Kneel down by #9 K.Slovis at PITT25 for loss of 0 yards. 1 plays, 0 yards, 00:20

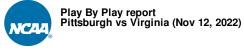
		Time		1st D	owns		Conve	ersions			
Summary	Score	Poss	R	Р	Х	т	3rd	4td	Rushing	Passing	Penalties
Pittsburgh	0	08:33	2	1	0	3	1-4	0-0	8-40	5-7-0-41	4-38
Virginia	0	06:27	0	3	1	4	1-4	0-0	514	6-9-0-59	0-0





SECOND QUARTER									PITT				UV	A	
Score									0				0		
FIRST DOWNS									3				4		
RUSHES-YARDS (NET	Г)								8-40				51	4	
PASSING YDS (NET)									41				59		
Passes Cmp-Att-Int									5-7-0				6-9-	0	
TOTAL OFFENSE PLA	AYS-YAF	RDS							15-81				14-4	5	
Fumble Returns-Yards									0-0				0-0)	
Punt Returns-Yards									1-31				1-0)	
Kickoff Returns-Yards									0-0				0-0)	
Interception Returns-Ya	ards								0-0				0-0)	
Punts (Number-Avg)									2-39.5				2-60	.5	
Fumbles-Lost									0-0				0-0)	
Penalties-Yards									4-38				0-0)	
Possession Time									08:33				06:2	27	
Third-Down Conversion	S								1 of 4				1 of	4	
Fourth-Down Conversio	ons								0 of 0				0 of	0	
Red-Zone Scores-Chan	ices								0-0				0-1		
	Pľ	TTSB	URGH							VIRG	INIA				
Rushing	No.	Gain	Loss	Net	TD	Lg	Avg	Rushing	No.	Gain	Loss	Net	TD	Lg	Avg
Israel Abanikanda	3	19	0	19	0	12	6.3	Xavier Brown	2	5	0	5	0	5	2.5
Rodney Hammond Jr.	2	11	0	11	0	8	5.5	Ronnie Walker Jr.	1	2	0	2	0	2	2.0
C'Bo Flemister	2	10	0	10	0	9	5.0	Brennan Armstrong	2	0	21	-21	0	0	-10.5
TEAM	1	0	0	0	0	0	0.0								
Passing	C-A-I	Y	′ds T	D	Long	3	Sack	Passing	C-A-	۱ I	′ds 1	٢D	Lon	g	Sack
Kedon Slovis	5-7-0		41	0	12		0	Brennan Armstrong	6-9-0		59	0	15		2
Receiving	TAR	No.	Yards	YA	AC	TD	Long	Receiving	TAR	No.	Yards	Y	AC	TD	Long
Konata Mumpfield	4	4	33	1	2	0	12	Malachi Fields	2	2	29		3	0	15
Israel Abanikanda	1	1	8	ę	Э	0	8	Sean Wilson	3	2	19		9	0	10
Jared Wayne	2	0	0	()	0	0	Billy Kemp	2	1	7		5	0	7
								Xavier Brown	1	1	4		4	0	4
Punting	No.	Yds	Avg	Lor	ng	In20	тв	Punting	No.	Yds	Avg	Lo	ng	In20	тв
Caleb Junko	2	79	39.5	48	3	0	0	Daniel Sparks	2	121	60.5	6	1	0	1
Punt Returns	No.		Yards	•	TD	I	ong	Punt Returns	No.		Yards		TD	I	ong
M.J. Devonshire	1		31		0		31	Billy Kemp	1		0		0		0
Kick Returns	No.		Yards	•	TD	I	ong	Kick Returns	No.		Yards		TD	I	ong
Tackles	UA-A	4	Total	;	Sacks		TFL	Tackles	UA-	A	Total		Sacks	3	TFL
Judson Tallandier II	1-2		3		0.0		0.0	Kameron Butler	2-1		3		0.0		0.0
A.J. Woods	0-2		2		0.0		0.0	Antonio Clary	0-2		2		0.0		0.0
Shayne Simon	0-2		2		0.0		0.0	Coen King	0-2		2		0.0		0.0
SirVocea Dennis	1-1		2		0.0		0.0	Fentrell Cypress II	2-0		2		0.0		0.0
Qtr Time Scoring P															V-H

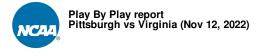




3rd Quarter

	#40 B.Farrell	kickoff 65	varde to tl	ha PITT	00 Tou	siu Qu	arter				
Pittsburgh d	rive starts at 1		yarus io ii		00, 100	CIDACK.					
										Clary), 1ST DOV	/N. R10
	No Huddle-Sh								(#0 A.Clary). A.Johnson), 1ST		R11
1-10 UVA48	No Huddle-Sh	notaun #9	K.Slovis p	ass inco	mplete	short mid	dle to #14 l	K.Mumpfield	d broken up bv #	23 F.Cypress II.	1111
	No Huddle-Sh	notgun #2	I.Abanikar	nda rusł	n middle	for 1 yar	d gain to th	e UVA47 (#	1 P.Akere; #6 N		
3-9 UVA47						short mid	dle to #5 J.	Wayne.			
4-9 UVA47	#94 S.Vander	r Haar pun	t 37 yards	s to the l		avs 28 v	ards, 01:52				
Virginia drive	e starts at 13:0)8			0 pi	ays, 20 y	arus, 01.52				
1-10 UVA10	No Huddle-Sh	notgun #5								/A16 (#32 S.Sim	on).
	No Huddle-Sh										
3-11 UVA09 4-15 UVA05									7 H.Baldonado). 9 PITT39 (#23 F	.Cypress II), out	of
110 01/100	bounds.	, pant or j		0 0	0 // 12 10			yara to the			
Dista harmahad		1.00			3 pl	ays, -5 ya	ards, 01:48				
	rive starts at 1		R Hammo	nd Ir r	ush riahi	t for 6 var	de agin to t	ho PITT45	(#3 A.Johnson;	#6 N. Jackson)	
									7 J.Jackson; #90		
3-4 PITT45	PENALTY PI	FT False S	tart (#76 I	M.Gonca	alves) 5	yards fro	m PITT45 t	o PITT40. N	NO PLAY.		
3-9 PITT40			K.Slovis p	ass com	nplete de	eep middl	e to #15 B.	Means for 2	22 yards to the L	IVA38 (#9 C.King	j; #27 P12
1-10 UVA38	L.Long), 1ST		R Hammo	nd .lr ri	ush riah	t for 3 var	ds gain to t	he LIVA35 ((#7 J.Jackson).		
2-7 UVA35											
3-7 UVA35		notgun #9	K.Slovis p	ass con	nplete de	ep right	to #5 J.Way	ne for 23 y	ards to the UVA	12 (#9 C.King), 1	ST P13
1-10 11//412	DOWN. No Huddle-Sh	notaun #9	K Slovie n	ass inco	molete	short riah	t to #5 I.W	avno			
	No Huddle-Sh								#0 A.Clarv).		
3-6 UVA08	No Huddle-Sł	notgun #6	R.Hammo	nd Jr. ri	ush mide	dle for 1 y	/ard gain to	the UVA07	(#27 L.Long).		
4-5 UVA07	#90 B.Sauls f	ield goal a	ttempt fro	m 25 ya					Floyd), clock 07	:21.	
							, Virginia 0 vards, 03:59				
	#90 B.Sauls k	kickoff 65 v	ards to th	e UVA0			aius, 05.55	,			
	e starts at 07:2	21									
1-10 UVA25				ng pass	s comple	te deep l	eft to #4 B.I	Kemp for 20) yards to the U\	/A45 (#31 E.Hall	ett II), P7
1-10 UVA45	out of bounds No Huddle-Sh			ng pass	s comple	te short l	eft to #86 S	Wilson for	6 vards to the P	ITT49 (#14 M.W	illiams).
2-4 PITT49	No Huddle-Sh	notgun #7	M.Hollins	rush rig	ht for 4	yards gaiı	n to the PIT	T45 (#11 B	.Kamara; #31 E.	Hallett II), 1ST D	OWN. R8
										TT33, 1ST DOW	
1-10 PH133	hurried by #1			ng pass	incomp	lete shor	t middle to a	#44 S.WOOC	а Jr. broken up t	oy #31 E.Hallett I	I QB
2-10 PITT33				anlike C	onduct o	offsetting	UVA UNS:	Unsportsma	anlike Conduct o	ffsetting. NO PLA	λY.
	J.Morgan III ha					-				-	
	<i>Furnish has b</i>			na nace	comple	to chort l	oft to #1 B I	Comp for 8	wards to the PIT	T25 QB hurried b	w #11
2-10 111133	B.Kamara, ou				comple		CIL 10 #4 D.I		yalus to the PTT		Jy #11
3-2 PITT25	No Huddle-Sh	10tgun #32	2 R.Walke		h middle	e for 1 yar	d gain to th	e PITT24 (a	#2 D.Green).		
	(04:12) Time				م اما م	for Curr			(#11 D Kamara)	, 1ST DOWN, PE	
4-1 PITT24	PITT Face Ma	ask (#11 B	S.Kamara)	9 vards	from Pl	TT18 to I	OS Gam to t PITT09, 1S	T DOWN.	(#11 D.Nailiara)	, ISI DOWN, PE	ENALTY RX11
1-G PITT09									yards to the PIT	T00 TOUCHDO	WN,
DITTOO	clock 03:48.			1/11/14							
PITT03	#17 W.Bettrid	ige kick att	empt goo	a (H: #1			<u>#45 A.Livin</u> , Virginia 7				1
L							ards, 03:33				I
	#40 B.Farrell		yards to tl	he PITT			,				
	rive starts at 0					Cuarda -	in to the F				
	No Huddle-Sh No Huddle-Sh								A.Gary). 2 (#6 N.Jackson)	I.	
	No Huddle-Sh									-	
	#95 C.Junko				, out of b	bounds at	UVA33.				
Virginia drive	e starts at 01:3	39			3 р	iays, 7 ya	rds, 02:09				
			B.Armstro	ng pass	s comple	te deep r	ight to #8 N	1.Fields for	15 yards to the	UVA48 (#25 A.W	oods), P12
	1ST DOWN.	•		• •	•		-		-		
1-10 UVA48				ng pass	s comple	te deep r	ight to #7 N	1.Hollins for	12 yards to the	PITT40 (#2 D.G	reen), P13
1-10 PITT40	out of bounds No Huddle-Sh			ng sack	ed for lo	ss of 15	vards to the	e UVA45 (#۶	3 C.Kancev).		
							,				
•	-	Time	_	1st D		_	Conve		_	_ .	.
Summary Dittoburgh	Score	Poss	R 2	P 2	<u>X</u>	<u> </u>	2-5	4td	Rushing	Passing	Penalties
Pittsburgh	3	08:00	2	2	U	4	2-0	0-0	12-49	2-6-0-45	2-14

POWERED BY **genius sports**



Virginia	7	07:00	3	3	1	7	0-2	1-1	73	7-8-0-76	0-0
0											





THIRD QUARTER									PITT				UVA		
Score									3				7		
FIRST DOWNS									4				7		
RUSHES-YARDS (NET	Γ)								12-49				73		
PASSING YDS (NET)									45				76		
Passes Cmp-Att-Int									2-6-0				7-8-0)	
TOTAL OFFENSE PLA	AYS-YAF	RDS							18-94				15-73	3	
Fumble Returns-Yards									0-0				0-0		
Punt Returns-Yards									1-1				0-0		
Kickoff Returns-Yards									0-0				0-0		
Interception Returns-Ya	ards								0-0				0-0		
Punts (Number-Avg)									2-36.0				1-57.	0	
Fumbles-Lost									0-0				0-0		
Penalties-Yards									2-14				0-0		
Possession Time									08:00				07:00)	
Third-Down Conversion	s								2 of 5				0 of 2	2	
Fourth-Down Conversio	ns								0 of 0				1 of	1	
Red-Zone Scores-Chan	ces								1-1				1-1		
	Pľ	ттѕв	URGH							VIRG	INIA				
Rushing	No.	Gain	Loss	Net	TD	Lg	Avg	Rushing	No.	Gain	Loss	Net	TD	Lg	Avç
Israel Abanikanda	5	34	0	34	0	12	6.8	Ronnie Walker Jr.	2	7	0	7	0	6	3.5
Rodney Hammond Jr.	7	15	0	15	0	6	2.1	Mike Hollins	1	4	0	4	0	4	4.0
								Brennan Armstrong	4	12	26	-14	0	12	-3.5
Passing	C-A-I	١	/ds T	D	Long		Sack	Passing	C-A-	I ۱	′ds 1	D	Long	3	Sack
Kedon Slovis	2-6-0		45 (0	23		0	Brennan Armstrong	7-8-0)	76	1	20		3
Receiving	TAR	No.	Yards	YA	c T	ГD	Long	Receiving	TAR	No.	Yards	YA	C	TD	Long
Jared Wayne	3	1	23	3		0	23	Billy Kemp	2	2	28	2	2	0	20
Bub Means	2	1	22	22	2	0	22	Malachi Fields	2	2	24	1		1	15
Konata Mumpfield	1	0	0	0		0	0	Mike Hollins	2	2	18	2	1	0	12
								Sean Wilson	1	1	6	1		0	6
Punting	No.	Yds	Avg	Lon	g	In20	ТВ	Punting	No.	Yds	Avg	Lor	ng	In20	тв
Sam Vander Haar	1	37	37.0	37		1	0	Daniel Sparks	1	57	57.0	57	7	0	0
Caleb Junko	1	35	35.0	35		0	0								
Punt Returns	No.		Yards	Г	D	L	ong	Punt Returns	No.		Yards	•	TD	L	ong
M.J. Devonshire	1		1		0		1								-
Kick Returns	No.		Yards	Г	D	L	.ong	Kick Returns	No.		Yards	•	TD	L	ong
Tackles	UA-A	1	Total	S	acks		TFL	Tackles	UA-	A	Total		Sacks		TFL
Bangally Kamara	1-1		2		0.0		0.0	Antonio Clary	3-1		4		0.0		0.0
Calijah Kancey	2-0		2		2.0		2.0	Langston Long	1-2		3		0.0		0.0
David Green	2-0		2		0.0		0.0	Nick Jackson	1-2		3		0.0		0.0
Erick Hallett II	1-1		2		0.0		0.0	Anthony Johnson	1-1		2		0.0		0.0
Qtr Time Scoring P			-								-				V-H
3rd 07:21 PITT - #90		25 vd	EG 10-54	1 02.50	2										3-0
010 07.21 FILL - #90	D.Jauis	20 yu			, mstror										3-0



						4th Q	uarter					
4-30 UVA40	No Huddle-Sh #38 D.Sparks	otgun #5 E punt 37 ya	3.Armstro	ong pass i	ncomp #12 M	lete sho .Devons	rt right to #6 [D.Starling I	C.Kancey). broken up by #7 the PITT37 (#31	S.Dennis. M.Gaffney).		
	ive starts at 14		AL									
2-5 PITT42	No Huddle-Sh No Huddle-Sh	otgun #2 I.	.Abanika	ında rush	middle	for 6 ya	rds gain to the	e PITT48 (#6 N.Jackson; #	9 C.King), 1ST I	DOWN.	R14
1-10 PITT48	No Huddle-Sh	otgun #2 I. T Holding	.Abanika (#86 G F	inda rush Bartholom	left for ew) 10	13 yards fr	s gain to the l om LIVA39 to	JVA39 (#0 1 IVA49	A.Clary), out of I	pounds, 1ST DC)WN,	R15
1-10 UVA49									4 yards to the U	VA35 (#3 A.Joh	nson),	P16
1-10 UVA35 2-9 UVA34	No Huddle-Sh								41 D.Perry). ken up by #6 N.Ja	ackson QB hurri	ed by #6	
3-9 UVA34			K.Slovis p	bass comp	olete sh	nort right	t to #14 K.Mu	mpfield for	8 yards to the U	VA26 (#23 F.Cy	/press II).	
4-1 UVA26			.Abanika	nda rush	middle	for 3 va	rds gain to the	e UVA23 (;	#94 A.Faumui), 1	ST DOWN.		R17
1-10 UVA23									#0 A.Clary; #9 C.			
									J.Jackson; #0 A.C	Clary), 1ST DOV	VN.	R18
1-10 UVA13												
2-8 UVA11	No Huddle-Sh	otgun #2 I	Abanika	inda rush	middle	tor 2 ya	rds gain to the	e UVA09 (#41 D.Perry).			
3-6 UVA09 4-6 UVA09	No Huddle-Sh	otgun #9 r	.SIOVIS p	bass incon	npiete :	snort rig ע חר (חר	nt QB nurried	DY #3 A.J	onnson. Floyd), clock 08:	01		
4-0 UVA03	#30 D.Sauis II	siu yuai ali		JII ZI Yan			4, Virginia 7.		1 10yu), CIUCK UO.	21.		
<u> </u>							yards, 05:48					
	#90 B.Sauls ki	ckoff 65 ya	ards to th	ne UVA00			<i>ja.ac, cc.ic</i>					
	starts at 08:21	1										
									r 3 yards to the l			
2-7 UVA28									B.Brima), 1ST D	OWN.		R14
1-10 UVA37											<u> </u>	
2-10 UVA37									4 yards to the U	VA41 (#23 S.De	Shields).	
3-6 UVA41 4-6 UVA41	No Huddle-Sh								broken up by #2	2 S DoShiolda (
4-0 0741	by #8 C.Kance		.Amsu	ung pass i	ncomp			5.0000 51.	bioken up by #2	.5 5.DeSilielus (Jonumeu	
	by no olivanoe	·y.			6 pl	avs. 16 i	yards, 01:38					
Pittsburgh di	rive starts at 06	6:43			- 1-1		, ,					
1-10 UVA41	No Huddle-Sh	otgun #9 k	K.Slovis p	bass comp	olete sh	nort mide	dle to #22 V.D	avis for 10) yards to the UV	A31 (#3 A.John	son), out	P19
									VA31 to UVA41.			
1-10 UVA41												
2-3 UVA34									#0 A.Clary), 1ST	DOWN.		R20
1-10 UVA30		otgun #24	C.Flemi	ster rush i	middle	for 6 ya	rds gain to the	e UVA24 (#	#25 I.Jones).	le el (e e m)		
2-4 UVA24 3-2 UVA22	No Huddle-Sh	olgun #24	C.Flemi	ster rush i	middle	for $1 y_{0}$	rds gain to the) UVAZZ (†	#0 A.Clary; #6 N. 9 C.King; #18 M.	Jackson). Diotto)		
4-1 UVA21	#90 B Sauls fi	olyun #24 old anal att	tempt fro	om 39 var		א יוטו ועני H· #	92 C Guess	UVAZI (#3	Floyd), clock 02:	23		
	" D.Oduis II	na gour at		, in oo yan			7, Virginia 7.					
						-	yards, 04:20					
	#90 B.Sauls ki	ckoff 65 va	ards to th	ne UVA00			<i>a.a., o n.</i> _o					
Virginia drive	starts at 02:23	3										
1-10 UVA25	No Huddle-Sh											
2-10 UVA25	No Huddle-Sh	otgun #5 E	3.Armstro	ong pass i	ncomp	lete sho	rt right to #10	D.Tennys	on.			
3-10 UVA25												
4-10 UVA25			irds to th	ne PITT2	#22 V.	.Davis re	eturn 13 yards	to the PII	T25 (#82 K.Butle	er) PENALTY PI	I I Illegal	
	Substitution de	eclined.			0	lave 0.	arde 00.07					
Pittsburah du	rive starts at 01	:56			s p	iays, 0 y	ards, 00:27					
			R.Hamm	ond Jr. rus	sh mide	dle for 4	vards gain to	the PITT2	9 (#13 H.Stewar	t: #27 L.Lona)		
									nes), 1ST DOWN			R21
	Kneel down by								,.			
							yards, 01:56					
•	-	Time	_	1st Do		_	Convers	-	_	_ .	–	
Summary	Score	Poss	R	<u>P</u>	<u>X</u>	<u>T</u>	<u>3rd</u>	4td	Rushing	Passing	Penaltie	s
Pittsburgh	6 0	12:04 02:56	6 1	2 0	0 0	8 1	0-3 0-3	1-1 0-1	17-72 2-4	3-5-0-32 2-9-0-7	2-20 0-0	
Virginia	0	02.00	1	U	U	1	0-0	0-1	2-4	2-3-0-1	0-0	





FOURTH QUARTER	PITT	UVA
Score	6	0
FIRST DOWNS	8	1
RUSHES-YARDS (NET)	17-72	2-4
PASSING YDS (NET)	32	7
Passes Cmp-Att-Int	3-5-0	2-9-0
TOTAL OFFENSE PLAYS-YARDS	22-104	11-11
Fumble Returns-Yards	0-0	0-0
Punt Returns-Yards	2-27	0-0
Kickoff Returns-Yards	0-0	0-0
Interception Returns-Yards	0-0	0-0
Punts (Number-Avg)	0-0.0	2-50.0
Fumbles-Lost	0-0	0-0
Penalties-Yards	2-20	0-0
Possession Time	12:04	02:56
Third-Down Conversions	0 of 3	0 of 3
Fourth-Down Conversions	1 of 1	0 of 1
Red-Zone Scores-Chances	1-1	0-0

PITTSBURGH


Rushing	No.	Gain	Loss	Net	TD	Lg	Avg
Israel Abanikanda	9	42	0	42	0	13	4.7
C'Bo Flemister	6	28	0	28	0	8	4.7
Rodney Hammond Jr.	1	4	0	4	0	4	4.0
TEAM	1	0	2	-2	0	0	-2.0
Passing	C-A-I	Y	ds	TD	Long	I	Sack
Kedon Slovis	3-5-0	;	32	0	14		0
Receiving	TAR	No.	Yard	s YA	AC .	TD	Long
Konata Mumpfield	2	2	22	()	0	14
Vincent Davis	1	1	10	ę	Э	0	10
Karter Johnson	1	0	0	()	0	0

Punting	No.	Yds	Avg	Long	In20	тв
Punt Returns	No.	Ya	rds	TD	Lo	ng
M.J. Devonshire	1	1	4	0	1	4
Vincent Davis	1	1	3	0	1:	3
Kick Returns	No.	Ya	rds	TD	Lo	ng
Tackles	UA-A	Т	otal	Sacks	; .	TFL
Bam Brima	1-0		1	0.0		0.0
Calijah Kancey	1-0		1	1.0		1.0
Shayne Simon	1-0		1	0.0		0.0
Solomon DeShields	1-0		1	0.0		0.0

VIRGINIA									
Rushing	No.	Gain	Loss	Net	TD	Lg	Avg		
Mike Hollins	1	9	0	9	0	9	9.0		
Brennan Armstrong	1	0	5	-5	0	0	-5.0		

Passing	C-A-I	Y	′ds 1	TD Lo	ng	Sack
Brennan Armstrong	2-9-0		7	0 4	4	1
Receiving	TAR	No.	Yards	YAC	TD	Long
Mike Hollins	1	1	4	6	0	4
Billy Kemp	3	1	3	3	0	3
Demick Starling	1	0	0	0	0	0
Sean Wilson	2	0	0	0	0	0
Punting	No.	Yds	Avg	Long	In20	ТВ
Daniel Sparks	2	100	50.0	63	0	0
Punt Returns	No.		Yards	TD	L	.ong

Kick Returns	No.	Yards	TD	Long
Tackles	UA-A	Total	Sacks	TFL
Antonio Clary	2-3	5	0.0	0.0
Terrell Jones	4-0	4	0.0	0.0
Coen King	0-3	3	0.0	0.0
Nick Jackson	1-2	3	0.0	0.0
				V-H
				3-0
				6-0



4th 08:21 PITT - #90 B.Sauls 27 yd FG, 14-54, 05:48

4th 02:23 PITT - #90 B.Sauls 39 yd FG, 7-20, 04:20

