SCORE BY QUARTERS

Team	1st	2nd	3rd	4th	Total
William & Mary	0	0	0	0	0
Virginia	3	14	12	14	43

SCORING SUMMARY

Qtr	Time	Scoring Play	V-H
1st	12:05	UVA - #66 J.Duenkel 39 yd FG, 4-2, 00:45	0-3
2nd	09:00	UVA - #5 B.Armstrong 2 yd rush (#66 J.Duenkel kick), 5-60, 01:59	0-10
2nd	00:32	UVA - #2 R.Henry 5 yd pass from #5 B.Armstrong (#66 J.Duenkel kick), 9-75, 02:53	0-17
3rd	07:28	UVA - #17 D.Starling 65 yd pass from #5 B.Armstrong (#66 J.Duenkel kick), 2-80, 00:33	0-24
3rd	01:54	UVA - #66 J.Duenkel 25 yd FG, 8-68, 02:48	0-27
3rd	01:41	UVA - SAFETY, 00:13	0-29
4th	14:16	UVA - #5 B.Armstrong 3 yd rush (#66 J.Duenkel kick), 5-55, 02:19	0-36
4th	06:52	UVA - #32 R.Walker Jr. 9 yd rush (#66 J.Duenkel kick), 7-91, 03:30	0-43

TIME DETAILS

Kickoff time: 07:34 PM End of Game: 10:49 PM Total elapsed: 03:15

OFFICIALS

Referee: Gary Patterson Linesman: Mark Shupe Line judge: Scott Held

WEATHER

Weather: Sunny



FULL GAME	WM	UVA
FIRST DOWNS	11	22
Rushing	5	9
Passing	5	13
Penalty	1	0
NET YARDS RUSHING	94	206
Rushing Attempts	37	32
Average Per Rush	2.5	6.4
Rushing Touchdowns	0	3
Yards Gained Rushing	133	225
Yards Lost Rushing	39	19
NET YARDS PASSING	89	339
Completions-Attempts-Int	10-16-0	21-32-0
Average Per Attempt	5.6	10.6
Average Per Completion	8.9	16.1
Passing Touchdowns	0	2
TOTAL OFFENSE YARDS	183	545
Total offense plays	53	64
Average Gain Per Play	3.5	8.5
Fumbles: Number-Lost	2-0	0-0
Penalties: Number-Yards	5-45	2-22
PUNTS-YARDS	8-309	2-90
Average Yards Per Punt	38.6	45.0
Net Yards Per Punt	30.2	45.0
Inside 20	1	1
50+ Yards	0	1
Touchbacks	0	0
Fair catch	3	1
CICKOFF-YARDS	2-112	8-506
	56.0	
Average Yards Per Kickoff Net Yards Per Kickoff		63.2
Touchbacks	46.5	40.9
Fair Catch Yards	0	5
	0	0
Punt returns: Number-Yards-TD	0-0-0	3-67-0
Average Per Return	0.0	22.3
Kickoff returns: Number-Yds-TD	2-25-0	2-26-0
Average Per Return	12.5	13.0
nterceptions: Number-Yds-TD	0-0-0	0-0-0
Fumble Returns: Number-Yds-TD	0-0-0	0-0-0
Miscellaneous Yards	0	0
Possession Time	32:42	27:18
1st Quarter	08:04	06:56
2nd Quarter	08:46	06:14
3rd Quarter	07:40	07:20
4th Quarter	08:12	06:48
Third-Down Conversions	3-14	6-13
Fourth-Down Conversions	1-1	0-2
Red-Zone Scores-Chances	0-2	5-5
Touchdowns	0-2	4-5
Field goals	0-2	1-5
Sacks By: Number-Yards	3-9	2-16
PAT Kicks	0-0	5-5
Field Goals	0-2	2-2
Points off Turnover	0	0



FULL GAME

WILLIAM & MARY

RUSHING	No.	Gain	Loss	Net	TD	Lg	Avg
Donavyn Lester	12	44	2	42	0	14	3.5
Darius Wilson	6	39	10	29	0	16	4.8
DreSean Kendrick	10	26	12	14	0	11	1.4
Elijah Burns	4	9	0	9	0	4	2.2
Mattijs Lasore	3	9	0	9	0	6	3.0
Kane Everson	1	6	0	6	0	6	6.0
TEAM	1	0	15	-15	0	0	-15.0
Totals	s: 37	133	39	94	0	16	2.5

PASSING	C-A	-I	Yds 1		D	Lo	ong	Sack	
Darius Wilson		9-15	5-0	83		0	2	20	1
Chase Hart		1-1-	-0	6		0	6		0
DreSean Kendrick		0-0-	-0	0		0	0		1
Tota	ls:	10-1	6-0	89		0	:	20	2
RECEIVING	,	TAR	No.	Yard	ls	YΑ	С	TD	Long
Donavyn Lester		4	3	23		32	2	0	14
Kane Everson		3	2	12		6		0	8
Tyler Rose		2	1	20		11	ı	0	20
Anthony Mague		1	1	19		0		0	19
Cole Blackman		2	1	8		0		0	8
Colton Turner		1	1	6		3		0	6
DreSean Kendrick		1	1	1	1			0	1
Zach Burdick		1	0	0		0		0	0
Tota	ls:	15	10	89		54	ļ	0	20

PUNTING	No.	Yds	Avg	Lo	ng	In20	ТВ		
Will Michael			7	265	37.9	4	5	1	0
Will Whitehurst			1	44	44.0	4	4	0	0
	Tot	als:	8	309	38.6	4	5	1	0
RETURNS		Puni		H	Kickof	f	I	nterce	pt
	No	Yds	Lg	No	Yds	Lg	No	Yds	Lg
DreSean Kendrick	0	0	0	2	25	13	0	0	0
Diesean Kendick	•	_	_						

FIELD GOALS	Qtr	Time	D	ist	Result	
Ethan Chang	2nd	03:25		12	MIS	SED
Ethan Chang	3rd	08:01	3	36	CKED	
KICKOFFS	No.	Yard	s	Avg	ТВ	ОВ
Ethan Chang	1	65		65.0	0	0
Will Whitehurst	1	47		47.0	0	0
ALL-PURPOSE	Rush	Rcv	KR	PR	IR	Total
Donavyn Lester	42	23	0	0	0	65
DreSean Kendrick	14	1	25	0	0	40
Darius Wilson	29	0	0	0	0	29
Tyler Rose	0	20	0	0	0	20
FUMBLES				•	•	

FUMBLES

William & Mary - DreSean Kendrick 1-0,TEAM 1-0

Virginia - Noné

RUSHING		No.	Gain	Loss	Net	TD	Lg	Avg
Iraken Armstead		5	55	1	54	0	20	10.8
Wayne Taulapapa	5	48	0	48	0	16	9.6	
Keytaon Thompson		5	43	0	43	0	40	8.6
Jacob Rodriguez		3	31	0	31	0	24	10.3
Devin Darrington		3	18	0	18	0	9	6.0
Ronnie Walker Jr.		1	9	0	9	1	9	9.0
Mike Hollins		2	5	0	5	0	5	2.5
Brennan Armstrong		7	16	16	0	2	11	0.0
TEAM		1	0	2	-2	0	0	-2.0
	Totals:	32	225	19	206	3	40	6.4
PASSING		C	C-A-I	Yds	TD	Lor	ng	Sack
Brennan Armstrong		21	-31-0	339	2	65	5	3
Iraken Armstead		C)-1-0	0	0	0	1	0
	Totals	: 21	-32-0	339	2	65	5	3

RECEIVING		TAR	No.	Yards	YAC	TD	Long
Keytaon Thompson		6	5	66	38	0	27
Dontayvion Wicks		8	4	94	22	0	30
Billy Kemp		6	4	55	22	0	17
Ra'Shaun Henry		3	2	32	7	1	27
Wayne Taulapapa		2	2	9	8	0	14
Demick Starling		1	1	65	30	1	65
Ronnie Walker Jr.		1	1	11	15	0	11
Jelani Woods		2	1	5	0	0	5
Mike Hollins		1	1	2	2	0	2
Jacob Rodriguez		1	0	0	0	0	0
Artie Henry		1	0	0	0	0	0
То	tals:	32	21	339	144	2	65
PUNTING		No.	Yds	Avg	Long	In20	TB
Jacob Finn		2	90	45.0	52	1	0
То	tals:	2	90	45.0	52	1	0

RETURNS	Punt			Kickoff			lr	Intercept		
	No	Yds	Lg	No	Yds	Lg	No	Yds	Lg	
Billy Kemp	3	67	55	1	12	12	0	0	0	
Mike Hollins	0	0	0	1	14	14	0	0	0	
Totals:	3	67	55	2	26	14	0	0	0	
FIELD GOALS		•	Qtr	T	ime	Dis	st	Res	ult	
Justin Duenkel			1st	12	12:05		9	GO	DD	
Justin Duenkel			3rd	0	01:54		5	GOOD		
KICKOFFS			No.	Ya	rds	Avg	1	В	ОВ	
Justin Duenkel			8	50	06	63.2	2	5	1	

ALL-PURPOSE	Rush	Rcv	KR	PR	IR	Total
Billy Kemp	0	55	12	67	0	134
Keytaon Thompson	43	66	0	0	0	109
Dontayvion Wicks	0	94	0	0	0	94
Demick Starling	0	65	0	0	0	65



FULL GAME WILLIAM & MARY

#	Name		Solo	Ast	Total	Sacks-Yds	TFL-Yds	FF	FR-Yds	Int-Yds	BrUp	Blks	QBH
99	Nate Lynn		3	4	7	1.0-2	1.0-2	0	0-0	0-0	0	0	0
5	Malcolm Spencer		3	3	6	0.0-0	0.0-0	0	0-0	0-0	0	0	0
44	James Jennette		3	2	5	0.0-0	0.0-0	0	0-0	0-0	0	0	0
48	Brayden Staib		2	3	5	0.0-0	0.0-0	0	0-0	0-0	0	0	0
30	Isaiah Jones		3	1	4	0.0-0	1.0-7	0	0-0	0-0	0	0	0
21	Tate Haynes		3	1	4	0.0-0	1.0-5	0	0-0	0-0	1	0	0
2	Trey Watkins		3	1	4	0.0-0	0.0-0	0	0-0	0-0	0	0	0
19	Kevin Jarrell		2	2	4	0.0-0	0.0-0	0	0-0	0-0	1	0	0
55	John Pius		0	4	4	0.0-0	0.5-0	0	0-0	0-0	0	0	0
17	Tye Freeland		2	1	3	0.0-0	0.0-0	0	0-0	0-0	0	0	0
6	Ryan Poole		0	3	3	0.0-0	0.0-0	0	0-0	0-0	1	0	0
90	Will Kiely		2	0	2	1.0-5	1.0-5	0	0-0	0-0	0	0	0
7	Marcus Barnes		1	1	2	0.0-0	0.0-0	0	0-0	0-0	0	0	0
8	Gage Herdman		1	1	2	0.0-0	0.5-1	0	0-0	0-0	0	0	0
35	Quinn Osborne		0	2	2	0.0-0	0.0-0	0	0-0	0-0	0	0	0
0	Zyquan Bessant		1	0	1	0.0-0	0.0-0	0	0-0	0-0	0	0	0
43	John Kearney		1	0	1	0.0-0	0.0-0	0	0-0	0-0	0	0	0
23	Gregory Cuffey		1	0	1	0.0-0	0.0-0	0	0-0	0-0	0	0	0
9	Carl Fowler		1	0	1	1.0-2	1.0-2	0	0-0	0-0	0	0	0
96	Thomas Creed		0	1	1	0.0-0	0.0-0	0	0-0	0-0	0	0	0
46	Drew Babcock		0	1	1	0.0-0	0.0-0	0	0-0	0-0	0	0	0
54	Jarrett Heckert		0	1	1	0.0-0	0.0-0	0	0-0	0-0	0	0	0
27	David Roulley		0	1	1	0.0-0	0.0-0	0	0-0	0-0	0	0	0
34	Alex Washington		0	1	1	0.0-0	0.0-0	0	0-0	0-0	0	0	0
		Totals	32	34	66	3.0-9	6.0-22	0	0-0	0-0	3	0	0

#	Name		Solo	Ast	Total	Sacks-Yds	TFL-Yds	FF	FR-Yds	Int-Yds	BrUp	Blks	QBH
6	Nick Jackson		4	8	12	0.0-0	0.0-0	0	0-0	0-0	0	0	2
29	Joey Blount		5	3	8	0.0-0	0.0-0	0	0-0	0-0	0	0	0
7	Noah Taylor		2	4	6	0.5-3	2.0-7	0	0-0	0-0	0	0	1
13	Hunter Stewart		1	5	6	0.0-0	1.5-2	0	0-0	0-0	0	0	0
14	Antonio Clary		4	0	4	0.0-0	0.0-0	0	0-0	0-0	0	0	0
8	Darrius Bratton		4	0	4	0.0-0	0.0-0	0	0-0	0-0	0	0	0
3	Anthony Johnson		1	2	3	0.0-0	0.5-1	0	0-0	0-0	0	0	0
9	Coen King		2	0	2	0.0-0	0.0-0	0	0-0	0-0	0	0	0
93	Jonathan Horton		2	0	2	0.0-0	0.0-0	1	0-0	0-0	0	0	0
27	Langston Long		2	0	2	0.0-0	0.0-0	0	0-0	0-0	0	0	0
95	Adeeb Atariwa		1	1	2	0.0-0	0.0-0	0	0-0	0-0	0	0	1
91	Mandy Alonso		1	1	2	1.0-10	1.0-10	0	0-0	0-0	0	0	0
1	Nick Grant		0	2	2	0.0-0	0.0-0	0	0-0	0-0	0	1	0
4	Elliott Brown		0	2	2	0.0-0	1.0-2	0	0-0	0-0	0	0	0
90	Jahmeer Carter		0	2	2	0.0-0	0.0-0	0	0-0	0-0	0	0	0
45	Nusi Malani		1	0	1	0.0-0	0.0-0	0	0-0	0-0	0	0	0
33	West Weeks		1	0	1	0.0-0	0.0-0	0	0-0	0-0	0	0	0
23	Fentrell Cypress II		0	1	1	0.5-3	0.5-3	0	0-0	0-0	0	0	0
21	Wayne Taulapapa		0	1	1	0.0-0	0.0-0	0	0-0	0-0	0	0	0
2	De'Vante Cross		0	1	1	0.0-0	0.0-0	0	0-0	0-0	0	0	0
28	Josh Ahern		0	1	1	0.0-0	0.5-2	0	0-0	0-0	0	0	1
		Totals	31	34	65	2.0-16	7.0-27	2	0-0	0-0	0	1	5



WILLIAM & MARY

		Drive Started		Drive Ended			Consumed		
Team	Qtr	Spot	Time	Obtained	Spot	Time	How lost	PI - Yds	TOP
WM	1st	WM25	15:00	Kickoff	WM34	12:50	Punt	3 - 9	02:10
WM		WM25	12:05	Kickoff	WM30	10:12	Punt	3 - 5	01:53
WM		WM23	06:18	Downs	WM25	04:07	Punt	3 - 2	02:11
WM		WM07	01:50	Punt	WM11	14:38	Punt	3 - 4	02:12
WM	2nd	WM27	13:16	Downs	WM24	10:59	Punt	33	02:17
WM		WM17	09:00	Kickoff	UVA25	03:25	Missed FG	11 - 58	05:35
WM		WM25	00:32	Kickoff	WM29	00:00	End of half	1 - 4	00:32
WM	3rd	WM46	12:42	Punt	UVA19	08:01	Missed FG	9 - 35	04:41
WM		WM25	07:28	Kickoff	WM43	04:42	Punt	6 - 18	02:46
WM		WM25	01:54	Kickoff	WM00	01:41	*SAFETY	125	00:13
WM	4th	WM35	14:16	Kickoff	UVA39	10:22	Punt	6 - 26	03:54
WM		WM16	06:52	Kickoff	WM36	02:34	Punt	6 - 20	04:18

William & Mary	Q1	Q2	Q3	Q4	H1	H2	Total
Time of possession	08:04	08:46	07:40	08:12	16:50	15:52	32:42
3rd down conversions	0-4	1-3	1-4	1-3	1-7	2-7	3-14
Average field position	WM20	WM23	WM32	WM26	WM21	WM29	WM25
4th down conversions	0-0	0-0	1-1	0-0	0-0	1-1	1-1

			Drive Started			Drive	Consumed		
Team	Qtr	Spot	Time	Obtained	Spot	Time	How lost	PI - Yds	TOP
UVA	1st	WM24	12:50	Punt	WM22	12:05	*FIELD GOAL	4 - 2	00:45
UVA		UVA29	10:12	Punt	WM23	06:18	Downs	9 - 48	03:54
UVA		UVA32	04:07	Punt	UVA41	01:50	Punt	4 - 9	02:17
UVA	2nd	WM36	14:38	Punt	WM27	13:16	Downs	4 - 9	01:22
UVA		UVA40	10:59	Punt	WM00	09:00	*TOUCHDOWN	5 - 60	01:59
UVA		UVA25	03:25	FieldGoalMissed	WM00	00:32	*TOUCHDOWN	9 - 75	02:53
UVA	3rd	UVA07	14:48	Kickoff	UVA16	12:42	Punt	3 - 9	02:06
UVA		UVA20	08:01	FieldGoalMissed	WM00	07:28	*TOUCHDOWN	2 - 80	00:33
UVA		UVA24	04:42	Punt	WM08	01:54	*FIELD GOAL	8 - 68	02:48
UVA		UVA45	01:35	Kickoff	WM00	14:16	*TOUCHDOWN	5 - 55	02:19
UVA	4th	UVA09	10:22	Punt	WM00	06:52	*TOUCHDOWN	7 - 91	03:30
UVA		UVA20	02:34	Punt	WM41	00:00	End of half	6 - 39	02:34

Virginia	Q1	Q2	Q3	Q4	H1	H2	Total
Time of possession	06:56	06:14	07:20	06:48	13:10	14:08	27:18
3rd down conversions	1-4	4-5	1-3	0-1	5-9	1-4	6-13
Average field position	UVA46	UVA43	UVA24	UVA15	UVA44	UVA21	UVA33
4th down conversions	0-1	0-1	0-0	0-0	0-2	0-0	0-2





			Drive	Started		Drive I	Ended	Consumed		
Team	Qtr	Spot	Time	Obtained	Spot	Time	How lost	PI - Yds	TOP	
WM	1st	WM25	15:00	Kickoff	WM34	12:50	Punt	3 - 9	02:10	
UVA		WM24	12:50	Punt	WM22	12:05	*FIELD GOAL	4 - 2	00:45	
WM		WM25	12:05	Kickoff	WM30	10:12	Punt	3 - 5	01:53	
UVA		UVA29	10:12	Punt	WM23	06:18	Downs	9 - 48	03:54	
WM		WM23	06:18	Downs	WM25	04:07	Punt	3 - 2	02:11	
UVA		UVA32	04:07	Punt	UVA41	01:50	Punt	4 - 9	02:17	
WM		WM07	01:50	Punt	WM11	14:38	Punt	3 - 4	02:12	
UVA	2nd	WM36	14:38	Punt	WM27	13:16	Downs	4 - 9	01:22	
WM		WM27	13:16	Downs	WM24	10:59	Punt	33	02:17	
UVA		UVA40	10:59	Punt	WM00	09:00	*TOUCHDOWN	5 - 60	01:59	
WM		WM17	09:00	Kickoff	UVA25	03:25	Missed FG	11 - 58	05:35	
UVA		UVA25	03:25	FieldGoalMissed	WM00	00:32	*TOUCHDOWN	9 - 75	02:53	
WM		WM25	00:32	Kickoff	WM29	00:00	End of half	1 - 4	00:32	
UVA	3rd	UVA07	14:48	Kickoff	UVA16	12:42	Punt	3 - 9	02:06	
WM		WM46	12:42	Punt	UVA19	08:01	Missed FG	9 - 35	04:41	
UVA		UVA20	08:01	FieldGoalMissed	WM00	07:28	*TOUCHDOWN	2 - 80	00:33	
WM		WM25	07:28	Kickoff	WM43	04:42	Punt	6 - 18	02:46	
UVA		UVA24	04:42	Punt	80MW	01:54	*FIELD GOAL	8 - 68	02:48	
WM		WM25	01:54	Kickoff	WM00	01:41	*SAFETY	125	00:13	
UVA		UVA45	01:35	Kickoff	WM00	14:16	*TOUCHDOWN	5 - 55	02:19	
WM	4th	WM35	14:16	Kickoff	UVA39	10:22	Punt	6 - 26	03:54	
UVA		UVA09	10:22	Punt	WM00	06:52	*TOUCHDOWN	7 - 91	03:30	
WM		WM16	06:52	Kickoff	WM36	02:34	Punt	6 - 20	04:18	
UVA		UVA20	02:34	Punt	WM41	00:00	End of half	6 - 39	02:34	



WILLIAM & MARY

VIRGINIA

Pos	##	OFFENSE	Pos	##	OFFENSE	
RB	4	Lester, Donavyn	TE	0	Woods, Jelani	
TE	7	Mague, Anthony	WR	3	Wicks, Dontayvion	
WR	9	Burdick, Zach	WR	4	Kemp, Billy	
QB	10	Wilson, Darius	QB	5	Armstrong, Brennan	
WR	14	Blackman, Cole	OG	52	Bissinger, Joe	
OL	51	Ryder, Cory	OT	54	Nelson, Ryan	
OL	60	Grant, Charles	OG	55	Oluwatimi, Olusegun	
OL	65	Sorsdal, Colby	OG	69	Glaser, Chris	
OL	66	Evers, Daniel	ОТ	72	Swoboda, Ryan	
OL	72	Ripley, Ryan	TE	85	Misch, Grant	
TE	81	Pitts, Lachlan	RB	99	Thompson, Keytaon	
Doe	##	DEFENSE	Poe	##	DEFENSE	
Pos	##	DEFENSE Watkins Tray	Pos	## 1	DEFENSE Grant Nick	
LB	2	Watkins, Trey	DB	1	Grant, Nick	
LB DB	2 5	Watkins, Trey Spencer, Malcolm	DB DB	1 2	Grant, Nick Cross, De'Vante	
LB DB DB	2 5 6	Watkins, Trey Spencer, Malcolm Poole, Ryan	DB DB DB	1 2 3	Grant, Nick Cross, De'Vante Johnson, Anthony	
LB DB DB	2 5 6 7	Watkins, Trey Spencer, Malcolm Poole, Ryan Barnes, Marcus	DB DB DB LB	1 2 3 4	Grant, Nick Cross, De'Vante Johnson, Anthony Brown, Elliott	
LB DB DB DB DL	2 5 6 7 9	Watkins, Trey Spencer, Malcolm Poole, Ryan Barnes, Marcus Fowler, Carl	DB DB DB LB LB	1 2 3 4 6	Grant, Nick Cross, De'Vante Johnson, Anthony Brown, Elliott Jackson, Nick	
LB DB DB DB DL LB	2 5 6 7 9 19	Watkins, Trey Spencer, Malcolm Poole, Ryan Barnes, Marcus Fowler, Carl Jarrell, Kevin	DB DB DB LB LB	1 2 3 4 6 7	Grant, Nick Cross, De'Vante Johnson, Anthony Brown, Elliott Jackson, Nick Taylor, Noah	
LB DB DB DB LL DB	2 5 6 7 9 19 21	Watkins, Trey Spencer, Malcolm Poole, Ryan Barnes, Marcus Fowler, Carl Jarrell, Kevin Haynes, Tate	DB DB DB LB LB DB	1 2 3 4 6 7 23	Grant, Nick Cross, De'Vante Johnson, Anthony Brown, Elliott Jackson, Nick Taylor, Noah Cypress II, Fentrell	
LB DB DB DB DL LB DB LB	2 5 6 7 9 19 21 48	Watkins, Trey Spencer, Malcolm Poole, Ryan Barnes, Marcus Fowler, Carl Jarrell, Kevin Haynes, Tate Staib, Brayden	DB DB DB LB LB DB DB	1 2 3 4 6 7 23 29	Grant, Nick Cross, De'Vante Johnson, Anthony Brown, Elliott Jackson, Nick Taylor, Noah Cypress II, Fentrell Blount, Joey	
LB DB DB DB LL DB	2 5 6 7 9 19 21	Watkins, Trey Spencer, Malcolm Poole, Ryan Barnes, Marcus Fowler, Carl Jarrell, Kevin Haynes, Tate	DB DB DB LB LB DB	1 2 3 4 6 7 23	Grant, Nick Cross, De'Vante Johnson, Anthony Brown, Elliott Jackson, Nick Taylor, Noah Cypress II, Fentrell	

William & Mary

0-Bessant, Zyquan, 1-Everson, Kane, 8-Herdman, Gage, 11-Kendrick, DreSean, 17-Hart, Chase, 17-Freeland, Tye, 23-Cuffey, Gregory, 26-Lasore, Mattijs, 27-Roulley, David, 29-Whitehurst, Will, 30-Jones, Isaiah, 32-Burns, Elijah, 34-Washington, Alex, 35-Osborne, Quinn, 43-Kearney, John, 44-Jennette, James, 46-Babcock, Drew, 47-Chang, Ethan, 54-Heckert, Jarrett, 80-Michael, Will, 83-Rose, Tyler, 89-Turner, Colton, 96-Creed, Thomas

Virginia

2-Henry, Ra'Shaun, 7-Hollins, Mike, 8-Bratton, Darrius, 9-King, Coen, 11-Armstead, Iraken, 13-Stewart, Hunter, 13-Rayman, Jared, 14-Clary, Antonio, 15-Jones, Perris, 16-Finn, Jacob, 17-Starling, Demick, 18-Mitchell, Hayden, 19-Agunloye, Olasunkonmi, 20-Sanker, Jonas, 21-Taulapapa, Wayne, 22-Gaines, Elijah, 25-White, Joseph, 26-Darrington, Devin, 27-Long, Langston, 28-Ahern, Josh, 30-Jackson, James, 32-Walker Jr., Ronnie, 33-Weeks, West, 37-Klein, Darren, 41-Perry, D'Sean, 44-Wood Jr., Sackett, 45-Malani, Nusi, 51-Furnish, Ty, 56-Diatta, Michael, 57-Finkelston, Tucker, 59-Caracciolo, Danny, 64-Keenan, Jack, 65-Leech, Jonathan, 66-Duenkel, Justin, 70-Haskins, Bobby, 83-Clifford, Josh, 84-Beal III, Nathaniel, 87-Kosar, Mike, 89-Henry, Artie, 93-Horton, Jonathan, 94-Faumui, Aaron, 98-Rodriguez, Jacob



P1

R2

R3

1st Quarter

Virginia wins toss and defers; WM will receive; UVA will defend South end-zone. #66 J.Duenkel kickoff 65 yards to the WM00, Touchback.

William & Mary drive starts at 15:00

- 1-10 WM25 #4 D.Lester rush for 2 yards gain to the WM27 (#6 N.Jackson; #95 A.Atariwa). 2-8 WM27 #4 D.Lester rush for 3 yards gain to the WM30 (#6 N.Jackson; #7 N.Taylor).
- 3-5 WM30 #10 D.Wilson rush for 4 yards gain to the WM34 (#7 N.Taylor; #6 N.Jackson).
- 4-1 WM34 #80 W.Michael punt 45 yards to the UVA21 #4 B.Kemp return 55 yards to the WM24 (#44 J.Jennette), out of bounds. 3 plays, 9 yards, 02:10

Virginia drive starts at 12:50

- 1-10 WM24 #99 K.Thompson rush for 2 yards gain to the WM22 (#48 B.Staib; #55 J.Pius).
- 2-8 WM22 #5 B.Armstrong pass incomplete to #4 B.Kemp.
- 3-8 WM22 #5 B.Armstrong pass incomplete to #4 B.Kemp broken up by #21 T.Haynes.
- 4-8 WM22 #66 J.Duenkel field goal attempt from 39 yards GOOD, clock 12:05

William & Mary 0, Virginia 3.

4 plays, 2 yards, 00:45 #66 J.Duenkel kickoff 65 yards to the WM00, Touchback.

3 plays, 5 yards, 01:53

William & Mary drive starts at 12:05

- 1-10 WM25 #10 D.Wilson sacked for loss of 10 yards to the WM15 (#91 M.Alonso).
- 2-20 WM15 #11 D.Kendrick rush for 1 yard gain to the WM16 (#6 N.Jackson).
- 3-19 WM16 #4 D.Lester rush for 14 yards gain to the WM30 (#1 N.Grant; #13 H.Stewart).
- 4-5 WM30 #80 W.Michael punt 41 yards to the UVA29 fair catch by #4 B.Kemp at UVA29.

Virginia drive starts at 10:12

- 1-10 UVA29 #5 B.Armstrong pass incomplete to #3 D.Wicks.
- 2-10 UVA29 #5 B.Armstrong pass complete to #99 K.Thompson for 27 yards to the WM44 (#7 M.Barnes), 1ST DOWN.
- 1-10 WM44 #5 B.Armstrong pass complete to #99 K.Thompson for 3 yards to the WM41 (#99 N.Lynn; #55 J.Pius).
- 2-7 WM41 #5 B.Armstrong pass incomplete to #3 D.Wicks.
- 3-7 WM41 #5 B.Armstrong rush for 11 yards gain to the WM30 (#5 M.Spencer), 1ST DOWN.
- 1-10 WM30 #5 B.Armstrong rush for 7 yards loss to the WM37 (#30 I.Jones).
- 2-17 WM37 #5 B.Armstrong pass complete to #21 W.Taulapapa for 14 yards to the WM23 (#90 W.Kiely).
- 3-3 WM23 #99 K.Thompson rush for 1 yard gain to the WM22 (#30 I.Jones; #96 T.Creed).
- 4-2 WM22 #11 I.Armstead rush for 1 yard loss to the WM23 (#8 G.Herdman; #55 J.Pius).

 9 plays, 48 yards, 03:54

William & Mary drive starts at 06:18

- 1-10 WM23 #10 D.Wilson pass complete to #11 D.Kendrick for 1 yard to the WM24 (#14 A.Clary).
- 2-9 WM24 #11 D.Kendrick rush for 4 yards gain to the WM28 (#29 J.Blount).
- 3-5 WM28 #10 D.Wilson pass complete to #4 D.Lester for 3 yards loss to the WM25 (#7 N.Taylor).
- 4-8 WM25 #80 W.Michael punt 43 yards to the UVA32 fair catch by #4 B.Kemp at UVA32.

Virginia drive starts at 04:07

- 1-10 UVA32 #21 W.Taulapapa rush for 16 yards gain to the UVA48 (#8 G.Herdman), 1ST DOWN.
- 1-10 UVA48 #21 W.Taulapapa rush for 3 yards gain to the WM49 (#99 N.Lynn).
- 2-7 WM49 #5 B.Armstrong pass complete to #21 W.Taulapapa for 5 yards loss to the UVA46 (#21 T.Haynes).
- 3-12 UVA46 #5 B.Armstrong sacked for loss of 5 yards to the UVA41 (#90 W.Kiely).
- 4-17 UVA41 #16 J.Finn punt 52 yards to the WM07 fair catch by #1 K.Everson at WM07.

4 plays, 9 yards, 02:17

3 plays, 2 yards, 02:11

William & Mary drive starts at 01:50

- 1-10 WM07 #4 D.Lester rush for 0 yards to the WM07 (#13 H.Stewart; #6 N.Jackson).
- 2-10 WM07 #4 D.Lester rush for 5 yards gain to the WM12 (#13 H.Stewart)
- 3-5 WM12 #10 D.Wilson pass complete to #1 K.Everson for 4 yards to the WM16 (#29 J.Blount).

		Time		1st D	owns		Conve	ersions			
Summary	Score	Poss	R	Р	X	Т	3rd	4td	Rushing	Passing	Penalties
William & Mary	0	08:04	0	0	0	0	0-4	0-0	9-23	3-3-0-2	0-0
Virginia	3	06:56	2	1	0	3	1-4	0-1	8-20	4-8-0-39	0-0



FIRST QUARTER	WM	UVA
Score	0	3
FIRST DOWNS	0	3
RUSHES-YARDS (NET)	9-23	8-20
PASSING YDS (NET)	2	39
Passes Cmp-Att-Int	3-3-0	4-8-0
TOTAL OFFENSE PLAYS-YARDS	12-25	16-59
Fumble Returns-Yards	0-0	0-0
Punt Returns-Yards	0-0	1-55
Kickoff Returns-Yards	0-0	0-0
Interception Returns-Yards	0-0	0-0
Punts (Number-Avg)	3-43.0	1-52.0
Fumbles-Lost	0-0	0-0
Penalties-Yards	0-0	0-0
Possession Time	08:04	06:56
Third-Down Conversions	0 of 4	1 of 4
Fourth-Down Conversions	0 of 0	0 of 1
Red-Zone Scores-Chances	0-0	0-0
WILLIAM & MARY	VIRGINIA	

	VVII	_LIAWI (XIVIAN	ľ				
Rushing	No.	Gain	Loss	Net	TD	Lg	Avg	
Donavyn Lester	5	24	0	24	0	14	4.8	
DreSean Kendrick	2	5	0	5	0	4	2.5	
Darius Wilson	2	4	10	-6	0	4	-3.0	

Passing	C-A-I	Y	ds TD	Lo	ng	Sack
Darius Wilson	3-3-0		2 0	4	4	1
Receiving	TAR	No.	Yards	YAC	TD	Long
Kane Everson	1	1	4	1	0	4
DreSean Kendrick	1	1	1	2	0	1
Donavyn Lester	1	1	-3	0	0	0

Punting	No.	Yds	Avg	Long	In20	TB
Will Michael	3	129	43.0	45	0	0
Punt Returns	No.		Yards	TD	Lo	ng

Kick Returns	No.	Yards	TD	Long
Tackles	UA-A	Total	Sacks	TFL
John Pius	0-3	3	0.0	0.5
Gage Herdman	1-1	2	0.0	0.5
Isaiah Jones	1-1	2	0.0	1.0
Nate Lynn	1-1	2	0.0	0.0
Qtr Time Scoring F	Plav			

	VIRGI	NIA
Na	Coin	١.

Rushing	No.	Gain	Loss	Net	TD	Lg	Avg
Wayne Taulapapa	2	19	0	19	0	16	9.5
Keytaon Thompson	2	3	0	3	0	2	1.5
Brennan Armstrong	3	11	12	-1	0	11	-0.3
Iraken Armstead	1	0	1	-1	0	0	-1.0
Passing	C-A-I	Y	Yds	TD	Long	J	Sack
Brennan Armstrong	4-8-0		39	0	27		1
Receiving	TAR	No.	Yard	s YA	C	TD	Long
Keytaon Thompson	2	2	30	2	5	0	27
Wayne Taulapapa	2	2	9	8	3	0	14
Billy Kemp	2	0	0	C)	0	0
Dontayvion Wicks	2	0	0	()	0	0
Punting	No.	Yds	Avg	Lor	ıg	In20	ТВ
Jacob Finn	1	52	52.0	52	2	1	0
Punt Returns	No.		Yards	•	TD	L	.ong
Billy Kemp	1	•	55	•	0	•	55
Kick Returns	No.		Yards		TD	L	.ong

				9
Billy Kemp	1	55	0	55
Kick Returns	No.	Yards	TD	Long
Tackles	UA-A	Total	Sacks	TFL
Nick Jackson	1-4	5	0.0	0.0
Hunter Stewart	1-2	3	0.0	0.0
Noah Taylor	1-2	3	0.0	1.0
Joey Blount	2-0	2	0.0	0.0
				V-H

1st 12:05 UVA - #66 J.Duenkel 39 yd FG, 4-2, 00:45

0-3



P4

P5

P1

X2

R3

R4

P5

P6

R7

2nd Quarter

3 plays, 4 yards, 02:12

- 4-1 WM16 #80 W.Michael punt 43 yards to the UVA41 #4 B.Kemp return 3 yards to the UVA44 (#44 J.Jennette) PENALTY WM Illegal Formation 5 yards from WM16 to WM11. NO PLAY.
- 4-6 WM11 #80 W.Michael punt 34 yards to the WM45 #4 B.Kemp return 9 yards to the WM36 (#2 T.Watkins).

Virginia drive starts at 14:38

- 1-10 WM36 #5 B.Armstrong pass complete to #0 J.Woods for 5 yards to the WM31 (#19 K.Jarrell).
- 2-5 WM31 #5 B.Armstrong pass incomplete to #98 J.Rodriguez.
- 3-5 WM31 #98 J.Rodriguez rush for 4 yards gain to the WM27 (#99 N.Lynn; #5 M.Spencer).
- 4-1 WM27 #99 K.Thompson rush for 0 yards to the WM27 (#0 Z.Bessant).

4 plays, 9 yards, 01:22

William & Mary drive starts at 13:16

- 1-10 WM27 #4 D.Lester rush for 2 yards loss to the WM25 (#3 A.Johnson; #13 H.Stewart).
- 2-12 WM25 #10 D.Wilson rush for 1 yard gain to the WM26 (#29 J.Blount).
- 3-11 WM26 #11 D.Kendrick rush for 2 yards loss to the WM24 (#4 E.Brown; #7 N.Taylor).
- 4-13 WM24 #80 W.Michael punt 39 yards to the UVA37 #4 B.Kemp return 3 yards to the UVA40 (#43 J.Kearney).

3 plays, -3 yards, 02:17

Virginia drive starts at 10:59

- 1-10 UVA40 #5 B.Armstrong pass incomplete to #3 D.Wicks broken up by #6 R.Poole.
- 2-10 UVA40 #7 M.Hollins rush for 5 yards gain to the UVA45 (#48 B.Staib).
- 3-5 UVA45 #5 B.Armstrong pass complete to #3 D.Wicks for 23 yards to the WM32 (#21 T.Haynes; #44 J.Jennette), 1ST DOWN.
- 1-10 WM32 #5 B.Armstrong pass complete to #3 D.Wicks for 30 yards to the WM02 (#5 M.Spencer), 1ST DOWN.
- -G WM02 #5 B.Armstrong rush for 2 yards gain to the WM00 TOUCHDOWN, clock 09:00.
 - WM03 #66 J.Duenkel kick attempt good.

William & Mary 0, Virginia 10.

5 plays, 60 yards, 01:59

#66 J.Duenkel kickoff 61 yards to the WM04 #11 D.Kendrick return 13 yards to the WM17 (#9 C.King).

William & Mary drive starts at 09:00

- 1-10 WM17 #4 D.Lester rush for 6 yards gain to the WM23 (#21 W.Taulapapa; #2 D.Cross).
- 2-4 WM23 #10 D.Wilson pass incomplete QB hurried by #95 A.Atariwa and #6 N.Jackson.
- 3-4 WM23 #10 D.Wilson pass complete to #4 D.Lester for 12 yards to the WM35 (#29 J.Blount), 1ST DOWN.
- 1-10 WM35 #10 D.Wilson pass incomplete to #9 Z.Burdick PENALTY UVA Pass Interference (#3 A.Johnson) 15 yards from WM35 to WM50, 1ST DOWN. NO PLAY.
- 1-10 WM50 #11 D.Kendrick rush for 11 yards gain to the UVA39 (#8 D.Bratton), out of bounds, 1ST DOWN.
- 1-10 Wildow #11 D. Reliation for 11 yards gain to the OVA39 (#6 D.Bratton), out of bounds, 131 DOW
- 1-10 UVA39 #10 D.Wilson rush for 16 yards gain to the UVA23 (#14 A.Clary), 1ST DOWN. 1-10 UVA23 #4 D.Lester rush for 2 yards gain to the UVA21 (#29 J.Blount; #90 J.Carter).
- 2-8 UVA21 #10 D.Wilson pass complete to #14 C.Blackman for 8 yards to the UVA13 (#8 D.Bratton), 1ST DOWN.
- 1-10 UVA13 #32 E.Burns rush for 0 yards to the UVA13 (#29 J.Blount).
- 2-10 UVA13 #10 D.Wilson rush for 3 yards gain to the UVA10 (#29 J.Blount; #90 J.Carter).
- 3-7 UVA10 #10 D.Wilson pass incomplete to #9 Z.Burdick QB hurried by #7 N.Taylor.
- 4-7 UVA10 PENALTY WM Personal Foul (#65 C.Sorsdal) 15 yards from UVA10 to UVA25. NO PLAY.
- 4-22 UVA25 #47 E.Chang field goal attempt from 42 yards NO GOOD, clock 03:25.

11 plays, 58 yards, 05:35

Virginia drive starts at 03:25

- 1-10 UVA25 #5 B.Armstrong pass incomplete to #3 D.Wicks.
- 2-10 UVA25 #5 B.Armstrong pass complete to #7 M.Hollins for 2 yards to the UVA27 (#99 N.Lynn; #55 J.Pius) PENALTY UVA Holding declined.
- 3-8 UVA27 #5 B.Armstrong pass complete to #4 B.Kemp for 17 yards to the UVA44 (#21 T.Haynes), 1ST DOWN.
- 1-10 UVA44 #5 B.Armstrong sacked for loss of 2 yards to the UVA42 (#9 C.Fowler).
- 2-12 UVA42 #21 W.Taulapapa rush for 11 yards gain to the WM47 (#2 T.Watkins).
- 3-1 WM47 #99 K.Thompson rush for 40 yards gain to the WM07 (#19 K.Jarrell), 1ST DOWN. (01:14) Timeout by UVA.
- 1-G WM07 #5 B.Armstrong pass incomplete to #0 J.Woods broken up by #19 K.Jarrell.
- 2-G WM07 #21 W.Taulapapa rush for 2 yards gain to the WM05 (#30 I.Jones).
- 3-G WM05 #5 B.Armstrong pass complete to #2 R.Henry for 5 yards to the WM00 TOUCHDOWN, clock 00:32.
 - WM03 #66 J.Duenkel kick attempt good.

William & Mary 0, Virginia 17.

9 plays, 75 yards, 02:53

#66 J.Duenkel kickoff 65 yards to the WM00, Touchback.

William & Mary drive starts at 00:32

1-10 WM25 #11 D.Kendrick rush for 4 yards gain to the WM29 (#6 N.Jackson; #91 M.Alonso).

1 plays, 4 yards, 00:32

		Time		1st D	owns		Conve	ersions			
Summary	Score	Poss	R	Р	X	Т	3rd	4td	Rushing	Passing	Penalties
William & Mary	0	08:46	2	2	1	5	1-3	0-0	10-39	2-4-0-20	2-20
Virginia	14	06:14	1	3	0	4	4-5	0-1	8-62	6-10-0-82	1-15



SECOND QUARTER	WM	UVA
Score	0	14
FIRST DOWNS	5	4
RUSHES-YARDS (NET)	10-39	8-62
PASSING YDS (NET)	20	82
Passes Cmp-Att-Int	2-4-0	6-10-0
TOTAL OFFENSE PLAYS-YARDS	14-59	18-144
Fumble Returns-Yards	0-0	0-0
Punt Returns-Yards	0-0	2-12
Kickoff Returns-Yards	1-13	0-0
Interception Returns-Yards	0-0	0-0
Punts (Number-Avg)	2-36.5	0-0.0
Fumbles-Lost	0-0	0-0
Penalties-Yards	2-20	1-15
Possession Time	08:46	06:14
Third-Down Conversions	1 of 3	4 of 5
Fourth-Down Conversions	0 of 0	0 of 1
Red-Zone Scores-Chances	0-1	2-2
WILLIAM & MARY	VIRGINIA	

riod Zorio Godioo Gridino	,00						
	WIL	LIAM 8	& MAR	1			
Rushing	No.	Gain	Loss	Net	TD	Lg	Avg
Darius Wilson	3	20	0	20	0	16	6.7
DreSean Kendrick	3	15	2	13	0	11	4.3
Donavyn Lester	3	8	2	6	0	6	2.0
Elijah Burns	1	0	0	0	0	0	0.0
Passing	C-A-I	Υ	ds 1	D	Long)	Sack
Darius Wilson	2-4-0	2	20	0	12		0
Receiving	TAR	No.	Yards	YA	С	TD	Long
Donavyn Lester	1	1	12	14	ļ	0	12
Cole Blackman	1	1	8	0		0	8
Zach Burdick	1	0	0	0		0	0
Punting	No.	Yds	Avg	Lon	g	In20	ТВ
Will Michael	2	73	36.5	39		0	0

Kick Returns	No.	Yards	TD	Long
DreSean Kendrick	1	13	0	13
Tackles	UA-A	Total	Sacks	TFL
Kevin Jarrell	2-0	2	0.0	0.0
Malcolm Spencer	1-1	2	0.0	0.0
Nate Lynn	0-2	2	0.0	0.0
Tate Haynes	1-1	2	0.0	0.0
Qtr Time Scoring P	lay			

Yards

TD

Long

No.

Punt Returns

		VIRG	INIA				
Rushing	No.	Gain	Loss	Net	TD	Lg	Avg
Keytaon Thompson	2	40	0	40	0	40	20.0
Wayne Taulapapa	2	13	0	13	0	11	6.5
Mike Hollins	1	5	0	5	0	5	5.0
Jacob Rodriguez	1	4	0	4	0	4	4.0
Passing	C-A	-l	Yds	TD	Long	g	Sack
Brennan Armstrong	6-10	-0	82	1	30		1
Receiving	TAR	No.	Yards	s YA	C	TD	Long
Dontayvion Wicks	4	2	53	1	2	0	30
Billy Kemp	1	1	17	4	ŀ	0	17
Jelani Woods	2	1	5	C)	0	5
Ra'Shaun Henry	1	1	5	()	1	5
Punting	No.	Yds	Avg	Lor	ng	In20	ТВ

Kick Returns	No.	Yards	TD	Long
Tackles	UA-A	Total	Sacks	TFL
Joey Blount	3-2	5	0.0	0.0
Darrius Bratton	2-0	2	0.0	0.0
Jahmeer Carter	0-2	2	0.0	0.0
Anthony Johnson	0-1	1	0.0	0.5
				V-H

Yards

12

No.

2

TD

0

Long

9

 2nd
 09:00
 UVA - #5 B.Armstrong 2 yd rush (#66 J.Duenkel kick), 5-60, 01:59
 0-7

 2nd
 00:32
 UVA - #2 R.Henry 5 yd pass from #5 B.Armstrong (#66 J.Duenkel kick), 9-75, 02:53
 0-14

Punt Returns

Billy Kemp



P6

R7

P8

R14

3rd Quarter

#47 E.Chang kickoff 65 yards to the UVA00 #7 M.Hollins return 100 yards to the WM00 TOUCHDOWN nullified by penalty, clock 14:48 PENALTY UVA Holding (#25 J.White) 7 yards from UVA14 to UVA07.

Virginia drive starts at 14:48

- 1-10 UVA07 #5 B.Armstrong sacked for loss of 2 yards to the UVA05 (#99 N.Lynn).
- 2-12 UVA05 #5 B.Armstrong pass complete to #4 B.Kemp for 11 yards to the UVA16, End Of Play.
- UVA16 #7 M.Hollins rush for 0 yards to the UVA16 (#48 B.Staib; #99 N.Lynn). 3-1
- 4-1 UVA16 #16 J.Finn punt 38 yards to the WM46.

3 plays, 9 yards, 02:06

William & Mary drive starts at 12:42

- 1-10 WM46 #10 D.Wilson pass complete to #83 T.Rose for 20 yards to the UVA34 (#6 N.Jackson), 1ST DOWN.
- 1-10 UVA34 #4 D.Lester rush for 3 yards gain to the UVA31 (#6 N.Jackson; #1 N.Grant).
- 2-7 UVA31 #4 D.Lester rush for 4 yards gain to the UVA27 (#3 A.Johnson).
- 3-3 UVA27 #4 D.Lester rush for 2 yards gain to the UVA25 (#6 N.Jackson).
- UVA25 #4 D.Lester rush for 3 yards gain to the UVA22 (#3 A.Johnson; #6 N.Jackson), 1ST DOWN. 4-1
- 1-10 UVA22 #11 D.Kendrick sacked for loss of 6 yards to the UVA28 (#7 N.Taylor, #23 F.Cypress II).
- 2-16 UVA28 #10 D.Wilson pass complete to #4 D.Lester for 14 yards to the UVA14 (#6 N.Jackson; #29 J.Blount).
- 3-2 UVA14 #10 D.Wilson pass incomplete to #4 D.Lester QB hurried by #6 N.Jackson. UVA14 PENALTY WM Delay Of Game 5 yards from UVA14 to UVA19. NO PLAY.
- UVA19 #47 E.Chang field goal attempt from 36 yards NO GOOD block by #1 N.Grant, clock 08:01 recovered by WM #19 K.Jarrell at UVA20, End Of Play.

9 plays, 35 yards, 04:41

Virginia drive starts at 08:01

1-10 UVA20 #5 B.Armstrong pass complete to #4 B.Kemp for 15 yards to the UVA35 (#19 K.Jarrell; #7 M.Barnes), 1ST DOWN. P8 1-10 UVA35 #5 B.Armstrong pass complete to #17 D.Starling for 65 yards to the WM00 TOUCHDOWN, clock 07:28, 1ST DOWN. P9

WM03 #66 J.Duenkel kick attempt good.

William & Mary 0, Virginia 24.

2 plays, 80 yards, 00:33

#66 J.Duenkel kickoff 65 yards to the WM00, Touchback.

William & Mary drive starts at 07:28

- 1-10 WM25 #10 D.Wilson pass incomplete to #1 K.Everson.
- 2-10 WM25 #11 D.Kendrick rush for 3 yards gain to the WM28 (#6 N.Jackson).
- #10 D.Wilson pass complete to #1 K.Everson for 8 yards to the WM36 (#8 D.Bratton), out of bounds, 1ST DOWN. 3-7 WM28
- 1-10 WM36 #32 E.Burns rush for 4 yards gain to the WM40 (#45 N.Malani).
- 2-6 WM40 #11 D.Kendrick rush for 3 yards gain to the WM43 (#95 A.Atariwa).
- 3-3 WM43 #10 D.Wilson pass incomplete to #14 C.Blackman.
- WM43 #80 W.Michael punt 33 yards to the UVA24 fair catch by #4 B.Kemp at UVA24. 4-3

Virginia drive starts at 04:42

6 plays, 18 yards, 02:46 P10 1-10 UVA24 #5 B.Armstrong pass complete to #4 B.Kemp for 12 yards to the UVA36 (#17 T.Freeland), 1ST DOWN. 1-10 UVA36 #5 B.Armstrong pass complete to #3 D.Wicks for 18 yards to the WM46 (#5 M.Spencer), 1ST DOWN. P11

#5 B.Armstrong pass complete to #99 K.Thompson for 11 yards to the WM35 (#48 B.Staib; #19 K.Jarrell), 1ST DOWN. P12 1-10 WM46 R13

#98 J.Rodriguez rush for 24 yards gain to the WM11 (#44 J.Jennette), 1ST DOWN. 1-10 WM35 #98 J.Rodriguez rush for 3 yards gain to the WM08 (#2 T.Watkins; #6 R.Poole). 1-10 WM11

2-7 80MW #5 B.Armstrong pass incomplete to #2 R.Henry.

3-7 80MW #5 B.Armstrong pass incomplete to #99 K.Thompson.

#66 J.Duenkel field goal attempt from 25 yards GOOD, clock 01:54 80MW 4-7

William & Mary 0, Virginia 27.

8 plays, 68 yards, 02:48

#66 J.Duenkel kickoff 65 yards to the WM00, Touchback.

William & Mary drive starts at 01:54

1-10 WM25 #10 D.Wilson pass incomplete to #9 Z.Burdick PENALTY WM Holding (#66 D.Evers) 10 yards from WM25 to WM15. NO PLAY.

William & Mary rush for 15 yards loss to the WM00 fumbled by William & Mary at WM00. Virginia SAFETY, clock 01:41. 1-20 WM15

William & Mary 0, Virginia 29.

1 plays, -25 yards, 00:13

#29 W.Whitehurst kickoff 47 yards to the UVA33 #4 B.Kemp return 12 yards to the UVA45 (#48 B.Staib).

Virginia drive starts at 01:35

1-10 UVA45 #21 W.Taulapapa rush for 16 yards gain to the WM39 (#6 R.Poole; #5 M.Spencer), 1ST DOWN.

1-10 WM39 #99 K.Thompson rush for 0 yards to the WM39 (#30 I.Jones).

2-10 WM39 #26 D.Darrington rush for 9 yards gain to the WM30 (#2 T.Watkins).

		Time		1st D	owns		Conve	ersions			
Summary	Score	Poss	R	Р	X	Т	3rd	4td	Rushing	Passing	Penalties
William & Mary	0	07:40	1	2	0	3	1-4	1-1	9-1	3-6-0-42	2-15
Virginia	12	07:20	2	5	0	7	0-2	0-0	7-50	6-8-0-132	1-7



3rd 01:54 UVA - #66 J.Duenkel 25 yd FG, 8-68, 02:48

3rd 01:41 UVA - SAFETY, 00:13

Date: Sep 04, 2021 Site: Charlottesville, Virginia Stadium: Scott Stadium Attendance: 42982

0-10

0-12

THIRD QUARTER									WM				UVA	1			
Score									0				12				
FIRST DOWNS									3				7				
RUSHES-YARDS (NET	Γ)								9-1				7-50)			
PASSING YDS (NET)									42				132				
Passes Cmp-Att-Int								;	3-6-0				6-8-0)			
TOTAL OFFENSE PLA	AYS-YAF	RDS						•	15-43				15-18	32			
Fumble Returns-Yards									0-0				0-0				
Punt Returns-Yards									0-0				0-0				
Kickoff Returns-Yards									0-0				2-26	5			
Interception Returns-Ya	ards							0-0									
Punts (Number-Avg)								1-33.0 1-3						0			
Fumbles-Lost								1-0 0-					0-0				
Penalties-Yards								2-15 1-									
Possession Time								07:40 07					07:2				
Third-Down Conversion	s								l of 4				0 of	2			
Fourth-Down Conversion	ns							•	l of 1				0 of	0			
Red-Zone Scores-Char	ices								0-1				2-2				
	WILI	LIAM	& MAR	Υ						VIRGI	NIA						
Rushing	No.	Gain	Loss	Net	TD L	.g	Avg	Rushing	No.	Gain	Loss	Net	TD	Lg	Av		
Donavyn Lester	4	12	0	12		4	3.0	Jacob Rodriguez	2	27	0	27	0	24	13.		
Elijah Burns	1	4	0	4	0 4	4	4.0	Wayne Taulapapa	1	16	0	16	0	16	16.		
DreSean Kendrick	3	6	6	0	0 3	3	0.0	Devin Darrington	1	9	0	9	0	9	9.0		
TEAM	1	0	15	-15	0 (0	-15.0	Mike Hollins	1	0	0	0	0	0	0.0		
Passing	C-A-I	Υ.	/ds ⁻	TD	Long	5	Sack	Passing	C-A-	I Y	ds T	D.	Long	g	Sack		
Darius Wilson	3-6-0		42	0	20		0	Brennan Armstrong	6-8-0) 1	32	1	65		1		
DreSean Kendrick	0-0-0		0	0	0		1										
Receiving	TAR	No.	Yards	s YA	C TD) [Long	Receiving	TAR	No.	Yards	YA	C	TD	Long		
Tyler Rose	1	1	20	1	1 0		20	Billy Kemp	3	3	38	1	8	0	15		
Donavyn Lester	2	1	14	18	8 0		14	Demick Starling	1	1	65	3	0	1	65		
Kane Everson	2	1	8	5	0		8	Dontayvion Wicks	1	1	18	6	6	0	18		
Cole Blackman	1	0	0	0	0		0	Keytaon Thompson	2	1	11	5	5	0	11		
Punting	No.	Yds	Avg	Lon	ig In:	20	ТВ	Punting	No.	Yds	Avg	Lor	ıg	In20	TE		
Will Michael	1	33	33.0	33	3 ()	0	Jacob Finn	1	38	38.0	38	3	0	0		
Punt Returns	No.		Yards	7	ГD	Lo	ng	Punt Returns	No.		Yards		TD	L	.ong		
Kick Returns	No.		Yards		ΓD	Lo		Kick Returns	No.		Yards		TD	L	.ong		
								Mike Hollins	1		14		0		14		
								Billy Kemp	1		12		0		12		
Tackles	UA-A	4	Total	9	Sacks		TFL	Tackles	UA-	Α	Total	;	Sacks		TFL		
Brayden Staib	1-2		3		0.0		0.0	Nick Jackson	3-3	3	6		0.0		0.0		
Kevin Jarrell	0-2		2		0.0		0.0	Anthony Johnson	1-1		2		0.0		0.0		
Malcolm Spencer	1-1		2		0.0		0.0	Adeeb Atariwa	1-0)	1		0.0		0.0		
Maicolli Spericei																	
Nate Lynn	1-1		2		1.0		1.0	Darrius Bratton	1-0)	1		0.0		0.0		
·	1-1		2		1.0		1.0	Darrius Bratton	1-0)	1		0.0		0.0 V-F		



R9

P10

R20

R21

R22

4th Quarter

		iii danioi	
3-1	WM30	#5 B.Armstrong pass complete to #2 R.Henry for 27 yards to the WM03 (#21 T.Haynes), 1ST DOWN.	P15
		#5 B.Armstrong rush for 3 yards gain to the WM00 TOUCHDOWN, clock 14:16.	

WM03 #66 J.Duenkel kick attempt good.

William & Mary 0, Virginia 36.

5 plays, 55 yards, 02:19

#66 J.Duenkel kickoff 59 yards to the WM06, out of bounds.

William & Mary drive starts at 14:16

1-10 WM35 #11 D.Kendrick rush for 3 yards loss to the WM32 (#28 J.Ahern; #13 H.Stewart).

2-13 WM32 #10 D.Wilson rush for 15 yards gain to the WM47 (#8 D.Bratton), 1ST DOWN

1-10 WM47 #10 D.Wilson pass complete to #7 A.Mague for 19 yards to the UVA34, End Of Play, 1ST DOWN.

1-10 UVA34 #11 D.Kendrick rush for 1 yard loss to the UVA35 (#4 E.Brown; #13 H.Stewart).

2-11 UVA35 #10 D.Wilson pass incomplete to #83 T.Rose QB hurried by #28 J.Ahern.
 3-11 UVA35 #11 D.Kendrick rush for 5 yards gain to the UVA30 (#7 N.Taylor) PENALTY WM Holding (#51 C.Ryder) 10 yards from UVA35 to UVA45. NO PLAY.

3-21 UVA45 #1 K.Everson rush for 6 yards gain to the UVA39 (#7 N.Taylor).

4-15 UVA39 #80 W.Michael punt 30 yards to the UVA09, out of bounds.

Virginia drive starts at 10:22

6 plays, 26 yards, 03:54

1-10 UVA09 #5 B.Armstrong pass complete to #3 D.Wicks for 23 yards to the UVA32 (#23 G.Cuffey), 1ST DOWN.

1-10 UVA32 #5 B.Armstrong pass complete to #32 R.Walker Jr. for 11 yards to the UVA43 (#17 T.Freeland; #35 Q.Osborne), 1ST DOWN.

1-10 UVA43 #5 B.Armstrong pass complete to #32 R.Walker Jr. for 11 yards to the UVA43 (#17 T.Freeland; #35 Q.Osborne), 1ST DOWN.

1-10 UVA43 #5 B.Armstrong pass complete to #99 K.Thompson for 4 yards to the UVA47 (#35 Q.Osborne; #46 D.Babcock).

UVA47 #11 I.Armstead rush for 20 yards gain to the WM33 (#17 T.Freeland), out of bounds, 1ST DOWN.
 H18
 H19
 H19
 H19
 H19
 H19
 H10
 H11
 H12
 H12
 H13
 H14
 H15
 H16
 H17
 H17
 H18
 H19
 H19

1-10 WM12 #26 D.Darrington rush for 3 yards gain to the WM09 (#99 N.Lynn).

2-7 WM09 #32 R.Walker Jr. rush for 9 yards gain to the WM00 TOUCHDOWN, clock 06:52, 1ST DOWN.
WM03 #66 J.Duenkel kick attempt good.

William & Mary 0, Virginia 43.

7 plays, 91 yards, 03:30

#66 J.Duenkel kickoff 61 yards to the WM04 #11 D.Kendrick return 12 yards to the WM16 fumbled by #11 D.Kendrick at WM16 forced by #93 J.Horton recovered by WM #11 D.Kendrick at WM16 (#93 J.Horton).

William & Mary drive starts at 06:52

1-10 WM16 #32 E.Burns rush for 3 yards gain to the WM19 (#27 L.Long).

2-7 WM19 #32 E.Burns rush for 2 yards gain to the WM21 (#27 L.Long).

3-5 WM21 #26 M.Lasore rush for 6 yards gain to the WM27 (#14 A.Clary), 1ST DOWN.

1-10 WM27 #17 C.Hart pass complete to #89 C.Turner for 6 yards to the WM33 (#14 A.Clary).

2-4 WM33 #26 M.Lasore rush for 2 yards gain to the WM35 (#9 C.King).

3-2 WM35 #26 M.Lasore rush for 1 yard gain to the WM36 (#33 W.Weeks).

4-1 WM36 #29 W.Whitehurst punt 44 yards to the UVA20.

6 plays, 20 yards, 04:18

Virginia drive starts at 02:34

1-10 UVA20 #11 I.Armstead pass incomplete to #89 A.Henry

2-10 UVA20 #11 I.Armstead rush for 20 yards gain to the UVA40, out of bounds, 1ST DOWN.

1-10 UVA40 #11 I.Armstead rush for 15 yards gain to the WM45 (#44 J.Jennette), out of bounds, 1ST DOWN.

1-10 WM45 #26 D.Darrington rush for 6 yards gain to the WM39 (#27 D.Roulley; #44 J.Jennette).

2-4 WM39 #11 I.Armstead rush for 0 yards to the WM39 (#5 M.Spencer; #34 A.Washington).

3-4 WM39 Kneel down by Virginia at WM41 for loss of 2 yards.

6 plays, 39 yards, 02:34

Time 1st Downs						Conve					
Summary	Score	Poss	R	Р	X	Т	3rd	4td	Rushing	Passing	Penalties
William & Mary	0	08:12	2	1	0	3	1-3	0-0	9-31	2-3-0-25	1-10
Virginia	14	06:48	4	4	0	8	1-2	0-0	9-74	5-6-0-86	0-0



Alex Washington

Qtr Time Scoring Play

0-1

14:16 UVA - #5 B.Armstrong 3 yd rush (#66 J.Duenkel kick), 5-55, 02:19

4th 06:52 UVA - #32 R.Walker Jr. 9 yd rush (#66 J.Duenkel kick), 7-91, 03:30

0.0

0.0

Langston Long

2-0

2

Date: Sep 04, 2021 Site: Charlottesville, Virginia Stadium: Scott Stadium Attendance: 42982

0.0

0.0

V-H

0-7

0-14

FOURTH QUARTER									WM				UVA		
Score									0				14		
FIRST DOWNS									3				8		
RUSHES-YARDS (NE	T)								9-31				9-74		
PASSING YDS (NET)									25				86		
Passes Cmp-Att-Int									2-3-0				5-6-0)	
TOTAL OFFENSE PL	AYS-YAR	DS							12-56				15-16	0	
Fumble Returns-Yards	;								0-0				0-0		
Punt Returns-Yards									0-0				0-0		
Kickoff Returns-Yards									1-12				0-0		
Interception Returns-Y	ards								0-0				0-0		
Punts (Number-Avg)								2	2-37.0				0-0.0)	
Fumbles-Lost									1-0				0-0		
Penalties-Yards									1-10				0-0		
Possession Time								(08:12				06:48	3	
Third-Down Conversion	ns							•	1 of 3				1 of 2	2	
Fourth-Down Conversion	ons							(of 0				0 of 0)	
Red-Zone Scores-Chai	nces								0-0				1-1		
	WILL	IAM 8	MAR'	Υ						VIRG	INIA				
Rushing	No.	Gain	Loss	Net	TD	Lg	Avg	Rushing	No.	Gain	Loss	Net	TD	Lg	Avg
Darius Wilson	1	15	0	15	0	15	15.0	Iraken Armstead	4	55	0	55	0	20	13.8
Mattijs Lasore	3	9	0	9	0	6	3.0	Devin Darrington	2	9	0	9	0	6	4.5
Kane Everson	1	6	0	6	0	6	6.0	Ronnie Walker Jr.	1	9	0	9	1	9	9.0
Elijah Burns	2	5	0	5	0	3	2.5	Brennan Armstrong	1	3	0	3	1	3	3.0
Passing	C-A-I	Y	ds '	TD	Long	9	Sack	Passing	C-A-I	Υ	'ds 1	D	Long	I	Sack
Darius Wilson	1-2-0	1	9	0	19		0	Brennan Armstrong	5-5-0	8	86	0	27		0
Chase Hart	1-1-0	(6	0	6		0	Iraken Armstead	0-1-0		0	0	0		0
Receiving	TAR	No.	Yards	s YA	AC	TD	Long	Receiving	TAR	No.	Yards	YA	C .	TD	Long
Anthony Mague	1	1	19	(0	0	19	Keytaon Thompson	2	2	25	8	3	0	21
Colton Turner	1	1	6	(3	0	6	Ra'Shaun Henry	1	1	27	7	7	0	27
Tyler Rose	1	0	0	(0	0	0	Dontayvion Wicks	1	1	23	4	ļ	0	23
								Ronnie Walker Jr.	1	1	11	1	5	0	11
Punting	No.	Yds	Avg	Loi	ng	In20	ТВ	Punting	No.	Yds	Avg	Lor	ng	In20	ТВ
Will Whitehurst	1	44	44.0	44	4	0	0								
Will Michael	1	30	30.0	30	0	1	0								
Punt Returns	No.		Yards		TD	L	.ong	Punt Returns	No.		Yards		TD	L	ong
Kick Returns	No.		Yards		TD	L	ong.	Kick Returns	No.		Yards		TD	L	ong.
DreSean Kendrick	1		12		0		12								
Tackles	UA-A		Total		Sacks		TFL	Tackles	UA-A	4	Total		Sacks		TFL
James Jennette	1-1		2		0.0		0.0		2-0		2		0.0		0.0
Quinn Osborne	0-2				0.0		0.0	Hunter Stewart	0-2				0.0		1.0
Tye Freeland	1-1		2						2-0		2				0.0
Colton Turner Tyler Rose Punting Will Whitehurst Will Michael Punt Returns Kick Returns DreSean Kendrick Tackles James Jennette Quinn Osborne	1 1 No. 1 No. No. 1 UA-A	1 0 Yds 44 30	6 0 44.0 30.0 Yards 12 Total 2 2	Lor 44 30	3 0 mg 4 0 TD TD 0 Sacks	0 0 In20 0 1 L	6 0 TB 0 0 .ong .ong 12 TFL	Ra'Shaun Henry Dontayvion Wicks Ronnie Walker Jr. Punting Punt Returns Kick Returns Tackles Antonio Clary	1 1 No. No. No. UA-A 2-0 0-2	1 1 1 Yds	27 23 11 Avg Yards Yards Total 2 2	1 Lor	TD TD Sacks	0 0 0 In20	.ong



SCORE BY QUARTERS

Team	1st	2nd	3rd	4th	Total
Illinois	0	7	7	0	14
Virginia	14	7	14	7	42

SCORING SUMMARY

•			
Qtr	Time	Scoring Play	V-H
1st	13:44	UVA - #0 J.Woods 32 yd pass from #5 B.Armstrong (#66 J.Duenkel kick), 4-75, 01:16	0-7
1st	10:04	UVA - #3 D.Wicks 28 yd pass from #5 B.Armstrong (#66 J.Duenkel kick), 4-80, 01:37	0-14
2nd	11:09	ILL - #6 D.Spann 33 yd pass from #9 A.Sitkowski (#17 J.McCourt kick), 8-72, 04:19	7-14
2nd	01:17	UVA - #3 D.Wicks 6 yd pass from #5 B.Armstrong (#66 J.Duenkel kick), 7-62, 02:41	7-21
3rd	12:59	ILL - #2 C.Brown 21 yd rush (#17 J.McCourt kick), 4-75, 02:01	14-21
3rd	09:04	UVA - #4 B.Kemp 2 yd pass from #5 B.Armstrong (#66 J.Duenkel kick), 9-75, 03:55	14-28
3rd	04:06	UVA - #99 K.Thompson 8 yd rush (#66 J.Duenkel kick), 9-74, 03:50	14-35
4th	06:02	UVA - #21 W.Taulapapa 3 yd pass from #5 B.Armstrong (#66 J.Duenkel kick), 5-46, 02:44	14-42

TIME DETAILS

Kickoff time: 11:01 AM End of Game: 02:36 PM Total elapsed: 03:34

OFFICIALS

Referee: Jeffrey Servinski Umpire: Tim Owens Linesman: Ryan McDonald Line judge: Brett Bergman Back judge: Mike Brown Field judge: Phil Hicks Side judge: Todd Ransom Center judge: Jason Nickleby Replay Official: Tom Herbert

WEATHER

Weather: Sunny



FULL GAME	ILL	UVA
FIRST DOWNS	20	31
Rushing	4	7
Passing	12	19
Penalty	4	5
IET YARDS RUSHING	116	133
Rushing Attempts	27	33
Average Per Rush	4.3	4.0
Rushing Touchdowns	1	1
Yards Gained Rushing	132	146
Yards Lost Rushing	16	13
NET YARDS PASSING	221	423
Completions-Attempts-Int	24-45-1	28-40-1
Average Per Attempt	4.9	10.6
Average Per Completion	9.2	15.1
Passing Touchdowns	1	5
OTAL OFFENSE YARDS	337	556
Total offense plays	72	73
Average Gain Per Play	4.7	7.6
Fumbles: Number-Lost	1-1	2-1
Penalties: Number-Yards	8-90	8-74
PUNTS-YARDS	7-300	3-140
Average Yards Per Punt	42.9	46.7
Net Yards Per Punt	41	39.3
Inside 20	0	0
50+ Yards	1	0
Touchbacks	0	0
Fair catch	2	0
KICKOFF-YARDS	- 3-195	7-454
Average Yards Per Kickoff	65.0	64.9
Net Yards Per Kickoff	40	40
Touchbacks	3	6
Fair Catch Yards	0	24
Punt returns: Number-Yards-TD	2-22-0	4-13-0
Average Per Return	11.0	3.2
Cickoff returns: Number-Yds-TD	0-0-0	0-0-0
Average Per Return	0.0	0.0
nterceptions: Number-Yds-TD	1-0-0	1-0-0
Fumble Returns: Number-Yds-TD	0-0-0	0-0-0
Aiscellaneous Yards	0	0
Possession Time	27:52	31:19
1st Quarter	07:00	08:00
	07:00	
2nd Quarter	06:26	07:36 07:45
3rd Quarter		
4th Quarter	07:02	07:58
Third-Down Conversions	6-17	4-10
Fourth-Down Conversions	0-2	1-1
Red-Zone Scores-Chances	0-1	4-5
Touchdowns	0-1	4-5
Field goals	0-1	0-5
Sacks By: Number-Yards	0-0	3-15
PAT Kicks	2-2	6-6
Field Goals	0-0	0-2
Points off Turnover	0	0



FULL GAME

ILLINOIS

RUSHING	No.	Gain	Loss	Net	TD	Lg	Avg
Chase Brown	7	41	0	41	1	21	5.9
Jakari Norwood	4	35	0	35	0	17	8.8
Josh McCray	7	33	0	33	0	9	4.7
Chase Hayden	1	6	0	6	0	6	6.0
Artur Sitkowski	7	17	15	2	0	7	0.3
Reggie Love III	1	0	1	-1	0	0	-1.0
Total	s: 27	132	16	116	1	21	4.3

PASSING	C-A-I	Yds	TD	Long	Sack
Artur Sitkowski	24-45-1	221	1	33	3
Totals:	24-45-1	221	1	33	3

RECEIVING			TAR	No.	Yards	ΥA	C	TD	Long
Isaiah Williams			8	5	41	4	7	0	18
Chase Brown			4	4	28	39	9	0	16
Daniel Barker			4	3	16	14	4	0	7
Dalevon Campbell			2	2	43	10	0	0	31
Casey Washington			8	2	12	1		0	10
Donny Navarro			4	2	11	2	2	0	6
Deuce Spann			1	1	33	0)	1	33
Pat Bryant			3	1	17	0)	0	17
Carlos Sandy			3	1	7	1	1	0	7
Reggie Love III			2	1	5	3	3	0	5
Luke Ford			1	1	4	0)	0	4
Jakari Norwood			1	1	4	12	2	0	4
Khmari Thompson			1	0	0	0)	0	0
Jafar Armstrong			1	0	0	0)	0	0
	Tot	als:	43	24	221	13	9	1	33
PUNTING		,	No.	Yds	Avg	Lor	ıg	In20	ТВ
Blake Hayes			7	300	42.9	53	3	0	0
	Tot	als:	7	300	42.9	53	3	0	0
RETURNS		Pun	t	ŀ	Kickoff	f		nter	cept
	No	Yds	Lg	No	Yds	Lg	No	Yd	s Lg
Donny Navarro	2	22	14	0	0	0	0	0	0
Kerby Joseph	0	0	0	0	0	0	1	0	0
Totals:	2	22	14	0	0	0	1	0	0
FIELD GOALS	3		Qtr	Ti	ime	Dis	t	Re	esult

KICKOFFS	No.	Yards		Avg	ТВ	ОВ
James McCourt	3	195		65.0	3	0
ALL-PURPOSE	Rush	Rcv	KR	PR	IR	Total
Chase Brown	41	28	0	0	0	69
Dalevon Campbell	0	43	0	0	0	43
Isaiah Williams	0	41	0	0	0	41
Jakari Norwood	35	4	0	0	0	39
FUMBLES				•		

Illinois - Chase Hayden 1-1

RUSHING	No.	Gain	Loss	Net	TD	Lç	g Avg
Wayne Taulapapa	10	35	0	35	0	11	3.5
Brennan Armstrong	5	32	1	31	0	17	6.2
Devin Darrington	4	24	0	24	0	18	6.0
Keytaon Thompson	4	24	0	24	1	11	6.0
Mike Hollins	4	22	0	22	0	14	5.5
Ronnie Walker Jr.	1	4	0	4	0	4	4.0
TEAM	1	0	2	-2	0	0	-2.0
Iraken Armstead	4	5	10	-5	0	5	-1.2
Total	s: 33	146	13	133	1	18	3 4.0
PASSING	C	-A-I	Yds	TD	Lo	ng	Sack
Brennan Armstrong	27	'-36-1	405	5	3	9	0
Keytaon Thompson	C	-1-0	0	0	()	0
Dontayvion Wicks	1	-1-0	18	0	1	8	0
Iraken Armstead	C	-1-0	0	0	0		0
Jay Woolfolk	C	-1-0	0	0	()	0
Tota	als: 28	-40-1	423	5	3	9	0
RECEIVING	als: 28			-		9 TD	0 Long
		R No.		s Y			
RECEIVING	TA	R No.	Yard	s Y	AC	TD	Long
RECEIVING Billy Kemp	TA	R No. 6 5	Yard	s Y/	AC 88	TD	Long 14
RECEIVING Billy Kemp Jelani Woods	TA 6 6	R No. 5	55 122	3 4 2	88 40	TD 1 1	14 32
RECEIVING Billy Kemp Jelani Woods Keytaon Thompson	6 6 7	R No. 6 5 5 3	55 122 68	S Y 3 4 2 1 1	88 40 25	TD 1 1 0	14 32 23
RECEIVING Billy Kemp Jelani Woods Keytaon Thompson Ra'Shaun Henry	7A 6	R No. 5 5 3 3	55 122 68 74	3 4 2 1 1 1 1 1 1 1 1 1 1 1 1 1 1 1 1 1 1	AC 88 40 25 2	1 1 0 0	Long 14 32 23 39
RECEIVING Billy Kemp Jelani Woods Keytaon Thompson Ra'Shaun Henry Dontayvion Wicks	6 6 7 6 5	R No. 5 5 3 3 2	55 122 68 74 69	3 4 2 1 1	88 40 25 2	1 1 0 0 2	14 32 23 39 35
RECEIVING Billy Kemp Jelani Woods Keytaon Thompson Ra'Shaun Henry Dontayvion Wicks Mike Hollins	TA 6 6 7 6 5 3	R No. 6 5 5 3 3 2 1	55 122 68 74 69 11	3 4 2 1 1 4 2 1 1 1 1 1 1 1 1 1 1 1 1 1 1	88 90 25 2 4	1 1 0 0 2 0	14 32 23 39 35 7
RECEIVING Billy Kemp Jelani Woods Keytaon Thompson Ra'Shaun Henry Dontayvion Wicks Mike Hollins Brennan Armstrong	TA 6 6 7 6 5 3 1	R No. 6 5 5 3 3 2 1	55 122 68 74 69 11	3 Y/A 2 1 1 A 3 1	AC 88 40 25 2 4 4 2 1 1	1 1 0 0 2 0 0	Long 14 32 23 39 35 7 18
RECEIVING Billy Kemp Jelani Woods Keytaon Thompson Ra'Shaun Henry Dontayvion Wicks Mike Hollins Brennan Armstrong Wayne Taulapapa	TA 6 6 6 7 6 5 3 1 1 1	R No. 6 5 5 3 3 2 1 1	55 122 68 74 69 11 18	S Y 3 3 4 2 1 1 1 1 1 1 1 1 1	88 40 25 2 4 2 1 1 1	TD 1 1 0 0 2 0 0 1	Long 14 32 23 39 35 7 18 3
RECEIVING Billy Kemp Jelani Woods Keytaon Thompson Ra'Shaun Henry Dontayvion Wicks Mike Hollins Brennan Armstrong Wayne Taulapapa Demick Starling	TA 6 6 6 7 6 5 3 1 1 1 1	R No. 6 5 5 3 3 2 1 1 1 1 1 1	55 122 68 74 69 11 18 3	S Y	88 10 125 2 1 1 1 1 1 1 1 1 1	1 1 0 0 2 0 0 1	Long 14 32 23 39 35 7 18 3 3
RECEIVING Billy Kemp Jelani Woods Keytaon Thompson Ra'Shaun Henry Dontayvion Wicks Mike Hollins Brennan Armstrong Wayne Taulapapa Demick Starling Iraken Armstead	TA 6 6 6 7 6 5 3 1 1 1 1 1 1	R No. 6 5 5 3 3 2 1 1 1 1 1 1	55 122 68 74 69 11 18 3 3	S Y	AC 88 10 25 2 4 2 1 1 1 0 4	1 1 0 0 2 0 0 1 0 0 0	Long 14 32 23 39 35 7 18 3 3 0
RECEIVING Billy Kemp Jelani Woods Keytaon Thompson Ra'Shaun Henry Dontayvion Wicks Mike Hollins Brennan Armstrong Wayne Taulapapa Demick Starling Iraken Armstead Ronnie Walker Jr.	TA 6 6 6 7 6 6 5 3 1 1 1 1 1 1 1	R No. 6 5 5 3 3 2 1 1 1 1 1 0 0	55 122 68 74 69 11 18 3 3 0	S Y	88	1 1 0 0 2 0 0 1 0 0 0 0 0	Long 14 32 23 39 35 7 18 3 0 0

PUNTING			No.	Yds	Avg	Lo	ng	In20	ТВ	
Jacob Finn			3	140	46.7	46.7 48		0	0	
Totals			3	140	46.7	4	8	0	0	
RETURNS	RETURNS Punt			Kickoff				Intercept		
	No	Yds	. Lg	No	Yds	Lg	No	Yd	s Lg	
Billy Kemp	4	13	5	0	0	0	0	0	0	
Anthony Johnson	0	0	0	0	0	0	1	0	0	
Totals:	4	13	5	0	0	0	1	0	0	
FIELD GOALS		-	Qtr	Ti	me	Dist	İ	Res	sult	
Justin Duenkel			1st	03	:50	46		MIS	SED	
Justin Duenkel			2nd	06	:14	31		MIS	SED	
KICKOFFS			No.	Ya	rds	Avg	I	тв	ОВ	
Justin Duenkel			7	4	54	64.9	9	6	0	
ALL-PURPOSE			Rush	Rc	v KF	R P	R	IR	Total	
Jelani Woods			0	12	2 0	()	0	122	
Keytaon Thompson			24	68	0	()	0	92	
Ra'Shaun Henry			0	74	0	()	0	74	
Dontayvion Wicks			0	69	0	()	0	69	





Virginia - Wayne Taulapapa 1-1, Demick Starling 1-0

Date: Sep 11, 2021 Site: Charlottesville, Virginia Stadium: Scott Stadium Attendance: 36036



FULL GAME **ILLINOIS**

# Name		Solo	Ast	Total	Sacks-Yds	TFL-Yds	FF	FR-Yds	Int-Yds	BrUp	Blks	QBH
31 Devon Withers	oon	7	0	7	0.0-0	1.0-1	0	0-0	0-0	1	0	0
21 Jartavius Marti		6	1	7	0.0-0	0.5-3	0	0-0	0-0	1	0	0
25 Kerby Joseph		4	3	7	0.0-0	0.0-0	0	0-0	1-0	1	0	0
4 Derrick Smith		4	2	6	0.0-0	0.0-0	0	0-0	0-0	0	0	0
35 Jake Hansen		3	3	6	0.0-0	0.5-3	2	1-0	0-0	0	0	0
45 Khalan Tolson		3	1	4	0.0-0	0.0-0	0	0-0	0-0	0	0	0
99 Owen Carney,	r.	2	2	4	0.0-0	0.0-0	0	0-0	0-0	0	0	0
44 Tarique Barnes		2	1	3	0.0-0	0.0-0	0	0-0	0-0	1	0	0
7 Kendall Smith		2	1	3	0.0-0	0.0-0	0	0-0	0-0	0	0	0
33 Ezekiel Holmes		2	1	3	0.0-0	1.0-1	0	0-0	0-0	0	0	0
93 Calvin Avery		2	0	2	0.0-0	0.0-0	0	0-0	0-0	0	0	0
96 Roderick Perry		2	0	2	0.0-0	0.0-0	0	0-0	0-0	0	0	0
30 Sydney Brown		1	1	2	0.0-0	0.0-0	0	0-0	0-0	1	0	0
94 Jer'Zhan Newto	า	1	1	2	0.0-0	0.0-0	0	0-0	0-0	0	0	0
46 Alec McEacher	า	1	1	2	0.0-0	0.0-0	0	0-0	0-0	0	0	0
42 Michael Marche	se	0	2	2	0.0-0	0.0-0	0	0-0	0-0	0	0	0
6 Tony Adams		1	0	1	0.0-0	1.0-3	0	0-0	0-0	1	0	0
49 Seth Coleman		1	0	1	0.0-0	0.0-0	0	0-0	0-0	0	0	0
10 Tahveon Nicho	son	1	0	1	0.0-0	0.0-0	0	0-0	0-0	0	0	0
24 Prather Hudson		0	1	1	0.0-0	0.0-0	0	0-0	0-0	0	0	0
20 Tyler Strain		0	1	1	0.0-0	0.0-0	0	0-0	0-0	0	0	0
	Totals	45	22	67	0.0-0	4.0-11	2	1-0	1-0	6	0	0

#	Name		Solo	Ast	Total	Sacks-Yds	TFL-Yds	FF	FR-Yds	Int-Yds	BrUp	Blks	QBH
29	Joey Blount		5	2	7	0.0-0	1.0-1	0	0-0	0-0	0	0	0
7	Noah Taylor		4	3	7	2.0-14	2.0-14	0	0-0	0-0	1	0	0
6	Nick Jackson		3	4	7	0.0-0	0.0-0	0	0-0	0-0	0	0	1
14	Antonio Clary		3	4	7	0.0-0	0.5-1	0	0-0	0-0	0	0	0
3	Anthony Johnson		2	3	5	0.0-0	0.5-1	0	0-0	1-0	2	0	0
1	Nick Grant		3	1	4	0.0-0	1.0-1	1	0-0	0-0	2	0	0
13	Hunter Stewart		2	1	3	1.0-1	1.0-1	0	0-0	0-0	0	0	0
8	Darrius Bratton		2	1	3	0.0-0	0.0-0	0	0-0	0-0	0	0	0
91	Mandy Alonso		1	2	3	0.0-0	0.0-0	0	0-0	0-0	0	0	0
56	Michael Diatta		2	0	2	0.0-0	0.0-0	0	0-0	0-0	0	0	1
22	Elijah Gaines		2	0	2	0.0-0	0.0-0	0	0-0	0-0	1	0	0
4	Elliott Brown		1	1	2	0.0-0	0.0-0	0	0-0	0-0	0	0	0
45	Nusi Malani		0	2	2	0.0-0	0.0-0	0	0-0	0-0	0	0	0
2	De'Vante Cross		0	2	2	0.0-0	0.0-0	0	0-0	0-0	1	0	0
10	Ben Smiley III		1	0	1	0.0-0	0.0-0	0	0-0	0-0	0	0	1
23	Fentrell Cypress II		1	0	1	0.0-0	0.0-0	0	0-0	0-0	0	0	0
9	Coen King		1	0	1	0.0-0	0.0-0	0	0-0	0-0	0	0	0
5	Chayce Chalmers		1	0	1	0.0-0	0.0-0	0	0-0	0-0	0	0	0
21	Wayne Taulapapa		1	0	1	0.0-0	0.0-0	0	0-0	0-0	0	0	0
94	Aaron Faumui		0	0	0	0.0-0	0.0-0	0	0-0	0-0	0	0	1
33	West Weeks		0	0	0	0.0-0	0.0-0	0	1-0	0-0	0	0	0
		Totals	35	26	61	3.0-15	6.0-19	1	1-0	1-0	7	0	4



ILLINOIS

			Drive	Started		Drive I	Ended	Consumed		
Team	Qtr	Spot	Time	Obtained	Spot	Time	How lost	PI - Yds	TOP	
ILL	1st	ILL25	13:44	Kickoff	ILL33	11:41	Punt	3 - 8	02:03	
ILL		ILL25	10:04	Kickoff	ILL31	08:25	Punt	3 - 6	01:39	
ILL		ILL29	03:50	FieldGoalMissed	ILL45	01:00	Punt	6 - 16	02:50	
ILL		ILL28	00:28	Punt	UVA00	11:09	*TOUCHDOWN	8 - 72	04:19	
ILL	2nd	ILL20	06:14	FieldGoalMissed	ILL29	03:58	Punt	3 - 4	02:16	
ILL		ILL25	01:17	Kickoff	ILL35	00:00	End of half	5 - 10	01:17	
ILL	3rd	ILL25	15:00	Kickoff	UVA00	12:59	*TOUCHDOWN	4 - 75	02:01	
ILL		ILL25	09:04	Kickoff	ILL27	07:56	Punt	3 - 2	01:08	
ILL		ILL25	04:06	Kickoff	ILL27	00:49	Punt	6 - 2	03:17	
ILL	4th	ILL24	14:17	Fumble	UVA31	10:40	Downs	11 - 45	03:37	
ILL		ILL01	09:30	Interception	ILL06	08:46	Punt	3 - 5	00:44	
ILL		ILL25	06:02	Kickoff	UVA41	04:42	Interception	6 - 34	01:20	
ILL		UVA39	03:05	Punt	UVA33	02:59	Fumble	1 - 6	00:06	
ILL		ILL21	01:31	Punt	UVA13	00:16	Downs	10 - 66	01:15	

Illinois	Q1	Q2	Q3	Q4	H1	H2	Total
Time of possession	07:00	07:24	06:26	07:02	14:24	13:28	27:52
3rd down conversions	3-6	0-2	1-3	2-6	3-8	3-9	6-17
Average field position	ILL27	ILL23	ILL25	ILL26	ILL25	ILL26	ILL26
4th down conversions	0-0	0-0	0-0	0-2	0-0	0-2	0-2

			Drive Sta	rted		Drive E	Ended	Consumed		
Team	Qtr	Spot	Time	Obtained	Spot	Time	How lost	PI - Yds	TOP	
UVA	1st	UVA25	15:00	Kickoff	ILL00	13:44	*TOUCHDOWN	4 - 75	01:16	
UVA		UVA20	11:41	Punt	ILL00	10:04	*TOUCHDOWN	4 - 80	01:37	
UVA		UVA21	08:25	Punt	ILL29	03:50	Missed FG	10 - 50	04:35	
UVA		UVA29	01:00	Punt	UVA24	00:28	Punt	35	00:32	
UVA	2nd	UVA25	11:09	Kickoff	ILL14	06:14	Missed FG	10 - 61	04:55	
UVA		UVA38	03:58	Punt	ILL00	01:17	*TOUCHDOWN	7 - 62	02:41	
UVA	3rd	UVA25	12:59	Kickoff	ILL00	09:04	*TOUCHDOWN	9 - 75	03:55	
UVA		UVA26	07:56	Punt	ILL00	04:06	*TOUCHDOWN	9 - 74	03:50	
UVA		UVA32	00:49	Punt	ILL24	14:17	Fumble	4 - 44	01:32	
UVA	4th	UVA31	10:40	Downs	ILL32	09:30	Interception	3 - 37	01:10	
UVA		ILL46	08:46	Punt	ILL00	06:02	*TOUCHDOWN	5 - 46	02:44	
UVA		UVA26	04:42	Interception	UVA19	03:05	Punt	37	01:37	
UVA		UVA33	02:59	Fumble	UVA39	01:31	Punt	3 - 6	01:28	
UVA		UVA13	00:16	Downs	UVA11	00:00	End of half	12	00:16	

Virginia	Q1	Q2	Q3	Q4	H1	H2	Total
Time of possession	08:00	07:36	07:45	07:58	15:36	15:43	31:19
3rd down conversions	0-3	2-3	1-1	1-3	2-6	2-4	4-10
Average field position	UVA24	UVA32	UVA28	UVA31	UVA26	UVA30	UVA28
4th down conversions	1-1	0-0	0-0	0-0	1-1	0-0	1-1



			Drive	Started		Drive l	Ended	Consumed		
Team	Qtr	Spot	Time	Obtained	Spot	Time	How lost	PI - Yds	TOP	
UVA	1st	UVA25	15:00	Kickoff	ILL00	13:44	*TOUCHDOWN	4 - 75	01:16	
ILL		ILL25	13:44	Kickoff	ILL33	11:41	Punt	3 - 8	02:03	
UVA		UVA20	11:41	Punt	ILL00	10:04	*TOUCHDOWN	4 - 80	01:37	
ILL		ILL25	10:04	Kickoff	ILL31	08:25	Punt	3 - 6	01:39	
UVA		UVA21	08:25	Punt	ILL29	03:50	Missed FG	10 - 50	04:35	
ILL		ILL29	03:50	FieldGoalMissed	ILL45	01:00	Punt	6 - 16	02:50	
UVA		UVA29	01:00	Punt	UVA24	00:28	Punt	35	00:32	
ILL		ILL28	00:28	Punt	UVA00	11:09	*TOUCHDOWN	8 - 72	04:19	
UVA	2nd	UVA25	11:09	Kickoff	ILL14	06:14	Missed FG	10 - 61	04:55	
ILL		ILL20	06:14	FieldGoalMissed	ILL29	03:58	Punt	3 - 4	02:16	
UVA		UVA38	03:58	Punt	ILL00	01:17	*TOUCHDOWN	7 - 62	02:41	
ILL		ILL25	01:17	Kickoff	ILL35	00:00	End of half	5 - 10	01:17	
ILL	3rd	ILL25	15:00	Kickoff	UVA00	12:59	*TOUCHDOWN	4 - 75	02:01	
UVA		UVA25	12:59	Kickoff	ILL00	09:04	*TOUCHDOWN	9 - 75	03:55	
ILL		ILL25	09:04	Kickoff	ILL27	07:56	Punt	3 - 2	01:08	
UVA		UVA26	07:56	Punt	ILL00	04:06	*TOUCHDOWN	9 - 74	03:50	
ILL		ILL25	04:06	Kickoff	ILL27	00:49	Punt	6 - 2	03:17	
UVA		UVA32	00:49	Punt	ILL24	14:17	Fumble	4 - 44	01:32	
ILL	4th	ILL24	14:17	Fumble	UVA31	10:40	Downs	11 - 45	03:37	
UVA		UVA31	10:40	Downs	ILL32	09:30	Interception	3 - 37	01:10	
ILL		ILL01	09:30	Interception	ILL06	08:46	Punt	3 - 5	00:44	
UVA		ILL46	08:46	Punt	ILL00	06:02	*TOUCHDOWN	5 - 46	02:44	
ILL		ILL25	06:02	Kickoff	UVA41	04:42	Interception	6 - 34	01:20	
UVA		UVA26	04:42	Interception	UVA19	03:05	Punt	37	01:37	
ILL		UVA39	03:05	Punt	UVA33	02:59	Fumble	1 - 6	00:06	
UVA		UVA33	02:59	Fumble	UVA39	01:31	Punt	3 - 6	01:28	
ILL		ILL21	01:31	Punt	UVA13	00:16	Downs	10 - 66	01:15	
UVA		UVA13	00:16	Downs	UVA11	00:00	End of half	12	00:16	



ILLINOIS

VIRGINIA

Pos	##	OFFENSE	Pos	##	OFFENSE
WR	1	Williams, Isaiah	TE	0	Woods, Jelani
RB	2	Brown, Chase	WR	2	Henry, Ra'Shaun
QB	9	Sitkowski, Artur	WR	4	Kemp, Billy
WR	19	Campbell, Dalevon	QB	5	Armstrong, Brennan
OL	54	Pearl, Julian	RB	21	Taulapapa, Wayne
OL	63	Palczewski, Alex	OG	52	Bissinger, Joe
OL	65	Kramer, Doug	ОТ	54	Nelson, Ryan
OL	72	Badovinac, Jack	OC	55	Oluwatimi, Olusegun
OL	79	Lowe, Vederian	OG	69	Glaser, Chris
TE	82	Ford, Luke	ОТ	72	Swoboda, Ryan
TE	87	Barker, Daniel	WR	99	Thompson, Keytaon
Pos	##	DEFENSE	Pos	##	DEFENSE
Pos DB	## 4	DEFENSE Smith, Derrick	Pos DB	## 1	DEFENSE Grant, Nick
DB	4	Smith, Derrick	DB	1	Grant, Nick
DB DB	4 6	Smith, Derrick Adams, Tony	DB DB	1 2	Grant, Nick Cross, De'Vante
DB DB DB	4 6 21	Smith, Derrick Adams, Tony Martin, Jartavius	DB DB DB	1 2 3	Grant, Nick Cross, De'Vante Johnson, Anthony
DB DB DB	4 6 21 30	Smith, Derrick Adams, Tony Martin, Jartavius Brown, Sydney	DB DB DB LB	1 2 3 6	Grant, Nick Cross, De'Vante Johnson, Anthony Jackson, Nick
DB DB DB DB DB	4 6 21 30 31	Smith, Derrick Adams, Tony Martin, Jartavius Brown, Sydney Witherspoon, Devon	DB DB DB LB LB	1 2 3 6 7	Grant, Nick Cross, De'Vante Johnson, Anthony Jackson, Nick Taylor, Noah
DB DB DB DB DB LB	4 6 21 30 31 35	Smith, Derrick Adams, Tony Martin, Jartavius Brown, Sydney Witherspoon, Devon Hansen, Jake	DB DB LB LB LB	1 2 3 6 7 13	Grant, Nick Cross, De'Vante Johnson, Anthony Jackson, Nick Taylor, Noah Stewart, Hunter
DB DB DB DB LB LB	4 6 21 30 31 35 44	Smith, Derrick Adams, Tony Martin, Jartavius Brown, Sydney Witherspoon, Devon Hansen, Jake Barnes, Tarique	DB DB DB LB LB LB DB	1 2 3 6 7 13 23	Grant, Nick Cross, De'Vante Johnson, Anthony Jackson, Nick Taylor, Noah Stewart, Hunter Cypress II, Fentrell
DB DB DB DB LB LB DL	4 6 21 30 31 35 44 91	Smith, Derrick Adams, Tony Martin, Jartavius Brown, Sydney Witherspoon, Devon Hansen, Jake Barnes, Tarique Woods, Jamal	DB DB LB LB LB DB DB	1 2 3 6 7 13 23 29	Grant, Nick Cross, De'Vante Johnson, Anthony Jackson, Nick Taylor, Noah Stewart, Hunter Cypress II, Fentrell Blount, Joey

Illinois

0-McCray, Josh, 3-Norwood, Jakari, 4-Thompson, Khmari, 6-Spann, Deuce, 7-Smith, Kendall, 7-Hightower, Brian, 8-Smith, Eddie, 8-Armstrong, Jafar, 10-Nicholson, Tahveon, 11-Sandy, Carlos, 13-Bryant, Pat, 14-Washington, Casey, 14-Hayes, Blake, 17-McCourt, James, 20-Strain, Tyler, 22-Hayden, Chase, 23-Love III, Reggie, 24-Hudson, Prather, 25-Joseph, Kerby, 26-Johnson, DJ, 29-Bobak, Christian, 33-Holmes, Ezekiel, 38-Darkangelo, Isaac, 42-Marchese, Michael, 43-Moore, Grifin, 45-Tolson, Khalan, 46-McEachern, Alec, 48-Barnes, Bryce, 49-Rosenthal, Max, 49-Coleman, Seth, 51-Coghlan, Sean, 52-Brown, Verdis, 55-Jeresaty, Blake, 56-Tabel, Ethan, 75-Pihlstrom, Alex, 80-Vining, Peyton, 86-Navarro, Donny, 89-Reiman, Tip, 93-Avery, Calvin, 94-Newton, Jer'Zhan

Virginia

3-Wicks, Dontayvion, 4-Brown, Elliott, 5-Chalmers, Chayce, 7-Hollins, Mike, 8-Bratton, Darrius, 9-King, Coen, 10-Smiley III, Ben, 11-Armstead, Iraken, 13-Rayman, Jared, 14-Clary, Antonio, 15-Jones, Perris, 16-Woolfolk, Jay, 16-Finn, Jacob, 17-Starling, Demick, 18-Mitchell, Hayden, 19-Agunloye, Olasunkonmi, 22-Gaines, Elijah, 25-White, Joseph, 26-Darrington, Devin, 27-Long, Langston, 28-Ahern, Josh, 30-Jackson, James, 31-Green, Mike, 32-Walker Jr., Ronnie, 33-Weeks, West, 41-Perry, D'Sean, 44-Wood Jr., Sackett, 47-Harrison, T.C., 56-Diatta, Michael, 57-Finkelston, Tucker, 58-Brady, Sam, 59-Caracciolo, Danny, 66-Duenkel, Justin, 70-Haskins, Bobby, 80-Wentz, Luke, 82-Rawlings, Josh, 85-Misch, Grant, 86-Fields, Malachi, 87-Kosar, Mike, 88-Kindel, Zack, 94-Faumui, Aaron, 98-Rodriguez, Jacob



P3

P6

R9

R1

1st Quarter

Illinois wins toss and defers; UVA will receive; ILL will defend South end-zone.

#17 J.McCourt kickoff 65 yards to the UVA00, Touchback.

Virginia drive starts at 15:00

1-1	10 UVA25	#5 B.Armstrong pass complete to #0 J.Woods for 31 yards to the ILL44 (#44 T.Barnes), 1ST DOWN.	P1
1-1	10 ILL44	#5 B.Armstrong rush for 17 yards gain to the ILL27 (#4 D.Smith), out of bounds, 1ST DOWN.	R2
		#E.D. American in a section of the first term of	

#5 B.Armstrong pass incomplete to #2 R.Henry broken up by #30 S.Brown. 1-10 ILL27

PENALTY UVA False Start (#3 D.Wicks) 5 yards from ILL27 to ILL32. NO PLAY. 2-10 ILL27

2-15 ILL32 #5 B.Armstrong pass complete to #0 J.Woods for 32 yards to the ILL00 TOUCHDOWN, clock 13:44, 1ST DOWN.

#66 J.Duenkel kick attempt good. ILL03

Illinois 0, Virginia 7.

4 plays, 75 yards, 01:16

#66 J.Duenkel kickoff 65 yards to the ILL00, Touchback.

Illinois drive starts at 13:44

- 1-10 ILL25 #9 A.Sitkowski pass complete to #1 I.Williams for 1 yard loss to the ILL24 (#29 J.Blount).
- #9 A.Sitkowski pass complete to #2 C.Brown for 10 yards to the ILL34 (#6 N.Jackson). 2-11 ILL24
- ILL34 #23 R.Love III rush for 1 yard loss to the ILL33 (#1 N.Grant). 3-1
- ILL33 #14 B.Hayes punt 48 yards to the UVA19 #4 B.Kemp return 1 yard to the UVA20 (#42 M.Marchese; #25 K.Joseph). 4-2

3 plays, 8 yards, 02:03 Virginia drive starts at 11:41

1-10 UVA20 #5 B.Armstrong pass complete to #4 B.Kemp for 11 yards to the UVA31 (#30 S.Brown), 1ST DOWN. P4 1-10 UVA31 #5 B.Armstrong pass complete to #2 R.Henry for 39 yards to the ILL30 (#31 D.Witherspoon), 1ST DOWN. P5 #26 D.Darrington rush for 2 yards gain to the ILL28 (#35 J.Hansen). 1-10 ILL30

2-8 ILL28 #5 B.Armstrong pass complete to #3 D.Wicks for 28 yards to the ILL00 TOUCHDOWN, clock 10:04, 1ST DOWN.

#66 J.Duenkel kick attempt good. ILL03

Illinois 0, Virginia 14.

4 plays, 80 yards, 01:37

#66 J.Duenkel kickoff 65 yards to the ILL00, Touchback.

Illinois drive starts at 10:04

- 1-10 ILL25 #9 A.Sitkowski pass complete to #2 C.Brown for 4 yards to the ILL29 (#3 A.Johnson; #13 H.Stewart).
- #2 C.Brown rush for 2 yards gain to the ILL31 (#10 B.Smiley III). ILL29 2-6
- 3-4 ILL31 #9 A.Sitkowski pass incomplete to #14 C.Washington.
- #14 B.Hayes punt 53 yards to the UVA16 #4 B.Kemp return 5 yards to the UVA21 (#7 K.Smith; #42 M.Marchese). ILL31

3 plays, 6 yards, 01:39

- Virginia drive starts at 08:25 1-10 UVA21 #5 B.Armstrong pass complete to #99 K.Thompson for 23 yards to the UVA44 (#24 P.Hudson; #30 S.Brown), 1ST DOWN. R8
- 1-10 UVA44 #7 M.Hollins rush for 14 yards gain to the ILL42 (#4 D.Smith; #25 K.Joseph), 1ST DOWN.
- #11 I.Armstead rush for 3 yards loss to the ILL45 (#6 T.Adams). 1-10 ILL42
- #5 B.Armstrong pass complete to #2 R.Henry for 7 yards to the ILL38 (#31 D.Witherspoon). #11 I.Armstead rush for 5 yards gain to the ILL33 (#99 O.Carney, Jr.). 2-13 ILL45
- 3-6 ILL38
- #21 W.Taulapapa rush for 2 yards gain to the ILL31 (#35 J.Hansen; #99 O.Carney, Jr.), 1ST DOWN. ILL33 4-1
- 1-10 ILL31 #5 B.Armstrong pass incomplete to #2 R.Henry broken up by #25 K.Joseph.
- #7 M.Hollins rush for 2 yards gain to the ILL29 (#93 C.Avery). 2-10 ILL31
- ILL29 #5 B.Armstrong pass incomplete to #99 K.Thompson broken up by #21 J.Martin. 3-8
- ILL29 #66 J.Duenkel field goal attempt from 46 yards NO GOOD, clock 03:50. 4-8

Illinois drive starts at 03:50

- #0 J.McCray rush for 2 yards gain to the ILL31 (#29 J.Blount; #45 N.Malani). 1-10 ILL29
- #9 A.Sitkowski pass complete to #87 D.Barker for 7 yards to the ILL38 (#8 D.Bratton), out of bounds. 2-8 ILL31
- ILL38 #0 J.McCray rush for 9 yards gain to the ILL47 (#2 D.Cross; #14 A.Clary), 1ST DOWN. 3-1
- 1-10 ILL47 #9 A.Sitkowski pass complete to #2 C.Brown for 2 yards loss to the ILL45 (#14 A.Clary; #3 A.Johnson).
- 2-12 ILL45 #9 A.Sitkowski pass incomplete to #14 C.Washington broken up by #3 A.Johnson.
- #9 A.Sitkowski pass incomplete to #86 D.Navarro. 3-12 ILL45
- 4-12 ILL45 #14 B.Hayes punt 26 yards to the UVA29, out of bounds.

Virginia drive starts at 01:00

6 plays, 16 yards, 02:50

10 plays, 50 yards, 04:35

- 1-10 UVA29 #5 B.Armstrong pass incomplete to #7 M.Hollins broken up by #44 T.Barnes.
- 2-10 UVA29 #5 B.Armstrong pass incomplete to #32 R.Walker Jr..
- 3-10 UVA29 #5 B.Armstrong pass incomplete to #2 R.Henry
- 4-10 UVA29 PENALTY UVA False Start 5 yards from UVA29 to UVA24. NO PLAY.
- 4-15 UVA24 #16 J.Finn punt 48 yards to the ILL28.

3 plays, -5 yards, 00:32

Illinois drive starts at 00:28

1-10 ILL28 #2 C.Brown rush for 3 yards gain to the ILL31 (#4 E.Brown).

		Time		1st D	owns		Conve	ersions			
Summary	Score	Poss	R	Р	X	Т	3rd	4td	Rushing	Passing	Penalties
Illinois	0	07:00	1	0	0	1	1-4	0-0	5-15	5-8-0-18	0-0
Virginia	14	08:00	3	6	0	9	0-3	1-1	7-39	7-13-0-171	2-10



Tackles

Derrick Smith

Jake Hansen

Kerby Joseph

Devon Witherspoon

Qtr Time Scoring Play

UA-A

1-1

2-0

1-1

0-2

Total

2

2

2

2

Sacks

0.0

0.0

0.0

0.0

13:44 UVA - #0 J.Woods 32 yd pass from #5 B.Armstrong (#66 J.Duenkel kick), 4-75, 01:16

1st 10:04 UVA - #3 D.Wicks 28 yd pass from #5 B.Armstrong (#66 J.Duenkel kick), 4-80, 01:37

TFL

0.0

0.0

0.0

0.0

Tackles

Anthony Johnson

Antonio Clary

Joey Blount

Ben Smiley III

UA-A

0-2

0-2

1-1

1-0

Total

2

2

2

1

Date: Sep 11, 2021 Site: Charlottesville, Virginia Stadium: Scott Stadium Attendance: 36036

TFL

0.5

0.5

1.0

0.0

V-H

0-7

0-14

Sacks

0.0

0.0

0.0

0.0

FIRST QUARTER								ILL UVA	
Score								0 14	
FIRST DOWNS								1 9	
RUSHES-YARDS (NI	ET)							5-15 7-39	
PASSING YDS (NET)							18 171	
Passes Cmp-Att-Int								5-8-0 7-13-0)
TOTAL OFFENSE P	LAYS-YA	RDS						13-33 20-210)
Fumble Returns-Yard	s							0-0 0-0	
Punt Returns-Yards								0-0 2-6	
Kickoff Returns-Yards	3							0-0 0-0	
Interception Returns-	Yards							0-0 0-0	
Punts (Number-Avg)								3-42.3 1-48.0)
Fumbles-Lost								0-0 0-0	
Penalties-Yards								0-0 2-10	
Possession Time								07:00 08:00	
Third-Down Conversion	ons							1 of 4 0 of 3	,
Fourth-Down Convers	ions							0 of 0 1 of 1	
Red-Zone Scores-Cha	ances							0-0 0-0	
		ILLIN	OIS					VIRGINIA	
Rushing	No.	Gain	Loss	Net	TD	Lg	Avg	Rushing No. Gain Loss Net TD	Lg
Josh McCray	2	11	0	11	0	9	5.5	Brennan Armstrong 1 17 0 17 0	17
Chase Brown	2	5	0	5	0	3	2.5	Mike Hollins 2 16 0 16 0	14
Reggie Love III	1	0	1	-1	0	0	-1.0	Iraken Armstead 2 5 3 2 0	5
								Devin Darrington 1 2 0 2 0	2
Passing	C-A-I			TD	Long	9	Sack	Passing C-A-I Yds TD Long	J
Artur Sitkowski	5-8-0	1	8	0	10		0	Brennan Armstrong 7-13-0 171 2 39	
Receiving	TAR	No.	Yards			TD	Long	<u> </u>	ΓD
Chase Brown	3	3	12	2	3	0	10		1
Daniel Barker	1	1	7	1	0	0	7	Ra'Shaun Henry 5 2 46 9	0
Isaiah Williams	1	1	-1	(0	0		1
Casey Washington	2	0	0	()	0	0	Keytaon Thompson 2 1 23 9	0
Punting	No.	Yds	Avg	Loi	ng	In20	ТВ	Punting No. Yds Avg Long	In20
Blake Hayes	3	127	42.3	50	3	0	0	Jacob Finn 1 48 48.0 48	0
Punt Returns	No.		Yards		TD	L	.ong	Punt Returns No. Yards TD	
						-		Billy Kemp 2 6 0	



R10

R12

R13

P16

P17

P5

2nd Quarter

2-7	ILL31	#9 A.Sitkowski pass complete to #82 L.Ford for 4 yards to the ILL35 (#6 N.Jackson).	
3-3	ILL35	#9 A.Sitkowski pass complete to #1 I.Williams for 8 yards to the ILL43 (#13 H.Stewart), 1ST DOWN.	P2
1-10	ILL43	#0 J.McCray rush for 6 yards gain to the ILL49 (#1 N.Grant; #6 N.Jackson).	
2-4	ILL49	#0 J.McCray rush for 1 yard gain to the ILL50 (#4 E.Brown; #6 N.Jackson).	
3-3	ILL50	#9 A.Sitkowski pass complete to #2 C.Brown for 16 yards to the UVA34 (#23 F.Cypress II), 1ST DOWN.	P3
1-10	UVA34	#2 C.Brown rush for 1 yard gain to the UVA33 (#7 N.Taylor; #91 M.Alonso).	
2-9	UVA33	#9 A.Sitkowski pass complete to #6 D.Spann for 33 yards to the UVA00 TOUCHDOWN, clock 11:09, 1ST DOWN.	P4
	UVA03	#17 J.McCourt kick attempt good.	

Illinois 7, Virginia 14.

8 plays, 72 yards, 04:19

#17 J.McCourt kickoff 65 yards to the UVA00, Touchback.

Virginia drive starts at 11:09

- 1-10 UVA25 #5 B.Armstrong pass complete to #7 M.Hollins for 7 yards to the UVA32 (#4 D.Smith; #25 K.Joseph).
- 2-3 UVA32 #5 B.Armstrong rush for 2 yards gain to the UVA34 (#33 E.Holmes; #94 J.Newton).
- 3-1 UVA34 #99 K.Thompson rush for 1 yard gain to the UVA35 (#33 E.Holmes), 1ST DOWN.
- 1-10 UVA35 #5 B.Armstrong pass compléte to #99 K.Thompson for 21 yards to the ILL44 (#21 J.Martin), 1ST DOWN, PENALTY ILL P11 Holding declined.
- 1-10 ILL44 #99 K.Thompson rush for 11 yards gain to the ILL33 (#25 K.Joseph), 1ST DOWN.
- 1-10 ILL33 #26 D.Darrington rush for 18 yards gain to the ILL15 (#21 J.Martin), 1ST DOWN.
- 1-10 ILL15 #5 B.Armstrong pass incomplete to #3 D.Wicks broken up by #31 D.Witherspoon.
- 2-10 ILL15 #99 K.Thompson rush for 4 yards gain to the ILL11 (#4 D.Smith).
- 3-6 ILL11 #5 B.Armstrong pass complete to #99 K.Thompson for 2 yards to the ILL09 (#44 T.Barnes).
- 4-4 ILL09 PENALTY UVA False Start (#52 J.Bissinger) 5 yards from ILL09 to ILL14. NO PLAY.
- 4-9 ILL14 #66 J.Duenkel field goal attempt from 31 yards NO GOOD, clock 06:14.

 10 plays, 61 yards, 04:55

Illinois drive starts at 06:14

- 1-10 ILL20 #9 A.Sitkowski pass complete to #3 J.Norwood for 4 yards to the ILL24 (#7 N.Taylor; #2 D.Cross).
- 2-6 ILL24 #2 C.Brown rush for 2 yards gain to the ILL26 (#14 A.Clary; #45 N.Malani).
- 3-4 ILL26 #9 A.Sitkowski rush for 3 yards gain to the ILL29 (#6 N.Jackson; #91 M.Alonso).
- 4-1 ILL29 #14 B.Hayes punt 38 yards to the UVA33 fair catch by #4 B.Kemp at UVA33 PENALTY ILL Illegal Formation 5 yards from UVA33 to UVA38.

3 plays, 4 yards, 02:16

Virginia drive starts at 03:58

- 1-10 UVA38 #5 B.Armstrong rush for 6 yards gain to the UVA44 (#31 D.Witherspoon).
- 2-4 UVA44 #5 B.Armstrong pass complete to #4 B.Kemp for 14 yards to the ILL42 (#93 C.Avery), 1ST DOWN.
 P14
 1-10 ILL42 #5 B.Armstrong pass complete to #4 B.Kemp for 12 yards to the ILL30, out of bounds, 1ST DOWN.
 P15
- 1-10 ILL30 #5 B.Armstrong pass complete to #0 J.Woods for 18 yards to the ILL12 (#21 J.Martin), 1ST DOWN.
- 1-10 ILL12 #5 B.Armstrong rush for 1 yard loss to the ILL13 (#31 D.Witherspoon).
- 2-11 ILL13 #5 B.Armstrong rush for 7 yards gain to the ILL06 (#25 K.Joseph), out of bounds.
- 3-4 ILL06 #5 B.Armstrong pass complete to #3 D.Wicks for 6 yards to the ILL00 TOUCHDOWN, clock 01:17, 1ST DOWN.
 - ILL03 #66 J.Duenkel kick attempt good.

Illinois 7, Virginia 21.

7 plays, 62 yards, 02:41

#66 J.Duenkel kickoff 65 yards to the ILL00, Touchback.

Illinois drive starts at 01:17

- 1-10 ILL25 #9 A.Sitkowski rush for 7 yards gain to the ILL32, End Of Play.
- 2-3 ILL32 #9 A.Sitkowski pass complete to #86 D.Navarro for 6 yards to the ILL38 (#3 A.Johnson), 1ST DOWN.
- 1-10 ILL38 #9 A.Sitkowski pass complete to #86 D.Navarro for 5 yards to the ILL43 (#6 N.Jackson).

(00:41) Timeout by ILL.

- 2-5 ILL43 #9 A.Sitkowski sacked for loss of 1 yard to the ILL42 (#13 H.Stewart).
- 3-6 ILL42 #9 A.Sitkowski sacked for loss of 7 yards to the ILL35 (#7 N.Taylor).

5 plays, 10 yards, 01:17

		Time		1st D	owns		Conve	rsions			
Summary	Score	Poss	R	Р	Χ	Т	3rd	4td	Rushing	Passing	Penalties
Illinois	7	07:24	0	4	0	4	2-4	0-0	8-12	7-7-0-76	1-5
Virginia	7	07:36	3	5	0	8	2-3	0-0	8-48	7-8-0-80	1-5





SECOND QUARTER	ILL	UVA
Score	7	7
FIRST DOWNS	4	8
RUSHES-YARDS (NET)	8-12	8-48
PASSING YDS (NET)	76	80
Passes Cmp-Att-Int	7-7-0	7-8-0
TOTAL OFFENSE PLAYS-YARDS	15-88	16-128
Fumble Returns-Yards	0-0	0-0
Punt Returns-Yards	0-0	0-0
Kickoff Returns-Yards	0-0	0-0
Interception Returns-Yards	0-0	0-0
Punts (Number-Avg)	1-38.0	0-0.0
Fumbles-Lost	0-0	0-0
Penalties-Yards	1-5	1-5
Possession Time	07:24	07:36
Third-Down Conversions	2 of 4	2 of 3
Fourth-Down Conversions	0 of 0	0 of 0
Red-Zone Scores-Chances	0-0	1-2

		ILLIN	OIS				
Rushing	No.	Gain	Loss	Net	TD	Lg	Avg
Josh McCray	2	7	0	7	0	6	3.5
Chase Brown	2	3	0	3	0	2	1.5
Artur Sitkowski	4	10	8	2	0	7	0.5
Passing	C-A-I	Υ	ds	TD	Long		Sack
Artur Sitkowski	7-7-0	7	76	1	33		2
Receiving	TAR	No.	Yards	s YA	C 1	D	Long
D 11	2	2	4.4				
Donny Navarro	2	2	11	2		0	6
Donny Navarro Deuce Spann	1	1	33	0		0 1	6 33
•				_		-	
Deuce Spann	1	1	33	0	6	1	33
Deuce Spann Chase Brown	1	1	33 16	0	6	1	33 16
Deuce Spann Chase Brown Isaiah Williams	1 1 1	1 1 1	33 16 8	0 16 4	S g	1 0 0	33 16 8

віаке науеs	1	38 38.0		38	0 0
Punt Returns	No.	Y	ards	TD	Long
Kick Returns	No.	Υ	Yards TD		Long
Tackles	UA-A		Total	Sacks	TFL
Jartavius Martin	3-0		3	0.0	0.0
Kerby Joseph	2-1		3	0.0	0.0
Derrick Smith	1-1		2	0.0	0.0
Devon Witherspoon	2-0		2	0.0	1.0
Qtr Time Scoring Pla	y				

2nd	11:09	ILL - #6 D.Spann 33 yd pass from #9 A.Sitkowski (#17 J.McCourt kick), 8-72, 04:19
2nd	01:17	UVA - #3 D.Wicks 6 vd pass from #5 B.Armstrong (#66 J.Duenkel kick), 7-62, 02:41

		VIRG	INIA				
Rushing	No.	Gain	Loss	Net	TD	Lg	Avg
Devin Darrington	1	18	0	18	0	18	18.0
Keytaon Thompson	3	16	0	16	0	11	5.3
Brennan Armstrong	4	15	1	14	0	7	3.5
Passing	C-A-I	,	Yds	TD	Long		Sack
Brennan Armstrong	7-8-0		80	1	21		0
Receiving	TAR	No.	Yards	s YA	.C 1	ΓD	Long
Billy Kemp	2	2	26	18	3	0	14
Keytaon Thompson	2	2	23	14	1	0	21
Jelani Woods	1	1	18	6		0	18
Mike Hollins	1	1	7	2		0	7
Punting	No.	Yds	Avg	Lon	g	ln20	ТВ

Punt Returns	No.	Yards	TD	Long
Kick Returns	No.	Yards	TD	Long
Tackles	UA-A	Total	Sacks	TFL
Nick Jackson	2-3	5	0.0	0.0
Noah Taylor	1-2	3	1.0	1.0
Hunter Stewart	2-0	2	1.0	1.0
Mandy Alonso	0-2	2	0.0	0.0
				V-H

7-0 7-7



R7

R9

P20

R22

R10

3rd Quarter

#66 J.Duenkel kickoff 65 yards to the ILL00, Touchback.

1-10 ILL25 #9 A.Sitkowski pass complete to #1 I.Williams for 14 yards to the ILL39 (#8 D.Bratton; #7 N.Taylor), 1ST DOWN. P6 1-10 ILL39 #3 J.Norwood rush for 8 yards gain to the ILL47 (#14 A.Clary), out of bounds.

2-2 ILL47 #3 J.Norwood rush for 17 yards gain to the UVA36 (#14 A.Clary), 1ST DOWN.

1-10 UVA36 #9 A.Sitkowski pass incomplete to #1 I.Williams PENALTY UVA Pass Interference (#3 A.Johnson) 15 yards from UVA36 to X8 UVA21, 1ST DOWN. NO PLAY.

1-10 UVA21 #2 C.Brown rush for 21 yards gain to the UVA00 TOUCHDOWN, clock 12:59, 1ST DOWN.

UVA03 #17 J.McCourt kick attempt good.

Illinois 14, Virginia 21.

4 plays, 75 yards, 02:01

#17 J.McCourt kickoff 65 yards to the UVA00, Touchback.

Virginia drive starts at 12:59

1-10 UVA25 #21 W.Taulapapa rush for 3 yards gain to the UVA28 (#99 O.Carney, Jr.).

UVA28 #5 B.Armstrong pass complete to #17 D.Starling for 3 yards to the UVA31 fumbled by #17 D.Starling at UVA31 forced by 2-7 #35 J.Hansen, out of bounds.

UVA31 #5 B.Armstrong pass incomplete to #2 R.Henry PENALTY ILL Offside (#92 I.Gay) 5 yards from UVA31 to UVA36, 1ST X18 3-4 DOWN. NO PLAY. P19

1-10 UVA36 #3 D.Wicks pass complete to #5 B.Armstrong for 18 yards to the ILL46 (#45 K.Tolson), 1ST DOWN.

1-10 ILL46 #5 B.Armstrong pass complete to #0 J.Woods for 13 yards to the ILL33 (#4 D.Smith), 1ST DOWN.

1-10 ILL33 #99 K.Thompson pass incomplete to #0 J.Woods broken up by #6 T.Adams.

2-10 ILL33 #5 B.Armstrong pass incomplete to #2 R.Henry broken up by #6 T.Adams PENALTY ILL Pass Interference (#6 T.Adams) 15 X21 yards from ILL33 to ILL18, 1ST DOWN. NO PLAY.

1-10 ILL18 #21 W.Taulapapa rush for 2 yards gain to the ILL16 (#49 S.Coleman).

#21 W.Taulapapa rush for 11 yards gain to the ILL05 (#25 K.Joseph), 1ST DOWN. 2-8 ILL16

#21 W.Taulapapa rush for 3 yards gain to the ILL02 (#46 A.McEachern; #35 J.Hansen). 1-G ILL05

ILL02 #5 B.Armstrong pass complete to #4 B.Kemp for 2 yards to the ILL00 TOUCHDOWN, clock 09:04. 2-G

#66 J.Duenkel kick attempt good.

Illinois 14, Virginia 28.

9 plays, 75 yards, 03:55

#66 J.Duenkel kickoff 65 yards to the ILL00, Touchback.

Illinois drive starts at 09:04

1-10 ILL25 #9 A.Sitkowski pass incomplete QB hurried by #6 N.Jackson.

2-10 ILL25 #9 A.Sitkowski pass complete to #1 I.Williams for 2 yards to the ILL27 (#29 J.Blount).

#9 A.Sitkowski pass incomplete to #87 D.Barker broken up by #7 N.Taylor. ILL27 3-8

4-8 ILL27 #14 B.Hayes punt 47 yards to the UVA26 fair catch by #4 B.Kemp at UVA26.

Virginia drive starts at 07:56

3 plays, 2 yards, 01:08

	#5 B.Armstrong pass com		

UVA35 #5 B.Armstrong pass complete to #7 M.Hollins for 4 yards to the UVA39 (#46 A.McEachern), 1ST DOWN. P23 1-10 UVA39 #5 B.Armstrong pass complete to #99 K.Thompson for 13 yards to the ILL48 (#25 K.Joseph), 1ST DOWN. P24

#26 D.Darrington rush for 2 yards gain to the ILL46 (#45 K.Tolson; #99 O.Carney, Jr.). 1-10 ILL48

#5 B.Armstrong pass complete to #11 I.Armstead for 0 yards to the ILL46 (#10 T.Nicholson). 2-8 ILL46

ILL46 #5 B.Armstrong pass complete to #4 B.Kemp for 10 yards to the ILL36 (#31 D.Witherspoon), 1ST DOWN. 3-8

P25 #5 B.Armstrong pass complete to #2 R.Henry for 28 yards to the ILL08 (#21 J.Martin), out of bounds, 1ST DOWN. 1-10 ILL36 P₂₆

1-G ILL08 #5 B.Armstrong pass incomplete to #3 D.Wicks.

#99 K.Thompson rush for 8 yards gain to the ILL00 TOUCHDOWN, clock 04:06. 2-G ILL08

ILL03 #66 J.Duenkel kick attempt good.

Illinois 14, Virginia 35

9 plays, 74 yards, 03:50

#66 J.Duenkel kickoff 65 yards to the ILL00, Touchback. Illinois drive starts at 04:06

1-10 ILL25 #0 J.McCray rush for 6 yards gain to the ILL31 (#29 J.Blount).

#0 J.McCray rush for 3 yards gain to the ILL34 (#29 J.Blount). ILL31 2-4

(02:28) Timeout by ILL. 1-10 ILL35

#2 C.Brown rush for 7 yards gain to the ILL42 (#29 J.Blount), out of bounds.

PENALTY ILL Personal Foul (#2 C.Brown) 15 yards from ILL42 to ILL27. NO PLAY. 2-3 ILL42

#9 A.Sitkowski rush for 1 yard gain to the ILL35 (#56 M.Diatta), 1ST DOWN.

2-18 ILL27 #3 J.Norwood rush for 7 yards gain to the ILL34 (#14 A.Clary).

3-11 ILL34 #9 A.Sitkowski sacked for loss of 7 yards to the ILL27 (#7 N.Taylor).

4-18 ILL27 #14 B.Hayes punt 44 yards to the UVA29 #4 B.Kemp return 3 yards to the UVA32 (#7 K.Smith), out of bounds.

Virginia drive starts at 00:49

3-1

ILL34

1-10 UVA32 #21 W.Taulapapa rush for 2 yards gain to the UVA34 (#45 K.Tolson).

UVA34 #5 B.Armstrong pass complete to #3 D.Wicks for 35 yards to the ILL31 (#31 D.Witherspoon), out of bounds, 1ST DOWN. P27

6 plays, 2 yards, 03:17

		Time		1st D	owns		Conve	ersions			
Summary	Score	Poss	R	Р	X	Т	3rd	4td	Rushing	Passing	Penalties
Illinois	7	06:26	3	1	1	5	1-3	0-0	9-63	2-4-0-16	3-35
Virginia	14	07:45	1	7	2	10	1-1	0-0	7-31	11-13-0-135	1-15



THIRD QUARTER	ILL	UVA
Score	7	14
FIRST DOWNS	5	10
RUSHES-YARDS (NET)	9-63	7-31
PASSING YDS (NET)	16	135
Passes Cmp-Att-Int	2-4-0	11-13-0
TOTAL OFFENSE PLAYS-YARDS	13-79	20-166
Fumble Returns-Yards	0-0	0-0
Punt Returns-Yards	0-0	1-3
Kickoff Returns-Yards	0-0	0-0
Interception Returns-Yards	0-0	0-0
Punts (Number-Avg)	2-45.5	0-0.0
Fumbles-Lost	0-0	1-0
Penalties-Yards	3-35	1-15
Possession Time	06:26	07:45
Third-Down Conversions	1 of 3	1 of 1
Fourth-Down Conversions	0 of 0	0 of 0
Red-Zone Scores-Chances	0-0	2-2
II I INOIS	VIDGINIA	

ILLINOIS								
Rushing	No.	Gain	Loss	Net	TD	Lg	Avg	
Jakari Norwood	3	32	0	32	0	17	10.7	
Chase Brown	2	28	0	28	1	21	14.0	
Josh McCray	2	9	0	9	0	6	4.5	
Artur Sitkowski	2	1	7	-6	0	1	-3.0	
Passing	C-A-I	1	Yds	TD	Long		Sack	
Artur Sitkowski	2-4-0		16	0	14		1	

Receiving	TAR	No.	Yards	YAC	TD	Long
Isaiah Williams	2	2	16	22	0	14
Daniel Barker	1	0	0	0	0	0

Punting	No.	Yds	Avg	Long	In20	ТВ
Blake Hayes	2	91	45.5	47	0	0
Punt Returns	No.		Yards	TD	Lo	na

Kick Returns	No.	Yards	TD	Long
Tackles	UA-A	Total	Sacks	TFL
Khalan Tolson	2-1	3	0.0	0.0
Alec McEachern	1-1	2	0.0	0.0
Devon Witherspoon	2-0	2	0.0	0.0
Jartavius Martin	2-0	2	0.0	0.0
Otr Time Scoring P	lav			

VIRGINIA												
Rushing	No.	Gain	Loss	Net	TD	Lg	Avg					
Wayne Taulapapa	5	21	0	21	0	11	4.2					
Keytaon Thompson	1	8	0	8	1	8	8.0					
Devin Darrington	1	2	0	2	0	2	2.0					

Passing	C-A	-l	Yds	TD	Long	Sack
Brennan Armstrong	10-11	1-0	117	1	35	0
Dontayvion Wicks	1-1-	0	18	0	18	0
Receiving	TAR	No.	Yards	YAC	; TD	Long
Keytaon Thompson	2	2	22	2	0	13
Billy Kemp	2	2	12	8	1	10
Dontayvion Wicks	2	1	35	3	0	35
Ra'Shaun Henry	1	1	28	3	0	28
Punting	No.	Yds	Avg	Long	In20	ТВ

Punt Returns	No.	Yards	TD	Long
Billy Kemp	1	3	0	3
Kick Returns	No.	Yards	TD	Long
Tackles	UA-A	Total	Sacks	TFL
Joey Blount	4-0	4	0.0	0.0
Antonio Clary	3-0	3	0.0	0.0
Noah Taylor	1-1	2	1.0	1.0
Darrius Bratton	0-1	1	0.0	0.0
				V-H

3rd 12	2:59 ILL - #2 C.Brown 21 yd rush (#	17 J.McCourt kick), 4-75, 02:01
3rd 09	9:04 LIVA - #4 B Kemp 2 vd pass f	rom #5 B Armstrong (#66 J Duenkel kick) 9-75 03:55

³rd 04:06 UVA - #99 K.Thompson 8 yd rush (#66 J.Duenkel kick), 9-74, 03:50

7-7 7-14

7-0



4th Quarter

#5 B.Armstrong pass complete to #4 B.Kemp for 6 yards to the ILL25 (#31 D.Witherspoon). 1-10 11131 ILL25 #21 W.Taulapapa rush for 1 yard gain to the ILL24 fumbled by #21 W.Taulapapa at ILL23 forced by #35 J.Hansen recovered by ILL #35 J.Hansen at ILL24, End Of Play. 4 plays, 44 yards, 00:43 Illinois drive starts at 14:17 #9 A.Sitkowski pass complete to #1 I.Williams for 18 yards to the ILL42 (#8 D.Bratton), out of bounds, 1ST DOWN. P11 1-10 ILL24 1-10 ILL42 #9 A.Sitkowski pass complete to #14 C.Washington for 10 yards to the UVA48 (#3 A.Johnson), out of bounds, 1ST DOWN. P12 1-10 UVA48 #9 A.Sitkowski pass incomplete to #14 C.Washington. 2-10 UVA48 #9 A.Sitkowski rush for 6 yards gain to the UVA42, End Of Play. UVA42 #9 A.Sitkowski pass complete to #87 D.Barker for 4 yards to the UVA38 (#7 N.Taylor), 1ST DOWN. 3-4 P13 1-10 UVA38 #9 A.Sitkowski pass complete to #14 C.Washington for 2 yards to the UVA36 (#6 N.Jackson; #3 A.Johnson). 2-8 UVA36 #9 A.Sitkowski pass incomplete to #14 C.Washington broken up by #1 N.Grant. 3-8 UVA36 PENALTY UVA Personal Foul (#94 A.Faumui) 15 yards from UVA36 to UVA21, 1ST DOWN. NO PLAY. X14 #9 A.Sitkowski pass incomplete to #14 C.Washington broken up by #1 N.Grant. 1-10 UVA21 2-10 UVA21 #9 A.Sitkowski pass incomplete to #86 D.Navarro broken up by #3 A.Johnson. 3-10 UVA21 #9 A.Sitkowski pass complete to #87 D.Barker for 11 yards to the UVA10 (#3 A.Johnson), out of bounds PENALTY ILL Pass Interference (#14 C.Washington) 15 yards from UVA21 to UVA36. NO PLAY. 3-25 UVA36 #9 A.Sitkowski pass complete to #87 D.Barker for 5 yards to the UVA31 (#7 N.Taylor). 4-20 UVA31 #9 A.Sitkowski pass incomplete to #1 I.Williams QB hurried by #94 A.Faumui. 11 plays, 45 yards, 03:37 Virginia drive starts at 10:40 1-10 UVA31 #21 W.Taulapapa rush for 9 yards gain to the UVA40 (#44 T.Barnes; #20 T.Strain). UVA40 #5 B.Armstrong pass complete to #0 J.Woods for 28 yards to the ILL32 (#45 K.Tolson), 1ST DOWN. P28 2-1 1-10 ILL32 #5 B.Armstrong pass intercepted by #25 K.Joseph at ILL01, End Of Play. 3 plays, 37 yards, 01:10 Illinois drive starts at 09:30 1-10 ILL01 #2 C.Brown rush for 5 yards gain to the ILL06 (#29 J.Blount; #14 A.Clary). 2-5 II I 06 #9 A.Sitkowski pass incomplete. #9 A.Sitkowski pass incomplete to #1 I.Williams broken up by #2 D.Cross. 3-5 ILL06 4-5 ILL06 #14 B.Hayes punt 44 yards to the ILL50 #4 B.Kemp return 4 yards to the ILL46 (#7 K.Smith), out of bounds. 3 plays, 5 yards, 00:44 Virginia drive starts at 08:46 1-10 ILL46 #7 M.Hollins rush for 5 yards gain to the ILL41 (#4 D.Smith). 2-5 ILL41 PENALTY ILL Personal Foul (#92 I.Gay) 15 yards from ILL41 to ILL26, 1ST DOWN. NO PLAY. X29 #5 B.Armstrong pass intercepted by #21 J.Martin at ILL09 #21 J.Martin return 13 yards to the ILL22 (#7 M.Hollins) 1-10 ILL26 X30 PENALTY ILL Pass Interference (#31 D.Witherspoon) 15 yards from ILL26 to ILL11, 1ST DOWN. NO PLAY. #7 M.Hollins rush for 1 yard gain to the ILL10 (#94 J.Newton). 1-10 ILL11 ILL10 PENALTY ILL Personal Foul (#44 T.Barnes) 5 yards from ILL10 to ILL05, 1ST DOWN. NO PLAY. X31 2-9 1-G ILL05 #21 W.Taulapapa rush for 1 yard gain to the ILL04 (#96 R.Perry). #21 W.Taulapapa rush for 1 yard gain to the ILL03 (#96 R.Perry). 2-G II I 04 3-G ILL03 #5 B.Armstrong pass complete to #21 W.Taulapapa for 3 yards to the ILL00 TOUCHDOWN, clock 06:02. #66 J.Duenkel kick attempt good. ILL03 Illinois 14, Virginia 42. 5 plays, 46 yards, 02:44 #66 J.Duenkel kickoff 64 yards to the ILL01 fair catch by #86 D.Navarro at ILL01. Illinois drive starts at 06:02 1-10 ILL25 #0 J.McCray rush for 6 yards gain to the ILL31 (#91 M.Alonso). #9 A.Sitkowski pass complete to #11 C.Sandy for 7 yards to the ILL38 (#9 C.King), 1ST DOWN.
#9 A.Sitkowski pass incomplete to #7 B.Hightower PENALTY UVA Pass Interference (#3 A.Johnson) 4 yards from ILL38 to 2-4 ILL31 P15 1-10 ILL38 X16 ILL42, 1ST DOWN. NO PLAY. P17 1-10 ILL42 #9 A.Sitkowski pass complete to #13 P.Bryant for 17 yards to the UVA41, out of bounds, 1ST DOWN. 1-10 UVA41 #9 A.Sitkowski pass incomplete to #11 C.Sandy QB hurried by #56 M.Diatta. 2-10 UVA41 #9 A.Sitkowski pass incomplete to #13 P.Bryant. 3-10 UVA41 #9 A.Sitkowski pass intercepted by #3 A.Johnson at UVA26, End Of Play. 6 plays, 34 yards, 01:20 Virginia drive starts at 04:42 1-10 UVA26 #11 I.Armstead rush for 6 yards loss to the UVA20 (#21 J.Martin; #35 J.Hansen). 2-16 UVA20 #11 I.Armstead rush for 1 yard loss to the UVA19 (#33 E.Holmes)

- 3-17 UVA19 #11 I.Armstead pass incomplete to #44 S.Wood Jr. PENALTY UVA Holding declined.
- 4-17 UVA19 #16 J.Finn punt 44 yards to the ILL37 #86 D.Navarro return 14 yards to the UVA49 (#5 C.Chalmers) PENALTY UVA Holding (#15 P.Jones) 10 yards from UVA49 to UVA39.

3 plays, -7 yards, 01:37

1 plays, 6 yards, 00:06

Illinois drive starts at 03:05

1-10 UVA39 #22 C.Hayden rush for 6 yards gain to the UVA33 fumbled by #22 C.Hayden at UVA33 forced by #1 N.Grant recovered by UVA #33 W.Weeks at UVA33, End Of Play.

Virginia drive starts at 02:59

- 1-10 UVA33 #26 D.Darrington rush for 2 yards gain to the UVA35 (#21 J.Martin).
- 2-8 UVA35 #32 R.Walker Jr. rush for 4 yards gain to the UVA39 (#35 J.Hansen).
- UVA39 #16 J.Woolfolk pass incomplete to #80 L.Wentz.
- UVA39 #16 J.Finn punt 48 yards to the ILL13 #86 D.Navarro return 8 yards to the ILL21 (#21 W.Taulapapa), out of bounds. 3 plays, 6 yards, 01:28

Illinois drive starts at 01:31

1-10 ILL21 #3 J.Norwood rush for 3 yards gain to the ILL24 (#56 M.Diatta).



2-7	ILL24	#9 A.Sitkowski	pass incomplete	e to #4 K.Thompson.
-----	-------	----------------	-----------------	---------------------

3-7 ILL24 #9 A.Sitkowski pass incomplete to #14 C.Washington PENALTY UVA Pass Interference (#22 E.Gaines) 15 yards from ILL24 X18 to ILL39, 1ST DOWN. NO PLAY.

1-10 ILL39 #9 A.Sitkowski pass complete to #23 R.Love III for 5 yards to the ILL44 (#22 E.Gaines).

2-5 ILL44 #9 A.Sitkowski pass incomplete to #14 C.Washington broken up by #22 E.Gaines.

3-5 ILL44 #9 A.Sitkowski pass complete to #19 D.Campbell for 12 yards to the UVA44 (#22 E.Gaines), 1ST DOWN. P19
1-10 UVA44 #9 A.Sitkowski pass complete to #19 D.Campbell for 31 yards to the UVA13 (#1 N.Grant), 1ST DOWN. P20

1-10 UVA13 #9 A.Sitkowski pass incomplete to #23 R.Love III.

2-10 UVA13 #9 A.Sitkowski pass incomplete to #11 C.Sandy QB hurried by #10 B.Smiley III.

3-10 UVA13 #9 A.Sitkowski pass incomplete to #8 J.Armstrong.

4-10 UVA13 #9 A.Sitkowski pass incomplete to #1 I.Williams.

10 plays, 66 yards, 01:15

Virginia drive starts at 00:16

1-10 UVA13 Virginia rush for 2 yards loss to the UVA11, End Of Play.

1 plays, -2 yards, 00:16

		Time		1st D	owns		Conve	rsions			
Summary	Score	Poss	R	Р	X	Т	3rd	4td	Rushing	Passing	Penalties
Illinois	0	07:02	0	7	3	10	2-6	0-2	5-26	10-26-1-111	4-50
Virginia	7	07:58	0	1	3	4	1-3	0-0	11-15	3-6-1-37	4-44



FOURTH QUARTER	ILL	UVA
Score	0	7
FIRST DOWNS	10	4
RUSHES-YARDS (NET)	5-26	11-15
PASSING YDS (NET)	111	37
Passes Cmp-Att-Int	10-26-1	3-6-1
TOTAL OFFENSE PLAYS-YARDS	31-137	17-52
Fumble Returns-Yards	0-0	0-0
Punt Returns-Yards	2-22	1-4
Kickoff Returns-Yards	0-0	0-0
Interception Returns-Yards	1-0	1-0
Punts (Number-Avg)	1-44.0	2-46.0
Fumbles-Lost	1-1	1-1
Penalties-Yards	4-50	4-44
Possession Time	07:02	07:58
Third-Down Conversions	2 of 6	1 of 3
Fourth-Down Conversions	0 of 2	0 of 0
Red-Zone Scores-Chances	0-1	1-1
ILLINOIS	VIRGINIA	

ILLINOIS								VIRG	AINIA						
Rushing	No.	Gain	Loss	Net	TD	Lg	Avg	Rushing	No.	Gain	Loss	Ne	t TC) Lg	4
Artur Sitkowski	1	6	0	6	0	6	6.0	Wayne Taulapapa	4	12	0	12	2 0	9	
Josh McCray	1	6	0	6	0	6	6.0	Mike Hollins	2	6	0	6	0	5	
Chase Hayden	1	6	0	6	0	6	6.0	Ronnie Walker Jr.	1	4	0	4	0	4	
Chase Brown	1	5	0	5	0	5	5.0	Devin Darrington	1	2	0	2	0	2	
Passing	C-/	A-I	Yds	TD	Long		Sack	Passing	C-A-I		Yds	TD	Lo	ng	Sa
Artur Sitkowski	10-2	26-1	111	0	31		0	Brennan Armstrong	3-4-1		37	1	2	8	
								Iraken Armstead	0-1-0	1	0	0	C)	
Receiving	TAR	No.	Yards	YA	C TI)	Long	Receiving	TAR	No.	Yard	ds	YAC	TD	L
Dalevon Campbell	2	2	43	10) (31	Jelani Woods	1	1	28		8	0	
Casey Washington	6	2	12	1	0		10	Billy Kemp	1	1	6		1	0	
Daniel Barker	2	2	9	4	0		5	Wayne Taulapapa	1	1	3		1	1	
Isaiah Williams	4	1	18	21	1 0		18	Keytaon Thompson	1	0	0		0	0	
Punting	No.	Yds	Avg	Lon	g lı	120	ТВ	Punting	No.	Yds	Avg	ı L	ong	In20	
Blake Hayes	1	44	44.0	44		0	0	Jacob Finn	2	92	46.0)	48	0	
Punt Returns	No.		Yards	1	ΓD	L	.ong	Punt Returns	No.		Yards		TD		Lon
Donny Navarro	2		22		0		14	Billy Kemp	1		4		0		4
Kick Returns	No.		Yards	7	ΓD	L	.ong	Kick Returns	No.		Yards		TD		Lor
Tackles	UA	-A	Total	9	Sacks		TFL	Tackles	UA-	A	Total		Sack	(S	Т

Anthony Johnson

Elijah Gaines

Nick Grant

Noah Taylor

4th 06:02 UVA - #21 W.Taulapapa 3 yd pass from #5 B.Armstrong (#66 J.Duenkel kick), 5-46, 02:44

0.0

0.0

0.0

0.0

0.5

0.5

0.0

0.0

3

2

2

1

2-1

1-1

2-0

1-0

Jake Hansen

Jartavius Martin

Roderick Perry

Derrick Smith

Qtr Time Scoring Play

0-7

V-H

0.0

0.0

0.0

0.0

2

2

2

2

1-1

2-0

2-0

2-0

0.0

0.0

0.0

0.0



SCORE BY QUARTERS

Team	1st	2nd	3rd	4th	Total
Virginia	7	21	3	8	39
North Carolina	21	3	21	14	59

SCORING SUMMARY

Qtr	Time	Scoring Play	V-H
Gu		• •	V-I1
1st	10:45	UNC - #11 J.Downs 59 yd pass from #7 S.Howell (#17 G.Atkins kick), 4-82, 01:14	0-7
1st	07:00	UNC - #11 J.Downs 37 yd pass from #7 S.Howell (#17 G.Atkins kick), 3-82, 01:16	0-14
1st	02:27	UVA - #21 W.Taulapapa 1 yd rush (#66 J.Duenkel kick), 10-75, 04:33	7-14
1st	02:16	UNC - #1 K.Brown 75 yd pass from #7 S.Howell (#17 G.Atkins kick), 1-75, 00:11	7-21
2nd	10:47	UNC - #17 G.Atkins 36 yd FG, 8-67, 02:41	7-24
2nd	09:13	UVA - #3 D.Wicks 40 yd pass from #5 B.Armstrong (#66 J.Duenkel kick), 4-75, 01:34	14-24
2nd	02:54	UVA - #0 J.Woods 1 yd pass from #5 B.Armstrong (#66 J.Duenkel kick), 7-49, 02:44	21-24
2nd	00:06	UVA - #4 B.Kemp 21 yd pass from #5 B.Armstrong (#66 J.Duenkel kick), 7-63, 00:55	28-24
3rd	12:50	UNC - #84 G.Walston 5 yd pass from #7 S.Howell (#17 G.Atkins kick), 5-74, 02:04	28-31
3rd	07:26	UNC - #4 C.Hood 5 yd rush (#17 G.Atkins kick), 9-37, 03:22	28-38
3rd	04:57	UVA - #66 J.Duenkel 34 yd FG, 9-58, 02:29	31-38
3rd	01:40	UNC - #19 T.Chandler 5 yd rush (#17 G.Atkins kick), 8-75, 03:17	31-45
4th	12:13	UNC - #88 K.Morales 3 yd pass from #7 S.Howell (#17 G.Atkins kick), 9-70, 03:20	31-52
4th	07:11	UVA - #4 B.Kemp 9 yd pass from #5 B.Armstrong (#0 J.Woods pass from #5 B.Armstrong), 12-75, 05:02	39-52
4th	02:57	UNC - #19 T.Chandler 7 yd rush (#17 G.Atkins kick), 8-65, 04:14	39-59

TIME DETAILS

Kickoff time: 07:40 PM End of Game: 11:16 PM Total elapsed: 03:35

OFFICIALS

Referee: Stuart Mullins Umpire: Johnnie Forte Linesman: Steve Celin Line judge: Steve Matarante Back judge: Robert Luklan Field judge: Ryan Flynn Side judge: George Liotus Center judge: Adam Savoie Replay Official: Peter Vaas

WEATHER

Weather: Sunny 80 F Wind: East 4 mph



FULL GAME	UVA	UNC
FIRST DOWNS	27	34
Rushing	1	20
Passing	24	9
Penalty	2	5
NET YARDS RUSHING	24	392
Rushing Attempts	22	47
Average Per Rush	1.1	8.3
Rushing Touchdowns	1	3
Yards Gained Rushing	50	396
Yards Lost Rushing	26	4
NET YARDS PASSING	553	307
Completions-Attempts-Int	40-57-1	14-21-1
Average Per Attempt	9.7	14.6
Average Per Completion	13.8	21.9
Passing Touchdowns	4	5
TOTAL OFFENSE YARDS	577	699
Total offense plays	79	68
Average Gain Per Play	7.3	10.3
Fumbles: Number-Lost	2-1	0-0
Penalties: Number-Yards	9-102	7-59
PUNTS-YARDS	3-110	0-0
Average Yards Per Punt	36.7	0.0
Net Yards Per Punt	24	0.0
Inside 20	2	0
50+ Yards	1	0
Touchbacks	0	0
Fair catch	0	0
KICKOFF-YARDS	7-420	10-650
Average Yards Per Kickoff Net Yards Per Kickoff	60.0	65.0 40
Touchbacks	40.3	
Fair Catch Yards	3	10
	25	0
Punt returns: Number-Yards-TD	0-0-0	1-38-0
Average Per Return	0.0	38.0
Kickoff returns: Number-Yds-TD	0-0-0	1-23-0
Average Per Return	0.0	23.0
nterceptions: Number-Yds-TD	1-66-0	1-0-0
Fumble Returns: Number-Yds-TD	0-0-0	0-0-0
Miscellaneous Yards	0	0
Possession Time	32:41	27:19
1st Quarter	12:19	02:41
2nd Quarter	06:45	08:15
3rd Quarter	05:38	09:22
4th Quarter	07:59	07:01
hird-Down Conversions	8-14	7-8
Fourth-Down Conversions	2-2	0-0
Red-Zone Scores-Chances	4-6	6-7
Touchdowns	3-6	5-7
Field goals	1-6	1-7
Sacks By: Number-Yards	1-3	3-15
PAT Kicks	4-4	8-8
Field Goals	1-1	1-2
Points off Turnover	7	14



FULL GAME

VIRGINIA

RUSHING			No.	Gain	Loss	Net	TD) Lç	g Avg
Jacob Rodriguez			3	14	0	14	0	7	4.7
Mike Hollins			4	13	0	13	0	5	3.2
Keytaon Thompson			3	11	0	11	0	6	3.7
Devin Darrington			2	4	0	4	0	2	2.0
Wayne Taulapapa			2	1	3	-2	1	1	-1.0
Brennan Armstrong			8	7	23	-16	0	4	-2.0
	Tota	ls:	22	50	26	24	1	7	1.1
PASSING			C-	A-I	Yds	TD	Lo	ng	Sack
Brennan Armstrong			39-5	54-1	554	4	4	19	3
Keytaon Thompson			1-2	2-0	-1	0		0	0
Dontayvion Wicks			0-1	1-0	0	0		0	0
	Tot	als:	40-	57-1	553	4	4	19	3
RECEIVING			TAR	No.	Yard	s Y	AC	TD	Long
Billy Kemp			11	8	106		59	2	32
Dontayvion Wicks			8	7	183	2	27	1	49
Jelani Woods			9	6	47		7	1	14
Ra'Shaun Henry			9	4	66		1	0	27
Keytaon Thompson			7	4	63	2	29	0	28
Mike Hollins			4	4	34	3	32	0	19
Jacob Rodriguez			3	3	23		6	0	17
Ronnie Walker Jr.			1	1	9	1	12	0	9
Grant Misch			1	1	8		1	0	8
Malachi Fields			2	1	8		0	0	8
Iraken Armstead			1	1	6		1	0	6
	Tot	als:	56	40	553	1	75	4	49
PUNTING			No.	Yds	Avg	Lo	ng	In20) TB
Jacob Finn			3	110	36.7	5	1	2	0
	Tot	als:	3	110	36.7	5	1	2	0
RETURNS		Pun	ıt		Kicko	ff		Inter	cept
	No	Yds	s Lg	No	Yds	Lg	No	Yo	ls Lg
Fentrell Cypress II	0	0	0	0	0	0	1	6	66
Totals:	0	0	0	0	0	0	1	6	66

FIELD GOALS	Qtr	Time	Dist	Result
Justin Duenkel	3rd	04:57	34	GOOD

KICKOFFS	No.	Yard	s	Avg	ТВ	ОВ
Justin Duenkel	7	420		60.0	3	1
ALL-PURPOSE	Rush	Rcv	KR	PR	IR	Total
Dontayvion Wicks	0	183	0	0	0	183
Billy Kemp	0	106	0	0	0	106
Keytaon Thompson	11	63	0	0	0	74
Ra'Shaun Henry	0	66	0	0	0	66

FUMBLES

Virginia - Brennan Armstrong 2-1

North Carolina - None

NORTH CAROLINA

RUSHING	No.	Gain	Loss	Net	TD	Lg	Avg
Ty Chandler	20	199	1	198	2	60	9.9
Sam Howell	15	115	3	112	0	20	7.5
Caleb Hood	9	66	0	66	1	25	7.3
Josh Henderson	3	16	0	16	0	14	5.3
Totals:	47	396	4	392	3	60	8.3

PASSING	C-A-I	Yds	TD	Long	Sack
Sam Howell	14-21-1	307	5	75	1
Totals:	14-21-1	307	5	75	1

RECEIVING	TAR	No.	Yards	YAC	TD	Long
Josh Downs	9	8	203	131	2	59
Garrett Walston	4	3	15	16	1	6
Khafre Brown	2	1	75	61	1	75
Antoine Green	1	1	11	1	0	11
Kamari Morales	2	1	3	0	1	3
Justin Olson	1	0	0	0	0	0
Caleb Hood	1	0	0	0	0	0
Emery Simmons	1	0	0	0	0	0
Totals:	21	14	307	209	5	75

PUNTING				Long		
Totals:	0	0	0.0	0	0	0

RETURNS		Punt		ŀ	Cickof	f	lr	nterce	ept
	No	Yds	Lg	No	Yds	Lg	No	Yds	Lg
Josh Downs	1	38	38	0	0	0	0	0	0
Caleb Hood	0	0	0	1	23	23	0	0	0
Ja'Qurious Conley	0	0	0	0	0	0	1	0	0
Totals:	1	38	38	1	23	23	1	0	0
FIELD GOALS		•	Qtr	Ti	me	Dist		Resi	ult
Grayson Atkins			2nd	01	:01	54		MISS	ED
Grayson Atkins			2nd	10	:47	36		GOO	DD
KICKOFFS			No.	Ya	rds	Avg	1	В	ОВ
Jonathan Kim			10	6	50	65.0) -	10	0
ALL-PURPOSE			Rush	Rc	v KF	R PI	R I	R	Γotal
Josh Downs			0	203	3 0	38	8	0	241
Ty Chandler			198	0	0	C)	0	198
Sam Howell			112	0	0	C)	0	112
Caleb Hood			66	0	23	3 0)	0	89



FULL GAME VIRGINIA

#	Name		Solo	Ast	Total	Sacks-Yds	TFL-Yds	FF	FR-Yds	Int-Yds	BrUp	Blks	QBH
7	Noah Taylor		5	7	12	0.0-0	1.0-1	0	0-0	0-0	0	0	0
29	Joey Blount		9	2	11	0.0-0	0.0-0	0	0-0	0-0	0	0	0
6	Nick Jackson		5	5	10	0.0-0	0.0-0	0	0-0	0-0	0	0	1
13	Hunter Stewart		3	3	6	0.0-0	0.0-0	0	0-0	0-0	0	0	0
14	Antonio Clary		3	1	4	0.0-0	0.0-0	0	0-0	0-0	0	0	0
94	Aaron Faumui		2	2	4	1.0-3	1.0-3	0	0-0	0-0	0	0	0
4	Elliott Brown		2	2	4	0.0-0	0.0-0	0	0-0	0-0	0	0	0
23	Fentrell Cypress II		2	0	2	0.0-0	0.0-0	0	0-0	1-66	0	0	0
3	Anthony Johnson		2	0	2	0.0-0	0.0-0	0	0-0	0-0	0	0	0
34	Donovan Johnson		2	0	2	0.0-0	0.0-0	0	0-0	0-0	0	0	0
9	Coen King		1	1	2	0.0-0	0.0-0	0	0-0	0-0	0	0	0
91	Mandy Alonso		0	2	2	0.0-0	0.0-0	0	0-0	0-0	0	0	0
2	De'Vante Cross		1	0	1	0.0-0	0.0-0	0	0-0	0-0	1	0	0
66	Justin Duenkel		1	0	1	0.0-0	0.0-0	0	0-0	0-0	0	0	0
16	Jacob Finn		1	0	1	0.0-0	0.0-0	0	0-0	0-0	0	0	0
27	Langston Long		1	0	1	0.0-0	0.0-0	0	0-0	0-0	0	0	0
28	Josh Ahern		0	1	1	0.0-0	0.0-0	0	0-0	0-0	0	0	0
	•	Totals	40	26	66	1.0-3	2.0-4	0	0-0	1-66	1	0	1

NORTH CAROLINA

#	Name		Solo	Ast	Total	Sacks-Yds	TFL-Yds	FF	FR-Yds	Int-Yds	BrUp	Blks	QBH
2	Don Chapman		3	4	7	0.0-0	0.0-0	0	0-0	0-0	1	0	0
33	Cedric Gray		5	1	6	0.0-0	0.0-0	0	0-0	0-0	1	0	0
44	Jeremiah Gemmel		5	0	5	0.0-0	1.0-1	0	0-0	0-0	0	0	0
0	Ja'Qurious Conley		4	1	5	0.0-0	0.0-0	0	0-0	1-0	0	0	1
25	Kaimon Rucker		4	1	5	2.0-6	2.0-6	1	0-0	0-0	0	0	0
4	Trey Morrison		3	2	5	0.0-0	0.0-0	0	0-0	0-0	0	0	0
29	Storm Duck		4	0	4	0.0-0	0.0-0	0	0-0	0-0	0	0	0
8	Myles Murphy		3	0	3	0.0-0	1.0-3	0	0-0	0-0	0	0	0
7	Eugene Asante		3	0	3	0.0-0	0.0-0	0	0-0	0-0	0	0	0
17	Chris Collins		2	1	3	0.0-0	1.0-6	1	0-0	0-0	0	0	0
20	Tony Grimes		2	1	3	0.0-0	0.0-0	0	0-0	0-0	0	0	0
56	Tomari Fox		1	2	3	0.5-4	0.5-4	0	0-0	0-0	0	0	1
9	Cam'Ron Kelly		1	1	2	0.0-0	0.0-0	0	0-0	0-0	0	0	0
5	Jahvaree Ritzie		0	2	2	0.0-0	0.0-0	0	0-0	0-0	0	0	0
52	Jahlil Taylor		1	0	1	0.0-0	0.0-0	0	0-0	0-0	0	0	0
83	Justin Olson		1	0	1	0.0-0	0.0-0	0	0-0	0-0	0	0	0
1	Kyler McMichael		1	0	1	0.0-0	0.0-0	0	0-0	0-0	0	0	0
6	Keeshawn Silver		1	0	1	0.0-0	0.0-0	0	0-0	0-0	0	0	0
51	Raymond Vohasek		1	0	1	0.0-0	0.0-0	0	0-0	0-0	0	0	0
98	Kevin Hester Jr.		0	1	1	0.0-0	0.0-0	0	0-0	0-0	0	0	0
12	Tomon Fox		0	1	1	0.5-5	0.5-5	0	0-0	0-0	0	0	4
10	Desmond Evans		0	0	0	0.0-0	0.0-0	0	1-0	0-0	0	0	1
		Totals	45	18	63	3.0-15	6.0-25	2	1-0	1-0	2	0	7



VIRGINIA

		Drive Started				Drive	Consumed		
Team	Qtr	Spot	Time	Obtained	Spot	Time	How lost	PI - Yds	TOP
UVA	1st	UVA25	15:00	Kickoff	UNC41	11:59	Punt	5 - 34	03:01
UVA		UVA25	10:45	Kickoff	UNC18	08:16	Fumble	5 - 57	02:29
UVA		UVA25	07:00	Kickoff	UNC00	02:27	*TOUCHDOWN	10 - 75	04:33
UVA		UVA25	02:16	Kickoff	UVA50	13:28	Punt	6 - 25	03:48
UVA	2nd	UVA25	10:47	Kickoff	UNC00	09:13	*TOUCHDOWN	4 - 75	01:34
UVA		UNC49	05:38	Interception	UNC00	02:54	*TOUCHDOWN	7 - 49	02:44
UVA		UVA37	01:01	FieldGoalMissed	UNC00	00:06	*TOUCHDOWN	7 - 63	00:55
UVA	3rd	UVA25	12:50	Kickoff	UVA24	10:48	Punt	41	02:02
UVA		UVA25	07:26	Kickoff	UNC17	04:57	*FIELD GOAL	9 - 58	02:29
UVA		UVA25	01:40	Kickoff	UVA25	00:33	Interception	1 - 0	01:07
UVA	4th	UVA25	12:13	Kickoff	UNC00	07:11	*TOUCHDOWN	12 - 75	05:02
UVA		UVA25	02:57	Kickoff	UNC09	00:00	End of half	10 - 66	02:57

Virginia	Q1	Q2	Q3	Q4	H1	H2	Total
Time of possession	12:19	06:45	05:38	07:59	19:04	13:37	32:41
3rd down conversions	4-6	2-2	0-2	2-4	6-8	2-6	8-14
Average field position	UVA25	UVA38	UVA25	UVA25	UVA30	UVA25	UVA28
4th down conversions	0-0	0-0	0-0	2-2	0-0	2-2	2-2

NORTH CAROLINA

				rted		Drive E	Ended	Consumed		
Team	Qtr	Spot	Time	Obtained	Spot	Time	How lost	PI - Yds	TOP	
UNC	1st	UNC18	11:59	Punt	UVA00	10:45	*TOUCHDOWN	4 - 82	01:14	
UNC		UNC18	08:16	Fumble	UVA00	07:00	*TOUCHDOWN	3 - 82	01:16	
UNC		UNC25	02:27	Kickoff	UVA00	02:16	*TOUCHDOWN	1 - 75	00:11	
UNC	2nd	UNC14	13:28	Punt	UVA19	10:47	*FIELD GOAL	8 - 67	02:41	
UNC		UNC25	09:13	Kickoff	UVA05	05:38	Interception	7 - 70	03:35	
UNC		UNC25	02:54	Kickoff	UVA37	01:01	Missed FG	7 - 38	01:53	
UNC		UNC12	00:06	Kickoff	UNC18	00:00	End of half	1 - 6	00:06	
UNC	3rd	UNC26	14:54	Kickoff	UVA00	12:50	*TOUCHDOWN	5 - 74	02:04	
UNC		UVA37	10:48	Punt	UVA00	07:26	*TOUCHDOWN	9 - 37	03:22	
UNC		UNC25	04:57	Kickoff	UVA00	01:40	*TOUCHDOWN	8 - 75	03:17	
UNC		UNC30	00:33	Interception	UVA00	12:13	*TOUCHDOWN	9 - 70	03:20	
UNC	4th	UNC35	07:11	Kickoff	UVA00	02:57	*TOUCHDOWN	8 - 65	04:14	

North Carolina	Q1	Q2	Q3	Q4	H1	H2	Total
Time of possession	02:41	08:15	09:22	07:01	10:56	16:23	27:19
3rd down conversions	0-0	0-1	6-6	1-1	0-1	7-7	7-8
Average field position	UNC20	UNC19	UNC36	UNC35	UNC20	UNC36	UNC26
4th down conversions	0-0	0-0	0-0	0-0	0-0	0-0	0-0





			Drive	Started		Drive I	Consumed		
Team	Qtr	Spot	Time	Obtained	Spot	Time	How lost	PI - Yds	TOP
UVA	1st	UVA25	15:00	Kickoff	UNC41	11:59	Punt	5 - 34	03:01
UNC		UNC18	11:59	Punt	UVA00	10:45	*TOUCHDOWN	4 - 82	01:14
UVA		UVA25	10:45	Kickoff	UNC18	08:16	Fumble	5 - 57	02:29
UNC		UNC18	08:16	Fumble	UVA00	07:00	*TOUCHDOWN	3 - 82	01:16
UVA		UVA25	07:00	Kickoff	UNC00	02:27	*TOUCHDOWN	10 - 75	04:33
UNC		UNC25	02:27	Kickoff	UVA00	02:16	*TOUCHDOWN	1 - 75	00:11
UVA		UVA25	02:16	Kickoff	UVA50	13:28	Punt	6 - 25	03:48
UNC	2nd	UNC14	13:28	Punt	UVA19	10:47	*FIELD GOAL	8 - 67	02:41
UVA		UVA25	10:47	Kickoff	UNC00	09:13	*TOUCHDOWN	4 - 75	01:34
UNC		UNC25	09:13	Kickoff	UVA05	05:38	Interception	7 - 70	03:35
UVA		UNC49	05:38	Interception	UNC00	02:54	*TOUCHDOWN	7 - 49	02:44
UNC		UNC25	02:54	Kickoff	UVA37	01:01	Missed FG	7 - 38	01:53
UVA		UVA37	01:01	FieldGoalMissed	UNC00	00:06	*TOUCHDOWN	7 - 63	00:55
UNC		UNC12	00:06	Kickoff	UNC18	00:00	End of half	1 - 6	00:06
UNC	3rd	UNC26	14:54	Kickoff	UVA00	12:50	*TOUCHDOWN	5 - 74	02:04
UVA		UVA25	12:50	Kickoff	UVA24	10:48	Punt	41	02:02
UNC		UVA37	10:48	Punt	UVA00	07:26	*TOUCHDOWN	9 - 37	03:22
UVA		UVA25	07:26	Kickoff	UNC17	04:57	*FIELD GOAL	9 - 58	02:29
UNC		UNC25	04:57	Kickoff	UVA00	01:40	*TOUCHDOWN	8 - 75	03:17
UVA		UVA25	01:40	Kickoff	UVA25	00:33	Interception	1 - 0	01:07
UNC		UNC30	00:33	Interception	UVA00	12:13	*TOUCHDOWN	9 - 70	03:20
UVA	4th	UVA25	12:13	Kickoff	UNC00	07:11	*TOUCHDOWN	12 - 75	05:02
UNC		UNC35	07:11	Kickoff	UVA00	02:57	*TOUCHDOWN	8 - 65	04:14
UVA		UVA25	02:57	Kickoff	UNC09	00:00	End of half	10 - 66	02:57



VIRGINIA

NORTH CAROLINA

Pos	##	OFFENSE	Pos	##	OFFENSE
TE	0	Woods, Jelani	WR	0	Simmons, Emery
WR	3	Wicks, Dontayvion	WR	3	Green, Antoine
WR	4	Kemp, Billy	QB	7	Howell, Sam
QB	5	Armstrong, Brennan	WR	11	Downs, Josh
RB	21	Taulapapa, Wayne	RB	19	Chandler, Ty
OL	52	Bissinger, Joe	OL	63	Montilus, Ed
OL	54	Nelson, Ryan	OL	69	Johnson, Quiron
OL	55	Oluwatimi, Olusegun	OL	72	Richards, Asim
OL	69	Glaser, Chris	OL	73	McKethan, Marcus
OL	72	Swoboda, Ryan	OL	76	Barnes, William
RB	99	Thompson, Keytaon	TE	84	Walston, Garrett
Pos	##	DEFENSE	Pos	##	DEFENSE
Pos DB	## 2	DEFENSE Cross, De'Vante	Pos DB	## 0	DEFENSE Conley, Ja'Qurious
DB	2	Cross, De'Vante	DB	0	Conley, Ja'Qurious
DB DB	2	Cross, De'Vante Johnson, Anthony	DB DB	0	Conley, Ja'Qurious McMichael, Kyler
DB DB LB	2 3 6	Cross, De'Vante Johnson, Anthony Jackson, Nick	DB DB DB	0 1 2	Conley, Ja'Qurious McMichael, Kyler Chapman, Don
DB DB LB LB	2 3 6 7	Cross, De'Vante Johnson, Anthony Jackson, Nick Taylor, Noah	DB DB DB	0 1 2 4	Conley, Ja'Qurious McMichael, Kyler Chapman, Don Morrison, Trey
DB DB LB LB DL	2 3 6 7 10	Cross, De'Vante Johnson, Anthony Jackson, Nick Taylor, Noah Smiley III, Ben	DB DB DB DL	0 1 2 4 8	Conley, Ja'Qurious McMichael, Kyler Chapman, Don Morrison, Trey Murphy, Myles
DB DB LB LB LB DL LB	2 3 6 7 10 13	Cross, De'Vante Johnson, Anthony Jackson, Nick Taylor, Noah Smiley III, Ben Stewart, Hunter	DB DB DB DB LL LB	0 1 2 4 8 12	Conley, Ja'Qurious McMichael, Kyler Chapman, Don Morrison, Trey Murphy, Myles Fox, Tomon
DB DB LB LB DL LB DD	2 3 6 7 10 13 14	Cross, De'Vante Johnson, Anthony Jackson, Nick Taylor, Noah Smiley III, Ben Stewart, Hunter Clary, Antonio	DB DB DB DL LB DB	0 1 2 4 8 12 20	Conley, Ja'Qurious McMichael, Kyler Chapman, Don Morrison, Trey Murphy, Myles Fox, Tomon Grimes, Tony
DB DB LB LB DL DB DB	2 3 6 7 10 13 14 23	Cross, De'Vante Johnson, Anthony Jackson, Nick Taylor, Noah Smiley III, Ben Stewart, Hunter Clary, Antonio Cypress II, Fentrell	DB DB DB DL LB DB LB	0 1 2 4 8 12 20 25	Conley, Ja'Qurious McMichael, Kyler Chapman, Don Morrison, Trey Murphy, Myles Fox, Tomon Grimes, Tony Rucker, Kaimon

Virginia

2-Henry, Ra'Shaun, 4-Brown, Elliott, 5-Chalmers, Chayce, 7-Hollins, Mike, 8-Bratton, Darrius, 9-King, Coen, 11-Armstead, Iraken, 13-Rayman, Jared, 16-Finn, Jacob, 26-Darrington, Devin, 27-Long, Langston, 28-Ahern, Josh, 32-Walker Jr., Ronnie, 34-Johnson, Donovan, 45-Malani, Nusi, 57-Finkelston, Tucker, 59-Caracciolo, Danny, 66-Duenkel, Justin, 85-Misch, Grant, 86-Fields, Malachi, 94-Faumui, Aaron, 98-Rodriguez, Jacob

North Carolina

1-Brown, Khafre, 3-Roseman-Sinclair, Camerson, 4-Hood, Caleb, 5-Ritzie, Jahvaree, 6-Silver, Keeshawn, 7-Asante, Eugene, 9-Kelly, Cam'Ron, 10-Evans, Desmond, 11-Dillworth, RaRa, 12-Gosnell, Stephen, 13-Egbuna, Obi, 17-Collins, Chris, 17-Atkins, Grayson, 21-Green, Elijah, 23-Henderson, Josh, 23-Echols, Power, 24-Boykins, DeAndre, 27-Biggers, Giovanni, 29-Duck, Storm, 52-Taylor, Jahlil, 52-Adorno, Jonathan, 55-Pinder, Clyde, 56-Fox, Tomari, 61-Little, Drew, 68-Anderson, Brian, 74-Tucker, Jordan, 75-Ezeudu, Joshua, 81-Copenhaver, John, 83-Olson, Justin, 88-Morales, Kamari, 91-Kiernan, Ben, 93-Varner, Kristian, 95-Kim, Jonathan, 98-Hester Jr., Kevin



1st Quarter

North Carolina wins toss and defers; UVA will receive; UNC will defend East end-zone. #95 J.Kim kickoff 65 yards to the UVA00, Touchback.

Virginia drive starts at 15:00

1-10 UVA25 #5 B.Armstrong pass complete to #99 K.Thompson for 7 yards to the UVA32 (#8 M.Murphy).

2-3 UVA32 #5 B.Armstrong pass complete to #99 K.Thompson for 28 yards to the UNC40 (#44 J.Gemmel), 1ST DOWN.

1-10 UNC40 #98 J.Rodriguez rush for 7 yards gain to the UNC33 (#33 C.Gray).

2-3 UNC33 #26 D.Darrington rush for 2 yards gain to the UNC31 (#52 J.Taylor).

3-1 UNC31 PENALTY UVA False Start (#52 J.Bissinger) 5 yards from UNC31 to UNC36. NO PLAY.

3-6 UNC36 #5 B.Armstrong pass incomplete to #3 D.Wicks.

(12:10) Timeout by UNC.

4-6 UNC36 PENALTY UVA False Start (#99 K.Thompson) 5 yards from UNC36 to UNC41. NO PLAY.

4-11 UNC41 #16 J.Finn punt 23 yards to the UNC18.

5 plays, 34 yards, 03:01

North Carolina drive starts at 11:59

1-10 UNC18 #7 S.Howell rush for 12 yards gain to the UNC30 (#2 D.Cross), 1ST DOWN.

1-10 UNC30 #7 S.Howell pass complete to #3 A.Green for 11 yards to the UNC41 (#23 F.Cypress II), 1ST DOWN.

1-10 UNC41 #7 S.Howell pass incomplete to #11 J.Downs QB hurried by #6 N.Jackson.

2-10 UNC41 #7 S.Howell pass complete to #11 J.Downs for 59 yards to the UVA00 TOUCHDOWN, clock 10:45, 1ST DOWN.

UVA03 #17 G.Atkins kick attempt good.

Virginia 0, North Carolina 7.

4 plays, 82 yards, 01:14

#95 J.Kim kickoff 65 yards to the UVA00, Touchback. Virginia drive starts at 10:45

1-10 UVA25 #5 B.Armstrong rush for 2 yards gain to the UVA27 (#0 J.Conley), out of bounds.

2-8 UVA27 PENALTY UNC Offside (#51 R.Vohasek) 5 yards from UVA27 to UVA32. NO PLAY.

2-3 UVA32 #5 B.Armstrong rush for 0 yards to the ÚVA32 (#4 T.Morrison), out of bounds.

3-3 UVA32 #5 B.Armstrong pass complete to #3 D.Wicks for 49 yards to the UNC19 (#0 J.Conley), 1ST DOWN.

1-10 UNC19 #5 B.Armstrong pass complete to #3 D.Wicks for 7 yards to the UNC12 (#44 J.Gemmel).

2-3 UNC12 #5 B.Armstrong rush for 6 yards loss to the UNC18 fumbled by #5 B.Armstrong at UNC14 forced by #17 C.Collins recovered by UNC #10 D.Evans at UNC18, End Of Play.

5 plays, 57 yards, 02:29

North Carolina drive starts at 08:16

1-10 UNC18 #19 T.Chandler rush for 17 yards gain to the UNC35 (#29 J.Blount), 1ST DOWN.

R4 R5

R₁

P2

P3

P2

P6

P3

P4

P5

P₆

P7

P7

1-10 UNC35 #19 T.Chandler rush for 28 yards gain to the UVA37 (#29 J.Blount), out of bounds, 1ST DOWN.
 1-10 UVA37 #7 S.Howell pass complete to #11 J.Downs for 37 yards to the UVA00 TOUCHDOWN, clock 07:00, 1ST DOWN. The previous play is under review. The ruling on the field stands.

UVA03 #17 G.Atkins kick attempt good.

Virginia 0, North Carolina 14.

3 plays, 82 yards, 01:16

#95 J.Kim kickoff 65 yards to the UVA00, Touchback. Virginia drive starts at 07:00

1-10 UVA25 #5 B.Armstrong pass complete to #99 K.Thompson for 16 yards to the UVA41, End Of Play, 1ST DOWN.

1-10 UVA41 #5 B.Armstrong pass complete to #0 J.Woods for 4 yards to the UVA45 (#44 J.Gemmel).
 2-6 UVA45 #5 B.Armstrong pass incomplete to #99 K.Thompson.

3-6 UVA45 #5 B.Armstrong pass complete to #85 G.Misch for 8 yards to the UNC47 (#25 K.Rucker; #2 D.Chapman), 1ST DOWN.

1-10 UNC47 #5 B.Armstrong sacked for loss of 3 yards to the UNC50 (#25 K.Rucker), fumble by #5 B.Armstrong recovered by UVA #5 B.Armstrong at UNC50. End Of Play.

2-13 UNC50 #5 B.Armstrong pass complete to #2 R.Henry for 7 yards to the UNC43 (#29 S.Duck).

3-6 UNC43 #5 B.Armstrong pass complete to #7 M.Hollins for 19 yards to the UNC24 (#9 C.Kellý), 1ST DOWN.

1-10 UNC24 #5 B.Armstrong pass complete to #4 B.Kemp for 19 yards to the UNC05 (#2 D.Chapman), 1ST DOWN.

1-G UNC05 #99 K.Thompson rush for 4 yards gain to the UNC01 (#33 C.Gray).

2-G UNC01 #21 W.Taulapapa rush for 1 yard gain to the UNC00 TOUCHDOWN, clock 02:27.

UNC03 #66 J.Duenkel kick attempt good.

Virginia 7, North Carolina 14.

10 plays, 75 yards, 04:33

#66 J.Duenkel kickoff 65 yards to the UNC00 fair catch by #4 C.Hood at UNC00.

North Carolina drive starts at 02:27

1-10 UNC25 #7 S.Howell pass complete to #1 K.Brown for 75 yards to the UVA00 TOUCHDOWN, clock 02:16, 1ST DOWN.

UVA03 #17 G. Atkins kick attempt good.

Virginia 7, North Carolina 21.

1 plays, 75 yards, 00:11

#95 J.Kim kickoff 65 yards to the UVA00, Touchback.

Virginia drive starts at 02:16

1-10 UVA25 #7 M.Hollins rush for 1 yard gain to the UVA26 (#2 D.Chapman; #56 T.Fox).
2-9 UVA26 #98 J.Rodriguez rush for 2 yards gain to the UVA28 (#5 J.Ritzie; #9 C.Kelly).

3-7 UVA28 #5 B.Armstrong pass complete to #4 B.Kemp for 14 yards to the UVA42 (#25 K.Rucker), 1ST DOWN.

1-10 UVA42 #5 B.Armstrong rush for 3 yards gain to the UVA45 (#12 T.Fox) PENALTY UNC Illegal Substitution 5 yards from UVA42 to UVA47. NO PLAY.

		Time		1st D	owns		Conve	ersions			
Summary	Score	Poss	R	Р	X	Т	3rd	4td	Rushing	Passing	Penalties
Virginia	7	12:19	0	7	0	7	4-5	0-0	10-10	11-13-0-178	2-10
North Carolina	21	02:41	3	4	0	7	0-0	0-0	3-57	4-5-0-182	2-10







FIRST QUARTER								UVA				UN	С	
Score								7				21		
FIRST DOWNS								7				7		
RUSHES-YARDS (NE	T)							10-10				3-5	7	
PASSING YDS (NET)	1							178				182	2	
Passes Cmp-Att-Int								11-13-0				4-5-	0	
TOTAL OFFENSE PL	AYS-YA	RDS						23-188				8-23	39	
Fumble Returns-Yards	3							0-0				0-0)	
Punt Returns-Yards								0-0				0-0)	
Kickoff Returns-Yards								0-0				0-0)	
Interception Returns-Y	'ards							0-0				0-0)	
Punts (Number-Avg)								1-23.0				0-0.	0	
Fumbles-Lost								2-1				0-0)	
Penalties-Yards								2-10				2-1	0	
Possession Time								12:19				02:4	11	
Third-Down Conversio	ns							4 of 5				0 of	0	
Fourth-Down Conversi	ons							0 of 0				0 of	0	
Red-Zone Scores-Cha	nces							1-2				0-0)	
		VIRG	INIA					NOR	TH C	AROLIN	IΑ			
Rushing	No.	Gain	Loss	Net	TD L	g Avg	Rushing	No.	Gain	Loss	Net	TD	Lg	Αvç
Jacob Rodriguez	2	9	0	9	0 7	4.5	Ty Chandler	2	45	0	45	0	28	22.
Keytaon Thompson	1	4	0	4	0 4	4.0	Sam Howell	1	12	0	12	0	12	12.0
Devin Darrington	1	2	0	2	0 2	2.0								
Wayne Taulapapa	1	1	0	1	1 1	1.0								
Passing	C-A	\-l	Yds	TD	Long	Sack	Passing	C-A-I	Y	′ds	TD	Lon	g	Sack
Brennan Armstrong	11-10	3-0	178	0	49	1	Sam Howell	4-5-0	1	82	3	75		0
Receiving	TAR	No.	Yards	YA	C TD	Long	Receiving	TAR	No.	Yards	s Y	AC	TD	Long
Keytaon Thompson	4	3	51	23	3 0	28	Josh Downs	3	2	96	5	53	2	59
Dontayvion Wicks	3	2	56	12	2 0	49	Khafre Brown	1	1	75	6	61	1	75
Billy Kemp	2	2	33	25	5 0	19	Antoine Green	1	1	11		1	0	11
Mike Hollins	1	1	19	18	3 0	19								
Punting	No.	Yds	Avg	Lon	g In2	тв	Punting	No.	Yds	Avg	Lo	ng	In20	ТВ
Jacob Finn	1	23	23.0	23	1	0								
Punt Returns	No.		Yards	T	D	Long	Punt Returns	No.		Yards		TD	I	ong
Kick Returns	No.		Yards	T	D D	Long	Kick Returns	No.		Yards		TD	ı	ong
Taaklaa	114	^	Total		`aaka	TEI	Tookloo	114	^	Total		Cook		TEI

Tackles	UA-A	Total	Sacks	TFL	Tackles	UA-A	Total	Sacks	TFL
Joey Blount	2-0	2	0.0	0.0	Don Chapman	1-2	3	0.0	0.0
De'Vante Cross	1-0	1	0.0	0.0	Jeremiah Gemmel	3-0	3	0.0	0.0
Fentrell Cypress II	1-0	1	0.0	0.0	Kaimon Rucker	2-1	3	1.0	1.0
					Cam'Ron Kelly	1-1	2	0.0	0.0
Qtr Time Scorin	g Play								V-H
1st 10:45 UNC - #	#11 J.Downs 59 y	d pass from	#7 S.Howell (#	17 G.Atkins	kick), 4-82, 01:14				0-7
1st 07:00 UNC - #	#11 J.Downs 37 y	d pass from	#7 S.Howell (#	17 G.Atkins	kick), 3-82, 01:16				0-14
1st 02:27 UVA - #	#21 W.Taulapapa	1 yd rush (#6	66 J.Duenkel k	tick), 10-75, (04:33				7-14
1st 02:16 UNC - #	#1 K.Brown 75 yo	pass from #	7 S.Howell (#1	7 G.Atkins k	ick), 1-75, 00:11				7-21



Attendance: 50500

4 5	111///47	2nd Quarter	
		#99 K.Thompson pass complete to #4 B.Kemp for 1 yard loss to the UVA46 (#44 J.Gemmel). #3 D.Wicks pass incomplete to #0 J.Woods.	
		#5 B.Armstrong rush for 4 yards gain to the UVA50 (#17 C.Collins). #16 J.Finn punt 36 yards to the UNC14.	
North	Carolin	6 plays, 25 yards, 03:48 a drive starts at 13:28	
1-10	UNC14	#7 S.Howell rush for 9 yards gain to the UNC23 (#29 J.Blount).	
2-1	UNC23	#19 T.Chandler rush for 2 yards gain to the UNC25 (#7 N.Taylor; #13 H.Stewart), 1ST DOWN.	R8
		#7 S.Howell pass incomplete to #1 K.Brown PENALTY UVA Pass Interference (#23 F.Cypress II) 15 yards from UNC25 to UNC40, 1ST DOWN, NO PLAY.	X9
		#4 C.Hood rush for 6 yards gain to the UNC46 (#3 A.Johnson), out of bounds. #7 S.Howell pass complete to #11 J.Downs for 37 yards to the UVA17 (#29 J.Blount), 1ST DOWN.	P10
1-10	UVA17	#7 S.Howell rush for 2 yards gain to the UVA15 (#6 N.Jackson).	
2-8 3-8	UVA15 UVA15	#7 S.Howell pass incomplete to #88 K.Morales. #7 S.Howell rush for 1 yard gain to the UVA14, End Of Play PENALTY UNC Illegal Forward Pass (#7 S.Howell) 5 yards from	
4-12	UVA19	UVA14 to UVA19. #17 G.Atkins field goal attempt from 36 yards GOOD, clock 10:47.	
		Virginia 7, North Carolina 24.	
		8 plays, 67 yards, 02:41 #95 J.Kim kickoff 65 yards to the UVA00, Touchback.	
		starts at 10:47	
1-10	UVA25	#5 B.Armstrong pass incomplete to #99 K.Thompson QB hurried by #10 D.Evans. #7 M.Hollins rush for 3 yards gain to the UVA28 (#98 K.Hester Jr.; #5 J.Ritzie).	
3-7	UVA28	#5 B.Armstrong pass complete to #4 B.Kemp for 32 yards to the UNC40 (#0 J.Conley), 1ST DOWN.	P8
1-10		#5 B.Armstrong pass complete to #3 D.Wicks for 40 yards to the UNC00 TOUCHDOWN, clock 09:13, 1ST DOWN. #66 J.Duenkel kick attempt good.	P9
	011000	Virginia 14, North Carolina 24.	
		4 plays, 75 yards, 01:34 #66 J.Duenkel kickoff 65 yards to the UNC00, Touchback.	
		a drive starts at 09:13	
1-10	UNC25	#4 C.Hood rush for 1 yard gain to the UNC26 (#94 A.Faumui; #7 N.Taylor). #7 S.Howell rush for 9 yards gain to the UNC35 (#4 E.Brown), out of bounds, 1ST DOWN.	R11
		#7 S.Howell pass complete to #84 G.Walston for 4 yards to the UNC39 (#29 J.Blount; #7 N.Taylor).	nii
		#4 C.Hood rush for 25 yards gain to the UVA36 (#6 N.Jackson), 1ST DOWN.	R12
		#7 S.Howell rush for 5 yards gain to the UVA31 (#6 N.Jackson). #7 S.Howell pass incomplete to #3 A.Green PENALTY UVA Face Mask (#94 A.Faumui) 15 yards from UVA31 to UVA16, 1ST DOWN. NO PLAY.	X13
		#7 S.Howell pass complete to #11 J.Downs for 11 yards to the UVA05 (#7 N.Taylor; #29 J.Blount), 1ST DOWN.	P14
1-G	UVA05	#7 S.Howell pass intercepted by #23 F.Cypress II at UVA00 #23 F.Cypress II return 66 yards to the UNC34 (#83 J.Olson) PENALTY UVA UNS: Unsportsmanlike Conduct (#23 F.Cypress II) 15 yards from UNC34 to UNC49. 7 plays, 70 yards, 03:35	
_		starts at 05:38	
		#5 B.Armstrong pass complete to #3 D.Wicks for 19 yards to the UNC30 (#29 S.Duck), 1ST DOWN. #5 B.Armstrong sacked for loss of 9 yards to the UNC39 (#12 T.Fox, #56 T.Fox).	P10
2-19	UNC39	#5 B.Armstrong pass complete to #3 D.Wicks for 31 yards to the UNC08 (#29 S.Duck), 1ST DOWN.	P11
1-G	UNC08	#5 B.Armstrong pass incomplete to #2 R.Henry QB hurried by #12 T.Fox. #21 W.Taulapapa rush for 3 yards loss to the UNC11 (#8 M.Murphy).	
		#21 W. radiapapa rush for 3 yards loss to the ONC11 (#6 M.Mdrphy). #5 B.Armstrong pass incomplete to #0 J.Woods PENALTY UNC Pass Interference (#20 T.Grimes) 9 yards from UNC11 to	X12
1.0	LINICOS	UNC02, 1ST DOWN. NO PLAY.	
2-G	UNC01	#99 K.Thompson rush for 1 yard gain to the UNC01 (#56 T.Fox). #5 B.Armstrong pass complete to #0 J.Woods for 1 yard to the UNC00 TOUCHDOWN, clock 02:54. #66 J.Duenkel kick attempt good.	
	0.1000	Virginia 21, North Carolina 24.	
		7 plays, 49 yards, 02:44 #66 J.Duenkel kickoff 65 yards to the UNC00, Touchback.	
		a drive starts at 02:54	
1-10	UNC25	#7 S.Howell rush for 20 yards gain to the UNC45 (#29 J.Blount), out of bounds, 1ST DOWN. #19 T.Chandler rush for 6 yards gain to the UVA49 (#4 E.Brown; #14 A.Clary).	R15
2-4	UVA49	#7 S.Howell pass complete to #11 J.Downs for 15 yards to the UVA34 (#29 J.Blount), 1ST DOWN.	P16
1-10	UVA34	#7 S.Howell sacked for loss of 3 yards to the UVA37 (#94 A.Faumui). (01:20) Timeout by UNC.	
2-13	UVA37	#7 S.Howell rush for 0 yards to the UVA37 (#7 N.Taylor), out of bounds.	
3-13	UVA37	#7 S.Howell pass incomplete to #4 C.Hood.	
#/ N. 4-13	UVA37	jured on the play. #17 G.Atkins field goal attempt from 54 yards NO GOOD, clock 01:01.	
		7 plays, 38 yards, 01:53 starts at 01:01	
1-10	UVA37	#5 B.Armstrong pass complete to #7 M.Hollins for 13 yards to the UVA50 (#33 C.Gray), 1ST DOWN.	P13
1-10	UVA50	#5 B.Armstrong pass complete to #2 R.Henry for 11 yards to the UNC39 (#20 T.Grimes; #33 C.Gray), 1ST DOWN.	P14
2-10	UNC39	#5 B.Armstrong pass incomplete to #2 R.Henry. #5 B.Armstrong pass incomplete to #4 B.Kemp QB hurried by #56 T.Fox.	
3-10	UNC39	#5 B.Armstrong pass complete to #3 D.Wicks for 15 yards to the UNC24 (#29 S.Duck), 1ST DOWN.	P15





P16

(00:17) Timeout by UVA.

1-10 UNC24 #5 B.Armstrong pass complete to #4 B.Kemp for 3 yards to the UNC21 (#33 C.Gray).

(00:11) Timeout by UVA.

UNC21 #5 B.Armstrong pass complete to #4 B.Kemp for 21 yards to the UNC00 TOUCHDOWN, clock 00:06, 1ST DOWN. 2-7

UNC03 #66 J.Duenkel kick attempt good.

Virginia 28, North Carolina 24.

7 plays, 63 yards, 00:55 #66 J.Duenkel kickoff 53 yards to the UNC12 #21 E.Green return 0 yards to the UNC12, End Of Play.

North Carolina drive starts at 00:06

1-10 UNC12 #19 T.Chandler rush for 6 yards gain to the UNC18 (#13 H.Stewart).

1 plays, 6 yards, 00:06

		Time		1st D	owns		Conve	rsions			
Summary	Score	Poss	R	Р	X	Т	3rd	4td	Rushing	Passing	Penalties
Virginia	21	06:45	0	8	1	9	2-3	0-0	54	11-16-0-185	3-45
North Carolina	3	08:15	4	3	2	9	0-1	0-0	14-89	4-7-1-67	2-14



14-3

21-3

Score FIRST DOWNS RUSHES-YARDS (NET) Sequence	9 54 185 -16-0 -181 0-0 0-0 0-0 -66 36.0 0-0 8-45 6:45				3 9 14-89 67 4-7-1 21-15 0-0 0-0)	
Passing yds (NET) Passes Cmp-Att-Int	9 54 185 -16-0 -181 0-0 0-0 -66 36.0 0-0 3-45 6:45 of 3				9 14-89 67 4-7-1 21-15 0-0		
Passing YDS (NET) Passes Cmp-Att-Int	54 185 -16-0 -181 0-0 0-0 0-0 -66 36.0 0-0 3-45 6:45 of 3				14-89 67 4-7-1 21-150 0-0		
PASSING YDS (NET) Passes Cmp-Att-Int TOTAL OFFENSE PLAYS-YARDS Fumble Returns-Yards Punt Returns-Yards Kickoff Returns-Yards Interception Returns-Avg) Fumbles-Lost Penalties-Yards Possession Time Third-Down Conversions Red-Zone Scores-Chances VIRGINIA Rushing No. Gain Loss Net TD Lg Avg Mike Hollins 1 3 0 3 0 3 3.0 3 3.0 Sam Howell Keytaon Thompson 1 1 0 1 0 1 1.0 Caleb Hood Wayne Taulapapa 1 0 3 -3 0 0 -3.0 Ty Chandler Brennan Armstrong 2 4 9 -5 0 4 -2.5	185 -16-0 -181 0-0 0-0 0-0 -66 36.0 0-0 3-45 6:45 of 3				67 4-7-1 21-15 0-0		
Passes Cmp-Att-Int TOTAL OFFENSE PLAYS-YARDS Fumble Returns-Yards Punt Returns-Yards Rickoff Returns-Yards Punts (Number-Avg) Fumbles-Lost Penalties-Yards Possession Time Third-Down Conversions Fourth-Down Conversions Red-Zone Scores-Chances VIRGINIA Rushing No. Gain Loss Net TD Lg Avg Mike Hollins 1 3 0 3 0 3 3.0 Keytaon Thompson 1 1 0 1 0 1 1.0 Wayne Taulapapa 1 0 3 -3 0 0 -3.0 Brennan Armstrong 2 4 9 -5 0 4 -2.5	-16-0 -181 0-0 0-0 0-0 -66 36.0 0-0 3-45 6:45 of 3				4-7-1 21-15 0-0		
TOTAL OFFENSE PLAYS-YARDS Fumble Returns-Yards Punt Returns-Yards Kickoff Returns-Yards Kickoff Returns-Yards Interception Returns-Yards Punts (Number-Avg) Fumbles-Lost Penalties-Yards Possession Time Third-Down Conversions Red-Zone Scores-Chances VIRGINIA Rushing No. Gain Loss Net TD Lg Avg Mike Hollins 1 3 0 3 0 3 3.0 Sam Howell Keytaon Thompson 1 1 0 1 0 1 1.0 Wayne Taulapapa 1 0 3 -3 0 0 -3.0 Brennan Armstrong 2 4 9 -5 0 4 -2.5	-181 0-0 0-0 0-0 -66 36.0 0-0 8-45 6:45				21-15 0-0		
Fumble Returns-Yards Punt Returns-Yards Kickoff Returns-Yards Interception Returns-Yards Punts (Number-Avg) 1- Fumbles-Lost Penalties-Yards 2 Possession Time 0 Third-Down Conversions 2 Fourth-Down Conversions 0 Red-Zone Scores-Chances VIRGINIA Rushing No. Gain Loss Net TD Lg Avg Rushing Mike Hollins 1 3 0 3 0 3 3.0 Sam Howell Keytaon Thompson 1 1 0 1 0 1 1.0 Caleb Hood Wayne Taulapapa 1 0 3 -3 0 0 -3.0 Ty Chandler Brennan Armstrong 2 4 9 -5 0 4 -2.5	0-0 0-0 0-0 -66 36.0 0-0 3-45 6:45 of 3				0-0	6	
Punt Returns-Yards Kickoff Returns-Yards 1 Interception Returns-Yards 1 Punts (Number-Avg) 1 Fumbles-Lost 2 Penalties-Yards 3 Possession Time 0 Third-Down Conversions 2 Fourth-Down Conversions 0 Red-Zone Scores-Chances VIRGINIA Rushing No. Gain Loss Net TD Lg Avg Rushing Mike Hollins 1 3 0 3 0.3 3.0 Sam Howell Keytaon Thompson 1 1 0 1 0 1.0 Caleb Hood Wayne Taulapapa 1 0 3 -3 0 0 -3.0 Ty Chandler Brennan Armstrong 2 4 9 -5 0 4 -2.5	0-0 0-0 -66 36.0 0-0 3-45 6:45 of 3						
Interception Returns-Yards	0-0 -66 36.0 0-0 3-45 6:45 of 3				0-0		
Interception Returns-Yards	-66 36.0 0-0 3-45 6:45 of 3						
Punts (Number-Avg)	36.0 0-0 3-45 6:45 of 3				0-0		
Penalties-Vards	0-0 3-45 6:45 of 3				0-0		
Penalties-Yards	8-45 6:45 of 3				0-0.0	j	
Possession Time	6:45 of 3				0-0		
Third-Down Conversions 2 2 2 5 5 5 5 5 5 5	of 3				2-14		
Tourth-Down Conversions Co					08:15	5	
VIRGINIA State S					0 of 1	1	
VIRGINIA Rushing No. Gain Loss Net TD Lg Avg Rushing Mike Hollins 1 3 0 3 0.0 3 3.0 Sam Howell Keytaon Thompson 1 1 0 1 0 1 1.0 Caleb Hood Wayne Taulapapa 1 0 3 -3 0 0 -3.0 Ty Chandler Brennan Armstrong 2 4 9 -5 0 4 -2.5	of 0				0 of 0)	
Rushing No. Gain Loss Net TD Lg Avg Mike Hollins 1 3 0 3 0 3 3.0 Sam Howell Keytaon Thompson 1 1 0 1 0 1 1.0 Caleb Hood Wayne Taulapapa 1 0 3 -3 0 0 -3.0 Ty Chandler Brennan Armstrong 2 4 9 -5 0 4 -2.5	1-1				1-2		
Rushing No. Gain Loss Net TD Lg Avg Mike Hollins 1 3 0 3 0 3 3.0 Sam Howell Keytaon Thompson 1 1 0 1 0 1 1.0 Caleb Hood Wayne Taulapapa 1 0 3 -3 0 0 -3.0 Ty Chandler Brennan Armstrong 2 4 9 -5 0 4 -2.5	NORT	гн са	ROLIN	Δ			
Keytaon Thompson 1 1 0 1 0 1 1.0 Caleb Hood Wayne Taulapapa 1 0 3 -3 0 0 -3.0 Ty Chandler Brennan Armstrong 2 4 9 -5 0 4 -2.5		Gain	Loss	Net	TD	Lg	Α
Wayne Taulapapa 1 0 3 -3 0 0 -3.0 Ty Chandler Brennan Armstrong 2 4 9 -5 0 4 -2.5	8	46	3	43	0	20	5
Brennan Armstrong 2 4 9 -5 0 4 -2.5	3	32	0	32	0	25	1
	3	14	0	14	0	6	4
Passing C-A-I Yds TD Long Sack Passing							
Labeling Oak Labeling	C-A-I	Υ	ds 1	ΓD	Long	j	Sac
Brennan Armstrong 10-14-0 186 3 40 1 Sam Howell	4-7-1	6	67	0	37		1
Dontayvion Wicks 0-1-0 0 0 0							
Receiving TAR No. Yards YAC TD Long Receiving	TAR	No.	Yards	YA	C.	TD	Lo
Dontayvion Wicks 4 4 105 8 1 40 Josh Downs	3	3	63	32	2	0	3
Billy Kemp 5 4 55 27 1 32 Garrett Walston	1	1	4	4		0	4
Mike Hollins 1 1 13 10 0 13 Kamari Morales	1	0	0	0	i	0	(
Ra'Shaun Henry 3 1 11 1 0 11 Justin Olson	1	0	0	0		0	(
Punting No. Yds Avg Long In20 TB Punting	No.	Yds	Avg	Lon	ıg	In20	•
Jacob Finn 1 36 36.0 36 1 0							
Punt Returns No. Yards TD Long Punt Returns	No.		Yards	7	TD	L	.ong
Kick Returns No. Yards TD Long Kick Returns	No.		Yards	7	TD	L	.ong
Tackles UA-A Total Sacks TFL Tackles	UA-A		Total	ę	Sacks		TF
Joey Blount 4-2 6 0.0 0.0 Cedric Gray	2-1		3		0.0		0.
Noah Taylor 1-4 5 0.0 0.0 Storm Duck	3-0		3		0.0		0.
Nick Jackson 3-0 3 0.0 0.0 Tomari Fox	1-1		2		0.5		0.
Aaron Faumui 1-1 2 1.0 1.0 Chris Collins	1-0		1		0.0		0.
Qtr Time Scoring Play							٧
2nd 10:47 UNC - #17 G.Atkins 36 yd FG, 8-67, 02:41							0
2nd 09:13 UVA - #3 D.Wicks 40 yd pass from #5 B.Armstrong (#66 J.Duenkel kick), 4-75, 01:34							(



2nd 02:54 UVA - #0 J.Woods 1 yd pass from #5 B.Armstrong (#66 J.Duenkel kick), 7-49, 02:44

2nd 00:06 UVA - #4 B.Kemp 21 yd pass from #5 B.Armstrong (#66 J.Duenkel kick), 7-63, 00:55

3rd Quarter

#66 J.Duenkel kickoff 62 yards to the UNC03 #4 C.Hood return 23 yards to the UNC26 (#66 J.Duenkel).

North Carolina drive starts at 14:54

- 1-10 UNC26 #19 T.Chandler rush for 4 yards gain to the UNC30 (#9 C.King; #6 N.Jackson).
- UNC30 #19 T.Chandler rush for 60 yards gain to the UVA10 (#3 A.Johnson), 1ST DOWN. 2-6

R17

- UVA10 #19 T.Chandler rush for 4 yards gain to the UVA06 (#9 C.King).
- UVA06 #19 T.Chandler rush for 1 yard gain to the UVA05 (#13 H.Stewart). 2-G
- UVA05 #7 S.Howell pass complete to #84 G.Walston for 5 yards to the UVA00 TOUCHDOWN, clock 12:50. 3-G
 - UVA03 #17 G.Atkins kick attempt good.

Virginia 28, North Carolina 31.

5 plays, 74 yards, 02:04

#95 J.Kim kickoff 65 yards to the UVA00, Touchback.

Virginia drive starts at 12:50

- 1-10 UVA25 #5 B.Armstrong pass complete to #4 B.Kemp for 9 yards to the UVA34 (#4 T.Morrison) PENALTY UVA Face Mask (#4 B.Kemp) 15 yards from UVA34 to UVA19.
- 1-16 UVA19 #5 B.Armstrong rush for 1 yard gain to the UVA20 (#8 M.Murphy), out of bounds.
- 2-15 UVA20 #7 M.Hollins rush for 4 yards gain to the UVA24 (#44 J.Gemmel).
- 3-11 UVA24 #5 B.Armstrong pass incomplete to #4 B.Kemp broken up by #2 D.Chapman QB hurried by #12 T.Fox.
- 4-11 UVA24 #16 J.Finn punt 51 yards to the UNC25 #11 J.Downs return 38 yards to the UVA37 (#16 J.Finn), out of bounds.

4 plays, -1 yards, 02:02

North Carolina drive starts at 10:48

- 1-10 UVA37 #7 S.Howell pass incomplete to #0 E.Simmons.
- 2-10 UVA37 #7 S.Howell pass complete to #84 G.Walston for 6 yards to the UVA31 (#29 J.Blount).
- UVA31 #4 C.Hood rush for 4 yards gain to the UVA27 (#4 E.Brown; #6 N.Jackson), 1ST DOWN.

#3 A.Johnson injured on the play.

- 1-10 UVA27 #7 S.Howell pass incomplete to #84 G.Walston broken up by #2 D.Cross.
- 2-10 UVA27 #4 C.Hood rush for 2 yards gain to the UVA25 (#29 J.Blount).
- UVA25 #7 S.Howell rush for 13 yards gain to the UVA12 (#7 N.Taylor; #6 N.Jackson), 1ST DOWN. 3-8

R19

R18

R20

- #7 N.Taylor injured on the play. 1-10 UVA12 #4 C.Hood rush for 4 yards gain to the UVA08 (#6 N.Jackson).
- 2-6 UVA08 #7 S.Howell rush for 3 yards gain to the UVA05 (#29 J.Blount).
- UVA05 #4 C.Hood rush for 5 yards gain to the UVA00 TOUCHDOWN, clock 07:26, 1ST DOWN. 3-3
 - UVA03 #17 G.Atkins kick attempt good.

Virginia 28, North Carolina 38.

9 plays, 37 yards, 03:22

#95 J.Kim kickoff 65 yards to the UVA00, Touchback.

Virginia drive starts at 07:26

- 1-10 UVA25 #5 B.Armstrong pass complete to #7 M.Hollins for 2 yards to the UVA27 (#20 T.Grimes).
- #5 B.Armstrong pass complete to #3 D.Wicks for 22 yards to the UVA49 (#2 D.Chapman), 1ST DOWN. UVA27 2-8

P17

- 1-10 UVA49 #5 B.Armstrong pass complete to #11 I.Armstead for 6 yards to the UNC45, out of bounds.
- UNC45 #5 B.Armstrong pass complete to #98 J.Rodriguez for 2 yards to the UNC43 (#2 D.Chapman; #4 T.Morrison). 2-4

#3 D.Wicks injured on the play.

- UNC43 #5 B.Armstrong pass incomplete to #0 J.Woods PENALTY UNC Offside (#10 D.Evans) 5 yards from UNC43 to UNC38, X18 1ST DOWN. NO PLAY. P19
- 1-10 UNC38 #5 B.Armstrong pass complete to #2 R.Henry for 21 yards to the UNC17 (#1 K.McMichael), 1ST DOWN.
- 1-10 UNC17 #5 B.Armstrong pass incomplete to #86 M.Fields broken up by #33 C.Gray QB hurried by #0 J.Conley.
- 2-10 UNC17 #5 B.Armstrong pass incomplete to #4 B.Kemp QB hurried by #12 T.Fox. 3-10 UNC17 #5 B.Armstrong pass incomplete to #0 J.Woods QB hurried by #12 T.Fox.
- 4-10 UNC17 #66 J.Duenkel field goal attempt from 34 yards GOOD, clock 04:57

Virginia 31, North Carolina 38. 9 plays, 58 yards, 02:29

#66 J.Duenkel kickoff 65 yards to the UNC00, Touchback.

North Carolina drive starts at 04:57

- 1-10 UNC25 #7 S.Howell pass incomplete to #1 K.Brown.
- 2-10 UNC25 #19 T.Chandler rush for 9 yards gain to the UNC34 (#23 F.Cypress II).

UNC34 #19 T.Chandler rush for 5 yards gain to the UNC39 (#91 M.Alonso; #6 N.Jackson), 1ST DOWN. 1-10 UNC39 #19 T.Chandler rush for 1 yard loss to the UNC38 (#7 N.Taylor).

RX23

R21

R24

R25

2-11 UNC38 #19 T.Chandler rush for 21 yards gain to the UVA41 (#14 A.Clary), out of bounds, 1ST DOWN, PENALTY UVA Face Mask (#14 A.Clary) 15 yards from UVA41 to UVA26, 1ST DOWN.

#4 C.Hood rush for 15 yards gain to the UVA11 (#14 A.Clary), out of bounds, 1ST DOWN.

1-10 UVA11 #7 S.Howell rush for 6 yards gain to the UVA05 (#7 N.Taylor). UVA05 #19 T.Chandler rush for 5 yards gain to the UVA00 TOUĆHDOWN, clock 01:40, 1ST DOWN.

UVA03 #17 G.Atkins kick attempt good.

Virginia 31, North Carolina 45.

8 plays, 75 yards, 03:17

1 plays, 0 yards, 01:07

#95 J.Kim kickoff 65 yards to the UVA00, Touchback.

Virginia drive starts at 01:40

1-10 UVA26

2-4

1-10 UVA25 #5 B.Armstrong pass intercepted by #0 J.Conley at UNC45, End Of Play PENALTY UNC UNS: Unsportsmanlike Conduct (#4 T.Morrison) 15 yards from UNC45 to UNC30.

North Carolina drive starts at 00:33

- 1-10 UNC30 #23 J.Henderson rush for 1 yard gain to the UNC31 (#94 A.Faumui).
- UNC31 #23 J.Henderson rush for 1 yard gain to the UNC32 (#13 H.Stewart; #7 N.Taylor). 2-9
- UNC32 #7 S.Howell pass complete to #11 J.Downs for 10 yards to the UNC42 (#14 A.Clary), 1ST DOWN, PENALTY UVA 3-8



PX27



Targeting (#9 C.King) 15 yards from UNC42 to UVA43, 1ST DOWN. Virginia #9 C.King has been disqualified. (12:48) Timeout by UNC.

		Time		1st D	owns		Conve	ersions			
Summary	Score	Poss	R	Р	X	Т	3rd	4td	Rushing	Passing	Penalties
Virginia	3	05:38	0	2	1	3	0-2	0-0	2-5	6-11-1-62	3-45
North Carolina	21	09:22	8	1	2	11	6-6	0-0	19-162	3-6-0-21	2-20



THIRD QUARTER									UVA				UNC		
Score									3				21		
FIRST DOWNS									3				11		
RUSHES-YARDS (NE	T)								2-5				19-162	2	
PASSING YDS (NET))								62				21		
Passes Cmp-Att-Int									6-11-1				3-6-0		
TOTAL OFFENSE PL	AYS-Y	ARDS							13-67				25-183	}	
Fumble Returns-Yards	6								0-0				0-0		
Punt Returns-Yards									0-0				1-38		
Kickoff Returns-Yards	;								0-0				1-23		
Interception Returns-Y	′ards								0-0				1-0		
Punts (Number-Avg)									1-51.0				0-0.0		
Fumbles-Lost									0-0				0-0		
Penalties-Yards									3-45				2-20		
Possession Time									05:38				09:22		
Third-Down Conversio	ns								0 of 2				6 of 6		
Fourth-Down Conversi	ions								0 of 0				0 of 0		
Red-Zone Scores-Cha	nces								1-1				4-4		
		VIRG	AINIA						NOR	TH C	AROLII	A			
Rushing	No.	Gain	Loss	Net	TD	Lg	Avg	Rushing	No.	Gain	Loss	Net	TD	Lg	Avg
Mike Hollins	1	4	0	4	0	4	4.0	Ty Chandler	9	109	1	108	1	60	12.0
Brennan Armstrong	1	1	0	1	0	1	1.0	Caleb Hood	5	30	0	30	1	15	6.0
								Sam Howell	3	22	0	22	0	13	7.3
								Josh Henderson	2	2	0	2	0	1	1.0
Passing	C-A	\- I	Yds	TD	Long		Sack	Passing	C-A-		Yds	TD	Long		Sack
Brennan Armstrong	6-1	1-1	62	0	22		0	Sam Howell	3-6-0		21	1	10		0
Desciving	TAD	No	Vord	. V	۰ т	n	Long	Passiving	TAD	Na	Vord	. V	^ 1	-	Long

Passing	C-A-	l	Yds	TD	Lo	ng	Sack
Brennan Armstrong	6-11-	1	62	0	2	2	0
Receiving	TAR	No.	Yards	Y .	AC	TD	Long
Dontayvion Wicks	1	1	22		7	0	22
Ra'Shaun Henry	2	1	21		0	0	21
Billy Kemp	3	1	9		0	0	9
Iraken Armstead	1	1	6		1	0	6
Punting	No.	Yds	Avg	Lo	ng	In20	ТВ
Jacob Finn	1	51	51.0	5	1	0	0
Punt Returns	No.		Yards		TD	L	.ong

Kick Returns	No.	Yards	TD	Long
Tackles	UA-A	Total	Sacks	TFL
Nick Jackson	1-4	5	0.0	0.0
Noah Taylor	2-2	4	0.0	1.0
Antonio Clary	3-0	3	0.0	0.0
Joey Blount	3-0	3	0.0	0.0
Qtr Time Scoring Pla	ıy			

Rushing	No.	Gain	Loss	Net	TD	Lg	Avg
Ty Chandler	9	109	1	108	1	60	12.0
Caleb Hood	5	30	0	30	1	15	6.0
Sam Howell	3	22	0	22	0	13	7.3
Josh Henderson	2	2	0	2	0	1	1.0
Passing	C-A-	I Y	'ds	TD	Long	j	Sack
Sam Howell	3-6-0)	21	1	10		0
Receiving	TAR	No.	Yards	s YA	C	TD	Long
Garrett Walston	3	2	11	1:	2	1	6
Josh Downs	1	1	10	1:	3	0	10
Emery Simmons	1	0	0	C)	0	0
Khafre Brown	1	0	0	C)	0	0
Punting	No.	Yds	Avg	Lor	ng	In20	ТВ

Punt Returns	No.	Yards	TD	Long
Josh Downs	1	38	0	38
Kick Returns	No.	Yards	TD	Long
Caleb Hood	1	23	0	23
Tackles	UA-A	Total	Sacks	TFL
Don Chapman	1-1	2	0.0	0.0
Trey Morrison	1-1	2	0.0	0.0
Jeremiah Gemmel	1-0	1	0.0	0.0
Kyler McMichael	1-0	1	0.0	0.0
				V-H
), 5-74, 02:04				0-7
				0.14

3rd	12:50	UNC - #84 G.Walston 5 yd pass from #7 S.Howell (#17 G.Atkins kick), 5-74, 02:04	0-7
3rd	07:26	UNC - #4 C.Hood 5 yd rush (#17 G.Atkins kick), 9-37, 03:22	0-14
3rd	04:57	UVA - #66 J.Duenkel 34 yd FG, 9-58, 02:29	3-14
3rd	01:40	UNC - #19 T.Chandler 5 yd rush (#17 G.Atkins kick), 8-75, 03:17	3-21



4th Quarter

4th Quarter	
1-10 UVA43 #7 S.Howell rush for 16 yards gain to the UVA27, out of bounds PENALTY UNC Block Below Waist (#88 K.Morales) 15	
yards from UVA27 to UVA42. 1-9 UVA42 #23 J.Henderson rush for 14 yards gain to the UVA28 (#13 H.Stewart), 1ST DOWN.	R28
#4 E.Brown injured on the play.	1120
1-10 UVA28 #19 T.Chandler rush for 4 yards gain to the UVA24 (#13 H.Stewart; #28 J.Ahern).	
2-6 UVA24 #7 S.Howell rush for 14 yards gain to the UVA10 (#7 N.Taylor), 1ST DOWN.	R29
(12:48) Timeout by UNC.	
1-G UVA10 #7 S.Howell rush for 5 yards gain to the UVA05 (#6 N.Jackson; #7 N.Taylor).	Vaa
 2-G UVA05 PENALTY UVA UNR: Unnecessary Roughness (#8 D.Bratton) 1-G UVA03 #7 S.Howell pass complete to #88 K.Morales for 3 yards to the UVA00 TOUCHDOWN, clock 12:13. 	X30
UVA03 #17 G.Atkins kick attempt good.	
#14 A.Clary injured on the play.	
Virginia 31, North Carolina 52.	
9 plays, 70 yards, 03:20	
#95 J.Kim kickoff 65 yards to the UVA00, Touchback. Virginia drive starts at 12:13	
1-10 UVA25 #5 B.Armstrong pass complete to #0 J.Woods for 14 yards to the UVA39 (#6 K.Silver), 1ST DOWN.	P20
1-10 UVA39 #7 M.Hollins rush for 5 yards gain to the UVA44 (#51 R.Vohasek).	1 20
2-5 UVA44 #5 B.Armstrong pass incomplete to #99 K.Thompson.	
3-5 UVA44 #5 B.Armstrong pass complete to #0 J.Woods for 13 yards to the UNC43 (#2 D.Chapman), out of bounds, 1ST DOWN.	P21
1-10 UNC43 #5 B.Armstrong pass incomplete to #2 R.Henry.	
2-10 UNC43 #98 J.Rodriguez rush for 5 yards gain to the UNC38 (#0 J.Conley).	
3-5 UNC38 #26 D.Darrington rush for 2 yards gain to the UNC36 (#0 J.Conley; #17 C.Collins). 4-3 UNC36 #5 B.Armstrong pass complete to #99 K.Thompson for 12 yards to the UNC24 (#4 T.Morrison; #2 D.Chapman), 1ST	P22
4-3 UNC36 #5 B.Armstrong pass complete to #99 K.Thompson for 12 yards to the UNC24 (#4 T.Morrison; #2 D.Chapman), 1ST DOWN.	F22
1-10 UNC24 #99 K.Thompson pass incomplete to #0 J.Woods.	
2-10 UNC24 #5 B.Armstrong pass complete to #0 J.Woods for 9 yards to the UNC15 (#20 T.Grimes).	
3-1 UNC15 #99 K.Thompson rush for 6 yards gain to the UNC09 (#33 C.Gray), 1ST DOWN.	R23
1-G UNC09 #5 B.Armstrong pass complete to #4 B.Kemp for 9 yards to the UNC00 TOUCHDOWN, clock 07:11. The previous play is	
under review. The ruling on the field stands. UNC03 #0 J.Woods pass attempt Successful.	
Virginia 39, North Carolina 52.	
12 plays, 75 yards, 05:02	
#66 J.Duenkel kickoff 45 yards to the UNC20, out of bounds.	
North Carolina drive starts at 07:11	
1-10 UNC35 #19 T.Chandler rush for 3 yards gain to the UNC38 (#94 A.Faumui; #91 M.Alonso).	
2-7 UNC38 #19 T.Chandler rush for 1 yard gain to the UNC39 (#7 N.Taylor). 3-6 UNC39 #7 S.Howell pass complete to #11 J.Downs for 25 yards to the UVA36 (#4 E.Brown), 1ST DOWN.	P31
1-10 UVA36 #7 S.Howell pass complete to #11 J.Downs for 9 yards to the UVA27 (#34 D.Johnson).	131
2-1 UVA27 #19 T.Chandler rush for 5 yards gain to the UVA22 (#6 N.Jackson), 1ST DOWN.	R32
1-10 UVA22 #19 T.Chandler rush for 11 yards gain to the UVA11 (#34 D.Johnson), out of bounds, 1ST DOWN.	R33
1-10 UVA11 #4 C.Hood rush for 4 yards gain to the UVA07 (#27 L.Long).	
(03:02) Timeout by UVA.	D0.4
2-6 UVA07 #19 T.Chandler rush for 7 yards gain to the UVA00 TOUCHDOWN, clock 02:57, 1ST DOWN. UVA03 #17 G.Atkins kick attempt good.	R34
Virginia 39, North Carolina 59.	
8 plays, 65 yards, 04:14	
#95 J.Kim kickoff 65 yards to the UVA00, Touchback.	
Virginia drive starts at 02:57	
1-10 UVA25 #5 B.Armstrong pass complete to #98 J.Rodriguez for 17 yards to the UVA42 (#7 E.Asante), 1ST DOWN.	P24
4.40 LIVA40 UEDA	DOF
1-10 UVA42 #5 B.Armstrong pass complete to #32 R.Walker Jr. for 9 yards to the UNC49 (#7 E.Asante).	
2-1 UNC49 #5 B.Armstrong pass complete to #86 M.Fields for 8 yards to the UNC41, End Of Play, 1ST DOWN.	P25
 UNC49 #5 B.Armstrong pass complete to #86 M.Fields for 8 yards to the UNC41, End Of Play, 1ST DOWN. UNC41 #5 B.Armstrong sacked for loss of 5 yards to the UNC46 (#25 K.Rucker). 	P25
 UNC49 #5 B.Armstrong pass complete to #86 M.Fields for 8 yards to the UNC41, End Of Play, 1ST DOWN. UNC41 #5 B.Armstrong sacked for loss of 5 yards to the UNC46 (#25 K.Rucker). (01:34) Timeout by UVA. 	P25
 UNC49 #5 B.Armstrong pass complete to #86 M.Fields for 8 yards to the UNC41, End Of Play, 1ST DOWN. UNC41 #5 B.Armstrong sacked for loss of 5 yards to the UNC46 (#25 K.Rucker). (01:34) Timeout by UVA. UNC46 #5 B.Armstrong pass complete to #2 R.Henry for 27 yards to the UNC19, End Of Play, 1ST DOWN. UNC19 #5 B.Armstrong pass incomplete. 	
 UNC49 #5 B.Armstrong pass complete to #86 M.Fields for 8 yards to the UNC41, End Of Play, 1ST DOWN. UNC41 #5 B.Armstrong sacked for loss of 5 yards to the UNC46 (#25 K.Rucker). (01:34) Timeout by UVA. UNC46 #5 B.Armstrong pass complete to #2 R.Henry for 27 yards to the UNC19, End Of Play, 1ST DOWN. UNC19 #5 B.Armstrong pass incomplete. UNC19 #5 B.Armstrong pass complete to #7 M.Hollins for 0 yards to the UNC19 (#25 K.Rucker). 	
 UNC49 #5 B.Armstrong pass complete to #86 M.Fields for 8 yards to the UNC41, End Of Play, 1ST DOWN. UNC41 #5 B.Armstrong sacked for loss of 5 yards to the UNC46 (#25 K.Rucker). (01:34) Timeout by UVA. UNC46 #5 B.Armstrong pass complete to #2 R.Henry for 27 yards to the UNC19, End Of Play, 1ST DOWN. UNC19 #5 B.Armstrong pass incomplete. UNC19 #5 B.Armstrong pass complete to #7 M.Hollins for 0 yards to the UNC19 (#25 K.Rucker). #52 J.Taylor injured on the play. 	
 UNC49 #5 B.Armstrong pass complete to #86 M.Fields for 8 yards to the UNC41, End Of Play, 1ST DOWN. UNC41 #5 B.Armstrong sacked for loss of 5 yards to the UNC46 (#25 K.Rucker). (01:34) Timeout by UVA. UNC46 #5 B.Armstrong pass complete to #2 R.Henry for 27 yards to the UNC19, End Of Play, 1ST DOWN. UNC19 #5 B.Armstrong pass incomplete. UNC19 #5 B.Armstrong pass complete to #7 M.Hollins for 0 yards to the UNC19 (#25 K.Rucker). #52 J.Taylor injured on the play. (01:01) Timeout by UVA. 	
 UNC49 #5 B.Armstrong pass complete to #86 M.Fields for 8 yards to the UNC41, End Of Play, 1ST DOWN. UNC41 #5 B.Armstrong sacked for loss of 5 yards to the UNC46 (#25 K.Rucker). (01:34) Timeout by UVA. UNC46 #5 B.Armstrong pass complete to #2 R.Henry for 27 yards to the UNC19, End Of Play, 1ST DOWN. UNC19 #5 B.Armstrong pass incomplete. UNC19 #5 B.Armstrong pass complete to #7 M.Hollins for 0 yards to the UNC19 (#25 K.Rucker). #52 J.Taylor injured on the play. (01:01) Timeout by UVA. UNC19 #5 B.Armstrong pass complete to #98 J.Rodriguez for 4 yards to the UNC15 (#4 T.Morrison). 	P26
 UNC49 #5 B.Armstrong pass complete to #86 M.Fields for 8 yards to the UNC41, End Of Play, 1ST DOWN. UNC41 #5 B.Armstrong sacked for loss of 5 yards to the UNC46 (#25 K.Rucker). (01:34) Timeout by UVA. UNC46 #5 B.Armstrong pass complete to #2 R.Henry for 27 yards to the UNC19, End Of Play, 1ST DOWN. UNC19 #5 B.Armstrong pass incomplete. B.Armstrong pass complete to #7 M.Hollins for 0 yards to the UNC19 (#25 K.Rucker). #52 J.Taylor injured on the play. (01:01) Timeout by UVA. 	
 UNC49 #5 B.Armstrong pass complete to #86 M.Fields for 8 yards to the UNC41, End Of Play, 1ST DOWN. UNC41 #5 B.Armstrong sacked for loss of 5 yards to the UNC46 (#25 K.Rucker). (01:34) Timeout by UVA. UNC46 #5 B.Armstrong pass complete to #2 R.Henry for 27 yards to the UNC19, End Of Play, 1ST DOWN. UNC19 #5 B.Armstrong pass incomplete. UNC19 #5 B.Armstrong pass complete to #7 M.Hollins for 0 yards to the UNC19 (#25 K.Rucker). #52 J.Taylor injured on the play. (01:01) Timeout by UVA. UNC19 #5 B.Armstrong pass complete to #98 J.Rodriguez for 4 yards to the UNC15 (#4 T.Morrison). UNC15 #5 B.Armstrong pass complete to #0 J.Woods for 6 yards to the UNC09 (#7 E.Asante), 1ST DOWN. 	P26

		Time 1st Downs					Conve	rsions			
Summary	Score	Poss	R	Р	Χ	Т	3rd	4td	Rushing	Passing	Penalties
Virginia	8	07:59	1	7	0	8	2-4	2-2	5-13	12-17-0-128	1-2
North Carolina	14	07:01	5	1	1	7	1-1	0-0	11-84	3-3-0-37	1-15



FOURTH QUARTER										UVA				UNG	0	
Score										8				14		
FIRST DOWNS										8				7		
RUSHES-YARDS (NE	T)									5-13				11-8	3 4	
PASSING YDS (NET)										128				37		
Passes Cmp-Att-Int										12-17-0				3-3-	0	
TOTAL OFFENSE PL	AYS-YAI	RDS								22-141				14-12	21	
Fumble Returns-Yards										0-0				0-0)	
Punt Returns-Yards										0-0				0-0)	
Kickoff Returns-Yards										0-0				0-0)	
Interception Returns-Y	ards									0-0				0-0)	
Punts (Number-Avg)										0-0.0				0-0.	0	
Fumbles-Lost										0-0				0-0)	
Penalties-Yards										1-2				1-15	5	
Possession Time										07:59				07:0)1	
Third-Down Conversion	ns									2 of 4				1 of	1	
Fourth-Down Conversi	ons									2 of 2				0 of	0	
Red-Zone Scores-Cha	nces									1-2				1-1		
		VIRG	INIA							NOF	TH C	AROLIN	Α			
Rushing	No.	Gain	Loss	Net	TD	Lg	Avg		Rushing	No.	Gain	Loss	Net	TD	Lg	Avg
Keytaon Thompson	1	6	0	6	0	6	6.0	-'	Sam Howell	3	35	0	35	0	16	11.7
Mike Hollins	1	5	0	5	0	5	5.0		Ty Chandler	6	31	0	31	1	11	5.2
Jacob Rodriguez	1	5	0	5	0	5	5.0		Josh Henderson	1	14	0	14	0	14	14.0
Devin Darrington	1	2	0	2	0	2	2.0		Caleb Hood	1	4	0	4	0	4	4.0
Passing	C-A	-l	Yds	TD	Long	l	Sack		Passing	C-A-	l Y	/ds ⁻	TD	Lon	g	Sack
Brennan Armstrong	12-16	6-0	128	1	27		1	•	Sam Howell	3-3-0)	37	1	25		0
Keytaon Thompson	0-1-	0	0	0	0		0									
Receiving	TAR	No.	Yards	YA	СТ	D	Long		Receiving	TAR	No.	Yards	Y	AC	TD	Long
Jelani Woods	5	4	42	7	()	14	•	Josh Downs	2	2	34	3	33	0	25
Jacob Rodriguez	2	2	21	3	()	17		Kamari Morales	1	1	3		0	1	3
Ra'Shaun Henry	3	1	27	0	()	27									
Keytaon Thompson	2	1	12	6	()	12									
Punting	No.	Yds	Avg	Lon	g I	n20	ТВ		Punting	No.	Yds	Avg	Lo	ng	In20	ТВ
Punt Returns	No.		Yards	1	ΓD	L	ong		Punt Returns	No.		Yards		TD	L	ong
	No.		Yards	7	ΓD	L	ong		Kick Returns	No.		Yards		TD	L	ong
Kick Returns	NO.		rarus		_		9									
Kick Returns Tackles	UA-	A	Total		Sacks		TFL		Tackles	UA-	·A	Total		Sacks		TFL

Keytaon Thompson	2	1	12	6	0	12
Punting	No.	Yds	Avg	Long	In20	ТВ
Punt Returns	No.		Yards	TD	L	ong
Kick Returns	No.		Yards	TD	L	ong
Tackles	UA-A	4	Total	Sacks	3	TFL
Noah Taylor	2-1		3	0.0		0.0
Donovan Johnson	2-0		2	0.0		0.0
Hunter Stewart	1-1		2	0.0		0.0
Nick Jackson	1-1		2	0.0		0.0
Qtr Time Scoring F	Play					
4th 12:13 UNC - #88	K.Morale	es 3 yc	pass fror	n #7 S.How	ell (#17	G.Atkin
4th 07:11 UVA - #4	B.Kemp 9	yd pa	ss from #	5 B.Armstro	ng (#0	J.Woods
4th 02:57 LINC #10	T Chand	lor 7 v	d ruch (#1	7 C Atking I	kiok) 0	65 04

4th 02:57 UNC - #19 T.Chandler 7 yd rush (#17 G.Atkins kick), 8-65, 04:14



SCORE BY QUARTERS

Team	1st	2nd	3rd	4th	Total
Wake Forest	10	10	14	3	37
Virginia	0	3	14	0	17

SCORING SUMMARY

Qtr	Time	Scoring Play	V-H
1st	12:19	WFU - #83 T.Morin 39 yd pass from #10 S.Hartman (#4 N.Sciba kick), 9-75, 02:41	7-0
1st	02:34	WFU - #4 N.Sciba 46 yd FG, 12-67, 03:53	10-0
2nd	12:07	uva - #66 J.Duenkel 21 yd FG, 10-71, 05:27	10-3
2nd	09:25	WFU - #14 J.Ellison 1 yd rush (#4 N.Sciba kick), 7-75, 02:42	17-3
2nd	01:31	WFU - #4 N.Sciba 23 yd FG, 15-71, 04:55	20-3
3rd	12:37	uva - #0 J.Woods 17 yd pass from #5 B.Armstrong (#66 J.Duenkel kick), 7-85, 02:23	20-10
3rd	09:02	WFU - #85 B.Whiteheart 12 yd pass from #10 S.Hartman (#4 N.Sciba kick), 9-83, 03:35	27-10
3rd	05:02	uva - #3 D.Wicks 22 yd pass from #5 B.Armstrong (#53 B.Farrell kick), 9-92, 04:00	27-17
3rd	01:42	WFU - #9 A.Perry 12 yd pass from #10 S.Hartman (#4 N.Sciba kick), 9-75, 03:20	34-17
4th	12:56	WFU - #4 N.Sciba 35 yd FG, 7-27, 02:47	37-17

TIME DETAILS

Kickoff time: 07:05 PM End of Game: 10:45 PM Total elapsed: 03:40

OFFICIALS

Referee: Duane Heydt Umpire: Jim Eckl Linesman: Brian Perry Line judge: Colin Formulak Back judge: Keith Parham Field judge: Jim Biddie Side judge: Tony Tarantini Center judge: Tee Jones Replay Official: Chris Junjulas

WEATHER

Weather: Sunny 65 F



FULL GAME	WFU	uva
FIRST DOWNS	25	31
Rushing	10	7
Passing	11	22
Penalty	4	2
IET YARDS RUSHING	203	99
Rushing Attempts	45	27
Average Per Rush	4.5	3.7
Rushing Touchdowns	1	0
Yards Gained Rushing	211	148
Yards Lost Rushing	8	49
NET YARDS PASSING	270	407
Completions-Attempts-Int	17-29-0	33-59-1
Average Per Attempt	9.3	6.9
Average Per Completion	15.9	12.3
Passing Touchdowns	3	2
OTAL OFFENSE YARDS	473	506
Total offense plays	74	86
Average Gain Per Play	6.4	5.9
Fumbles: Number-Lost	0-0	1-1
Penalties: Number-Yards	5-40	11-83
PUNTS-YARDS	3-120	2-86
Average Yards Per Punt	40.0	43.0
Net Yards Per Punt	39.7	39
Inside 20	3	0
50+ Yards	0	0
Touchbacks	0	0
Fair catch	0	1
KICKOFF-YARDS	8-513	4-258
Average Yards Per Kickoff	64.1	64.5
Net Yards Per Kickoff	42.9	42
Touchbacks	3	3
Fair Catch Yards	0	0
Punt returns: Number-Yards-TD	1-8-0	1-1-0
Average Per Return	8.0	1.0
Kickoff returns: Number-Yds-TD	1-15-0	4-71-0
Average Per Return	15.0	17.8
nterceptions: Number-Yds-TD	1-0-0	0-0-0
Fumble Returns: Number-Yds-TD	0-0-0	0-0-0
Aiscellaneous Yards	0	0-0-0
Possession Time	29:27	30:33
1st Quarter	06:34	08:26
	07:37	07:23
2nd Quarter		
3rd Quarter	07:38	07:22
4th Quarter	07:38	07:22
Third-Down Conversions	6-15	8-16
Fourth-Down Conversions	2-2	0-3
Red-Zone Scores-Chances	5-5	2-5
Touchdowns	3-5	1-5
Field goals	2-5	1-5
Sacks By: Number-Yards	6-37	0-0
PAT Kicks	4-4	2-2
Field Goals	3-3	1-1
Points off Turnover	0	0



FULL GAME

WAKE FOREST

RUSHING		No.	Gain	Loss	Ne	t TI	D L	.g	Avg
Justice Ellison		13	89	3	86	1	6	3	6.6
Christian Turner		12	56	2	54	0) !	9	4.5
Christian Beal-Smith		16	50	3	47	0) 1	2	2.9
Sam Hartman		4	16	0	16	C)	8	4.0
To	otals:	45	211	8	203	3 1	6	3	4.5
PASSING		С	-A-I	Yds	TD	L	ong		Sack
Sam Hartman		17-	-29-0	270	3		44		0
7	Totals:	17-	-29-0	270	3		44		0
RECEIVING		TAI	R No.	Yard	s \	/AC	TD	ı	ong
Jaquarii Roberson		7	4	91		40	0		44
A.T. Perry		6	4	37		3	1		12
Taylor Morin		5	3	63		6	1		39
Ke'Shawn Williams		3	2	34		13	0		29
Blake Whiteheart		2	2	32		14	1		20
Donald Stewart		4	1	8		1	0		8
Loic Ngassam Nya		1	1	5		0	0		5
Ja'Sir Taylor		1	0	0		0	0		0
1	Totals:	29	17	270		77	3		44

PUNTING			No.	Yds	Avg	Loi	ng	In20	ТВ
Ivan Mora	3	120	40.0	4	4	3	0		
	Tot	als:	3	120	40.0	4	4	3	0
RETURNS	Pun	t	H	Cickof	f		Interd	ept	
	No	Yds	Lg	No	Yds	Lg	No	Yds	s Lg
Taylor Morin	1	8	8	0	0	0	0	0	0
Ke'Shawn Williams	0	0	0	1	15	15	0	0	0
Coby Davis	0	0	0	0	0	0	1	0	0
Totals:	1	8	8	1	15	15	1	0	0
FIELD GOALS			Qtr	Т	ime	Di	st	Re	sult
Nick Sciba			1st	0:	2:34	46	6	GC	OOD
Nick Sciba			2nd	0	1:31	23	3	GC	OOD
Nick Sciba			4th	1:	2:56	3	5	GC	OOD
KICKOFFS			No.	Ya	rds	Avg		ТВ	OB
Ivan Mora			8	5	13	64.1		3	1

ALL-PURPOSE	Rush	Rcv	KR	PR	IR	Total
Jaquarii Roberson	0	91	0	0	0	91
Justice Ellison	86	0	0	0	0	86
Taylor Morin	0	63	0	8	0	71
Christian Turner	54	0	0	0	0	54
	•					•

FUMBLES Wake Forest - None Virginia - Billy Kemp 1-1

VIRGINIA

RUSHING			No.	G	ain	Loss	Net	TD) Lg	1	Avg
Mike Hollins			6		36	0	36	0	12		6.0
Brennan Armstrong			17		82	49	33	0	31		1.9
Devin Darrington			3		19	0	19	0	12		6.3
Ronnie Walker Jr.			1		11	0	11	0	11		11.0
	Total	s:	27	1	48	49	99	0	31		3.7
PASSING			C	;-A	I	Yds	TD	Lo	ong	S	ack
Brennan Armstrong			33	-59	9-1	407	2	;	32		6
	Tot	als:	33	-59	9-1	407	2	;	32		6
RECEIVING			TA	R	No.	Yard	s Y	AC	TD	L	ong
Dontayvion Wicks			13	3	8	114		7	1		22
Billy Kemp			10)	7	65	2	26	0	:	27
Jelani Woods			7		4	73	2	22	1	;	32
Ra'Shaun Henry			10)	4	52		6	0		21
Malachi Fields			4		3	35		2	0		12
Keytaon Thompson			3		2	35	-	19	0		19
Mike Hollins			3		2	20	-	15	0		10
Devin Darrington			2		2	9		9	0		7
Grant Misch			3		1	4		0	0		4
Jacob Rodriguez			1		0	0		0	0		0
Demick Starling			1		0	0		0	0		0
	Tot	als:	57	7	33	407	1	06	2	;	32
PUNTING			No		Yds	Avg	Lo	ng	In20)	ТВ
Jacob Finn			2		86	43.0	4	4	0		0
	Tot	als:	2		86	43.0	4	4	0		0
RETURNS		Pur	nt			Kicko	ff		Inter	cep	ot
	No	Yd	s L	g	No	Yds	Lg	No	y Yd	S	Lg
Antonio Clary	1	1		1	0	0	0	0	0		0
Mike Hollins	0	0	(0	4	71	28	0	0		0
Totals:	1	1	-	1	4	71	28	0	0		0

FIELD GOALS	Qtr	Time	Dist	Result
Justin Duenkel	2nd	12:07	21	GOOD

KICKOFFS	No.	Yard	s	Avg	ТВ	ОВ
Justin Duenkel	3	193		64.3	2	0
Brendan Farrell	1	65		65.0	1	0
ALL-PURPOSE	Rush	Rcv	KR	PR	IR	Total
Mike Hollins	36	20	71	0	0	127
Dontayvion Wicks	0	114	0	0	0	114
Jelani Woods	0	73	0	0	0	73
Billy Kemp	0	65	0	0	0	65



FULL GAME WAKE FOREST

#	Name	Solo	Ast	Total	Sacks-Yds	TFL-Yds	FF	FR-Yds	Int-Yds	BrUp	Blks	QBH
12	Luke Masterson	7	2	9	2.0-12	3.0-21	0	0-0	0-0	0	0	0
5	Ryan Smenda, Jr.	3	6	9	0.0-0	0.0-0	1	0-0	0-0	1	0	0
29	Caelen Carson	6	1	7	0.0-0	0.0-0	0	0-0	0-0	2	0	0
6	Ja'Sir Taylor	5	0	5	0.0-0	0.0-0	0	0-0	0-0	0	0	0
28	Zion Keith	4	0	4	0.0-0	0.0-0	0	0-0	0-0	0	0	0
17	Traveon Redd	2	2	4	1.0-10	1.0-10	0	0-0	0-0	0	0	0
20	Coby Davis	2	2	4	0.0-0	0.0-0	0	0-0	1-0	1	0	0
9	Chelen Garnes	3	0	3	0.0-0	0.0-0	0	0-0	0-0	0	0	0
4	JaCorey Johns	2	1	3	1.0-2	2.0-4	0	0-0	0-0	0	0	0
21	Chase Jones	2	1	3	0.0-0	0.0-0	0	0-0	0-0	0	0	0
1	Christian Beal-Smith	2	0	2	0.0-0	0.0-0	0	0-0	0-0	0	0	0
30	Jasheen Davis	2	0	2	0.0-0	1.0-2	0	0-0	0-0	0	0	0
2	Luiji Vilain	2	0	2	1.0-7	1.0-7	0	0-0	0-0	0	0	0
24	Gavin Holmes	2	0	2	0.0-0	0.0-0	0	0-0	0-0	0	0	0
27	Malik Mustapha	1	1	2	0.0-0	0.0-0	0	1-0	0-0	0	0	0
40	Rondell Bothroyd	1	1	2	1.0-6	1.0-6	0	0-0	0-0	0	0	0
8	Isaiah Wingfield	1	1	2	0.0-0	0.0-0	0	0-0	0-0	0	0	0
45	Nick Andersen	1	0	1	0.0-0	0.0-0	0	0-0	0-0	0	0	0
46	DJ Taylor	1	0	1	0.0-0	0.0-0	0	0-0	0-0	0	0	0
1	Sulaiman Kamara	0	1	1	0.0-0	0.0-0	0	0-0	0-0	0	0	0
22	AJ Williams	0	1	1	0.0-0	0.0-0	0	0-0	0-0	0	0	0
7	Tyler Williams	0	0	0	0.0-0	0.0-0	0	0-0	0-0	0	0	1
	Tota	ls 49	20	69	6.0-37	9.0-50	1	1-0	1-0	4	0	1

VIRGINIA

#	Name		Solo	Ast	Total	Sacks-Yds	TFL-Yds	FF	FR-Yds	Int-Yds	BrUp	Blks	QBH
29	Joey Blount		5	6	11	0.0-0	0.5-1	0	0-0	0-0	1	0	0
6	Nick Jackson		1	10	11	0.0-0	0.5-2	0	0-0	0-0	0	0	0
7	Noah Taylor		2	6	8	0.0-0	0.0-0	0	0-0	0-0	0	0	0
3	Anthony Johnson		5	2	7	0.0-0	0.0-0	0	0-0	0-0	1	0	0
23	Fentrell Cypress II		4	3	7	0.0-0	0.0-0	0	0-0	0-0	0	0	0
2	De'Vante Cross		4	1	5	0.0-0	0.0-0	0	0-0	0-0	1	0	0
90	Jahmeer Carter		1	4	5	0.0-0	0.5-1	0	0-0	0-0	1	0	0
91	Mandy Alonso		1	3	4	0.0-0	0.5-1	0	0-0	0-0	0	0	0
1	Nick Grant		2	1	3	0.0-0	1.0-2	0	0-0	0-0	1	0	0
13	Hunter Stewart		1	2	3	0.0-0	0.0-0	0	0-0	0-0	0	0	1
4	Elliott Brown		0	3	3	0.0-0	0.0-0	0	0-0	0-0	0	0	1
28	Josh Ahern		1	1	2	0.0-0	0.0-0	0	0-0	0-0	0	0	0
10	Ben Smiley III		1	1	2	0.0-0	0.0-0	0	0-0	0-0	0	0	0
95	Adeeb Atariwa		1	0	1	0.0-0	1.0-1	0	0-0	0-0	0	0	0
26	Devin Darrington		1	0	1	0.0-0	0.0-0	0	0-0	0-0	0	0	0
47	T.C. Harrison		1	0	1	0.0-0	0.0-0	0	0-0	0-0	0	0	0
8	Darrius Bratton		1	0	1	0.0-0	0.0-0	0	0-0	0-0	0	0	0
76	Jordan Redmond		1	0	1	0.0-0	0.0-0	0	0-0	0-0	0	0	0
14	Antonio Clary		0	1	1	0.0-0	0.0-0	0	0-0	0-0	0	0	0
94	Aaron Faumui		0	1	1	0.0-0	0.0-0	0	0-0	0-0	0	0	0
20	Jonas Sanker		0	1	1	0.0-0	0.0-0	0	0-0	0-0	0	0	0
		Totals	33	46	79	0.0-0	4.0-8	0	0-0	0-0	5	0	2



WAKE FOREST

			Drive Star	ted		Drive E	Ended	Consu	med
Team	Qtr	Spot	Time	Obtained	Spot	Time	How lost	PI - Yds	TOP
WFU	1st	WFU25	15:00	Kickoff	uva00	12:19	*TOUCHDOWN	9 - 75	02:41
WFU		WFU05	06:27	Downs	uva28	02:34	*FIELD GOAL	12 - 67	03:53
WFU	2nd	WFU25	12:07	Kickoff	uva00	09:25	*TOUCHDOWN	7 - 75	02:42
WFU		WFU24	06:26	Punt	uva05	01:31	*FIELD GOAL	15 - 71	04:55
WFU	3rd	WFU17	12:37	Kickoff	uva00	09:02	*TOUCHDOWN	9 - 83	03:35
WFU		WFU25	05:02	Kickoff	uva00	01:42	*TOUCHDOWN	9 - 75	03:20
WFU		uva44	00:43	Punt	uva17	12:56	*FIELD GOAL	7 - 27	02:47
WFU	4th	WFU33	10:14	Downs	WFU37	08:25	Punt	3 - 4	01:49
WFU		uva50	06:49	Fumble	uva46	05:43	Punt	3 - 4	01:06
WFU		uva47	05:34	Interception	uva43	02:55	Punt	3 - 4	02:39

Wake Forest	Q1	Q2	Q3	Q4	H1	H2	Total
Time of possession	06:34	07:37	07:38	07:38	14:11	15:16	29:27
3rd down conversions	3-4	0-4	3-5	0-3	3-8	3-8	6-16
Average field position	WFU15	WFU25	WFU33	WFU45	WFU20	WFU39	WFU31
4th down conversions	0-0	1-1	1-1	0-0	1-1	1-1	2-2

VIRGINIA

			Drive Star	ted		Drive E	inded	Consumed		
Team	Qtr	Spot	Time	Obtained	Spot	Time	How lost	PI - Yds	TOP	
uva	1st	uva28	12:13	Kickoff	WFU05	06:27	Downs	15 - 67	05:46	
uva		uva25	02:34	Kickoff	WFU04	12:07	*FIELD GOAL	10 - 71	05:27	
uva	2nd	uva25	09:25	Kickoff	uva32	06:26	Punt	8 - 7	02:59	
uva		uva35	01:31	Kickoff	uva36	00:00	End of half	6 - 1	01:31	
uva	3rd	uva15	15:00	Kickoff	WFU00	12:37	*TOUCHDOWN	7 - 85	02:23	
uva		uva08	09:02	Kickoff	WFU00	05:02	*TOUCHDOWN	9 - 92	04:00	
uva		uva08	01:42	Kickoff	uva10	00:43	Punt	3 - 2	00:59	
uva	4th	uva25	12:56	Kickoff	WFU33	10:14	Downs	11 - 42	02:42	
uva		uva19	08:25	Punt	uva50	06:49	Fumble	4 - 31	01:36	
uva		uva12	05:43	Punt	uva12	05:34	Interception	1 - 0	00:09	
uva		uva02	02:55	Punt	WFU05	00:00	End of half	13 - 93	02:55	

Virginia	Q1	Q2	Q3	Q4	H1	H2	Total
Time of possession	08:26	07:23	07:22	07:22	15:49	14:44	30:33
3rd down conversions	2-4	2-4	1-2	3-6	4-8	4-8	8-16
Average field position	uva27	uva30	uva10	uva15	uva28	uva13	uva18
4th down conversions	0-1	0-0	0-0	0-2	0-1	0-2	0-3





			Drive Star	ted		Drive E	Ended	Consur	med
Team	Qtr	Spot	Time	Obtained	Spot	Time	How lost	PI - Yds	TOP
WFU	1st	WFU25	15:00	Kickoff	uva00	12:19	*TOUCHDOWN	9 - 75	02:41
uva		uva28	12:13	Kickoff	WFU05	06:27	Downs	15 - 67	05:46
WFU		WFU05	06:27	Downs	uva28	02:34	*FIELD GOAL	12 - 67	03:53
uva		uva25	02:34	Kickoff	WFU04	12:07	*FIELD GOAL	10 - 71	05:27
WFU	2nd	WFU25	12:07	Kickoff	uva00	09:25	*TOUCHDOWN	7 - 75	02:42
uva		uva25	09:25	Kickoff	uva32	06:26	Punt	8 - 7	02:59
WFU		WFU24	06:26	Punt	uva05	01:31	*FIELD GOAL	15 - 71	04:55
uva		uva35	01:31	Kickoff	uva36	00:00	End of half	6 - 1	01:31
uva	3rd	uva15	15:00	Kickoff	WFU00	12:37	*TOUCHDOWN	7 - 85	02:23
WFU		WFU17	12:37	Kickoff	uva00	09:02	*TOUCHDOWN	9 - 83	03:35
uva		uva08	09:02	Kickoff	WFU00	05:02	*TOUCHDOWN	9 - 92	04:00
WFU		WFU25	05:02	Kickoff	uva00	01:42	*TOUCHDOWN	9 - 75	03:20
uva		uva08	01:42	Kickoff	uva10	00:43	Punt	3 - 2	00:59
WFU		uva44	00:43	Punt	uva17	12:56	*FIELD GOAL	7 - 27	02:47
uva	4th	uva25	12:56	Kickoff	WFU33	10:14	Downs	11 - 42	02:42
WFU		WFU33	10:14	Downs	WFU37	08:25	Punt	3 - 4	01:49
uva		uva19	08:25	Punt	uva50	06:49	Fumble	4 - 31	01:36
WFU		uva50	06:49	Fumble	uva46	05:43	Punt	3 - 4	01:06
uva		uva12	05:43	Punt	uva12	05:34	Interception	1 - 0	00:09
WFU		uva47	05:34	Interception	uva43	02:55	Punt	3 - 4	02:39
uva		uva02	02:55	Punt	WFU05	00:00	End of half	13 - 93	02:55



WAKE FOREST

VIRGINIA

Pos	##	OFFENSE	Pos	##	OFFENSE
RB	1	Beal-Smith, Christian	TE	0	Woods, Jelani
WR	5	Roberson, Jaquarii	WR	3	Wicks, Dontayvion
WR	9	Perry, A.T.	WR	4	Kemp, Billy
QB	10	Hartman, Sam	QB	5	Armstrong, Brennan
TE	23	Chapman, Brandon	RB	7	Hollins, Mike
OL	50	Tom, Zach	OL	52	Bissinger, Joe
OL	55	Jurgens, Michael	OL	54	Nelson, Ryan
OL	59	Ngassam Nya, Loic	OL	55	Oluwatimi, Olusegun
OL	62	Gordon, DeVonte	OL	69	Glaser, Chris
OL	79	Maginn, Sean	OL	72	Swoboda, Ryan
WR	83	Morin, Taylor	WR	99	Thompson, Keytaon
Pos	##	DEFENSE	Pos	##	DEFENSE
Pos DL	## 1	DEFENSE Kamara, Sulaiman	Pos DB	## 1	DEFENSE Grant, Nick
	## 1 4				
DL	1	Kamara, Sulaiman	DB	1	Grant, Nick
DL DE	1 4	Kamara, Sulaiman Johns, JaCorey	DB DB	1 2	Grant, Nick Cross, De'Vante
DL DE LB	1 4 5	Kamara, Sulaiman Johns, JaCorey Smenda, Jr., Ryan	DB DB DB	1 2 3	Grant, Nick Cross, De'Vante Johnson, Anthony
DL DE LB DB	1 4 5 6	Kamara, Sulaiman Johns, JaCorey Smenda, Jr., Ryan Taylor, Ja'Sir	DB DB DB LB	1 2 3 6	Grant, Nick Cross, De'Vante Johnson, Anthony Jackson, Nick
DL DE LB DB LB	1 4 5 6 12	Kamara, Sulaiman Johns, JaCorey Smenda, Jr., Ryan Taylor, Ja'Sir Masterson, Luke	DB DB LB LB	1 2 3 6 7	Grant, Nick Cross, De'Vante Johnson, Anthony Jackson, Nick Taylor, Noah
DL DE LB DB LB DB	1 4 5 6 12	Kamara, Sulaiman Johns, JaCorey Smenda, Jr., Ryan Taylor, Ja'Sir Masterson, Luke Redd, Traveon	DB DB DB LB LB	1 2 3 6 7 13	Grant, Nick Cross, De'Vante Johnson, Anthony Jackson, Nick Taylor, Noah Stewart, Hunter
DL DE LB DB LB DB DB	1 4 5 6 12 17 20	Kamara, Sulaiman Johns, JaCorey Smenda, Jr., Ryan Taylor, Ja'Sir Masterson, Luke Redd, Traveon Davis, Coby	DB DB DB LB LB LB DB	1 2 3 6 7 13 23	Grant, Nick Cross, De'Vante Johnson, Anthony Jackson, Nick Taylor, Noah Stewart, Hunter Cypress II, Fentrell
DL DE LB DB LB DB DB DB	1 4 5 6 12 17 20 24	Kamara, Sulaiman Johns, JaCorey Smenda, Jr., Ryan Taylor, Ja'Sir Masterson, Luke Redd, Traveon Davis, Coby Holmes, Gavin	DB DB DB LB LB LB DB	1 2 3 6 7 13 23 29	Grant, Nick Cross, De'Vante Johnson, Anthony Jackson, Nick Taylor, Noah Stewart, Hunter Cypress II, Fentrell Blount, Joey

Wake Forest

0-Turner, Christian, 0-Hardimon, Tyriq, 2-Vilain, Luiji, 2-Stewart, Donald, 4-Sciba, Nick, 7-Williams, Tyler, 7-Greene, Donavon, 8-Wingfield, Isaiah, 9-Garnes, Chelen, 13-Williams, Ke'Shawn, 14-Ellison, Justice, 15-Hudson, Jaylen, 18-Trujillo, K.J., 21-Jones, Chase, 22-Williams, AJ, 25-Roberts, J.J., 27-Mustapha, Malik, 28-Keith, Zion, 28-Cooley, Quinton, 29-Carson, Caelen, 30-Davis, Jasheen, 34-Ranson, Zach, 35-Wayman, Kendron, 36-Mora, Ivan, 39-Francis, Royce, 44-Williams, Justin, 45-Andersen, Nick, 46-Taylor, DJ, 52-Clapp, Spencer, 74-Petitbon, Luke, 80-Banks, Jahmal, 82-Boll, Trey, 85-Whiteheart, Blake, 88-Murphy, Zach, 90-Zuhr, Jacob, 91-Pointer, Kevin

Virginia

2-Henry, Ra'Shaun, 4-Brown, Elliott, 5-Chalmers, Chayce, 8-Bratton, Darrius, 9-King, Coen, 10-Smiley III, Ben, 11-Hayes, Josh, 11-Armstead, Iraken, 13-Rayman, Jared, 14-Clary, Antonio, 15-Jones, Perris, 16-Finn, Jacob, 17-Starling, Demick, 18-Mitchell, Hayden, 19-Agunloye, Olasunkonmi, 20-Sanker, Jonas, 25-White, Joseph, 26-Darrington, Devin, 27-Long, Langston, 28-Ahern, Josh, 30-Jackson, James, 32-Walker Jr., Ronnie, 33-Weeks, West, 44-Wood Jr., Sackett, 45-Malani, Nusi, 47-Harrison, T.C., 53-Farrell, Brendan, 57-Finkelston, Tucker, 59-Caracciolo, Danny, 65-Leech, Jonathan, 66-Duenkel, Justin, 68-Taylor, Logan, 76-Redmond, Jordan, 80-Wentz, Luke, 82-Rawlings, Joshua, 85-Misch, Grant, 86-Fields, Malachi, 95-Atariwa, Adeeb, 98-Rodriguez, Jacob



R1

P2

R3

P4

P1

P4

R5

P6

P7

P8

P8

1st Quarter

Virginia wins toss and defers; WFU will receive; uva will defend South end-zone.

#66 J.Duenkel kickoff 65 yards to the WFU00, Touchback.

Wake Forest drive starts at 15:00

1-10 WFU25 #1 C.Beal-Smith rush for 5 yards gain to the WFU30 (#13 H.Stewart). 2-5

WFU30 #1 C.Beal-Smith rush for 4 yards gain to the WFU34 (#6 N.Jackson; #13 H.Stewart). WFU34 #1 C.Beal-Smith rush for 5 yards gain to the WFU39 (#90 J.Carter; #29 J.Blount), 1ST DOWN. 3-1

1-10 WFU39 #10 S.Hartman pass incomplete to #9 A.Perry.

2-10 WFU39 #10 S.Hartman pass complete to #59 L.Ngassam Nya for 5 yards to the WFU44, End Of Play.

WFU44 #10 S.Hartman pass complete to #9 A.Perry for 6 yards to the WFU50, End Of Play, 1ST DOWN. 3-5

1-10 WFU50 #10 S.Hartman pass complete to #5 J.Roberson for 9 yards to the uva41, End Of Play.

#1 C.Beal-Smith rush for 2 yards gain to the uva39 (#6 N.Jackson), 1ST DOWN. 2-1 uva41 1-10 uva39 #10 S.Hartman pass complete to #83 T.Morin for 39 yards to the uva00 TOUCHDOWN, clock 12:19, 1ST DOWN.

uva03 #4 N.Sciba kick attempt good.

Wake Forest 7, Virginia 0.

9 plays, 75 yards, 02:41

#36 I.Mora kickoff 65 yards to the uva00 #7 M.Hollins return 28 yards to the uva28 (#1 C.Beal-Smith).

Virginia drive starts at 12:13

1-10 uva28 #7 M.Hollins rush for 7 yards gain to the uva35 (#17 T.Redd). 2-3 uva35

PENALTY uva False Start (#55 O.Oluwatimi) 5 yards from uva35 to uva30. NO PLAY. 2-8 uva30 #5 B.Armstrong pass complete to #7 M.Hollins for 10 yards to the uva40 (#17 T.Redd; #5 R.Smenda, Jr.), 1ST DOWN.

1-10 uva40 #5 B.Armstrong pass incomplete to #3 D.Wicks.

#5 B.Armstrong rush for 7 yards gain to the uva47 (#20 C.Davis; #1 S.Kamara). 2-10 uva40

uva47 3-3 #5 B.Armstrong pass complete to #3 D.Wicks for 14 yards to the WFU39 (#6 J.Taylor), 1ST DOWN.

P2 #7 M.Hollins rush for 5 yards gain to the WFU34 (#12 L.Masterson; #4 J.Johns) PENALTY WFU Personal Foul 15 yards 1-10 WFU39 X3

from WFU34 to WFU19, 1ST DOWN.

1-10 WFU19 #5 B.Armstrong rush for 9 yards loss to the WFU28 (#12 L.Masterson).

2-19 WFU28 #5 B.Armstrong pass incomplete to #85 G.Misch.

WFU28 #5 B.Armstrong pass complete to #3 D.Wicks for 20 yards to the WFU08 (#29 C.Carson), 1ST DOWN. 3-19

WFU08 #5 B.Armstrong rush for 1 yard loss to the WFU09, out of bounds. 1-G

2-G WFU09 #5 B.Armstrong pass incomplete to #4 B.Kemp.

3-G WFU09 #5 B.Armstrong pass incomplete to #3 D.Wicks PENALTY WFU Holding (#6 J.Taylor) 5 yards from WFU09 to WFU04, 1ST X5 DOWN. NO PLAY.

(07:46) Timeout by WFU.

WFU04 1-G #5 B.Armstrong rush for 2 yards loss to the WFU06 (#4 J.Johns).

2-G WFU06 #7 M.Hollins rush for 1 yard gain to the WFU05 (#20 C.Davis).

(06:35) Timeout by uva.

3-G WFU05 #5 B.Armstrong pass incomplete to #0 J.Woods broken up by #20 C.Davis.

WFU05 #5 B.Armstrong pass incomplete to #3 D.Wicks broken up by #29 C.Carson. 4-G

15 plays, 67 yards, 05:46

Wake Forest drive starts at 06:27

1-10 WFU05 #1 C.Beal-Smith rush for 12 yards gain to the WFU17 (#29 J.Blount), 1ST DOWN.

1-10 WFU17 #1 C.Beal-Smith rush for 5 yards gain to the WFU22 (#7 N.Taylor).

WFU22 #1 C.Beal-Smith rush for 3 yards gain to the WFU25 (#23 F.Cypress II) 2-5

WFU25 #10 S.Hartman pass complete to #5 J.Roberson for 7 yards to the WFU32, out of bounds, 1ST DOWN. 3-2

WFU32 #1 C.Beal-Smith rush for 3 yards gain to the WFU35 (#90 J.Carter). 1-10

WFU35 #10 S.Hartman pass complete to #9 A.Perry for 12 yards to the WFU47 (#23 F.Cypress II), 1ST DOWN. 2-7

1-10 WFU47 PENALTY uva Offside (#13 H.Stewart) 5 yards from WFU47 to uva48. NO PLAY.

#10 S.Hartman pass incomplete to #9 A.Perry QB hurried by #4 E.Brown. 1-5 uva48

2-5 uva48 #10 S.Hartman pass complete to #85 B.Whiteheart for 20 yards to the uva28 (#23 F.Cypress II), 1ST DOWN.

1-10 uva28 #1 C.Beal-Smith rush for 1 yard loss to the uva29 (#95 A.Atariwa).

2-11 uva29 #1 C.Beal-Smith rush for 1 yard gain to the uva28 (#7 N.Taylor).

3-10 uva28 #10 S.Hartman pass incomplete to #5 J.Roberson broken up by #3 A.Johnson.

4-10 uva28 #4 N.Sciba field goal attempt from 46 yards GOOD, clock 02:34

Wake Forest 10, Virginia 0.

12 plays, 67 yards, 03:53 #36 I.Mora kickoff 65 yards to the uva00, Touchback.

Virginia drive starts at 02:34

1-10 uva25 #5 B.Armstrong pass complete to #4 B.Kemp for 13 yards to the uva38 (#12 L.Masterson), out of bounds, 1ST DOWN. P6 #5 B.Armstrong pass complete to #4 B.Kemp for 6 yards to the uva44 (#6 J.Taylor). 1-10 uva38

#5 B.Armstrong pass complete to #4 B.Kemp for 6 yards to the uva50 (#9 C.Gárnes), 1ST DOWN. 2-4 uva44 1-10 uva50 #5 B.Armstrong pass complete to #3 D.Wicks for 21 yards to the WFU29 (#29 C.Carson), 1ST DOWN.

1-10 WFU29 #5 B.Armstrong pass complete to #2 R.Henry for 9 yards to the WFU20 (#6 J.Taylor).

		Time	1st Downs			Conve	ersions				
Summary	Score	Poss	R	Р	X	Т	3rd	4td	Rushing	Passing	Penalties
Wake Forest	10	06:34	3	5	0	8	3-4	0-0	10-39	7-10-0-98	2-20
Virginia	0	08:26	0	6	2	8	2-3	0-1	7-8	8-13-0-99	2-10



7-0

10-0

FIRST QUARTER									W	FU				uva		
Score										0				0		
FIRST DOWNS										8				8		
RUSHES-YARDS (NE	T)								10	-39				7-8		
PASSING YDS (NET)									(98				99		
Passes Cmp-Att-Int									7-	0-0				8-13-0)	
TOTAL OFFENSE PL	AYS-YAF	RDS							20-	137				20-10	7	
Fumble Returns-Yards									C	-0				0-0		
Punt Returns-Yards									C	-0				0-0		
Kickoff Returns-Yards									C	-0				1-28		
Interception Returns-Y	ards								C	-0				0-0		
Punts (Number-Avg)									0-	0.0				0-0.0		
Fumbles-Lost									C	-0				0-0		
Penalties-Yards									2	20				2-10		
Possession Time									06	:34				08:26	5	
Third-Down Conversion	าร								3 (of 4				2 of 3	3	
Fourth-Down Conversion	ons								0 (of 0				0 of 1		
Red-Zone Scores-Char	nces								C	-0				1-2		
	WA	KE F	OREST								VIRG	INIA				
Rushing	No.	Gain	Loss	Net	TD	Lg	Avg	Rushing		No.	Gain	Loss	Net	TD	Lg	Αv
Christian Beal-Smith	10	40	1	39	0	12	3.9	Mike Hollins	3	3	13	0	13	0	7	4.3
								Brennan Arı	mstrong	4	7	12	-5	0	7	-1.2
Passing	C-A-	l	Yds	TD	Long	g	Sack	Passing		C-A-	I	Yds	TD	Long	9	Sack
Sam Hartman	7-10-0	0	98	1	39		0	Brennan Arı	mstrong	8-13-	0	99	0	21		0
Receiving	TAR	No.	Yards	YΑ	C	TD	Long	Receiving		TAR	No.	Yards	s Y	AC '	TD	Long
A.T. Perry	4	2	18	2		0	12	Dontayvion	Wicks	5	3	55		1	0	21
Jaquarii Roberson	3	2	16	-1		0	9	Billy Kemp		4	3	25	2	1	0	13
Taylor Morin	1	1	39	0		1	39	Mike Hollins	3	1	1	10	8	3	0	10
Blake Whiteheart	1	1	20	14	1	0	20	Ra'Shaun H	lenry	1	1	9	()	0	9
Punting	No.	Yds	Avg	Lon	g	In20	ТВ	Punting		No.	Yds	Avg	Loi	ng	In20	ТВ
Punt Returns	No.		Yards	7	ΓD	L	.ong	Punt Retur	ns	No.		Yards		TD	L	.ong
Kick Returns	No.		Yards	7	ΓD	L	.ong	Kick Return	ns	No.		Yards		TD	L	.ong
								Mike Hollins	5	1		28		0		28
Tackles	UA-A	4	Total	5	Sacks		TFL	Tackles		UA-	A	Total		Sacks		TFL
Ja'Sir Taylor	3-0		3		0.0		0.0	Fentrell Cyp	oress II	3-0		3		0.0		0.0
Luke Masterson	2-1		3		0.0		1.0	Hunter Stev	vart	1-1		2		0.0		0.0
Caelen Carson	2-0		2		0.0		0.0	Jahmeer Ca	arter	1-1		2		0.0		0.0
Coby Davis	1-1		2		0.0		0.0	Joey Blount	t	1-1		2		0.0		0.0
Qtr Time Scoring F	Plav															V-H



1st 12:19 WFU - #83 T.Morin 39 yd pass from #10 S.Hartman (#4 N.Sciba kick), 9-75, 02:41

1st 02:34 WFU - #4 N.Sciba 46 yd FG, 12-67, 03:53

P12

		2nd Quarter	
2-1		#5 B.Armstrong pass complete to #4 B.Kemp for 8 yards to the WFU12 (#28 Z.Keith), out of bounds, 1ST DOWN.	P9
		#5 B.Armstrong pass complete to #4 B.Kemp for 2 yards loss to the WFU14 (#30 J.Davis).	
		#5 B.Armstrong rush for 8 yards gain to the WFU06 (#29 C.Carson), out of bounds. #5 B.Armstrong rush for 2 yards gain to the WFU04 (#45 N.Andersen).	
4-2		#66 J.Duenkel field goal attempt from 21 yards GOOD, clock 12:07.	
	****	Wake Forest 10, Virginia 3.	
		10 plays, 71 yards, 05:27	
		#66 J.Duenkel kickoff 65 yards to the WFU00, Touchback.	
		drive starts at 12:07	_
		#14 J.Ellison rush for 63 yards gain to the uva12 (#3 A.Johnson), 1ST DOWN.	R9
		#14 J.Ellison rush for 4 yards gain to the uva08 (#6 N.Jackson; #29 J.Blount).	
2-6 3-9	uva08 uva11	#14 J.Ellison rush for 3 yards loss to the uva11 (#6 N.Jackson; #90 J.Carter). #10 S.Hartman rush for 4 yards gain to the uva07 (#2 D.Cross) PENALTY uva Holding (#11 J.Hayes) 4 yards from uva07 to	V10
3-9	uvaii	uva03, 1ST DOWN.	ΛIU
3-1	uva03	#14 J.Ellison rush for 0 yards to the uva03 (#2 D.Cross).	
_		(10:27) Timeout by WFÚ.	
4-1	uva03	#10 S.Hartman rush for 2 yards gain to the uva01 (#28 J.Ahern), 1ST DOWN.	R11
1-G	uva01	#14 J.Ellison rush for 1 yard gain to the uva00 TOUCHDOWN, clock 09:25.	
	uva03	#4 N.Sciba kick attempt good.	
		Wake Forest 17, Virginia 3.	
		7 plays, 75 yards, 02:42 #36 I.Mora kickoff 65 yards to the uva00, Touchback.	
Virai	nia drive	starts at 09:25	
_	uva25	#5 B.Armstrong sacked for loss of 2 yards to the uva23 (#4 J.Johns).	
	uva23	#5 B.Armstrong pass incomplete to #4 B.Kemp broken up by #5 R.Smenda, Jr	
	uva23	#5 B.Armstrong pass complete to #3 D.Wicks for 14 yards to the uva37 (#29 C.Carson), 1ST DOWN.	P10
	uva37	#5 B.Armstrong pass complete to #4 B.Kemp for 7 yards to the uva44 (#20 C.Davis).	
	uva44	#7 M.Hollins rush for 4 yards gain to the uva48 (#21 C.Jones), 1ST DOWN.	R11
	uva48	#5 B.Armstrong sacked for loss of 6 yards to the uva42 (#40 R.Bothroyd).	
2-10	uva42	#5 B.Armstrong pass complete to #99 K.Thompson for 26 yards to the WFU32 (#20 C.Davis) PENALTY uva Holding (#72 R.Swoboda) 10 yards from uva42 to uva32. NO PLAY.	
2-26	uva32	#5 B.Armstrong pass incomplete.	
	uva32	#5 B.Armstrong pass incomplete to #7 M.Hollins.	
		(06:33) Timeout by uva.	
4-26	uva32	#16 J.Finn punt 44 yards to the WFU24 fair catch by #83 T.Morin at WFU24.	
147-1-		8 plays, 7 yards, 02:59	
		drive starts at 06:26	
		#10 S.Hartman pass incomplete to #2 D.Stewart broken up by #90 J.Carter.	P12
		#10 S.Hartman pass complete to #83 T.Morin for 15 yards to the WFU39 (#23 F.Cypress II), 1ST DOWN. #0 C.Turner rush for 9 yards gain to the WFU48 (#7 N.Taylor; #23 F.Cypress II).	112
2-1		#0 C.Turner rush for 6 yards gain to the uva46 (#4 E.Brown; #29 J.Blount), 1ST DOWN.	R13
		#10 S.Hartman pass incomplete to #2 D.Stewart.	
2-10	uva46	#0 C.Turner rush for 7 yards gain to the uva39 (#2 D.Cross).	
3-3	uva39	#0 C.Turner rush for 2 yards gain to the uva37 (#3 A.Johnson).	
4-1	uva37	#10 S.Hartman rush for 0 yards to the uva37 (#6 N.Jackson) PENALTY uva Offside (#91 M.Alonso) 5 yards from uva37 to	X14
1 10		uva32, 1ST DOWN. NO PLAY.	
2-3	uva32 uva25	#0 C.Turner rush for 7 yards gain to the uva25 (#29 J.Blount). #0 C.Turner rush for 4 yards gain to the uva21 (#6 N.Jackson; #29 J.Blount), 1ST DOWN.	R15
	uva23 uva21	#0 C.Turner rush for 6 yards gain to the uva15 (#7 N.Taylor; #13 H.Stewart).	1113
2-4	uva15	#10 S.Hartman pass complete to #13 K.Williams for 5 yards to the uva10 (#29 J.Blount), 1ST DOWN.	P16
1-G	uva10	#0 C.Turner rush for 5 yards gain to the uva05 (#3 A.Johnson; #6 N.Jackson).	
		(01:43) Timeout by uva.	
2-G	uva05	#10 S.Hartman pass incomplete to #83 T.Morin broken up by #2 D.Cross.	
3-G	uva05	#10 S.Hartman pass incomplete to #83 T.Morin broken up by #29 J.Blount.	
4-G	uva05	#4 N.Sciba field goal attempt from 23 yards GOOD, clock 01:31. Wake Forest 20, Virginia 3.	
<u> </u>		, 3	
		15 plays, 71 yards, 04:55 #36 I.Mora kickoff 62 yards to the uva03, out of bounds.	
Virai	nia drive	starts at 01:31	
_	uva35	#5 B.Armstrong sacked for loss of 6 yards to the uva29 (#12 L.Masterson).	
	uva29	#5 B.Armstrong pass complete to #0 J.Woods for 13 yards to the uva42 (#28 Z.Keith).	_

#5 B.Armstrong pass complete to #0 J.Woods for 13 yards to the uva42 (#28 Z.Keitn).
#5 B.Armstrong pass complete to #3 D.Wicks for 3 yards to the uva45 (#29 C.Carson), 1ST DOWN. 3-3 uva42

1-10 uva45 #5 B.Armstrong sacked for loss of 10 yards to the uva35 (#17 T.Redd).

2-20 uva35 #5 B.Armstrong pass incomplete to #3 D.Wicks.

#5 B.Armstrong rush for 1 yard gain to the uva36 (#2 L.Vilain).

6 plays, 1 yards, 01:31

		Time		1st D	owns		Conve	ersions			
Summary	Score	Poss	R	Р	X	Т	3rd	4td	Rushing	Passing	Penalties
Wake Forest	10	07:37	4	2	2	8	0-3	1-1	15-117	2-6-0-20	0-0
Virginia	3	07:23	1	3	0	4	2-5	0-0	89	6-10-0-43	3-19



2nd 09:25 WFU - #14 J.Ellison 1 yd rush (#4 N.Sciba kick), 7-75, 02:42

2nd 01:31 WFU - #4 N.Sciba 23 yd FG, 15-71, 04:55

Date: Sep 24, 2021 Site: Charlottesville, Virginia Stadium: Scott Stadium Attendance: 38699

7-3

10-3

SECOND QUARTER Score FIRST DOWNS								,	WFU						
FIRST DOWNS									WFU				uva		
									10				3		
									8				4		
RUSHES-YARDS (NET)							1	5-117				89		
PASSING YDS (NET)									20				43		
Passes Cmp-Att-Int								1	2-6-0				6-10-0)	
TOTAL OFFENSE PLA	YS-YAR	DS						2	1-137				18-34		
Fumble Returns-Yards									0-0				0-0		
Punt Returns-Yards									0-0				0-0		
Kickoff Returns-Yards									0-0				0-0		
nterception Returns-Ya	ırds								0-0				0-0		
Punts (Number-Avg)									0-0.0				1-44.0)	
-umbles-Lost									0-0				0-0		
Penalties-Yards									0-0				3-19		
Possession Time								(7:37				07:23		
Third-Down Conversions	S							(of 3				2 of 5	i	
Fourth-Down Conversion	ns							1	of 1				0 of 0)	
Red-Zone Scores-Chan	ces								2-2				0-0		
	WA	KE FC	DREST							VIRG	INIA				
Rushing	No.	Gain	Loss	Net	TD	Lg	Avg	Rushing	No.	Gain	Loss	Net	TD	Lg	F
Justice Ellison	5	68	3	65	1	63	13.0	Mike Hollins	1	4	0	4	0	4	
Christian Turner	8	46	0	46	0	9	5.8	Brennan Armstrong	7	11	24	-13	0	8	-
Sam Hartman	2	6	0	6	0	4	3.0								
Passing	C-A-I	Y	ds T	D.	Long	l	Sack	Passing	C-A	-l	Yds	TD	Long	j	Sa
Sam Hartman	2-6-0	2	20	0	15		0	Brennan Armstrong	6-10	-0	43	0	14		4
Receiving	TAR	No.	Yards	Y	AC .	TD	Long	Receiving	TAR	No.	Yards	YΑ	C .	ΤD	Lo
Taylor Morin	3	1	15	5	5	0	15	Billy Kemp	4	3	13	3		0	8
Ke'Shawn Williams	1	1	5	6	3	0	5	Dontayvion Wicks	3	2	17	1		0	1
Donald Stewart	2	0	0	C)	0	0	Jelani Woods	1	1	13	3		0	1
								Mike Hollins	1	0	0	0		0	(
Punting	No.	Yds	Avg	Lor	ng	In20	ТВ	Punting	No.	Yds	Avg	Lon	ıg	In20	
								Jacob Finn	1	44	44.0	44		0	
Punt Returns	No.		Yards	•	TD	I	_ong	Punt Returns	No.		Yards	-	ΓD	L	.ong
Kick Returns	No.		Yards		TD	ı	_ong	Kick Returns	No.		Yards	-	ΓD	L	ong
Tackles	UA-A		Total	:	Sacks		TFL	Tackles	UA-	·A	Total		Sacks		TF
Caelen Carson	3-0		3		0.0		0.0	Joey Blount	2-3	3	5		0.0		0.
Zion Keith	2-0		2		0.0		0.0	Nick Jackson	0-4	1	4		0.0		0.
Chase Jones	1-0		1		0.0		0.0	Anthony Johnson	2-	1	3		0.0		0.
Coby Davis	1-0		1		0.0		0.0	De'Vante Cross	3-0)	3		0.0		0.
Qtr Time Scoring PI	lay														V
2nd 12:07 uva - #66 J		21 vd	FG. 10-7	1. 05:2	27										(



R19

P20

3rd Quarter

#36 I.Mora kickoff 64 yards to the uva01 #7 M.Hollins return 14 yards to the uva15 (#27 M.Mustapha).

Virgii	nia drive	starts at 15:00	
1-10	uva15	#5 B.Armstrong pass incomplete to #0 J.Woods.	
2-10	uva15	#5 B.Armstrong pass complete to #3 D.Wicks for 9 yards to the uva24 (#20 C.Davis; #21 C.Jones).	
3-1	uva24	#7 M.Hollins rush for 7 yards gain to the uva31 (#17 T.Redd; #5 R.Smenda, Jr.), 1ST DOWN.	R13
1-10	uva31	#5 B.Armstrong pass complete to #2 R.Henry for 21 yards to the WFU48 (#24 G.Holmes), 1ST DOWN.	P14
1-10	WFU48	#5 B.Armstrong rush for 31 yards gain to the WFU17 (#21 C.Jones), out of bounds, 1ST DOWN.	R15
1-10	WFU17	#5 B.Armstrong pass incomplete to #2 R.Henry.	
2-10	WFU17	#5 B.Armstrong pass complete to #0 J.Woods for 17 yards to the WFU00 TOUCHDOWN, clock 12:37, 1ST DOWN.	P16

Wake Forest 20, Virginia 10.

7 plays, 85 yards, 02:23

#66 J.Duenkel kickoff 63 yards to the WFU02 #13 K.Williams return 15 yards to the WFU17 (#26 D.Darrington).

wake	e Forest o	arive starts at 12:37	
1-10	WFU17	#10 S.Hartman pass complete to #83 T.Morin for 9 yards to the WFU26 (#23 F.Cypress II; #1 N.Grant).	
2-1	WFU26	#1 C.Beal-Smith rush for 4 yards gain to the WFU30 (#7 N.Taylor; #91 M.Alonso), 1ST DOWN.	R17
1-10	WFU30	#1 C.Beal-Smith rush for 3 yards gain to the WFU33 (#7 N.Taylor; #90 J.Carter).	
2-7	WFU33	#10 S.Hartman pass complete to #5 J.Roberson for 44 yards to the uva23 (#2 D.Cross), out of bounds, 1ST DOWN.	P18
1-10	uva23	#1 C.Beal-Smith rush for 0 yards to the uva23 (#6 N.Jackson; #10 B.Smiley III).	
2-10	uva23	#10 S.Hartman rush for 8 yards gain to the uva15 (#29 J.Blount).	
3-2	uva15	#1 C.Beal-Smith rush for 1 yard gain to the uva14 (#3 A.Johnson; #6 N.Jackson).	

#1 C.Beal-Smith rush for 2 yards gain to the uva12 (#14 A.Clary; #6 N.Jackson), 1ST DOWN. uva14

1-10 uva12 #10 S.Hartman pass complete to #85 B.Whiteheart for 12 yards to the uva00 TOUCHDOWN, clock 09:02, 1ST DOWN.

uva03 #4 N.Sciba kick attempt good.

WFU03 #66 J.Duenkel kick attempt good

Wake Forest 27, Virginia 10.

9 plays, 83 yards, 03:35

#36 I.Mora kickoff 62 yards to the uva03 #7 M.Hollins return 33 yards to the uva36 (#36 I.Mora) PENALTY uva Holding (#25 J.White) 8 yards from uva16 to uva08.

Virginia drive starts at 09:02

• 9		Ctarto at 00102	
1-10	uva08	#26 D.Darrington rush for 2 yards gain to the uva10 (#12 L.Masterson).	
2-8	uva10	#5 B.Armstrong pass complete to #86 M.Fields for 11 yards to the uva21 (#29 C.Carson), 1ST DOWN.	P17
1-10	uva21	PENALTY WFU Illegal Substitution 5 yards from uva21 to uva26. NO PLAY.	
1-5	uva26	#5 B.Armstrong sacked for loss of 6 yards to the uva20 (#12 L.Masterson).	
2-11	uva20	#5 B.Armstrong pass complete to #2 R.Henry for 15 yards to the uva35 (#6 J.Taylor), out of bounds, 1ST DOWN.	P18
1-10	uva35	#5 B.Armstrong pass incomplete QB hurried by #7 T.Williams. The previous play is under review. The ruling on the field has	
		been overturned. The pass was incomplete (OVERTURNED PLAY: #5 B.Armstrong rush for 6 yards loss to the uva29	
		fumbled by #5 B.Armstrong at uva27 forced by #7 T.Williams recovered by WFU #2 L.Vilain at uva29, End Of Play).	
		#5 B.Armstrong pass complete to #0 J.Woods for 32 yards to the WFU33 (#12 L.Masterson), out of bounds, 1ST DOWN.	P19
1-10	WFU33	#5 B.Armstrong pass complete to #26 D.Darrington for 7 yards to the WFU26 (#46 D.Taylor).	
		#5 B.Armstrong pass complete to #85 G.Misch for 4 yards to the WFU22, out of bounds, 1ST DOWN.	P20
1-10	WFU22	#5 B.Armstrong pass complete to #3 D.Wicks for 22 yards to the WFU00 TOUCHDOWN, clock 05:02, 1ST DOWN.	P21
	WFU03	#53 B.Farrell kick attempt good.	

Wake Forest 27, Virginia 17.

9 plays, 92 yards, 04:00

#53 B.Farrell kickoff 65 yards to the WFU00, Touchback.

Wake Forest drive starts at 05:02

1-10	VVFU25	#14 J.Ellison rush for 2 yards gain to the WFO27 (#6 N.Jackson; #94 A.Faumur).	
2-8	WFU27	#10 S.Hartman pass complete to #9 A.Perry for 7 yards to the WFU34 (#3 A.Johnson).	
3-1	WFU34	#14 J.Ellison rush for 2 yards gain to the WFU36 (#91 M.Alonso), 1ST DOWN.	R21
1-10	WFU36	#10 S.Hartman pass complete to #5 J.Roberson for 31 yards to the uva33 (#1 N.Grant), 1ST DOWN.	P22
1-10	uva33	#14 J.Ellison rush for 9 yards gain to the uva24 (#4 E.Brown; #2 D.Cross).	
2-1	uva24	#14 J.Ellison rush for 3 yards gain to the uva21 (#4 E.Brown; #10 B.Smiley III) PENALTY uva Offside (#10 B.Smiley III) 5	X23
		yards from uva24 to uva19, 1ST DOWN. NO PLAY.	
1-10	uva19	#0 C Turner rush for 4 yards gain to the uva15 (#29 J Blount)	

2-6 uva15 #10 S.Hartman pass incomplete to #9 A.Perry PENALTY uva Personal Foul (#10 B.Smiley III) 8 yards from uva15 to uva07, X24 1ST DOWN. NO PLAY.

1-G uva07 #0 C.Turner rush for 2 yards gain to the uva05 (#29 J.Blount; #1 N.Grant) PENALTY WFU Illegal Formation 5 yards from uva07 to uva12. NO PLAY.

1-G #10 S.Hartman pass incomplete to #6 J.Taylor QB hurried by #13 H.Stewart PENALTY WFU Illegal Motion declined. uva12

2-G uva12 #10 S.Hartman pass incomplete to #5 J.Roberson.

3-G #10 S.Hartman pass complete to #9 A.Perry for 12 yards to the uva00 TOUCHDOWN, clock 01:42. The previous play is uva12 under review. The ruling on the field is confirmed.

#4 N.Sciba kick attempt good. uva03

Wake Forest 34, Virginia 17.

9 plays, 75 yards, 03:20

#36 I.Mora kickoff 65 yards to the uva00 #7 M.Hollins return 16 yards to the uva16 (#30 J.Davis) PENALTY uva Holding (#9 C.King) 8 yards from uva16 to uva08.

Virginia drive starts at 01:42

- 1-10 uva08 #5 B.Armstrong pass complete to #26 D.Darrington for 2 yards to the uva10 (#12 L.Masterson).
- 2-8 uva10 #5 B.Armstrong pass incomplete to #2 R.Henry.
- #5 B.Armstrong pass incomplete to #3 D.Wicks PENALTY uva Personal Foul declined. 3-8 uva10
- 4-8 #16 J.Finn punt 42 yards to the WFU48 #83 T.Morin return 8 yards to the uva44 (#47 T.Harrison). uva10 3 plays, 2 yards, 00:59





Wake Forest drive starts at 00:43

1-10 uva44 #10 S.Hartman rush for 2 yards gain to the uva42 (#6 N.Jackson; #91 M.Alonso).

		Time 1st Downs				Conve	ersions				
Summary	Score	Poss	R	Р	X	Т	3rd	4td	Rushing	Passing	Penalties
Wake Forest	14	07:38	3	3	2	8	2-3	1-1	11-37	6-8-0-115	2-10
Virginia	14	07:22	2	7	0	9	1-2	0-0	4-34	10-15-0-140	4-29



THIRD QUARTER										WFU				uva		
Score										14			14			
FIRST DOWNS									8				9			
RUSHES-YARDS (NE	RUSHES-YARDS (NET)								11-37				4-34			
PASSING YDS (NET)							115				140					
Passes Cmp-Att-Int	Passes Cmp-Att-Int								6-8-0				10-15-0			
TOTAL OFFENSE PL	AYS-YA	ARDS							19-152					19-174	1	
Fumble Returns-Yards	Fumble Returns-Yards								0-0					0-0		
Punt Returns-Yards										1-8				0-0		
Kickoff Returns-Yards									1-15				3-43			
Interception Returns-Y	ards								0-0				0-0			
Punts (Number-Avg)										0-0.0			1-42.0			
Fumbles-Lost										0-0				0-0		
Penalties-Yards										2-10				4-29		
Possession Time									07:38				07:22			
Third-Down Conversion	าร								2 of 3				1 of 2			
Fourth-Down Conversion	ons								1 of 1				0 of 0			
Red-Zone Scores-Char	nces									3-3				1-1		
	W	AKE F	ORES	Т							VIRG	INIA				
Rushing	No.	Gain	Loss	Net	TD	Lg	Avg		Rushing	No.	Gain	Loss	Net	TD	Lg	Avg
Justice Ellison	3	13	0	13	0	9	4.3		Brennan Armstrong	2	31	6	25	0	31	12.5
Christian Beal-Smith	5	10	0	10	0	4	2.0		Mike Hollins	1	7	0	7	0	7	7.0
Sam Hartman	2	10	0	10	0	8	5.0		Devin Darrington 1 2		2	0	2	0	2	2.0
Christian Turner	1	4	0	4	0	4	4.0									
Passing	C-A-	-l \	/ds	TD	Long		Sack		Passing	C-	A-I	Yds	TD	Long	q	Sack

rassing	C-A-I	10	12 11	, LU	ııy	Sack
Sam Hartman	6-8-0	11	15 2	4	4	0
Receiving	TAR	No.	Yards	YAC	TD	Long
Jaquarii Roberson	3	2	75	41	0	44
A.T. Perry	2	2	19	1	1	12
Blake Whiteheart	1	1	12	0	1	12
Taylor Morin	1	1	9	1	0	9
Punting	No.	Yds	Avg	Long	In20	ТВ
Punt Returns	No.	,	Yards	TD	L	.ong
Taudau Marin	-		0	^		0

Punt Returns	No.	Yards	TD	Long					
Taylor Morin	1	8	0	8					
Kick Returns	No.	Yards	TD	Long					
Ke'Shawn Williams	1	15	0	15					
Tackles	UA-A	Total	Sacks	TFL					
Luke Masterson	4-0	4	1.0	1.0					
Chase Jones	1-1	2	0.0	0.0					
Caelen Carson	1-0	1	0.0	0.0					
Coby Davis	0-1	1	0.0	0.0					
Qtr Time Scoring Play									

Passing	C-A-I		Yds	TD	Long	Sack
Brennan Armstrong	10-15	5-0	140	2	32	1
Receiving	TAR	No.	Yards	YA	C TD	Long
Jelani Woods	3	2	49	19	9 1	32
Ra'Shaun Henry	4	2	36	4	0	21
Dontayvion Wicks	3	2	31	5	5 1	22
Devin Darrington	2	2	9	9	0	7
Punting	No.	Yds	Avg	Lor	ng In20	тв
Jacob Finn	1	42	42.0	42	2 0	0
Punt Returns	No.		Yards	•	TD	Long

Kick Returns	No.	Yards	TD	Long
Mike Hollins	3	43	0	16
Tackles	UA-A	Total	Sacks	TFL
Nick Jackson	0-5	5	0.0	0.0
Mandy Alonso	1-2	3	0.0	0.0
Anthony Johnson	1-1	2	0.0	0.0
De'Vante Cross	1-1	2	0.0	0.0
				V-H

3rd 12:37 uva - #0 J.Woods 17 yd pass from #5 B.Armstrong (#66 J.Duenkel kick), 7-85, 02:23	0-7
3rd 09:02 WFU - #85 B.Whiteheart 12 yd pass from #10 S.Hartman (#4 N.Sciba kick), 9-83, 03:35	7-7
3rd 05:02 uva - #3 D.Wicks 22 yd pass from #5 B.Armstrong (#53 B.Farrell kick), 9-92, 04:00	7-14
3rd 01:42 WFU - #9 A.Perry 12 yd pass from #10 S.Hartman (#4 N.Sciba kick), 9-75, 03:20	14-14



	4th Quarter	
2-8 uva42	#1 C.Beal-Smith rush for 34 yards gain to the uva08 (#3 A.Johnson), out of bounds PENALTY WFU Holding 10 yards from	
2-18 WFU48	uva42 to WFU48. NO PLAY. #10 S.Hartman pass incomplete to #2 D.Stewart.	
3-18 WFU48 1-10 uva23	#10 S.Hartman pass complete to #13 K.Williams for 29 yards to the uva23 (#23 F.Cypress II; #29 J.Blount), 1ST DOWN. #10 S.Hartman pass complete to #2 D.Stewart for 8 yards to the uva15 (#3 A.Johnson), out of bounds.	P25
2-2 uva15	#1 C.Beal-Smith rush for 2 yards loss to the uva17 (#91 M.Alonso; #29 J.Blount).	
3-4 uva17 <u>4-4 uva17</u>	#10 S.Hartman pass incomplete to #13 K.Williams PENALTY WFU Personal Foul declined. #4 N.Sciba field goal attempt from 35 yards GOOD, clock 12:56.	
	Wake Forest 37, Virginia 17.	
	7 plays, 27 yards, 02:47 #36 I.Mora kickoff 65 yards to the uva00, Touchback.	
1-10 uva25	e starts at 12:56 #5 B.Armstrong pass incomplete to #2 R.Henry.	
2-10 uva25	#5 B.Armstrong pass incomplete to #98 J.Rodriguez.	Doo
3-10 uva25 1-10 uva48	#5 B.Armstrong rush for 23 yards gain to the uva48 (#24 G.Holmes), out of bounds, 1ST DOWN. #5 B.Armstrong pass complete to #99 K.Thompson for 16 yards to the WFU36 (#12 L.Masterson; #40 R.Bothroyd), 1ST	R22 P23
1-10 WFU36	DOWN. #5 B.Armstrong pass incomplete to #85 G.Misch.	
2-10 WFU36	#5 B.Armstrong pass incomplete to #3 D.Wicks.	Do 4
3-10 WFU36 1-10 WFU25	#5 B.Armstrong pass complete to #0 J.Woods for 11 yards to the WFU25, out of bounds, 1ST DOWN. #5 B.Armstrong pass complete to #2 R.Henry for 7 yards to the WFU18 (#6 J.Taylor), out of bounds.	P24
2-3 WFU18	PENALTY uva Personal Foul (#2 R.Henry) 15 yards from WFU18 to WFU33. NO PLAY. #5 B.Armstrong pass incomplete to #4 B.Kemp.	
3-18 WFU33	#5 B.Armstrong pass incomplete to #2 R.Henry.	
4-18 WFU33	#5 B.Armstrong pass incomplete to #2 R.Henry. 11 plays, 42 yards, 02:42	
	drive starts at 10:14	
2-10 WFU33	#14 J.Ellison rush for 0 yards to the WFU33 (#3 A.Johnson). #14 J.Ellison rush for 4 yards gain to the WFU37 (#7 N.Taylor; #4 E.Brown).	
	#10 S.Hartman pass incomplete to #5 J.Roberson broken up by #1 N.Grant. #36 I.Mora punt 44 yards to the uva19.	
	3 plays, 4 yards, 01:49	
	e starts at 08:25 #5 B.Armstrong pass incomplete to #0 J.Woods.	
2-10 uva19 3-17 uva12	#5 B.Armstrong sacked for loss of 7 yards to the uva12 (#2 L.Vilain). #5 B.Armstrong pass complete to #3 D.Wicks for 11 yards to the uva23 (#8 I.Wingfield; #5 R.Smenda, Jr.).	
4-6 uva23	#5 B.Armstrong pass complete to #4 B.Kemp for 27 yards to the uva50 fumbled by #4 B.Kemp at uva36 forced by #5	
	R.Smenda, Jr. recovered by WFU #27 M.Mustapha at uva50, End Of Play. 4 plays, 31 yards, 01:36	
Wake Forest 1-10 uva50	drive starts at 06:49 #0 C.Turner rush for 5 yards gain to the uva45 (#8 D.Bratton).	
2-5 uva45	#0 C.Turner rush for 2 yards loss to the uva47 (#1 N.Grant).	
3-7 uva47	(05:56) Timeout by uva. #0 C.Turner rush for 1 yard gain to the uva46 (#90 J.Carter; #7 N.Taylor).	
4-6 uva46	(05:49) Timeout by uva. #36 I.Mora punt 35 yards to the uva11 #14 A.Clary return 1 yard to the uva12 (#1 C.Beal-Smith).	
	3 plays, 4 yards, 01:06	
	e starts at 05:43 #5 B.Armstrong pass intercepted by #20 C.Davis at uva47, End Of Play. The previous play is under review. The ruling on	
	the field stands. 1 plays, 0 yards, 00:09	
	drive starts at 05:34	
1-10 uva47 2-8 uva45	#14 J.Ellison rush for 2 yards gain to the uva45 (#76 J.Redmond). #14 J.Ellison rush for 2 yards gain to the uva43 (#10 B.Smiley III).	
3-6 uva43 4-6 uva43	#14 J.Ellison rush for 0 yards to the uva43 (#20 J.Sanker; #28 J.Ahern). #36 I.Mora punt 41 yards to the uva02.	
	3 plays, 4 yards, 02:39	
1-10 uva02	e starts at 02:55 #5 B.Armstrong pass complete to #86 M.Fields for 12 yards to the uva14 (#8 I.Wingfield), 1ST DOWN.	P25
1-10 uva14 1-10 uva26	#5 B.Armstrong pass complete to #86 M.Fields for 12 yards to the uva26 (#9 C.Garnes), 1ST DOWN. #7 M.Hollins rush for 12 yards gain to the uva38 (#5 R.Smenda, Jr.), 1ST DOWN.	P26 R27
1-10 uva38	#5 B.Armstrong rush for 1 yard gain to the uva39 (#30 J.Davis), out of bounds PENALTY uva Holding (#65 J.Leech) 10	1121
1-20 uva28	yards from uva38 to uva28. NO PLAY. #26 D.Darrington rush for 5 yards gain to the uva33 (#5 R.Smenda, Jr.).	
2-15 uva33	#5 B.Armstrong pass complete to #99 K.Thompson for 19 yards to the WFU48 (#22 A.Williams; #5 R.Smenda, Jr.), 1ST	P28
	DOWN. #26 D.Darrington rush for 12 yards gain to the WFU36 (#29 C.Carson; #5 R.Smenda, Jr.), 1ST DOWN.	R29
1-10 WFU36	#5 B.Armstrong pass incomplete to #99 K.Thompson. #5 B.Armstrong rush for 8 yards gain to the WFU28 (#28 Z.Keith), out of bounds.	
	#32 R.Walker Jr. rush for 11 yards gain to the WFU17 (#28 Z.Keith), 1ST DOWN.	R30
1-10 WFU17	(00:23) Timeout by uva. #5 B.Armstrong pass complete to #7 M.Hollins for 10 yards to the WFU07 (#5 R.Smenda, Jr.; #27 M.Mustapha), 1ST	P31
	DOWN. #5 B.Armstrong pass incomplete to #86 M.Fields broken up by #29 C.Carson.	
1 3 11 007	πο 5.5 ποι. στιχ ρασσ πισοπιριστο το ποσ πιπ τοιασ στοποπ αρ σχ π2ο στοαισσή.	





2-G WFU07 #5 B.Armstrong pass incomplete to #17 D.Starling.
 3-G WFU07 #5 B.Armstrong rush for 2 yards gain to the WFU05 (#9 C.Garnes) PENALTY uva Holding declined.
 13 plays, 93 yards, 02:55

		Time			1st Downs			rsions			
Summary	Score	Poss	R	Р	X	Т	3rd	4td	Rushing	Passing	Penalties
Wake Forest	3	07:38	0	1	0	1	1-5	0-0	9-10	2-5-0-37	1-10
Virginia	0	07:22	4	6	0	10	3-6	0-2	8-66	9-21-1-125	2-25



FOURTH QUARTER	WFU	uva			
Score	3	0			
FIRST DOWNS	1	10			
RUSHES-YARDS (NET)	9-10	8-66			
PASSING YDS (NET)	37	125			
Passes Cmp-Att-Int	2-5-0	9-21-1			
TOTAL OFFENSE PLAYS-YARDS	14-47	29-191			
Fumble Returns-Yards	0-0	0-0			
Punt Returns-Yards	0-0	1-1			
Kickoff Returns-Yards	0-0	0-0			
Interception Returns-Yards	1-0	0-0			
Punts (Number-Avg)	3-40.0	0-0.0			
Fumbles-Lost	0-0	1-1			
Penalties-Yards	1-10	2-25			
Possession Time	07:38	07:22			
Third-Down Conversions	1 of 5	3 of 6			
Fourth-Down Conversions	0 of 0	0 of 2			
Red-Zone Scores-Chances	0-0	0-2			
WAKE FOREST	VIRGINIA				

WARE FOREST												
Rushing	No.	Gain	Loss	Net	TD	Lg	Avg					
Justice Ellison	5	8	0	8	0	4	1.6					
Christian Turner	3	6	2	4	0	5	1.3					
Christian Beal-Smith	1	0	2	-2	0	0	-2.0					

Passing	C-A-I	Yo	ds TD	Long		Sack
Sam Hartman	2-5-0	3	7 0	0 2		0
Receiving	TAR	No.	Yards	YAC	TD	Long
Ke'Shawn Williams	2	1	29	7	0	29
Donald Stewart	2	1	8	1	0	8
Jaquarii Roberson	1	0	0	0	0	0

Punting	No.	Vde	Avg	Long	In20 Ti		
Ivan Mora	3	120	40.0	44	3	0	
Dunt Detume	N _a		Vordo TD		1.4		

Kick Returns	No.	Yards	TD	Long
Tackles	UA-A	Total	Sacks	TFL
Ryan Smenda, Jr.	3-4	7	0.0	0.0
Chelen Garnes	2-0	2-0 2 0.0		0.0
Isaiah Wingfield	1-1	2	0.0	0.0
Zion Keith	2-0	2	0.0	0.0
Qtr Time Scoring F	Plav			

		VIRG	INIA				
Rushing	No.	Gain	Loss	Net	TD	Lg	Avg
Brennan Armstrong	4	33	7	26	0	23	6.5
Devin Darrington	2	17	0	17	0	12	8.5
Mike Hollins	1	12	0	12	0	12	12.0
Ronnie Walker Jr.	1	11	0	11	11 0		11.0
Passing	C-A	-l	Yds	TD	Long	g	Sack
Brennan Armstrong	9-21	-1	125	0	27		1
Receiving	TAR	No.	Yards	s YA	C	TD	Long
					. •		- 3
Keytaon Thompson	3	2	35	1:		0	19
	3		35 24		9		
Keytaon Thompson		2		1:	9	0	19
Keytaon Thompson Malachi Fields	3	2	24	1:	9	0	19 12

Punt Returns	No.	Yards	TD	Long
Antonio Clary	1	1	0	1
Kick Returns	No.	Yards	TD	Long
Tackles	UA-A	Total	Sacks	TFL
Anthony Johnson	2-0	2	0.0	0.0
Joey Blount	0-2	2	0.0	0.5
Noah Taylor	0-2	2	0.0	0.0
Ben Smiley III	1-0	1	0.0	0.0
				V-H

4th 12:56 WFU - #4 N.Sciba 35 yd FG, 7-27, 02:47

3-0



SCORE BY QUARTERS

Team	1st	2nd	3rd	4th	Total
Virginia	9	7	11	3	30
Miami (FL)	0	7	14	7	28

SCORING SUMMARY

Qtr	Time	Scoring Play	V-H
1st	07:21	UVA - #21 W.Taulapapa 1 yd rush (#53 B.Farrell kick), 11-80, 03:54	7-0
1st	01:10	UVA - #91 M.Alonso SAFETY, 00:04	9-0
2nd	02:30	MIA - #23 C.Harris 1 yd rush (#30 A.Borregales kick), 5-54, 01:39	9-7
2nd	00:50	UVA - #7 M.Hollins 25 yd rush (#53 B.Farrell kick), 8-80, 01:32	16-7
3rd	11:54	UVA - #53 B.Farrell 43 yd FG, 6-38, 01:59	19-7
3rd	09:42	MIA - #3 M.Harley 16 yd pass from #9 T.Van Dyke (#30 A.Borregales kick), 3-18, 00:37	19-14
3rd	05:50	UVA - #3 D.Wicks 36 yd pass from #5 B.Armstrong (#21 W.Taulapapa rush), 7-75, 03:52	27-14
3rd	01:04	MIA - #23 C.Harris 57 yd rush (#30 A.Borregales kick), 6-90, 01:52	27-21
4th	12:52	UVA - #53 B.Farrell 30 yd FG, 9-62, 03:12	30-21
4th	09:09	MIA - #9 T.Van Dyke 24 yd rush (#30 A.Borregales kick), 9-75, 03:43	30-28

TIME DETAILS

Kickoff time: 07:35 PM End of Game: 11:19 PM Total elapsed: 03:43

OFFICIALS

Referee: Jeff Heaser Umpire: Mike Morton Linesman: Arthur Hardin Line judge: Steve Matarante Back judge: Jacques Hooper Field judge: Kip Johnson Side judge: Jerry Hocker Center judge: Jeff Maconaghy Replay Official: Mike Shepherd

WEATHER

Weather: Sunny 82 F Wind: North East 10 mph



FULL GAME	UVA	MIA
FIRST DOWNS	23	18
Rushing	10	8
Passing	11	7
Penalty	2	3
NET YARDS RUSHING	181	169
Rushing Attempts	35	40
Average Per Rush	5.2	4.2
Rushing Touchdowns	2	3
Yards Gained Rushing	211	195
Yards Lost Rushing	30	26
NET YARDS PASSING	268	203
Completions-Attempts-Int	25-44-1	15-29-0
Average Per Attempt	6.1	7.0
Average Per Completion	10.7	13.5
Passing Touchdowns	1	1
TOTAL OFFENSE YARDS	449	372
Total offense plays	79	69
Average Gain Per Play	5.7	5.4
Fumbles: Number-Lost	1-0	2-0
Penalties: Number-Yards	7-60	8-70
PUNTS-YARDS	7-352	8-385
Average Yards Per Punt	50.3	48.1
Net Yards Per Punt	44.4	48.8
Inside 20	5	2
50+ Yards	4	3
Touchbacks	1	0
Fair catch	2	3
KICKOFF-YARDS	6-390	6-386
	65.0	64.3
Average Yards Per Kickoff Net Yards Per Kickoff	40	42.5
Touchbacks		
Fair Catch Yards	6	4 0
Punt returns: Number-Yards-TD	45-0	2-21-0
Average Per Return	-1.2	10.5
Kickoff returns: Number-Yds-TD	2-31-0	0-0-0
Average Per Return	15.5	0.0
nterceptions: Number-Yds-TD	0-0-0	1-9-0
Fumble Returns: Number-Yds-TD	0-0-0	0-0-0
Miscellaneous Yards	0	0
Possession Time	34:24	25:36
1st Quarter	12:45	02:15
2nd Quarter	06:50	08:10
3rd Quarter	09:08	05:52
4th Quarter	05:41	09:19
Third-Down Conversions	9-18	5-15
Fourth-Down Conversions	0-0	1-1
Red-Zone Scores-Chances	2-2	2-3
Touchdowns	1-2	2-3
Field goals	1-2	0-3
Sacks By: Number-Yards	4-20	3-19
PAT Kicks	2-2	4-4
Field Goals	2-2	0-1
Points off Turnover	0	7



FULL GAME

VIRGINIA

RUSHING		No.	Gaiı	n	Loss	Ne	et	TD	Lç	j Α\	/g
Wayne Taulapapa		11	63		1	62	2	1	27	5.	6
Keytaon Thompson		3	52		5	47	7	0	34	15	5.7
Mike Hollins		10	42		4	38	3	1	25	3.	8.
Brennan Armstrong		7	38		19	19	9	0	14	2.	7
Billy Kemp		1	9		0	9)	0	9	9.	.0
Jacob Rodriguez		1	5		0	5	,	0	5	5.	.0
Devin Darrington		1	2		0	2	2	0	2	2.	.0
TEAM		1	0		1	-1	1	0	0	-1	.0
	Totals:	35	211	ı	30	18	1	2	34	5.	2
PASSING	•	C	-A-I		Yds	TI	D	Lo	ng	Sac	:k
Brennan Armstrong		25	-44-1	ı	268		1 3		39	3	
	Totals	: 25	-44-1	ı	268	1		•	39	3	
RECEIVING		TA	R N	lo.	Yard	s	ΥA	C	TD	Lon	ıg
Billy Kemp		11	1	9	81		2	6	0	16	5
Mike Hollins		6		5	18		2	0	0	15	;
Keytaon Thompson		10)	4	55		ç	9	0	16	;
Dontayvion Wicks		6		2	75		1	1	1	39)
Jacob Rodriguez		4		2	24		1	7	0	16	5
Wayne Taulapapa		2		2	6		ć	9	0	3	
Ra'Shaun Henry		4		1	9		2	2	0	9	
Grant Misch		1		0	0		C)	0	0	
	Totals	: 44	1 2	25	268	3	9	4	1	39)

PUNTING			No.	Yds	Avg	Lo	ng	In20	ТВ	
Jacob Finn			7	352	50.3	58	В	5	1	
	Tot	als:	7	352	50.3	5	В	5	1	
RETURNS	Pun		t	ŀ	Cickof	f		Intercept		
	No	Yds	Lg	No	Yds	Lg	No	Yd	s Lg	
Chris Barfield	1	0	0	0	0	0	0	0	0	
Billy Kemp	3	-5	0	0	0	0	0	0	0	
Antonio Clary	0	0	0	2	31	20	0	0	0	
Totals:	4	-5	0	2	31	20	0	0	0	
FIELD GOALS			Qtr	Ti	Time		Dist		esult	
Brendan Farrell			3rd	11	1:54	43		GOOD		
Brendan Farrell			4th	12	2:52	30		GOOD		
KICKOFFS			No.	Ya	rds	Avg		ТВ	ОВ	
Brendan Farrell			6	39	90	65.0)	6	0	
ALL-PURPOSE		·	Rush	Rc	v KR	P	R	IR	Total	
Keytaon Thompson			47	55	0	C)	0	102	
Billy Kemp			9	81	0	-5	5	0	85	
Dontayvion Wicks			0	75	0	C	0 0 7		75	
Wayne Taulapapa			62	6	0	C)	0	68	

FUMBLES

Virginia - Billy Kemp 1-0 Miami (FL) - Tyrique Stevenson 1-0,Jaylan Knighton 1-0

MIAMI (FL)

RUSHING	No.	Gain	Loss	Net	TD	Lg	Avg
Cam'Ron Harris	14	112	1	111	2	57	7.9
Jaylan Knighton	15	47	3	44	0	10	2.9
Brashard Smith	3	8	0	8	0	4	2.7
Tyler Van Dyke	8	28	22	6	1	24	0.8
Totals:	40	195	26	169	3	57	4.2

PASSING			C-A	-I	Yds	TD	Lo	ong	S	ack
Tyler Van Dyke			15-2	9-0	203	1	4	45		4
	Tot	als:	15-2	9-0	203	1	4	45		4
RECEIVING		,	TAR	No.	Yard	s Y	AC	TD	L	ong
Mike Harley			8	6	45		4	1		16
Charleston Rambo			8	5	99	1	0	0		36
Xavier Restrepo			2	1	45		6	0		45
Brashard Smith			1	1	8		9	0		8
Keyshawn Smith			1	1	6		6	0		6
Will Mallory			4	1	0		1	0		0
Jacolby George			1	0	0		0	0		0
Jaylan Knighton			1	0	0		0	0		0
Romello Brinson			1	0	0		0	0		0
Elijah Arroyo			1	0	0		0	0		0
	Tot	als:	28	15	203	3	36	1		45
PUNTING		,	No.	Yds	Avg	Lo	ng	In20)	ТВ
Lou Hedley			7	342	48.9	6	2	2		0
	Tot	als:	8	385	48.1	6	2	2		0
RETURNS		Pun	t		Kicko	ff		Inter	ce	ot
	No	Yds	Lg	No	Yds	Lg	No	Yd	ls	Lg
Tyrique Stevenson	2	21	22	0	0	0	0	0)	0
Corey Flagg, Jr.	0	0	0	0	0	0	1	9)	9
Totals:	2	21	22	0	0	0	1	9)	9

FIELD GOALS	Qtr	Time	Dist	Result
Andres Borregales	4th	00:00	33	MISSED

KICKOFFS	No.	Yard	s .	Avg	ТВ	ОВ
Andres Borregales	6	386		64.3	4	0
ALL-PURPOSE	Rush	Rcv	KR	PR	IR	Total
Cam'Ron Harris	111	0	0	0	0	111
Charleston Rambo	0	99	0	0	0	99
Mike Harley	0	45	0	0	0	45
Xavier Restrepo	0	45	0	0	0	45



FULL GAME **VIRGINIA**

#	Name		Solo	Ast	Total	Sacks-Yds	TFL-Yds	FF	FR-Yds	Int-Yds	BrUp	Blks	QBH
29	Joey Blount		6	2	8	0.0-0	0.0-0	0	0-0	0-0	1	0	0
7	Noah Taylor		4	2	6	1.0-5	1.0-5	0	0-0	0-0	0	0	0
6	Nick Jackson		4	2	6	0.0-0	0.0-0	0	0-0	0-0	0	0	0
91	Mandy Alonso		4	1	5	2.0-9	3.0-10	0	0-0	0-0	0	0	0
9	Coen King		3	1	4	0.0-0	0.0-0	0	0-0	0-0	0	0	0
1	Nick Grant		3	1	4	0.0-0	0.0-0	0	0-0	0-0	3	0	0
23	Fentrell Cypress II		3	1	4	0.0-0	0.0-0	0	0-0	0-0	0	0	0
4	Elliott Brown		2	2	4	0.0-0	0.0-0	0	0-0	0-0	0	0	0
14	Antonio Clary		1	3	4	0.0-0	0.0-0	0	0-0	0-0	0	0	0
90	Jahmeer Carter		2	0	2	0.0-0	0.0-0	0	0-0	0-0	0	0	0
94	Aaron Faumui		2	0	2	0.0-0	0.0-0	0	0-0	0-0	0	0	0
28	Josh Ahern		2	0	2	0.0-0	1.0-2	0	0-0	0-0	0	0	0
3	Anthony Johnson		1	1	2	0.0-0	0.0-0	0	0-0	0-0	0	0	0
13	Hunter Stewart		1	0	1	1.0-6	1.0-6	0	0-0	0-0	0	0	0
86	Malachi Fields		1	0	1	0.0-0	0.0-0	0	0-0	0-0	0	0	0
10	Ben Smiley III		1	0	1	0.0-0	0.0-0	0	0-0	0-0	0	0	1
32	Ronnie Walker Jr.		0	1	1	0.0-0	0.0-0	0	0-0	0-0	0	0	0
85	Grant Misch		0	1	1	0.0-0	0.0-0	0	0-0	0-0	0	0	0
33	West Weeks		0	0	0	0.0-0	0.0-0	0	0-0	0-0	1	0	0
		Totals	40	18	58	4.0-20	6.0-23	0	0-0	0-0	5	0	1

MIAMI (FL)

# Name	Sc	olo	Ast	Total	Sacks-Yds	TFL-Yds	FF	FR-Yds	Int-Yds	BrUp	Blks	QBH
21 Bubba Bolden		5	3	8	0.0-0	0.0-0	0	0-0	0-0	0	0	0
26 Gurvan Hall, Jr.	Į.	5	2	7	0.0-0	1.0-1	0	0-0	0-0	0	0	0
23 Te'Cory Couch	!	5	2	7	0.0-0	1.0-3	0	0-0	0-0	2	0	0
17 Waynmon Steed	!	5	1	6	0.0-0	0.0-0	0	0-0	0-0	0	0	0
11 Corey Flagg, Jr.	;	3	3	6	0.0-0	0.0-0	0	0-0	1-9	0	0	0
2 Tyrique Stevenson	4	4	0	4	0.0-0	1.0-1	0	0-0	0-0	0	0	0
53 Zach McCloud	;	3	0	3	1.0-6	1.0-6	0	0-0	0-0	0	0	0
3 Gilbert Frierson		1	2	3	0.0-0	0.0-0	0	0-0	0-0	0	0	0
33 Chantz Williams		1	2	3	0.5-2	0.5-2	0	0-0	0-0	0	0	0
13 Deandre Johnson	2	2	0	2	0.0-0	1.0-5	0	0-0	0-0	0	0	0
0 James Williams	2	2	0	2	0.0-0	0.0-0	0	0-0	0-0	0	0	0
44 Bradley Jennings Jr	2	2	0	2	0.0-0	0.0-0	0	0-0	0-0	0	0	0
56 Leonard Taylor		1	1	2	0.5-3	1.5-4	0	0-0	0-0	1	0	0
8 DJ Ivey		1	1	2	0.0-0	0.0-0	0	0-0	0-0	0	0	0
1 Nesta Jade Silvera		1	1	2	0.0-0	0.0-0	0	0-0	0-0	0	0	0
12 Jahfari Harvey	(0	2	2	0.5-4	0.5-4	0	0-0	0-0	0	0	0
7 Xavier Restrepo		1	0	1	0.0-0	0.0-0	0	0-0	0-0	0	0	0
24 Kamren Kinchens		1	0	1	0.0-0	0.0-0	0	0-0	0-0	1	0	0
99 Elijah Roberts	(0	1	1	0.5-4	0.5-4	0	0-0	0-0	0	0	0
16 Malik Curtis	(0	1	1	0.0-0	0.0-0	0	0-0	0-0	0	0	0
41 Chase Smith		0	1	1	0.0-0	0.0-0	0	0-0	0-0	0	0	0
28 Marcus Clarke	(0	1	1	0.0-0	0.0-0	0	0-0	0-0	0	0	0
	Totals 4	13	24	67	3.0-19	8.0-30	0	0-0	1-9	4	0	0



VIRGINIA

		Drive Started				Drive I	Consu	med	
Team	Qtr	Spot	Time	Obtained	Spot	Time	How lost	PI - Yds	TOP
UVA	1st	UVA25	15:00	Kickoff	UVA47	12:09	Punt	7 - 22	02:51
UVA		UVA20	11:15	Punt	MIA00	07:21	*TOUCHDOWN	11 - 80	03:54
UVA		UVA13	06:04	Punt	UVA48	01:14	Punt	9 - 35	04:50
UVA		UVA30	01:05	Kickoff	UVA36	14:12	Punt	3 - 6	01:53
UVA	2nd	UVA34	12:54	Punt	UVA43	11:08	Punt	3 - 9	01:46
UVA		UVA06	06:31	Punt	UVA18	04:09	Punt	5 - 12	02:22
UVA		UVA20	02:22	Kickoff	MIA00	00:50	*TOUCHDOWN	8 - 80	01:32
UVA		UVA26	00:14	Punt	UVA25	00:00	End of half	11	00:14
UVA	3rd	UVA37	13:53	Punt	MIA25	11:54	*FIELD GOAL	6 - 38	01:59
UVA		UVA21	10:25	Punt	UVA21	10:19	Interception	1 - 0	00:06
UVA		UVA25	09:42	Kickoff	MIA00	05:50	*TOUCHDOWN	7 - 75	03:52
UVA		UVA22	05:03	Punt	UVA42	02:56	Punt	5 - 30	02:07
UVA		UVA25	01:04	Kickoff	MIA13	12:52	*FIELD GOAL	9 - 62	03:12
UVA	4th	UVA25	09:09	Kickoff	UVA44	05:36	Punt	6 - 19	03:33

Virginia	Q1	Q2	Q3	Q4	H1	H2	Total
Time of possession	12:45	06:50	09:08	05:41	19:35	14:49	34:24
3rd down conversions	5-8	1-3	2-5	1-2	6-11	3-7	9-18
Average field position	UVA22	UVA22	UVA26	UVA25	UVA22	UVA26	UVA24
4th down conversions	0-0	0-0	0-0	0-0	0-0	0-0	0-0

MIAMI (FL)

		Drive Started			Drive I	Consui	med		
Team	Qtr	Spot	Time	Obtained	Spot	Time	How lost	PI - Yds	TOP
MIA	1st	MIA13	12:09	Punt	MIA18	11:15	Punt	3 - 5	00:54
MIA		MIA25	07:21	Kickoff	MIA31	06:04	Punt	3 - 6	01:17
MIA		MIA01	01:14	Punt	MIA00	01:10	*SAFETY	11	00:04
MIA	2nd	MIA06	14:12	Punt	MIA19	12:54	Punt	4 - 13	01:18
MIA		MIA16	11:08	Punt	UVA46	06:31	Punt	9 - 38	04:37
MIA		MIA46	04:09	Punt	UVA00	02:30	*TOUCHDOWN	5 - 54	01:39
MIA		MIA25	00:50	Kickoff	MIA29	00:14	Punt	3 - 4	00:36
MIA	3rd	MIA25	15:00	Kickoff	MIA20	13:53	Punt	35	01:07
MIA		MIA25	11:54	Kickoff	MIA34	10:25	Punt	3 - 9	01:29
MIA		UVA18	10:19	Interception	UVA00	09:42	*TOUCHDOWN	3 - 18	00:37
MIA		MIA25	05:50	Kickoff	MIA26	05:03	Punt	3 - 1	00:47
MIA		MIA10	02:56	Punt	UVA00	01:04	*TOUCHDOWN	6 - 90	01:52
MIA	4th	MIA25	12:52	Kickoff	UVA00	09:09	*TOUCHDOWN	9 - 75	03:43
MIA		MIA09	05:36	Punt	UVA16	00:00	Missed FG	15 - 75	05:36

Miami (FL)	Q1	Q2	Q3	Q4	H1	H2	Total
Time of possession	02:15	08:10	05:52	09:19	10:25	15:11	25:36
3rd down conversions	0-2	0-3	2-5	3-5	0-5	5-10	5-15
Average field position	MIA13	MIA23	MIA33	MIA17	MIA19	MIA29	MIA24
4th down conversions	0-0	0-0	0-0	1-1	0-0	1-1	1-1





Date: Sep 30, 2021 Site: Miami Gardens, Stadium: Hard Rock Stadium Attendance: 37269

		Drive Started				Drive I	Ended	Consur	ned
Team	Qtr	Spot	Time	Obtained	Spot	Time	How lost	PI - Yds	TOP
UVA	1st	UVA25	15:00	Kickoff	UVA47	12:09	Punt	7 - 22	02:51
MIA		MIA13	12:09	Punt	MIA18	11:15	Punt	3 - 5	00:54
UVA		UVA20	11:15	Punt	MIA00	07:21	*TOUCHDOWN	11 - 80	03:54
MIA		MIA25	07:21	Kickoff	MIA31	06:04	Punt	3 - 6	01:17
UVA		UVA13	06:04	Punt	UVA48	01:14	Punt	9 - 35	04:50
MIA		MIA01	01:14	Punt	MIA00	01:10	*SAFETY	11	00:04
UVA		UVA30	01:05	Kickoff	UVA36	14:12	Punt	3 - 6	01:53
MIA	2nd	MIA06	14:12	Punt	MIA19	12:54	Punt	4 - 13	01:18
UVA		UVA34	12:54	Punt	UVA43	11:08	Punt	3 - 9	01:46
MIA		MIA16	11:08	Punt	UVA46	06:31	Punt	9 - 38	04:37
UVA		UVA06	06:31	Punt	UVA18	04:09	Punt	5 - 12	02:22
MIA		MIA46	04:09	Punt	UVA00	02:30	*TOUCHDOWN	5 - 54	01:39
UVA		UVA20	02:22	Kickoff	MIA00	00:50	*TOUCHDOWN	8 - 80	01:32
MIA		MIA25	00:50	Kickoff	MIA29	00:14	Punt	3 - 4	00:36
UVA		UVA26	00:14	Punt	UVA25	00:00	End of half	11	00:14
MIA	3rd	MIA25	15:00	Kickoff	MIA20	13:53	Punt	35	01:07
UVA		UVA37	13:53	Punt	MIA25	11:54	*FIELD GOAL	6 - 38	01:59
MIA		MIA25	11:54	Kickoff	MIA34	10:25	Punt	3 - 9	01:29
UVA		UVA21	10:25	Punt	UVA21	10:19	Interception	1 - 0	00:06
MIA		UVA18	10:19	Interception	UVA00	09:42	*TOUCHDOWN	3 - 18	00:37
UVA		UVA25	09:42	Kickoff	MIA00	05:50	*TOUCHDOWN	7 - 75	03:52
MIA		MIA25	05:50	Kickoff	MIA26	05:03	Punt	3 - 1	00:47
UVA		UVA22	05:03	Punt	UVA42	02:56	Punt	5 - 30	02:07
MIA		MIA10	02:56	Punt	UVA00	01:04	*TOUCHDOWN	6 - 90	01:52
UVA		UVA25	01:04	Kickoff	MIA13	12:52	*FIELD GOAL	9 - 62	03:12
MIA	4th	MIA25	12:52	Kickoff	UVA00	09:09	*TOUCHDOWN	9 - 75	03:43
UVA		UVA25	09:09	Kickoff	UVA44	05:36	Punt	6 - 19	03:33
MIA		MIA09	05:36	Punt	UVA16	00:00	Missed FG	15 - 75	05:36



Date: Sep 30, 2021 Site: Miami Gardens, Stadium: Hard Rock Stadium Attendance: 37269

VIRGINIA

MIAMI (FL)

Pos	##	OFFENSE	Pos	##	OFFENSE
WR	3	Wicks, Dontayvion	WR	3	Harley, Mike
WR	4	Kemp, Billy	WR	5	Smith, Keyshawn
QB	5	Armstrong, Brennan	QB	9	Van Dyke, Tyler
RB	21	Taulapapa, Wayne	WR	11	Rambo, Charleston
OL	54	Nelson, Ryan	RB	23	Harris, Cam'Ron
OL	55	Oluwatimi, Olusegun	OL	51	Scaife, Jr., DJ
OL	65	Leech, Jonathan	OL	53	Clark, Jakai
OL	69	Glaser, Chris	OL	55	Donaldson, Navaughn
OL	72	Swoboda, Ryan	OL	60	Nelson, Zion
TE	85	Misch, Grant	OL	62	Williams, Jarrid
QB	99	Thompson, Keytaon	TE	85	Mallory, Will
Pos	##	DEFENSE	Pos	##	DEFENSE
DB	1	Grant, Nick	DB	0	Williams, James
DB	2	Cross, De'Vante	DL	1	Silvera, Nesta Jade
DB	3	Johnson, Anthony	DB	2	Stevenson, Tyrique
LB	4	Brown, Elliott	LB	11	Flagg, Jr., Corey
LB	6	Jackson, Nick	LB	13	Johnson, Deandre
LB	7	Taylor, Noah	LB	17	Steed, Waynmon
DB	9	King, Coen	DB	21	Bolden, Bubba
DL	10	Smiley III, Ben	DB	23	Couch, Te'Cory
DB	23	Cypress II, Fentrell	DB	26	Hall, Jr., Gurvan
DL					
DL	90	Carter, Jahmeer	LB	53	McCloud, Zach

Virginia

2-Henry, Ra'Shaun, 5-Chalmers, Chayce, 7-Hollins, Mike, 8-Bratton, Darrius, 11-Hayes, Josh, 11-Armstead, Iraken, 13-Stewart, Hunter, 14-Clary, Antonio, 15-Jones, Perris, 16-Finn, Jacob, 17-Starling, Demick, 18-Mitchell, Hayden, 20-Sanker, Jonas, 25-White, Joseph, 26-Darrington, Devin, 28-Ahern, Josh, 29-Blount, Joey, 30-Jackson, James, 32-Walker Jr., Ronnie, 33-Weeks, West, 36-Comer, Joe, 40-Barfield, Chris, 44-Wood Jr., Sackett, 45-Malani, Nusi, 47-Harrison, T.C., 52-Bissinger, Joe, 53-Farrell, Brendan, 57-Finkelston, Tucker, 58-Brady, Sam, 59-Caracciolo, Danny, 68-Taylor, Logan, 70-Haskins, Bobby, 76-Redmond, Jordan, 86-Fields, Malachi, 94-Faumui, Aaron, 98-Rodriguez, Jacob

Miami (FL)

0-Brinson, Romello, 3-Frierson, Gilbert, 4-Knighton, Jaylan, 6-Brooks, Jr., Sam, 7-Restrepo, Xavier, 8-Ivey, DJ, 9-Huff, Avery, 12-Smith, Brashard, 12-Harvey, Jahfari, 15-George, Jacolby, 16-Curtis, Malik, 18-Austin-Cave, Tirek, 19-Troutman, Deshawn, 24-Kinchens, Kamren, 28-Clarke, Marcus, 30-Borregales, Andres, 33-Williams, Chantz, 37-Parrott, Michael, 41-Smith, Chase, 44-Jennings Jr, Bradley, 47-Tubbs, Mykel, 51-Johnson, Tyler, 56-Taylor, Leonard, 58-James, Clay, 66-Traore, Ousman, 70-Oluwaseun, Justice, 75-Hillery, Zalon'tae, 80-Arroyo, Elijah, 83-Redding III, Michael, 94-Hedley, Lou, 99-Roberts, Elijah



Date: Sep 30, 2021 Site: Miami Gardens,

Stadium: Hard Rock Stadium Attendance: 37269

R3

R5

P6

P7

R8

1st Quarter

Miami (FL) wins toss and defers; UVA will receive; MIA will defend East end-zone.

#30 A.Borregales kickoff 65 yards to the UVA00, Touchback.

Virginia drive starts at 15:00

- 1-10 UVA25 #5 B.Armstrong pass incomplete to #4 B.Kemp.
- 2-10 UVA25 #21 W.Taulapapa rush for 5 yards gain to the UVA30 (#13 D.Johnson).
- UVA30 PENALTY UVA False Start (#55 O.Ŏluwatimi) 5 yards from UVA30 to UVA25. NO PLAY. 3-5
- 3-10 UVA25 #5 B.Armstrong pass complete to #99 K.Thompson for 15 yards to the UVA40, End Of Play, 1ST DOWN. 1-10 UVA40 #5 B.Armstrong pass complete to #99 K.Thompson for 15 yards to the MIA45 (#2 T.Stevenson), 1ST DOWN. P2
- 1-10 MIA45 #21 W.Taulapapa rush for 0 yards to the MIA45 (#11 C.Flagg, Jr.).
- #5 B.Armstrong pass incomplete to #99 K.Thompson. 2-10 MIA45
- 3-10 MIA45 #5 B.Armstrong sacked for loss of 8 yards to the UVA47 (#12 J.Harvey, #99 E.Roberts).
- 4-18 UVA47 #16 J.Finn punt 40 yards to the MIA13 fair catch by #2 T.Stevenson at MIA13.

7 plays, 22 yards, 02:51

Miami (FL) drive starts at 12:09

- 1-10 MIA13 #9 T.Van Dyke pass incomplete to #85 W.Mallory.
- 2-10 MIA13 #9 T.Van Dyke pass complete to #3 M.Harley for 5 yards to the MIA18 (#7 N.Taylor; #9 C.King).
- MIA18 #9 T.Van Dyke pass incomplete to #85 W.Mallory broken up by #33 W.Weeks. 3-5
- 4-5 MIA18 #94 L.Hedley punt 62 yards to the UVA20.

3 plays, 5 yards, 00:54

Virginia drive starts at 11:15

- 1-10 UVA20 #5 B.Armstrong pass complete to #4 B.Kemp for 9 yards to the UVA29 (#23 T.Couch; #3 G.Frierson).
- UVA29 #21 W.Taulapapa rush for 27 yards gain to the MIA44 (#26 G.Hall, Jr.), 1ST DOWN.
- 1-10 MIA44 #5 B.Armstrong pass complete to #99 K.Thompson for 16 yards to the MIA28 (#2 T.Stevenson), 1ST DOWN. The previous P4 play is under review. The ruling on the field has been overturned. Targeting was not confirmed (OVERTURNED PLAY: #5 B.Armstrong pass complete to #99 K.Thompson for 16 yards to the MIA28 (#2 T.Stevenson), 1ST DOWN, PENALTY MIA Targeting (#2 T.Stevenson) 14 yards from MIA28 to MIA14, 1ST DOWN).
- 1-10 MIA28 #5 B.Armstrong pass incomplete to #4 B.Kemp.
- #5 B.Armstrong pass complete to #98 J.Rodriguez for 8 yards to the MIA20 (#21 B.Bolden). 2-10 MIA28
- 3-2 MIA20 #21 W.Taulapapa rush for 3 yards gain to the MIA17 (#0 J.Williams), 1ST DOWN.
- 1-10 MIA17 #5 B.Armstrong pass complete to #4 B.Kemp for 11 yards to the MIA06 (#2 T.Stevenson), 1ST DOWN.
- MIA06 #5 B.Armstrong pass incomplete to #99 K.Thompson broken up by #24 K.Kinchens 1-G
- #7 M.Hollins rush for 1 yard gain to the MIA05 (#21 B.Bolden; #12 J.Harvey) PENALTY UVA Holding (#55 O.Oluwatimi) 10 MIA06 2-G yards from MIA05 to MIA15.
- 2-G #5 B.Armstrong rush for 14 yards gain to the MIA01 (#21 B.Bolden).
- #21 W.Taulapapa rush for 1 yard gain to the MIA00 TOUCHDOWN, clock 07:21. 3-G MIA01
 - MIA03 #53 B.Farrell kick attempt good.

Virginia 7, Miami (FL) 0.

11 plays, 80 yards, 03:54

3 plays, 6 yards, 01:17

#53 B.Farrell kickoff 65 yards to the MIA00, Touchback.

Miami (FL) drive starts at 07:21

- 1-10 MIA25 #4 J.Knighton rush for 2 yards gain to the MIA27 (#7 N.Taylor).
- #12 B.Smith rush for 4 yards gain to the MIA31 (#29 J.Blount). 2-8 MIA27
- #9 T.Van Dyke pass incomplete to #7 X.Restrepo broken up by #1 N.Grant. MIA31
- MIA31 #94 L.Hedley punt 56 yards to the UVA13 #40 C.Barfield return 0 yards to the UVA13, End Of Play.

Virginia drive starts at 06:04

- 1-10 UVA13 #5 B.Armstrong pass complete to #7 M.Hollins for 0 yards to the UVA13 (#17 W.Steed), out of bounds.
- 2-10 UVA13 #7 M.Hollins rush for 5 yards gain to the UVA18 (#0 J.Williams).
- UVA18 #5 B.Armstrong pass complete to #7 M.Hollins for 15 yards to the UVA33 (#21 B.Bolden), out of bounds, 1ST DOWN. 3-5
- 1-10 UVA33 #5 B.Armstrong pass incomplete to #2 R.Henry PENALTY MIA Offside (#96 J.Ford) 5 yards from UVA33 to UVA38. NO PLAY.
- UVA38 #99 K.Thompson rush for 5 yards loss to the UVA33 (#13 D.Johnson).
- 2-10 UVA33 #5 B.Armstrong pass complete to #99 K.Thompson for 9 yards to the UVA42 (#23 T.Couch).
- UVA42 #21 W.Taulapapa rush for 3 yards gain to the UVA45 (#3 G.Frierson; #11 C.Flagg, Jr.), 1ST DOWN. 3-1
- 1-10 UVA45 #5 B.Armstrong pass complete to #7 M.Hollins for 1 yard loss to the UVA44 (#2 T.Stevenson).
- 2-11 UVA44 #5 B.Armstrong rush for 4 yards gain to the UVA48 (#26 G.Hall, Jr.).
- UVA48 #5 B.Armstrong pass incomplete to #98 J.Rodriguez.
- 4-7 UVA48 #16 J.Finn punt 51 yards to the MIA01.

9 plays, 35 yards, 04:50 Miami (FL) drive starts at 01:14

1-10 MIA01 #23 C.Harris rush for 1 yard loss to the MIA00 (#91 M.Alonso). #91 M.Alonso SAFETY, clock 01:10.

Virginia 9, Miami (FL) 0.

1 plays, -1 yards, 00:04

#30 A.Borregales kickoff 61 yards to the UVA19 #14 A.Clary return 11 yards to the UVA30 (#16 M.Curtis; #41 C.Smith).

Virginia drive starts at 01:05

- 1-10 UVA30 #5 B.Armstrong pass complete to #4 B.Kemp for 9 yards to the UVA39 (#44 B.Jennings Jr).
- UVA39 #5 B.Armstrong sacked for loss of 5 yards to the UVA34 (#56 L.Taylor, #33 C.Williams).

		Time		1st Downs			Conve	ersions			
Summary	Score	Poss	R	Р	X	Т	3rd	4td	Rushing	Passing	Penalties
Virginia	9	12:45	3	5	0	8	5-7	0-0	13-45	11-16-0-106	2-15
Miami (FL)	0	02:15	0	0	0	0	0-2	0-0	3-5	1-4-0-5	1-5



1st 07:21 UVA - #21 W.Taulapapa 1 yd rush (#53 B.Farrell kick), 11-80, 03:54

1st 01:10 UVA - #91 M.Alonso SAFETY, 00:04

Date: Sep 30, 2021 Site: Miami Gardens, Stadium: Hard Rock Stadium Attendance: 37269

7-0

9-0

FIRST QUARTER									UVA				MIA	1	
Score									9				0		
FIRST DOWNS									8				0		
RUSHES-YARDS (NE	T)								13-45				3-5		
PASSING YDS (NET))								106				5		
Passes Cmp-Att-Int								•	1-16-0				1-4-0	0	
TOTAL OFFENSE PL	AYS-YA	RDS							29-151				7-10)	
Fumble Returns-Yards	3								0-0				0-0		
Punt Returns-Yards									1-0				0-0		
Kickoff Returns-Yards									1-11				0-0		
Interception Returns-Y	'ards								0-0				0-0		
Punts (Number-Avg)									2-45.5				2-59.	0	
Fumbles-Lost									0-0				0-0		
Penalties-Yards									2-15				1-5		
Possession Time									12:45				02:1	5	
Third-Down Conversio	ns								5 of 7				0 of	2	
Fourth-Down Conversi	ions								0 of 0				0 of	0	
Red-Zone Scores-Cha	inces								1-1				0-0		
		VIRG	INIA						N	MAIN	l (FL)				
Rushing	No.	Gain	Loss	Net	TD	Lg	Avg	Rushing		Gain	Loss	Net	TD	Lg	Αv
Wayne Taulapapa	6	39	0	39	1	27	6.5	Brashard Smith	1	4	0	4	0	4	4.
Mike Hollins	2	6	0	6	0	5	3.0	Jaylan Knighton	1	2	0	2	0	2	2.
Brennan Armstrong	4	18	13	5	0	14	1.2	Cam'Ron Harris	1	0	1	-1	0	0	-1.
Keytaon Thompson	1	0	5	-5	0	0	-5.0								
Passing	C-A	-I	Yds	TD	Lor	ng	Sack	Passing	C-A-I	Y	′ds T	D	Long	g	Sack
Brennan Armstrong	11-16	6-0	106	0	16	3	2	Tyler Van Dyke	1-4-0		5 (0	5		0
Receiving	TAR	No.	Yards	YA	C	TD	Long	Receiving	TAR	No.	Yards	Y	AC	TD	Long
Keytaon Thompson	6	4	55	9)	0	16	Mike Harley	1	1	5		2	0	5
Billy Kemp	5	3	29	8	3	0	11	Will Mallory	2	0	0		0	0	0
Mike Hollins	3	3	14	18	8	0	15	Xavier Restrepo	1	0	0		0	0	0
Jacob Rodriguez	2	1	8	4	ļ	0	8								
Punting	No.	Yds	Avg	Lor	ng	In20	ТВ	Punting	No.	Yds	Avg	Lo	ng	In20	TI
Jacob Finn	2	91	45.5	51		2	0	Lou Hedley	2	118	59.0	6	2	1	0
Punt Returns	No.		Yards		TD	L	.ong	Punt Returns	No.		Yards		TD	L	ong
Chris Barfield	1		0		0		0								
Kick Returns	No.		Yards		TD	L	.ong	Kick Returns	No.		Yards		TD	L	ong
Antonio Clary	1		11		0		11								
Tackles	UA-	Α	Total	;	Sacks		TFL	Tackles	UA-A	Α .	Total		Sacks	;	TFL
Noah Taylor	1-1		2		0.0		0.0	Bubba Bolden	3-1		4		0.0		0.0
Coen King	0-1		1		0.0		0.0	Tyrique Stevenson	4-0		4		0.0		1.0
Joey Blount	1-0		1		0.0		0.0	Corey Flagg, Jr.	1-1		2		0.0		0.0
Mandy Alonso	1-0)	1		0.0		1.0	Deandre Johnson	2-0		2		0.0		1.0
Qtr Time Scoring															V-I



Miami (FL) drive starts at 14:12

Date: Sep 30, 2021 Site: Miami Gardens,

Stadium: Hard Rock Stadium Attendance: 37269

P10

P11

P12

R13

2nd Quarter

UVA34 #26 D.Darrington rush for 2 yards gain to the UVA36 (#53 Z.McCloud). 3-6

UVA36 #16 J.Finn punt 57 yards to the MIA07 muffed by #2 T.Stevenson at MIA07 recovered by MIA #16 M.Curtis at MIA06, End Of Play.

3 plays, 6 yards, 01:53

1-10 MIA06 #4 J.Knighton rush for 10 yards gain to the MIA16 (#1 N.Grant), 1ST DOWN. R1 #9 T.Van Dyke pass incomplete to #11 C.Rambo. 2-10 MIA16 #4 J.Knighton rush for 3 yards gain to the MIA19 (#29 J.Blount; #4 E.Brown). MIA19 #9 T.Van Dyke pass incomplete to #3 M.Harley broken up by #1 N.Grant. 3-7 MIA19 #94 L.Hedley punt 46 yards to the UVA35 #4 B.Kemp return for 1 yard loss to the UVA34 (#23 T.Couch). 4 plays, 13 yards, 01:18 Virginia drive starts at 12:54 1-10 UVA34 #5 B.Armstrong pass incomplete to #99 K.Thompson. 2-10 UVA34 #5 B.Armstrong pass complete to #21 W.Taulapapa for 3 yards to the UVA37 (#17 W.Steed). 3-7 UVA37 #5 B.Armstrong rush for 6 yards gain to the UVA43, out of bounds. (11:22) Timeout by MIA. UVA43 #16 J.Finn punt 41 yards to the MIA16. 3 plays, 9 yards, 01:46 Miami (FL) drive starts at 11:08 1-10 MIA16 #4 J.Knighton rush for 0 yards to the MIA16 (#4 E.Brown; #14 A.Clary) #9 T.Van Dyke pass complete to #11 C.Rambo for 16 yards to the MIA32 (#14 A.Clary), 1ST DOWN. P2 2-10 MIA16 1-10 MIA32 #4 J.Knighton rush for 1 yard gain to the MIA33 (#7 N.Taylor). 2-9 MIA33 #9 T.Van Dyke rush for 4 yards gain to the MIA37, End Of Play #9 T.Van Dyke pass intercepted by #1 N.Grant at UVA28 PENALTY UVA Offside (#91 M.Alonso) 5 yards from MIA37 to 3-5 MIA37 ХЗ MIA42, 1ST DOWN. NO PLAY. 1-10 MIA42 #9 T.Van Dyke pass incomplete to #15 J.George. 2-10 MIA42 #4 J.Knighton rush for 3 yards gain to the MIA45 (#6 N.Jackson; #14 A.Clary). 3-7 MIA45 PENALTY UVA Personal Foul (#10 B.Smiley III) 15 yards from MIA45 to UVA40, 1ST DOWN. NO PLAY. X4 1-10 UVA40 #23 C.Harris rush for 0 yards to the UVA40 (#6 N.Jackson). 2-10 UVA40 #9 T.Van Dyke rush for 0 yards to the UVA40 (#91 M.Alonso) 3-10 UVA40 #9 T.Van Dyke sacked for loss of 6 yards to the UVA46 (#13 H.Stewart). 4-16 UVA46 #94 L.Hedley punt 40 yards to the UVA06 fair catch by #4 B.Kemp at UVA06. 9 plays, 38 yards, 04:37 Virginia drive starts at 06:31 1-10 UVA06 #5 B.Armstrong pass complete to #7 M.Hollins for 2 yards to the UVA08 (#17 W.Steed). UVA08 #5 B.Armstrong pass incomplete to #7 M.Hollins. 2-8 UVA08 #5 B.Armstrong pass incomplete to #99 K.Thompson, 1ST DOWN, PENALTY MIA Pass Interference (#26 G.Hall, Jr.) 8 3-8 X9 yards from UVA08 to UVA16, 1ST DOWN. NO PLAY. 1-10 UVA16 #5 B.Armstrong pass complete to #7 M.Hollins for 2 yards to the UVA18 (#21 B.Bolden). 2-8 UVA18 PENALTY UVA False Start (#7 M.Hollins) 5 yards from UVA18 to UVA13. NO PLAY. 2-13 UVA13 #5 B.Armstrong pass complete to #4 B.Kemp for 5 yards to the UVA18 (#33 C.Williams). UVA18 #5 B.Armstrong pass incomplete to #98 J.Rodriguez. UVA18 #16 J.Finn punt 58 yards to the MIA24 #2 T.Stevenson return 22 yards to the MIA46 (#32 R.Walker Jr.; #85 G.Misch). 5 plays, 12 yards, 02:22 Miami (FL) drive starts at 04:09 1-10 MIA46 #9 T.Van Dyke pass complete to #11 C.Rambo for 36 yards to the UVA18, End Of Play, 1ST DOWN. P5 1-10 UVA18 #23 C.Harris rush for 6 yards gain to the UVA12 (#90 J.Carter) PENALTY UVA Illegal Substitution 5 yards from UVA18 to UVA13. NO PLAY. UVA13 #12 B.Smith rush for 3 yards gain to the UVA10 (#7 N.Taylor). #7 N.Taylor injured on the play. UVA10 #23 C.Harris rush for 3 yards gain to the UVA07 (#29 J.Blount), 1ST DOWN. R6 UVA07 #23 C.Harris rush for 6 yards gain to the UVA01 (#29 J.Blount). 1-G UVA01 #23 C.Harris rush for 1 yard gain to the UVA00 TOUCHDOWN, clock 02:30. 2-G UVA03 #30 A.Borregales kick attempt good.

Virginia 9, Miami (FL) 7. 5 plays, 54 yards, 01:39

#30 A.Borregales kickoff 65 yards to the UVA00 #14 A.Clary return 20 yards to the UVA20 (#11 C.Flagg, Jr.).

Virginia drive starts at 02:22

1-10 UVA20 PENALTY MIA Offside (#21 B.Bolden) 5 yards from UVA20 to UVA25. NO PLAY.

1-5 UVA25 #5 B.Armstrong pass complete to #4 B.Kemp for 6 yards to the UVA31 (#44 B.Jennings Jr), 1ST DOWN.

1-10 UVA31 #5 B.Armstrong pass complete to #2 R.Henry for 9 yards to the UVA40 (#21 B.Bolden). The previous play is under review. The ruling on the field has been overturned. The ball was short of the line to gain (OVERTURNED PLAY: #5 B.Armstrong pass complete to #2 R.Henry for 10 yards to the UVA41 (#21 B.Bolden), 1ST DOWN).

2-1 UVA40 #5 B.Armstrong pass complete to #4 B.Kemp for 10 yards to the UVA50, End Of Play, 1ST DOWN. 1-10 UVA50 #5 B.Armstrong pass incomplete to #3 D.Wicks.

2-10 UVA50 #5 B.Armstrong pass complete to #4 B.Kemp for 16 yards to the MIA34 (#21 B.Bolden; #26 G.Hall, Jr.), 1ST DOWN. (01:10) Timeout by UVA.

#5 B.Armstrong pass complete to #4 B.Kemp for 9 yards to the MIA25, out of bounds. 1-10 MIA34

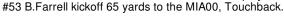
2-1 MIA25 #5 B.Armstrong pass incomplete to #2 R.Henry broken up by #23 T.Couch.

#7 M.Hollins rush for 25 yards gain to the MIA00 TOUCHDOWN, clock 00:50, 1ST DOWN. 3-1 MIA25

MIA03 #53 B.Farrell kick attempt good

Virginia 16, Miami (FL) 7.

8 plays, 80 yards, 01:32





Date: Sep 30, 2021 Site: Miami Gardens, Stadium: Hard Rock Stadium Attendance: 37269

Miami (FL) drive starts at 00:50

1-10 MIA25 #9 T.Van Dyke pass complete to #5 K.Smith for 6 yards to the MIA31 (#90 J.Carter).

2-4 MIA31 #9 T.Van Dyke pass incomplete to #11 C.Rambo.

3-4 MIA31 #9 T.Van Dyke sacked for loss of 2 yards to the MIA29 (#91 M.Alonso).

(00:22) Timeout by UVA.

4-6 MIA29 #94 L.Hedley punt 41 yards to the UVA30 muffed by #4 B.Kemp at UVA30 recovered by UVA #4 B.Kemp at UVA26, End Of Play.

3 plays, 4 yards, 00:36

Virginia drive starts at 00:14

(00:14) Timeout by UVA.

1-10 UVA26 Kneel down by Virginia at UVA25 for loss of 1 yard.

1 plays, -1 yards, 00:14

		Time		1st Downs Conversions			ersions				
Summary	Score	Poss	R	Р	X	Т	3rd	4td	Rushing	Passing	Penalties
Virginia	7	06:50	1	3	1	5	1-4	0-0	4-32	9-14-0-62	4-30
Miami (FL)	7	08:10	2	2	2	6	0-3	0-0	14-26	3-7-0-58	2-13



2nd 02:30 MIA - #23 C.Harris 1 yd rush (#30 A.Borregales kick), 5-54, 01:39

2nd 00:50 UVA - #7 M.Hollins 25 yd rush (#53 B.Farrell kick), 8-80, 01:32

SECOND QUARTER

Date: Sep 30, 2021 Site: Miami Gardens, Stadium: Hard Rock Stadium Attendance: 37269

0-7

7-7

MIA

UVA

OLOGIND GOAITIEIT									017				wii		
Score									7				7		
FIRST DOWNS									5				6		
RUSHES-YARDS (NE	T)								4-32				14-26	3	
PASSING YDS (NET)									62				58		
Passes Cmp-Att-Int								,	9-14-0				3-7-0)	
TOTAL OFFENSE PL	AYS-YA	RDS							18-94				21-84	1	
Fumble Returns-Yards									0-0				0-0		
Punt Returns-Yards									25				2-21		
Kickoff Returns-Yards									1-20				0-0		
Interception Returns-Y	ards								0-0				0-0		
Punts (Number-Avg)								,	3-52.0				3-42.	3	
Fumbles-Lost									1-0				1-0		
Penalties-Yards									4-30				2-13		
Possession Time									06:50				08:10)	
Third-Down Conversion	ns								1 of 4				0 of 3		
Fourth-Down Conversi	ons								0 of 0				0 of ()	
Red-Zone Scores-Cha									0-0				1-1		
		VIRG	ΙΝΙΔ							MIAM	l(FL)				
Rushing	No.	Gain	Loss	Net	TD	Lg	Avg	Rushing	No.	Gain	Loss	Net	TD	Lg	Avg
Mike Hollins	1	25	0	25	1	25	25.0	Jaylan Knighton	5	17	0	17	0	10	3.4
Brennan Armstrong	1	6	0	6	0	6	6.0	Cam'Ron Harris	4	10	0	10	1	6	2.5
Devin Darrington	1	2	0	2	0	2	2.0	Brashard Smith	1	3	0	3	0	3	3.0
TEAM	1	0	1	-1	0	0	-1.0	Tyler Van Dyke	4	4	8	-4	0	4	-1.0
Passing	C-A-	.1	Yds	TD	Lon	a	Sack	Passing	C-A	-I Y	/ds ·	ΤD	Long	,	Sack
Brennan Armstrong	9-14-	-0	62	0	16	_	0	Tyler Van Dyke	3-7-	0	58	0	36		2
Receiving	TAR	No.	Yards	s YA	AC	TD	Long	Receiving	TAR	No.	Yards	Y	AC	TD	Long
Billy Kemp	5	5	46	1	8	0	16	Charleston Rambo	4	2	52	()	0	36
Mike Hollins	3	2	4	2	2	0	2	Keyshawn Smith	1	1	6	(3	0	6
Ra'Shaun Henry	2	1	9	2	2	0	9	Mike Harley	1	0	0)	0	0
Wayne Taulapapa	1	1	3	6	6	0	3	Jacolby George	1	0	0)	0	0
Punting	No.	Yds	Avg	Lor	ng	In20	ТВ	Punting	No.	Yds	Avg	Lo	ng	In20	ТВ
Jacob Finn	3	156	52.0	58		2	0	Lou Hedley	3	127	42.3	4		1	0
Punt Returns	No.		Yards		TD	ı	_ong	Punt Returns	No.		Yards		TD	L	.ong
Billy Kemp	2		-5		0		0	Tyrique Stevenson	2		21		0		22
Kick Returns	No.		Yards		TD	ı	_ong	Kick Returns	No.		Yards		TD	L	.ong
Antonio Clary	1		20		0		20								
Tackles	UA-	Α	Total	;	Sacks		TFL	Tackles	UA	-A	Total		Sacks		TFL
Antonio Clary	1-2)	3		0.0		0.0	Bubba Bolden	2-	1	3		0.0		0.0
Joey Blount	2-1		3		0.0		0.0	Waynmon Steed	2-	0	2		0.0		0.0
Elliott Brown	0-2	2	2		0.0		0.0	Bradley Jennings Jr	1-	0	1		0.0		0.0
Mandy Alonso	2-0)	2		1.0		1.0	Chantz Williams	1-	0	1		0.0		0.0
•	2 0				1.0		1.0								



Date: Sep 30, 2021 Site: Miami Gardens,

Stadium: Hard Rock Stadium Attendance: 37269

R14

R15

P16

R17

P18

R19

P8

PΘ

R10

3rd Quarter

3 plays, -5 yards, 01:07

#53 B.Farrell kickoff 65 yards to the MIA00, Touchback.

Miami (FL) drive starts at 15:00

- 1-10 MIA25 #9 T.Van Dyke sacked for loss of 7 yards to the MIA18 (#91 M.Alonso).
- 2-17 MIA18 #23 C.Harris rush for 2 yards gain to the MIA20 (#29 J.Blount; #7 N.Taylor).
- 3-15 MIA20 #9 T.Van Dyke pass incomplete to #3 M.Harley broken up by #1 N.Grant.
- 4-15 MIA20 punt 43 yards to the UVA37 fair catch by #4 B.Kemp at UVA37.

Virginia drive starts at 13:53

- 1-10 UVA37 #5 B.Armstrong pass incomplete to #85 G.Misch.
- #99 K.Thompson rush for 34 yards gain to the MIA29 (#26 G.Hall, Jr.), 1ST DOWN. 2-10 UVA37

1-10 MIA29 #21 W.Taulapapa rush for 0 yards to the MIA29 (#53 Z.McCloud).

- 2-10 MIA29 #7 M.Hollins rush for 4 yards gain to the MIA25 (#17 W.Steed).
- 3-6 MIA25 #5 B.Armstrong pass incomplete to #3 D.Wicks.
- #53 B.Farrell field goal attempt from 43 yards GOOD, clock 11:54 4-6 MIA25

Virginia 19, Miami (FL) 7.

6 plays, 38 yards, 01:59

3 plays, 9 yards, 01:29

#53 B.Farrell kickoff 65 yards to the MIA00, Touchback.

Miami (FL) drive starts at 11:54

- 1-10 MIA25 #4 J.Knighton rush for 7 yards gain to the MIA32 (#23 F.Cypress II).
- 2-3 MIA32 #4 J.Knighton rush for 2 yards gain to the MIA34 (#9 C.King).
- 3-1 MIA34 #4 J.Knighton rush for 0 yards to the MIA34 (#1 N.Grant; #91 M.Alonso). (10:33) Timeout by UVA.
- 4-1 MIA34 #94 L.Hedley punt 45 yards to the UVA21 fair catch by #4 B.Kemp at UVA21.

Virginia drive starts at 10:25

1-10 UVA21 #5 B.Armstrong pass intercepted by #11 C.Flagg, Jr. at UVA27 #11 C.Flagg, Jr. return 9 yards to the UVA18 (#86 M.Fields).

1 plays, 0 yards, 00:06 Miami (FL) drive starts at 10:19

- 1-10 UVA18 #23 C.Harris rush for 2 yards gain to the UVA16 (#90 J.Carter).
- 2-8 UVA16 #9 T.Van Dyke pass incomplete QB hurried by #10 B.Smiley III.
- P7 3-8 UVA16 #9 T.Van Dyke pass complete to #3 M.Harley for 16 yards to the UVA00 TOUCHDOWN, clock 09:42, 1ST DOWN.

UVA03 #30 A.Borregales kick attempt good.

Virginia 19, Miami (FL) 14.

3 plays, 18 yards, 00:37 #30 A.Borregales kickoff 65 yards to the UVA00, Touchback.

Virginia drive starts at 09:42

- 1-10 UVA25 #5 B.Armstrong pass complete to #21 W.Taulapapa for 3 yards to the UVA28 (#23 T.Couch).
- UVA28 #7 M.Hollins rush for 0 yards to the UVA28 (#33 C.Williams; #11 C.Flagg, Jr.). 3-7 UVA28 #5 B.Armstrong rush for 14 yards gain to the UVA42, End Of Play, 1ST DOWN
- 1-10 UVA42 #5 B.Armstrong pass complete to #98 J.Rodriguez for 16 yards to the MIA42 (#26 G.Hall, Jr.; #8 D.Ivey), 1ST DOWN.
- 1-10 MIA42 #21 W.Taulapapa rush for 12 yards gain to the MIA30 (#23 T.Couch; #28 M.Clarke), 1ST DOWN.
- #5 B.Armstrong sacked for loss of 6 yards to the MIA36 (#53 Z.McCloud) 1-10 MIA30
- #5 B.Armstrong pass complete to #3 D.Wicks for 36 yards to the MIA00 TOUCHDOWN, clock 05:50, 1ST DOWN. The 2-16 MIA36 previous play is under review. The ruling on the field is confirmed.
 - PENALTY MIA UNS: Unsportsmanlike Conduct (#0 J.Williams) 2 yards from MIA03 to MIA01. NO PLAY. MIA03
 - MIA01 #21 W.Taulapapa rush attempt Successful

Virginia 27, Miami (FL) 14.

7 plays, 75 yards, 03:52

#53 B.Farrell kickoff 65 yards to the MIA00, Touchback.

Miami (FL) drive starts at 05:50

- 1-10 MIA25 #12 B.Smith rush for 1 yard gain to the MIA26 (#14 A.Clary; #3 A.Johnson).
- 2-9 MIA26 #9 T.Van Dyke pass incomplete to #4 J.Knighton.
- 3-9 MIA26 #9 T.Van Dyke pass incomplete to #0 R.Brinson.
- 4-9 MIA26 #94 L.Hedley punt 52 yards to the UVA22 #4 B.Kemp return 0 yards to the UVA22 (#7 X.Restrepo). 3 plays, 1 yards, 00:47

Virginia drive starts at 05:03

- 1-10 UVA22 #5 B.Armstrong pass incomplete to #2 R.Henry.
- 2-10 UVA22 #99 K.Thompson rush for 18 yards gain to the UVA40 (#3 G.Frierson), out of bounds, 1ST DOWN.

1-10 UVA40 #7 M.Hollins rush for 1 yard loss to the UVA39 (#26 G.Hall, Jr.).

- 2-11 UVA39 #5 B.Armstrong pass incomplete to #99 K.Thompson broken up by #56 L.Taylor.
- 3-11 UVA39 #7 M.Hollins rush for 3 yards gain to the UVA42 (#24 K.Kinchens)
- UVA42 #16 J.Finn punt 58 yards to the MIA00, Touchback PENALTY MIA Holding 10 yards from MIA20 to MIA10. 5 plays, 30 yards, 02:07

Miami (FL) drive starts at 02:56

- 1-10 MIA10 #9 T.Van Dyke pass incomplete to #11 C.Rambo.
- #9 T.Van Dyke pass complete to #3 M.Harley for 6 yards to the MIA16, End Of Play. 2-10 MIA10
- 3-4 MIA16 #9 T.Van Dyke pass complete to #3 M.Harley for 5 yards to the MIA21 (#29 J.Blount), 1ST DOWN.
- 1-10 MIA21 #9 T.Van Dyke pass complete to #3 M.Harley for 5 yards to the MIA26 (#23 F.Cypress II).
- MIA26 #9 T.Van Dyke pass complete to #11 C.Rambo for 17 yards to the MIA43 (#1 N.Grant), 1ST DOWN. 1-10 MIA43 #23 C.Harris rush for 57 yards gain to the UVA00 TOUCHDOWN, clock 01:04, 1ST DOWN.

UVA03 #30 A.Borregales kick attempt good.

Virginia 27, Miami (FL) 21.

6 plays, 90 yards, 01:52





Date: Sep 30, 2021 Site: Miami Gardens, Stadium: Hard Rock Stadium

Attendance: 37269

#30 A.Borregales kickoff 65 yards to the UVA00, Touchback.

Virginia drive starts at 01:04

1-10 UVA25 #7 M.Hollins rush for 3 yards loss to the UVA22 (#23 T.Couch).

2-13 UVA22 #5 B.Armstrong pass complete to #3 D.Wicks for 39 yards to the MIA39 (#17 W.Steed), 1ST DOWN.

P20

		Time		1st D	owns		Conve	rsions			
Summary	Score	Poss	R	Р	X	Т	3rd	4td	Rushing	Passing	Penalties
Virginia	11	09:08	4	3	0	7	1-3	0-0	11-75	4-9-1-94	0-0
Miami (FL)	14	05:52	1	3	0	4	2-5	0-0	8-64	5-10-0-49	2-12



Date: Sep 30, 2021 Site: Miami Gardens, Stadium: Hard Rock Stadium Attendance: 37269

11-7

11-14

THIRD QUARTER										UVA				MIA	1	
Score										11				14		
FIRST DOWNS										7				4		
RUSHES-YARDS (NE	T)									11-75				8-64	1	
PASSING YDS (NET)										94				49		
Passes Cmp-Att-Int										4-9-1				5-10-	-0	
TOTAL OFFENSE PL	.AYS-YAF	RDS								20-169				18-11	13	
Fumble Returns-Yards	3									0-0				0-0		
Punt Returns-Yards										1-0				0-0		
Kickoff Returns-Yards										0-0				0-0		
Interception Returns-Y	'ards									0-0				1-9		
Punts (Number-Avg)										1-58.0				3-46.	.7	
Fumbles-Lost										0-0				0-0		
Penalties-Yards										0-0				2-12	2	
Possession Time										09:08				05:5	2	
Third-Down Conversion	ns									1 of 3				2 of	5	
Fourth-Down Conversi	ons									0 of 0				0 of	0	
Red-Zone Scores-Cha	nces									1-1				1-1		
	,	VIRG	INIA								MIAN	II (FL)				
Rushing	No.	Gain	Loss	Net	TD	Lg	Avg		Rushing	No.	Gain	Loss	Net	TD	Lg	Avg
Keytaon Thompson	2	52	0	52	0	34	26.0		Cam'Ron Harris	3	61	0	61	1	57	20.3
Wayne Taulapapa	2	12	0	12	0	12	6.0		Jaylan Knighton	3	9	0	9	0	7	3.0
Brennan Armstrong	2	14	6	8	0	14	4.0		Brashard Smith	1	1	0	1	0	1	1.0
Mike Hollins	5	7	4	3	0	4	0.6		Tyler Van Dyke	1	0	7	-7	0	0	-7.0
Passing	C-A-I	Y	/ds 1	ΓD	Lon	g	Sack		Passing	C-A	\- I	Yds	TD	Lon	ıg	Sack
Brennan Armstrong	4-9-1		94	1	39		1		Tyler Van Dyke	5-10)-0	49	1	17	,	1
Receiving	TAR	No.	Yards	Y	AC	TD	Long		Receiving	TAR	No.	Yards	Y	AC	TD	Long
Dontayvion Wicks	4	2	75	1	1	1	39		Mike Harley	5	4	32		2	1	16
Jacob Rodriguez	1	1	16	1	3	0	16		Charleston Rambo	2	1	17	()	0	17
Wayne Taulapapa	1	1	3	(3	0	3		Jaylan Knighton	1	0	0)	0	0
Grant Misch	1	0	0	()	0	0		Romello Brinson	1	0	0)	0	0
Punting	No.	Yds	Avg	Loi	ng	In20	ТВ		Punting	No.	Yds	Avg	Lo	ng	In20	ТВ
Jacob Finn	1	58	58.0	58		0	1		Lou Hedley	2	97	48.5	5		0	0
Punt Returns	No.		Yards		TD	L	.ong		Punt Returns	No	i	Yards		TD	L	.ong
Billy Kemp	1		0		0		0									
Kick Returns	No.		Yards		TD	L	.ong		Kick Returns	No	i	Yards		TD	L	ong
Tackles	UA-A	1	Total		Sacks		TFL		Tackles	UA	-A	Total		Sacks		TFL
Fentrell Cypress II	2-0		2		0.0		0.0		Gurvan Hall, Jr.	2-		3		0.0		1.0
Joey Blount	1-1		2		0.0		0.0		Te'Cory Couch	2-		3		0.0		1.0
Mandy Alonso	1-1		2		1.0		1.0		Waynmon Steed	2-		2		0.0		0.0
Nick Grant	1-1		2		0.0		0.0		Zach McCloud	2-		2		1.0		1.0
Qtr Time Scoring F			_		0.0		0.0		_2000000	_	-	_				V-H
3rd 11:54 UVA - #53		13 v4	FG 6 29	01.50	<u> </u>											3-0
3rd 09:42 MIA - #3						uko (#	On A Dorg	anle:	n kink) 2 10 00:27							3-0
JIU US.42 IVIIA - #3 I	wi.i ialley	io yu p	Jass IIUIII	1#3 I.\	vall D	y N.C. (#4	JU A.DUITE	yale	5 KIUK), 3-10, UU.3/							3-7



3rd 05:50 UVA - #3 D.Wicks 36 yd pass from #5 B.Armstrong (#21 W.Taulapapa rush), 7-75, 03:52

3rd 01:04 MIA - #23 C.Harris 57 yd rush (#30 A.Borregales kick), 6-90, 01:52

1-10 UVA14 #23 C.Harris rush for 0 yards to the UVA14 (#28 J.Ahern).

2-10 UVA14 #23 C.Harris rush for 0 yards to the UVA14 (#94 A.Faumui).

3-10 UVA14 #9 T.Van Dyke rush for 2 yards loss to the UVA16 (#28 J.Ahern).

4-12 UVA16 #30 A.Borregales field goal attempt from 33 yards NO GOOD, clock 00:00.

(01:31) Timeout by UVA.

(00:45) Timeout by MIA.

(00:03) Timeout by MIA.

Date: Sep 30, 2021 Site: Miami Gardens, Stadium: Hard Rock Stadium Attendance: 37269

4th Quarter 1-10 MIA39 #4 B.Kemp rush for 9 yards gain to the MIA30 (#17 W.Steed; #21 B.Bolden). MIA30 #5 B.Armstrong pass incomplete to #99 K.Thompson. #21 W.Taulapapa rush for 6 yards gain to the MIA24 (#23 T.Couch), out of bounds, 1ST DOWN. 3-1 MIA30 R21 #5 B.Armstrong pass incomplete to #3 D.Wicks PENALTY MIA Holding (#26 G.Hall, Jr.) 10 yards from MIA24 to MIA14, 1ST X22 1-10 MIA24 DOWN. NO PLAY. 1-10 MIA14 #5 B.Armstrong pass incomplete to #99 K.Thompson. 2-10 MIA14 #7 M.Hollins rush for 1 yard gain to the MIA13 (#1 N.Silvera). 3-9 MIA13 #5 B.Armstrong pass incomplete to #2 R.Henry #53 B.Farrell field goal attempt from 30 yards GOOD, clock 12:52 MIA13 Virginia 30, Miami (FL) 21. 9 plays, 62 yards, 03:12 #53 B.Farrell kickoff 65 yards to the MIA00, Touchback. Miami (FL) drive starts at 12:52 1-10 MIA25 #9 T.Van Dyke sacked for loss of 5 yards to the MIA20 (#7 N.Taylor). #9 T.Van Dyke pass complete to #11 C.Rambo for 14 yards to the MIA34 (#23 F.Cypress II), out of bounds. 2-15 MIA20 #4 J.Knighton rush for 0 yards to the MIA34 (#23 F.Cypress II; #6 N.Jackson). 3-1 MIA34 MIA34 #23 C.Harris rush for 3 yards gain to the MIA37 (#10 B.Smiley III), 1ST DOWN. R11 4-1 1-10 MIA37 #9 T.Van Dyke pass incomplete to #3 M.Harley PENALTY MIA Pass Interference (#3 M.Harley) 15 yards from MIA37 to MIA22. NO PLAY. 1-25 MIA22 #23 C.Harris rush for 9 yards gain to the MIA31 (#6 N.Jackson). 2-16 MIA31 #9 T.Van Dyke pass complete to #7 X.Restrepo for 45 yards to the UVA24 (#9 C.King), 1ST DOWN. P12 1-10 UVA24 #9 T.Van Dyke pass incomplete to #80 E.Arroyo broken up by #29 J.Blount. 2-10 UVA24 #9 T.Van Dyke pass complete to #85 W.Mallory for 0 yards to the UVA24 (#29 J.Blount) 3-10 UVA24 #9 T.Van Dyke rush for 24 yards gain to the UVA00 TOUCHDOWN, clock 09:09, 1ST DOWN. R13 UVA03 #30 A.Borregales kick attempt good. Virginia 30, Miami (FL) 28. 9 plays, 75 yards, 03:43 #30 A.Borregales kickoff 65 yards to the UVA00, Touchback. Virginia drive starts at 09:09 1-10 UVA25 #7 M.Hollins rush for 3 yards gain to the UVA28 (#1 N.Silvera; #11 C.Flagg, Jr.) UVA28 #5 B.Armstrong pass complete to #4 B.Kemp for 6 yards to the UVA34 (#26 G.Hall, Jr.). UVA34 #98 J.Rodriguez rush for 5 yards gain to the UVA39 (#8 D.Ivey), 1ST DOWN. R23 3-1 1-10 UVA39 #21 W.Taulapapa rush for 6 yards gain to the UVA45 (#11 C.Flagg, Jr.). 2-4 UVA45 #21 W.Taulapapa rush for 1 yard loss to the UVA44 (#56 L.Taylor) UVA44 #5 B.Armstrong pass incomplete to #3 D.Wicks broken up by #23 T.Couch. 3-5 UVA44 #16 J.Finn punt 47 yards to the MIA09 fair catch by #15 J.George at MIA09. 6 plays, 19 yards, 03:33 Miami (FL) drive starts at 05:36 1-10 MIA09 #9 T.Van Dyke pass incomplete to #11 C.Rambo PENALTY UVA Pass Interference (#23 F.Cypress II) 15 yards from MIA09 X14 to MIA24, 1ST DOWN. NO PLAY. #9 T.Van Dyke pass complete to #12 B.Smith for 8 yards to the MIA32 (#94 A.Faumui), out of bounds. 1-10 MIA24 #4 J.Knighton rush for 6 yards gain to the MIA38 (#9 C.King), 1ST DOWN. 2-2 MIA32 R15 #4 J.Knighton rush for 3 yards gain to the MIA41 (#6 N.Jackson) PENALTY MIA Personal Foul (#11 C.Rambo) 15 yards 1-10 MIA38 from MIA41 to MIA26. PENALTY MIA Personal Foul declined. 1-22 MIA26 1-22 MIA26 #9 T.Van Dyke pass complete to #3 M.Harley for 8 yards to the MIA34 (#1 N.Grant). #9 T.Van Dyke pass incomplete to #85 W.Mallory. 2-14 MIA34 3-14 MIA34 P16 #9 T.Van Dyke pass complete to #11 C.Rambo for 16 yards to the MIA50 (#3 A.Johnson), 1ST DOWN. #91 M.Alonso injured on the play. 1-10 MIA50 #4 J.Knighton rush for 4 yards gain to the UVA46 (#29 J.Blount). 2-6 UVA46 #4 J.Knighton rush for 6 yards gain to the UVA40 (#4 E.Brown), 1ST DOWN. R17 1-10 UVA40 #4 J.Knighton rush for 3 yards loss to the UVA43 fumbled by #4 J.Knighton at UVA40, out of bounds. UVA43 #23 C.Harris rush for 7 yards gain to the UVA36 (#4 E.Brown).
UVA36 #23 C.Harris rush for 22 yards gain to the UVA14 (#6 N.Jackson), 1ST DOWN. 2-13 3-6 **R18** (01:37) Timeout by UVA.

	Time			1st Downs Conversions							
Summary	Score	Poss	R	Р	X	Т	3rd	4td	Rushing	Passing	Penalties
Virginia	3	05:41	2	0	1	3	2-4	0-0	7-29	1-5-0-6	1-15
Miami (FL)	7	09:19	5	2	1	8	3-5	1-1	15-74	6-8-0-91	3-40

15 plays, 75 yards, 05:36



12:52 UVA - #53 B.Farrell 30 yd FG, 9-62, 03:12

4th 09:09 MIA - #9 T.Van Dyke 24 yd rush (#30 A.Borregales kick), 9-75, 03:43

Date: Sep 30, 2021 Site: Miami Gardens, Stadium: Hard Rock Stadium Attendance: 37269

3-0

3-7

FOURTH QUARTER									UVA				MIA	١	
Score									3				7		
FIRST DOWNS									3				8		
RUSHES-YARDS (NE	T)								7-29				15-7	4	
PASSING YDS (NET)									6				91		
Passes Cmp-Att-Int									1-5-0				6-8-	0	
TOTAL OFFENSE PL	AYS-YAF	RDS							12-35				23-16	65	
Fumble Returns-Yards									0-0				0-0		
Punt Returns-Yards									0-0				0-0		
Kickoff Returns-Yards									0-0				0-0		
Interception Returns-Y	ards								0-0				0-0		
Punts (Number-Avg)									1-47.0				0-0.0	0	
Fumbles-Lost									0-0				1-0		
Penalties-Yards									1-15				3-40)	
Possession Time									05:41				09:1	9	
Third-Down Conversion	ns								2 of 4				3 of	5	
Fourth-Down Conversi	ons								0 of 0				1 of	1	
Red-Zone Scores-Cha	nces								0-0				0-1		
		VIRGI	NIA						1	MIAM	I (FL)				
Rushing	No.	Gain	Loss	Net	TD	Lg	Avg	Rushing	No.	Gain	Loss	Net	TD	Lg	Αv
Wayne Taulapapa	3	12	1	11	0	6	3.7	Cam'Ron Harris	6	41	0	41	0	22	6.8
Billy Kemp	1	9	0	9	0	9	9.0	Tyler Van Dyke	3	24	7	17	1	24	5.7
Jacob Rodriguez	1	5	0	5	0	5	5.0	Jaylan Knighton	6	19	3	16	0	6	2.7
Mike Hollins	2	4	0	4	0	3	2.0								
Passing	C-A-I	Υ	ds	TD	Long	j	Sack	Passing	C-A-	ı '	/ds ˈ	TD	Lon	g	Sack
Brennan Armstrong	1-5-0		6	0	6		0	Tyler Van Dyke	6-8-0)	91	0	45		1
Receiving	TAR	No.	Yards	S Y	AC	TD	Long	Receiving	TAR	No.	Yards	Y	AC	TD	Long
Billy Kemp	1	1	6	()	0	6	Charleston Rambo	2	2	30	1	10	0	16
Keytaon Thompson	2	0	0	()	0	0	Xavier Restrepo	1	1	45		6	0	45
Ra'Shaun Henry	1	0	0	()	0	0	Brashard Smith	1	1	8		9	0	8
Dontayvion Wicks	1	0	0	()	0	0	Mike Harley	1	1	8		0	0	8
Punting	No.	Yds	Avg	Lo	ng	In20	ТВ	Punting	No.	Yds	Avg	Lo	ng	In20	ТВ
Jacob Finn	1	47	47.0	4	7	1	0								
Punt Returns	No.		Yards		TD	L	.ong	Punt Returns	No.		Yards		TD	L	ong
Kick Returns	No.		Yards		TD	L	.ong	Kick Returns	No.		Yards		TD	L	ong
Tackles	UA-A	4	Total		Sacks		TFL	Tackles	UA-	Α	Total		Sacks	;	TFL
Nick Jackson	3-1		4		0.0		0.0	Corey Flagg, Jr.	1-1		2		0.0		0.0
Aaron Faumui	2-0		2		0.0		0.0	Nesta Jade Silvera	1-1		2		0.0		0.0
Coen King	2-0		2		0.0		0.0	Bubba Bolden	0-1		1		0.0		0.0
Elliott Brown	2-0		2		0.0		0.0	DJ Ivey	1-0)	1		0.0		0.0
Qtr Time Scoring F	71a.,														V-H



SCORE BY QUARTERS

Team	1st	2nd	3rd	4th	Total
Virginia	10	3	0	21	34
Louisville	10	0	20	3	33

SCORING SUMMARY

Qtr	Time	Scoring Play	V-H
		<u> </u>	
1st	12:33	UVA - #4 B.Kemp 14 yd pass from #5 B.Armstrong (#53 B.Farrell kick), 8-85, 02:24	7-0
1st	12:14	LOU - #8 T.Harrell 92 yd pass from #3 M.Cunningham (#32 J.Turner kick), 1-92, 00:12	7-7
1st	04:02	UVA - #53 B.Farrell 25 yd FG, 8-58, 03:07	10-7
1st	00:34	LOU - #32 J.Turner 28 yd FG, 9-65, 03:28	10-10
2nd	11:37	UVA - #53 B.Farrell 22 yd FG, 9-71, 03:57	13-10
3rd	12:47	LOU - #19 H.Hall 52 yd rush (#32 J.Turner kick), 5-75, 02:13	13-17
3rd	07:54	LOU - #32 J.Turner 28 yd FG, 5-15, 02:13	13-20
3rd	04:02	LOU - #15 J.Mitchell 3 yd rush (#32 J.Turner kick), 4-36, 01:44	13-27
3rd	01:29	LOU - #32 J.Turner 38 yd FG, 4-7, 01:52	13-30
4th	12:40	UVA - #99 K.Thompson 5 yd rush (#53 B.Farrell kick), 10-75, 03:49	20-30
4th	07:49	UVA - #0 J.Woods 3 yd pass from #5 B.Armstrong (#53 B.Farrell kick), 8-73, 03:44	27-30
4th	02:22	LOU - #32 J.Turner 40 yd FG, 6-63, 01:36	27-33
4th	00:22	UVA - #85 G.Misch 1 yd pass from #5 B.Armstrong (#53 B.Farrell kick), 12-75, 02:00	34-33

TIME DETAILS

Kickoff time: 03:03 PM End of Game: 07:12 PM Total elapsed: 04:08

OFFICIALS

Referee: Timothy Hedgespeth Umpire: Mark Shupe Linesman: Troy Gray Line judge: Deon Lawrence Back judge: Barry Henderson Field judge: Conor Clougherty Side judge: Richard Wilborn Center judge: Larry Saunders

WEATHER

Weather: Cloudy 84 F Wind: North East 8 mph



FULL GAME	UVA	LOU
FIRST DOWNS	26	20
Rushing	1	6
Passing	23	12
Penalty	2	2
NET YARDS RUSHING	35	233
Rushing Attempts	25	34
Average Per Rush	1.4	6.9
Rushing Touchdowns	1	2
Yards Gained Rushing	69	238
Yards Lost Rushing	34	5
NET YARDS PASSING	487	270
Completions-Attempts-Int	40-61-2	17-28-0
Average Per Attempt	8.0	9.6
Average Per Completion	12.2	15.9
Passing Touchdowns	3	1
TOTAL OFFENSE YARDS	522	503
Total offense plays	86	62
Average Gain Per Play	6.1	8.1
Fumbles: Number-Lost	2-0	1-1
Penalties: Number-Yards	7-56	6-51
PUNTS-YARDS	4-155	4-184
Average Yards Per Punt	38.8	46.0
Net Yards Per Punt	38.8	41.2
Inside 20	2	0
50+ Yards	1	1
Touchbacks	0	0
Fair catch	2	2
KICKOFF-YARDS	7-452	8-508
Average Yards Per Kickoff	64.6	63.5
Net Yards Per Kickoff	42.4	44.1
Touchbacks	6	4
Fair Catch Yards	0	47
Punt returns: Number-Yards-TD	2-19-0	0-0-0
Average Per Return	9.5	0.0
Kickoff returns: Number-Yds-TD	2-8-0	1-13-0
Average Per Return		13.0
•	4.0 0-0-0	2-35-0
nterceptions: Number-Yds-TD -umble Returns: Number-Yds-TD	0-0-0	
		0-0-0
Miscellaneous Yards	0	20
Possession Time	33:42	26:18
1st Quarter	08:39	06:21
2nd Quarter	08:33	06:27
3rd Quarter	06:58	08:02
4th Quarter	09:32	05:28
hird-Down Conversions	9-19	3-13
Fourth-Down Conversions	2-2	1-1
Red-Zone Scores-Chances	6-6	4-4
Touchdowns	4-6	1-4
Field goals	2-6	3-4
Sacks By: Number-Yards	0-0	5-31
PAT Kicks	4-4	3-3
Field Goals	2-3	4-6
Points off Turnover	0	6



FULL GAME

VIRGINIA

RUSHING			No.	G	ain	Loss	Net	T) L	.g	Avg
Wayne Taulapapa			10		42	0	42	0	1	2	4.2
Mike Hollins			3		9	0	9	0		7	3.0
Devin Darrington			1 4		4	0	4	0	0 4		4.0
Keytaon Thompson			3		5	3	2	1		5	0.7
Jacob Rodriguez			1		1	0	1	0		1	1.0
Billy Kemp			1		0	0	0	0		0	0.0
Brennan Armstrong			6		8	31	-23	0		8	-3.8
	Tota	ls:	25		69	34	35	1	1	2	1.4
PASSING		-	С	-A	-l	Yds	TD	L	ong	9	Sack
Brennan Armstrong			40	-60)-2	487	3		51		5
TEAM			0	-1-	0	0	0		0		0
	Tot	als:	40	-6 ⁻	1-2	487	3		51		5
RECEIVING			TA	R	No.	Yard	s Y	AC	TD	L	ong
Keytaon Thompson			16	<u>.</u>	10	149	4	18	0		34
Ra'Shaun Henry			12		9	179	2	25	0		34
Billy Kemp			12)	8	47	1	15	1		15
Malachi Fields			3		3	60	3	38	0		51
Jacob Rodriguez			3		2	13		9	0		9
Jelani Woods		6		2	10		1	1		7	
Grant Misch	Grant Misch				2	8		0	1		7
Mike Hollins			2		2	-2		8	0		0
Dontayvion Wicks			1		1	19		6	0		19
Wayne Taulapapa			1		1	4		3	0		4
Demick Starling			1		0	0		0	0		0
Sackett Wood Jr.			1		0	0		0	0		0
	Tot	als:	60)	40	487	1	53	3		51
PUNTING			No		Yds			ng	ln2		ТВ
Jacob Finn			4		155	38.8		1	2		0
	Tot	als:	4	-	155	Į.		1	2		0
RETURNS		Pur	-			Kickot			Inte		•
	No	Yd		_	No	Yds	Lg	No		ds	Lg
Billy Kemp	2	19		2	0	0	0	0		0	0
Perris Jones	0	0	(1	8	8			0	0
Mike Hollins	0	0	(1	0	0	0		0	0
Totals:	2	19	- !		2	8	8	0	- !	0	0
FIELD GOALS		Q		1	ime	Dis			esi		
Brendan Farrell					1st 04:02			25		GOOD	
Brendan Farrell				nd 11:37				GOOD MISSED			
Brendan Farrell			2n	ıd	0	0:57	55		MI	SS	ED

KICKOFFS	No.	Yard	s .	Avg	ТВ	ОВ
Brendan Farrell	7	452		64.6	6	0
ALL-PURPOSE	Rush	Rcv	KR	PR	IR	Total
Ra'Shaun Henry	0	179	0	0	0	179
Keytaon Thompson	2	149	0	0	0	151
Billy Kemp	0	47	0	19	0	66
Malachi Fields	0	60	0	0	0	60
ELIMBLEO				•		

FUMBLES

Virginia - Mike Hollins 1-0, Jelani Woods 1-0

Louisville - Josh Johnson 1-1

LOUISVILLE

RUSHING	No.	Gain	Loss	Net	TD	Lg	Avg
Hassan Hall	14	163	1	162	1	53	11.6
Malik Cunningham	6	41	3	38	0	24	6.3
Jalen Mitchell	8	26	0	26	1	6	3.2
Trevion Cooley	6	8	1	7	0	3	1.2
Totals:	34	238	5	233	2	53	6.9

PASSING		C-A	\-l	Yds	TD) L	ong	Sack
Malik Cunningham		17-2	5-0	270			92	0
TEAM		0-3	-0	0	0		0	0
	Totals:	17-2	8-0	270	1		92	0
RECEIVING		TAR	No.	Yard	s '	YAC	TD	Long
Ahmari Huggins-Bruce		5	4	70		12	0	25
Jordan Watkins		4	4	49		12	0	22
Marshon Ford		6	4	24		11	0	12
Tyler Harrell		3	2	100		53	1	92
Justin Marshall		3	2	26		3	0	15
Josh Johnson		2	1	1		0	0	1
Shai Werts		1	0	0		0	0	0
Trevion Cooley		1	0	0		0	0	0
	Totals:	25	17	270		91	1	92

PUNTING			No.	Yds	Avg	Lo	ng	In20	ТВ
Mark Vassett			4	184	46.0	5	6	0	0
	Tot	als:	4	184	46.0	5	6	0	0
RETURNS		Pun	t	ŀ	Cickof	f	ı	ntero	ept
	No	Yds	. Lg	No	Yds	Lg	No	Yd	s Lg
Hassan Hall	0	0	0	1	13	13	0	0	0
Trey Franklin	0	0	0	0	0	0	1	32	32
Kenderick Duncan	0	0	0	0	0	0	1	3	3
Totals:	0	0	0	1	13	13	2	35	32
FIELD GOALS		Qtr	Ti	me	Dist		Res	sult	
James Turner			1st	00	:34	28		GO	OD
James Turner			2nd	00	:00	45		MIS	SED
James Turner			3rd	07	:54	28		GO	OD
James Turner			3rd	01	01:29			GOOD	
James Turner			4th	02	:22	40		GO	OD
James Turner			4th	00	:00	49		MIS	SED
KICKOFFS			No.	Ya	rds	Avg		ТВ	ОВ
Brock Travelstead			8	50	08	63.5	5	4	0
ALL-PURPOSE			Rush	Rc	v KF	P P	R	IR	Total
Hassan Hall			162	0	13	C)	0	175
Tyler Harrell			0	100	0 0	C)	0	100
Ahmari Huggins-Bruce			0	70 0		C)	0	70
Jordan Watkins			0	49	0	C)	0	49



FULL GAME **VIRGINIA**

#	Name		Solo	Ast	Total	Sacks-Yds	TFL-Yds	FF	FR-Yds	Int-Yds	BrUp	Blks	QBH
9	Coen King		5	3	8	0.0-0	0.0-0	1	1-0	0-0	0	0	0
6	Nick Jackson		5	2	7	0.0-0	0.0-0	0	0-0	0-0	1	0	0
14	Antonio Clary		3	4	7	0.0-0	0.0-0	0	0-0	0-0	0	0	0
7	Noah Taylor		2	5	7	0.0-0	0.0-0	0	0-0	0-0	0	0	0
4	Elliott Brown		3	1	4	0.0-0	0.0-0	0	0-0	0-0	0	0	1
90	Jahmeer Carter		2	2	4	0.0-0	0.0-0	0	0-0	0-0	0	0	0
3	Anthony Johnson		3	0	3	0.0-0	0.0-0	0	0-0	0-0	0	0	0
91	Mandy Alonso		2	1	3	0.0-0	1.0-3	0	0-0	0-0	0	0	1
94	Aaron Faumui		2	0	2	0.0-0	2.0-2	0	0-0	0-0	0	0	0
8	Darrius Bratton		2	0	2	0.0-0	0.0-0	0	0-0	0-0	0	0	0
33	West Weeks		1	1	2	0.0-0	0.0-0	0	0-0	0-0	0	0	0
11	Josh Hayes		1	0	1	0.0-0	0.0-0	0	0-0	0-0	0	0	1
1	Nick Grant		1	0	1	0.0-0	0.0-0	0	0-0	0-0	0	0	0
52	Joe Bissinger		1	0	1	0.0-0	0.0-0	0	0-0	0-0	0	0	0
23	Fentrell Cypress II		1	0	1	0.0-0	0.0-0	0	0-0	0-0	0	0	0
5	Brennan Armstrong		1	0	1	0.0-0	0.0-0	0	0-0	0-0	0	0	0
4	Billy Kemp		1	0	1	0.0-0	0.0-0	0	0-0	0-0	0	0	0
2	De'Vante Cross		1	0	1	0.0-0	0.0-0	0	0-0	0-0	2	0	0
13	Hunter Stewart		0	1	1	0.0-0	0.0-0	0	0-0	0-0	0	0	0
		Totals	37	20	57	0.0-0	3.0-5	1	1-0	0-0	3	0	3

LOUISVILLE

Name		Solo	Ast	Total	Sacks-Yds	TFL-Yds	FF	FR-Yds	Int-Yds	BrUp	Blks	QBH
Jack Fagot		6	3	9	1.0-4	1.0-4	1	0-0	0-0	0	0	0
Greedy Vance		6	0	6	0.0-0	0.0-0	0	0-0	0-0	2	0	0
Kenderick Duncan		5	1	6	0.0-0	0.0-0	0	0-0	1-3	0	0	0
Kei'Trel Clark		5	0	5	0.0-0	1.0-5	0	0-0	0-0	2	0	0
Qwynnterrio Cole		2	3	5	0.0-0	0.0-0	0	0-0	0-0	2	0	0
asir Abdullah		4	0	4	1.0-5	2.0-6	0	0-0	0-0	0	0	0
Γabarious Peterson		3	1	4	1.0-8	2.5-9	0	0-0	0-0	0	0	0
YaYa Diaby		3	0	3	0.0-0	1.0-1	0	0-0	0-0	0	0	0
K.J. Cloyd		2	1	3	0.0-0	0.0-0	0	0-0	0-0	1	0	0
Nick Okeke		2	1	3	0.0-0	1.0-2	0	0-0	0-0	0	0	0
C.J. Avery		1	2	3	0.5-3	0.5-3	0	0-0	0-0	0	0	0
Malik Clark		2	0	2	0.0-0	0.0-0	0	0-0	0-0	0	0	0
Oorian Jones		1	1	2	0.0-0	0.0-0	0	0-0	0-0	0	0	0
Jacques Turner		1	1	2	0.0-0	0.0-0	0	0-0	0-0	0	0	0
Chandler Jones		0	2	2	0.0-0	0.0-0	0	0-0	0-0	1	0	0
Derek Dorsey		1	0	1	0.0-0	0.0-0	0	0-0	0-0	0	0	0
laylin Alderman		1	0	1	0.0-0	0.0-0	0	0-0	0-0	0	0	0
Maurice Burkley		1	0	1	0.0-0	0.0-0	0	0-0	0-0	0	0	0
Marvin Dallas		1	0	1	0.0-0	0.0-0	0	0-0	0-0	0	0	0
Mason Reiger		1	0	1	1.0-8	1.0-8	0	0-0	0-0	0	0	0
Γrey Franklin		1	0	1	0.0-0	0.0-0	0	0-0	1-32	0	0	0
Ashton Gillotte		0	1	1	0.0-0	0.5-1	0	0-0	0-0	0	0	0
Ramon Puryear		0	1	1	0.5-3	0.5-3	0	0-0	0-0	0	0	0
	ack Fagot Greedy Vance Kenderick Duncan Kei'Trel Clark Dwynnterrio Cole Vasir Abdullah Fabarious Peterson VaYa Diaby K.J. Cloyd Glick Okeke C.J. Avery Malik Clark Dorian Jones Jorean Jones Jorean Jones Jorean Dorsey Jorean Jones Jorean Jon	ack Fagot Greedy Vance Kenderick Duncan Kei'Trel Clark Dwynnterrio Cole Vasir Abdullah Fabarious Peterson VaYa Diaby K.J. Cloyd Glick Okeke C.J. Avery Malik Clark Dorian Jones Jorean Jones Jorean Dones Jorean Dones Jorean Dones Jorean Burkley Marvin Dallas Mason Reiger Trey Franklin Ashton Gillotte	ack Fagot 6 Greedy Vance 7 Greedy Vance 7 Greedy Vance 2 Greedy Vance 8 Greedy Vance 8 Greedy Vance 8 Greedy Vance 8 Greedy Vance 9 Greedy Va	ack Fagot 6 3 Greedy Vance 6 0 Kenderick Duncan 5 1 Kei'Trel Clark 5 0 Gwynnterrio Cole 2 3 Vasir Abdullah 4 0 Gabarious Peterson 3 1 VaYa Diaby 3 0 K.J. Cloyd 2 1 Glick Okeke 2 1 C.J. Avery 1 2 Malik Clark 2 0 Dorian Jones 1 1 Chandler Jones 0 2 Derek Dorsey 1 0 aylin Alderman 1 0 Maurice Burkley 1 0 Mason Reiger 1 0 Crey Franklin 1 0 Ashton Gillotte 0 1	ack Fagot 6 3 9 Greedy Vance 6 0 6 Kenderick Duncan 5 1 6 Kei'Trel Clark 5 0 5 Owynnterrio Cole 2 3 5 Yasir Abdullah 4 0 4 Fabarious Peterson 3 1 4 YaYa Diaby 3 0 3 X.J. Cloyd 2 1 3 Jick Okeke 2 1 3 J. Avery 1 2 3 Malik Clark 2 0 2 Jorian Jones 1 1 2 Jacques Turner 1 1 2 Chandler Jones 0 2 2 Derek Dorsey 1 0 1 Alavin Alderman 1 0 1 Mavin Dallas 1 0 1 Mason Reiger 1 0 1 Trey Franklin 1 0 1 Test Stanton 1 <t< td=""><td>ack Fagot 6 3 9 1.0-4 Greedy Vance 6 0 6 0.0-0 Genderick Duncan 5 1 6 0.0-0 Gei'Trel Clark 5 0 5 0.0-0 Gwynnterrio Cole 2 3 5 0.0-0 Gasir Abdullah 4 0 4 1.0-5 Gabarious Peterson 3 1 4 1.0-8 GaYa Diaby 3 0 3 0.0-0 G.J. Cloyd 2 1 3 0.0-0 G.J. Avery 1 2 3 0.5-3 Malik Clark 2 0 2 0.0-0 Gorian Jones 1 1 2 0.0-0 Grandler Jones 0 2 2 0.0-0 Grandler Jones 0 2 2 0.0-0 Grandler Jones 0 1 0 0.0-0 Grandler J</td><td>ack Fagot 6 3 9 1.0-4 1.0-4 Greedy Vance 6 0 6 0.0-0 0.0-0 Genderick Duncan 5 1 6 0.0-0 0.0-0 GeiTrel Clark 5 0 5 0.0-0 1.0-5 Dwynnterrio Cole 2 3 5 0.0-0 0.0-0 Gasir Abdullah 4 0 4 1.0-5 2.0-6 Gabarious Peterson 3 1 4 1.0-8 2.5-9 GaYa Diaby 3 0 3 0.0-0 1.0-1 G.J. Cloyd 2 1 3 0.0-0 0.0-0 Glick Okeke 2 1 3 0.0-0 1.0-2 G.J. Avery 1 2 3 0.5-3 0.5-3 Malik Clark 2 0 2 0.0-0 0.0-0 Dorian Jones 1 1 2 0.0-0 0.0-0 Chandler Jones 0 2 2 0.0-0 0.0-0 Chandler Jones 0 2 2 0.0-0 0.0-0 Charles Dorsey 1 0 1 0.0-0 0.0-0 Gaylin Alderman 1 0 1 0.0-0 0.0-0 Maurice Burkley 1 0 1 0.0-0 0.0-0 Marvin Dallas 1 0 1 0.0-0 0.0-0 Mason Reiger 1 0 1 1.0-8 Grey Franklin 1 0 1 0.0-0 0.0-0 Chashton Gillotte 0 1 1 0.0-0 0.5-1</td><td>ack Fagot 6 3 9 1.0-4 1.0-4 1 Greedy Vance 6 0 6 0.0-0 0.0-0 0 Cenderick Duncan 5 1 6 0.0-0 0.0-0 0 CeiTrel Clark 5 0 5 0.0-0 1.0-5 0 CeiTrel Clark 5 0 5 0.0-0 0.0-0 0 CeiTrel Clark 5 0 5 0.0-0 0.0-0 0 Casir Abdullah 4 0 4 1.0-5 2.0-6 0 Fabarious Peterson 3 1 4 1.0-8 2.5-9 0 Cayra Diaby 3 0 3 0.0-0 1.0-1 0 C.J. Cloyd 2 1 3 0.0-0 1.0-1 0 C.J. Avery 1 2 3 0.5-3 0.5-3 0 Allick Clark 2 0 2 0.0-0 0.0-0 0<</td><td>ack Fagot 6 3 9 1.0-4 1.0-4 1 0-0 Greedy Vance 6 0 6 0.0-0 0.0-0 0 0-0 GeiTrel Clark 5 1 6 0.0-0 1.0-5 0 0-0 Asir Abdullah 4 0 4 1.0-5 2.0-6 0 0-0 Fabarious Peterson 3 1 4 1.0-8 2.5-9 0 0-0 Acya Diaby 3 0 3 0.0-0 1.0-1 0 0-0 Acya Diaby 3 0 3 0.0-0 1.0-1 0 0-0 Acya Diaby 3 0 3 0.0-0 1.0-1 0 0-0 Acya Diaby 3 0 3 0.0-0 1.0-1 0 0-0 Acya Diaby 3 0 3 0.0-0 0.0-0 0 0-0 Acya Diaby 3 0 3 0.0-0</td><td>ack Fagot 6 3 9 1.0-4 1.0-4 1 0-0 0-0 Greedy Vance 6 0 6 0.0-0 0.0</td><td>ack Fagot 6 3 9 1.0-4 1.0-4 1 0-0 0-0 0 Greedy Vance 6 0 6 0 6 0.0-0 0.0-0 0 0-0 0-0 0-0 2 Genderick Duncan 5 1 6 0.0-0 0.0-0 0 0-0 0 0-0 1-3 0 Gentrel Clark 5 0 5 0.0-0 1.0-5 0 0-0 0-0 0-0 2 Dwynnterrio Cole 2 3 5 0.0-0 0.0-0 0 0-0 0-0 0-0 2 Grasir Abdullah 4 0 4 1.0-5 2.0-6 0 0-0 0-0 0-0 0 Grabarious Peterson 3 1 4 1.0-8 2.5-9 0 0-0 0-0 0-0 0 Graya Diaby 3 0 3 0.0-0 1.0-1 0 0-0 0-0 0-0 0 Graya Diaby 3 0 3 0.0-0 1.0-1 0 0-0 0-0 0-0 0 Graya Diaby 3 0 0.0-0 1.0-2 0 0-0 0-0 0-0 0 Graya Diaby 3 0 0.0-0 1.0-2 0 0-0 0-0 0-0 0 Graya Diaby 3 0.0-0 1.0-2 0 0-0 0-0 0-0 0 Graya Diaby 3 0.0-0 1.0-2 0 0-0 0-0 0-0 0 Graya Diaby 3 0.0-0 1.0-2 0 0-0 0-0 0-0 0 Graya Diaby 3 0.0-0 1.0-2 0 0-0 0-0 0-0 0 Graya Diaby 3 0.0-0 1.0-2 0 0-0 0-0 0-0 0 Graya Diaby 3 0.0-0 1.0-2 0 0-0 0-0 0-0 0 Graya Diaby 3 0.0-0 1.0-2 0 0-0 0-0 0-0 0 Graya Diaby 3 0.0-0 1.0-2 0 0-0 0-0 0-0 0 Graya Diaby 3 0.0-0 1.0-2 0 0-0 0-0 0-0 0 Graya Diaby 3 0.0-0 1.0-2 0 0-0 0-0 0-0 0 Graya Diaby 3 0.0-0 1.0-2 0 0-0 0-0 0-0 0 Graya Diaby 3 0.0-0 1.0-2 0 0-0 0-0 0-0 0 Graya Diaby 3 0 0.0-0 0.0-0 0 0-0 0-0 0-0 0 Graya Diaby 3 0 0.0-0 0.0-0 0 0-0 0-0 0-0 0 Graya Diaby 3 0 0.0-0 0.0-0 0 0-0 0-0 0 Graya Diaby 3 0 0.0-0 0.0-0 0 0-0 0-0 0 Graya Diaby 3 0 0.0-0 0.0-0 0 0-0 0-0 0 Graya Diaby 3 0 0.0-0 0.0-0 0 0-0 0-0 0 Graya Diaby 3 0 0.0-0 0.0-0 0 0-0 0-0 0 Graya Diaby 3 0 0.0-0 0 0-0 0 0-0 0 Graya Diaby 3 0 0.0-0 0 0-0 0 0-0 0 Graya Diaby 3 0 0.0-0 0 0-0 0 0-0 0 Graya Diaby 3 0 0.0-0 0 0-0 0 0-0 0 0-0 0 Graya Diaby 3 0 0.0-0 0 0-0 0 0-0 0 0-0 0 Graya Diaby 3 0 0.0-0 0 0-0 0 0-0 0 0-0 0 Graya Diaby 3 0 0.0-0 0 0 0-0 0 0-0 0 0 Graya Diaby 3 0 0.0-0 0 0 0-0 0 0-0 0 0 Graya Diaby 3 0 0.0-0 0 0 0-0 0 0-0 0 0 Graya Diaby 3 0 0.0-0 0 0 0-0 0 0 0-0 0 0 Graya Diaby 3 0 0.0-0 0 0 0 0 0 0 0 0 0 0 0 Graya Diaby 3 0 0.0-0 0 0 0 0 0 0 0 0 0 0 0 0 0 Graya Diaby 3 0 0.0-0 0 0 0 0 0 0 0 0 0 0 0 0 0 0 0 Graya Diaby 3 0 0.0-0 0 0 0 0 0 0 0 0 0 0 0 0 0 0 0 0</td><td>ack Fagot 6 3 9 1.0-4 1.0-4 1 0-0 0-0 0 0 0 Greedy Vance 6 0 6 0.0-0 0.0</td></t<>	ack Fagot 6 3 9 1.0-4 Greedy Vance 6 0 6 0.0-0 Genderick Duncan 5 1 6 0.0-0 Gei'Trel Clark 5 0 5 0.0-0 Gwynnterrio Cole 2 3 5 0.0-0 Gasir Abdullah 4 0 4 1.0-5 Gabarious Peterson 3 1 4 1.0-8 GaYa Diaby 3 0 3 0.0-0 G.J. Cloyd 2 1 3 0.0-0 G.J. Avery 1 2 3 0.5-3 Malik Clark 2 0 2 0.0-0 Gorian Jones 1 1 2 0.0-0 Grandler Jones 0 2 2 0.0-0 Grandler Jones 0 2 2 0.0-0 Grandler Jones 0 1 0 0.0-0 Grandler J	ack Fagot 6 3 9 1.0-4 1.0-4 Greedy Vance 6 0 6 0.0-0 0.0-0 Genderick Duncan 5 1 6 0.0-0 0.0-0 GeiTrel Clark 5 0 5 0.0-0 1.0-5 Dwynnterrio Cole 2 3 5 0.0-0 0.0-0 Gasir Abdullah 4 0 4 1.0-5 2.0-6 Gabarious Peterson 3 1 4 1.0-8 2.5-9 GaYa Diaby 3 0 3 0.0-0 1.0-1 G.J. Cloyd 2 1 3 0.0-0 0.0-0 Glick Okeke 2 1 3 0.0-0 1.0-2 G.J. Avery 1 2 3 0.5-3 0.5-3 Malik Clark 2 0 2 0.0-0 0.0-0 Dorian Jones 1 1 2 0.0-0 0.0-0 Chandler Jones 0 2 2 0.0-0 0.0-0 Chandler Jones 0 2 2 0.0-0 0.0-0 Charles Dorsey 1 0 1 0.0-0 0.0-0 Gaylin Alderman 1 0 1 0.0-0 0.0-0 Maurice Burkley 1 0 1 0.0-0 0.0-0 Marvin Dallas 1 0 1 0.0-0 0.0-0 Mason Reiger 1 0 1 1.0-8 Grey Franklin 1 0 1 0.0-0 0.0-0 Chashton Gillotte 0 1 1 0.0-0 0.5-1	ack Fagot 6 3 9 1.0-4 1.0-4 1 Greedy Vance 6 0 6 0.0-0 0.0-0 0 Cenderick Duncan 5 1 6 0.0-0 0.0-0 0 CeiTrel Clark 5 0 5 0.0-0 1.0-5 0 CeiTrel Clark 5 0 5 0.0-0 0.0-0 0 CeiTrel Clark 5 0 5 0.0-0 0.0-0 0 Casir Abdullah 4 0 4 1.0-5 2.0-6 0 Fabarious Peterson 3 1 4 1.0-8 2.5-9 0 Cayra Diaby 3 0 3 0.0-0 1.0-1 0 C.J. Cloyd 2 1 3 0.0-0 1.0-1 0 C.J. Avery 1 2 3 0.5-3 0.5-3 0 Allick Clark 2 0 2 0.0-0 0.0-0 0<	ack Fagot 6 3 9 1.0-4 1.0-4 1 0-0 Greedy Vance 6 0 6 0.0-0 0.0-0 0 0-0 GeiTrel Clark 5 1 6 0.0-0 1.0-5 0 0-0 Asir Abdullah 4 0 4 1.0-5 2.0-6 0 0-0 Fabarious Peterson 3 1 4 1.0-8 2.5-9 0 0-0 Acya Diaby 3 0 3 0.0-0 1.0-1 0 0-0 Acya Diaby 3 0 3 0.0-0 1.0-1 0 0-0 Acya Diaby 3 0 3 0.0-0 1.0-1 0 0-0 Acya Diaby 3 0 3 0.0-0 1.0-1 0 0-0 Acya Diaby 3 0 3 0.0-0 0.0-0 0 0-0 Acya Diaby 3 0 3 0.0-0	ack Fagot 6 3 9 1.0-4 1.0-4 1 0-0 0-0 Greedy Vance 6 0 6 0.0-0 0.0	ack Fagot 6 3 9 1.0-4 1.0-4 1 0-0 0-0 0 Greedy Vance 6 0 6 0 6 0.0-0 0.0-0 0 0-0 0-0 0-0 2 Genderick Duncan 5 1 6 0.0-0 0.0-0 0 0-0 0 0-0 1-3 0 Gentrel Clark 5 0 5 0.0-0 1.0-5 0 0-0 0-0 0-0 2 Dwynnterrio Cole 2 3 5 0.0-0 0.0-0 0 0-0 0-0 0-0 2 Grasir Abdullah 4 0 4 1.0-5 2.0-6 0 0-0 0-0 0-0 0 Grabarious Peterson 3 1 4 1.0-8 2.5-9 0 0-0 0-0 0-0 0 Graya Diaby 3 0 3 0.0-0 1.0-1 0 0-0 0-0 0-0 0 Graya Diaby 3 0 3 0.0-0 1.0-1 0 0-0 0-0 0-0 0 Graya Diaby 3 0 0.0-0 1.0-2 0 0-0 0-0 0-0 0 Graya Diaby 3 0 0.0-0 1.0-2 0 0-0 0-0 0-0 0 Graya Diaby 3 0.0-0 1.0-2 0 0-0 0-0 0-0 0 Graya Diaby 3 0.0-0 1.0-2 0 0-0 0-0 0-0 0 Graya Diaby 3 0.0-0 1.0-2 0 0-0 0-0 0-0 0 Graya Diaby 3 0.0-0 1.0-2 0 0-0 0-0 0-0 0 Graya Diaby 3 0.0-0 1.0-2 0 0-0 0-0 0-0 0 Graya Diaby 3 0.0-0 1.0-2 0 0-0 0-0 0-0 0 Graya Diaby 3 0.0-0 1.0-2 0 0-0 0-0 0-0 0 Graya Diaby 3 0.0-0 1.0-2 0 0-0 0-0 0-0 0 Graya Diaby 3 0.0-0 1.0-2 0 0-0 0-0 0-0 0 Graya Diaby 3 0.0-0 1.0-2 0 0-0 0-0 0-0 0 Graya Diaby 3 0.0-0 1.0-2 0 0-0 0-0 0-0 0 Graya Diaby 3 0.0-0 1.0-2 0 0-0 0-0 0-0 0 Graya Diaby 3 0 0.0-0 0.0-0 0 0-0 0-0 0-0 0 Graya Diaby 3 0 0.0-0 0.0-0 0 0-0 0-0 0-0 0 Graya Diaby 3 0 0.0-0 0.0-0 0 0-0 0-0 0 Graya Diaby 3 0 0.0-0 0.0-0 0 0-0 0-0 0 Graya Diaby 3 0 0.0-0 0.0-0 0 0-0 0-0 0 Graya Diaby 3 0 0.0-0 0.0-0 0 0-0 0-0 0 Graya Diaby 3 0 0.0-0 0.0-0 0 0-0 0-0 0 Graya Diaby 3 0 0.0-0 0 0-0 0 0-0 0 Graya Diaby 3 0 0.0-0 0 0-0 0 0-0 0 Graya Diaby 3 0 0.0-0 0 0-0 0 0-0 0 Graya Diaby 3 0 0.0-0 0 0-0 0 0-0 0 0-0 0 Graya Diaby 3 0 0.0-0 0 0-0 0 0-0 0 0-0 0 Graya Diaby 3 0 0.0-0 0 0-0 0 0-0 0 0-0 0 Graya Diaby 3 0 0.0-0 0 0 0-0 0 0-0 0 0 Graya Diaby 3 0 0.0-0 0 0 0-0 0 0-0 0 0 Graya Diaby 3 0 0.0-0 0 0 0-0 0 0-0 0 0 Graya Diaby 3 0 0.0-0 0 0 0-0 0 0 0-0 0 0 Graya Diaby 3 0 0.0-0 0 0 0 0 0 0 0 0 0 0 0 Graya Diaby 3 0 0.0-0 0 0 0 0 0 0 0 0 0 0 0 0 0 Graya Diaby 3 0 0.0-0 0 0 0 0 0 0 0 0 0 0 0 0 0 0 0 Graya Diaby 3 0 0.0-0 0 0 0 0 0 0 0 0 0 0 0 0 0 0 0 0	ack Fagot 6 3 9 1.0-4 1.0-4 1 0-0 0-0 0 0 0 Greedy Vance 6 0 6 0.0-0 0.0



VIRGINIA

			Drive Start	ed		Drive I	Ended	Consu	med
Team	Qtr	Spot	Time	Obtained	Spot	Time	How lost	PI - Yds	TOP
UVA	1st	UVA15	14:57	Kickoff	LOU00	12:33	*TOUCHDOWN	8 - 85	02:24
UVA		UVA02	12:14	Kickoff	UVA43	09:43	Punt	5 - 41	02:31
UVA		UVA35	07:09	Punt	LOU07	04:02	*FIELD GOAL	8 - 58	03:07
UVA		UVA25	00:34	Kickoff	LOU04	11:37	*FIELD GOAL	9 - 71	03:57
UVA	2nd	UVA34	10:24	Punt	UVA45	08:44	Punt	4 - 11	01:40
UVA		UVA34	04:27	Fumble	LOU38	00:57	Missed FG	9 - 28	03:30
UVA	3rd	UVA25	12:48	Kickoff	UVA47	10:07	Interception	8 - 22	02:41
UVA		UVA25	07:54	Kickoff	UVA07	05:46	Punt	318	02:08
UVA		UVA25	04:02	Kickoff	UVA19	03:21	Interception	26	00:41
UVA		UVA25	01:29	Kickoff	LOU00	12:40	*TOUCHDOWN	10 - 75	03:49
UVA	4th	UVA27	11:33	Punt	LOU00	07:49	*TOUCHDOWN	8 - 73	03:44
UVA		UVA35	05:26	Punt	UVA34	03:58	Punt	31	01:28
UVA		UVA25	02:22	Kickoff	LOU00	00:22	*TOUCHDOWN	12 - 75	02:00

Virginia	Q1	Q2	Q3	Q4	H1	H2	Total
Time of possession	08:39	08:33	06:58	09:32	17:12	16:30	33:42
3rd down conversions	3-6	1-3	4-6	1-4	4-9	5-10	9-19
Average field position	UVA19	UVA34	UVA25	UVA29	UVA24	UVA27	UVA26
4th down conversions	0-0	0-0	0-0	2-2	0-0	2-2	2-2

LOUISVILLE

			Drive	Started		Drive I	Ended	Consu	med
Team	Qtr	Spot	Time	Obtained	Spot	Time	How lost	PI - Yds	TOP
LOU	1st	LOU08	12:26	Kickoff	UVA00	12:14	*TOUCHDOWN	1 - 92	00:12
LOU		LOU12	09:43	Punt	LOU21	07:09	Punt	3 - 9	02:34
LOU		LOU25	04:02	Kickoff	UVA10	00:34	*FIELD GOAL	9 - 65	03:28
LOU	2nd	LOU25	11:37	Kickoff	LOU29	10:24	Punt	3 - 4	01:13
LOU		LOU25	08:44	Punt	UVA34	04:27	Fumble	9 - 41	04:17
LOU		LOU20	00:57	FieldGoalMissed	UVA27	00:00	Missed FG	8 - 53	00:57
LOU	3rd	LOU25	15:00	Kickoff	UVA00	12:47	*TOUCHDOWN	5 - 75	02:13
LOU		UVA25	10:07	Interception	UVA10	07:54	*FIELD GOAL	5 - 15	02:13
LOU		UVA36	05:46	Punt	UVA00	04:02	*TOUCHDOWN	4 - 36	01:44
LOU		UVA27	03:21	Interception	UVA20	01:29	*FIELD GOAL	4 - 7	01:52
LOU	4th	LOU25	12:40	Kickoff	LOU30	11:33	Punt	3 - 5	01:07
LOU		LOU25	07:49	Kickoff	LOU29	05:26	Punt	31	02:23
LOU		LOU15	03:58	Punt	UVA22	02:22	*FIELD GOAL	6 - 63	01:36
LOU		LOU25	00:22	Kickoff	UVA31	00:00	Missed FG	5 - 44	00:22

Louisville	Q1	Q2	Q3	Q4	H1	H2	Total
Time of possession	06:21	06:27	08:02	05:28	12:48	13:30	26:18
3rd down conversions	0-3	3-5	0-2	0-3	3-8	0-5	3-13
Average field position	LOU15	LOU23	UVA41	LOU23	LOU19	LOU41	LOU32
4th down conversions	1-1	0-0	0-0	0-0	1-1	0-0	1-1



Toom Otr			Drive	Started	ĺ	Drive I	Ended	Consumed		
Team	Qtr	Spot	Time	Obtained	Spot	Time	How lost	PI - Yds	TOP	
UVA	1st	UVA15	14:57	Kickoff	LOU00	12:33	*TOUCHDOWN	8 - 85	02:24	
LOU		LOU08	12:26	Kickoff	UVA00	12:14	*TOUCHDOWN	1 - 92	00:12	
UVA		UVA02	12:14	Kickoff	UVA43	09:43	Punt	5 - 41	02:31	
LOU		LOU12	09:43	Punt	LOU21	07:09	Punt	3 - 9	02:34	
UVA		UVA35	07:09	Punt	LOU07	04:02	*FIELD GOAL	8 - 58	03:07	
LOU		LOU25	04:02	Kickoff	UVA10	00:34	*FIELD GOAL	9 - 65	03:28	
UVA		UVA25	00:34	Kickoff	LOU04	11:37	*FIELD GOAL	9 - 71	03:57	
LOU	2nd	LOU25	11:37	Kickoff	LOU29	10:24	Punt	3 - 4	01:13	
UVA		UVA34	10:24	Punt	UVA45	08:44	Punt	4 - 11	01:40	
LOU		LOU25	08:44	Punt	UVA34	04:27	Fumble	9 - 41	04:17	
UVA		UVA34	04:27	Fumble	LOU38	00:57	Missed FG	9 - 28	03:30	
LOU		LOU20	00:57	FieldGoalMissed	UVA27	00:00	Missed FG	8 - 53	00:57	
LOU	3rd	LOU25	15:00	Kickoff	UVA00	12:47	*TOUCHDOWN	5 - 75	02:13	
UVA		UVA25	12:48	Kickoff	UVA47	10:07	Interception	8 - 22	02:41	
LOU		UVA25	10:07	Interception	UVA10	07:54	*FIELD GOAL	5 - 15	02:13	
UVA		UVA25	07:54	Kickoff	UVA07	05:46	Punt	318	02:08	
LOU		UVA36	05:46	Punt	UVA00	04:02	*TOUCHDOWN	4 - 36	01:44	
UVA		UVA25	04:02	Kickoff	UVA19	03:21	Interception	26	00:41	
LOU		UVA27	03:21	Interception	UVA20	01:29	*FIELD GOAL	4 - 7	01:52	
UVA		UVA25	01:29	Kickoff	LOU00	12:40	*TOUCHDOWN	10 - 75	03:49	
LOU	4th	LOU25	12:40	Kickoff	LOU30	11:33	Punt	3 - 5	01:07	
UVA		UVA27	11:33	Punt	LOU00	07:49	*TOUCHDOWN	8 - 73	03:44	
LOU		LOU25	07:49	Kickoff	LOU29	05:26	Punt	31	02:23	
UVA		UVA35	05:26	Punt	UVA34	03:58	Punt	31	01:28	
LOU		LOU15	03:58	Punt	UVA22	02:22	*FIELD GOAL	6 - 63	01:36	
UVA		UVA25	02:22	Kickoff	LOU00	00:22	*TOUCHDOWN	12 - 75	02:00	
LOU		LOU25	00:22	Kickoff	UVA31	00:00	Missed FG	5 - 44	00:22	



VIRGINIA

LOUISVILLE

Pos	##	OFFENSE	Pos	##	OFFENSE
WR	3	Wicks, Dontayvion	QB	3	Cunningham, Malik
WR	4	Kemp, Billy	WR	8	Harrell, Tyler
QB	5	Armstrong, Brennan	RB	15	Mitchell, Jalen
RB	21	Taulapapa, Wayne	WR	18	Marshall, Justin
OL	54	Nelson, Ryan	OL	55	Chandler, Caleb
OL	55	Oluwatimi, Olusegun	OL	61	Hudson, Bryan
OL	69	Glaser, Chris	OL	66	Bentley, Cole
OL	70	Haskins, Bobby	OL	68	Gonzalez, Michael
OL	72	Swoboda, Ryan	OL	70	Reid, Trevor
TE	85	Misch, Grant	TE	83	Ford, Marshon
WR	99	Thompson, Keytaon	TE	84	Melton, Dez
Pos	##	DEFENSE	Pos	##	DEFENSE
DB	1	Grant, Nick	DB	2	Jones, Chandler
DB	2	Cross, De'Vante	DL	6	Diaby, YaYa
LB	4	Brown, Elliott	LB	9	Avery, C.J.
LB	6	Jackson, Nick	DB	12	Cole, Qwynnterrio
LB	7	Taylor, Noah	СВ	21	Vance, Greedy
DB	8	Bratton, Darrius	LB	22	Abdullah, Yasir
DB	14	Clary, Antonio	LB	23	Cloyd, K.J.
DB	23	Cypress II, Fentrell	DB	27	Duncan, Kenderick
DL	90	Carter, Jahmeer	DB	38	Fagot, Jack
DL	91	Alonso, Mandy	DL	41	Puryear, Ramon
DL	94	Faumui, Aaron	DL	92	Clark, Malik

Virginia

0-Woods, Jelani, 2-Henry, Ra'Shaun, 3-Johnson, Anthony, 7-Hollins, Mike, 9-King, Coen, 11-Hayes, Josh, 13-Stewart, Hunter, 15-Jones, Perris, 16-Finn, Jacob, 17-Starling, Demick, 18-Mitchell, Hayden, 19-Agunloye, Olasunkonmi, 20-Sanker, Jonas, 25-White, Joseph, 26-Darrington, Devin, 28-Ahern, Josh, 30-Jackson, James, 31-Green, Mike, 33-Weeks, West, 37-Klein, Darren, 41-Perry, D'Sean, 44-Wood Jr., Sackett, 45-Malani, Nusi, 47-Harrison, T.C., 52-Bissinger, Joe, 53-Farrell, Brendan, 57-Finkelston, Tucker, 59-Caracciolo, Danny, 68-Taylor, Logan, 76-Redmond, Jordan, 80-Wentz, Luke, 86-Fields, Malachi, 98-Rodriguez, Jacob

Louisville

1-Werts, Shai, 1-Watkins, Jordan, 9-Huggins-Bruce, Ahmari, 11-Okeke, Nick, 11-Johnson, Josh, 12-Lewis, T.J., 13-Clark, Kei'Trel, 14-Dallas, Marvin, 19-Hall, Hassan, 23-Cooley, Trevion, 24-Hall, Mitch, 24-Alderman, Jaylin, 25-Minkins, Josh, 28-Franklin, Trey, 29-Peterson, Tabarious, 31-Desrosiers, Gregory, 32-Turner, James, 35-Peterson, Zay, 36-Burkley, Maurice, 40-Travelstead, Brock, 41-Martin, Isaac, 42-Smith, Allen, 44-Sherman, Francis, 44-Jones, Dorian, 45-Martin, Duane, 49-Vassett, Mark, 57-Kinnaird, Dayna, 67-Kandra, Luke, 74-Boone, Adonis, 90-Turner, Jacques, 91-Dorsey, Derek, 93-Hodges, Brady, 95-Reiger, Mason, 97-Gillotte, Ashton, 98-Boykin, Ja'Darien, 99-Tell, Dezmond



P1

P2

P6

P8

P2

1st Quarter

Louisville wins toss and defers; UVA will receive; LOU will defend South end-zone.

#40 B.Travelstead kickoff 58 yards to the UVA07 #15 P.Jones return 8 yards to the UVA15 (#44 D.Jones).

Virginia drive starts at 14:57

1-10 UVA15 (14:48) #5 B.Armstrong sacked for loss of 5 yards to the UVA10 (#22 Y.Abdullah).

2-15 UVA10 (14:18) #99 K.Thompson rush for 1 yard loss to the UVA09 (#22 Y.Abdullah) PENALTY UVA Illegal Formation declined.

3-16 UVA09 (13:58) #5 B.Armstrong pass complete to #2 R.Henry for 30 yards to the UVA39 (#12 Q.Cole), 1ST DOWN.

1-10 UVA39 (13:30) #5 B.Armstrong pass complete to #99 K.Thompson for 14 yards to the LOU47 (#27 K.Duncan), 1ST DOWN.

1-10 LOU47 (13:05) #5 B.Armstrong pass incomplete to #99 K.Thompson broken up by #12 Q.Cole.

(13:04) #5 B.Armstrong pass incomplete to #17 D.Starling. 2-10 LOU47

(12:58) #5 B.Armstrong pass complete to #3 D.Wicks for 19 yards to the LOU28 (#27 K.Duncan; #2 C.Jones), 1ST DOWN, 3-10 LOU47 PX4 PENALTY LOU UNR: Unnecessary Roughness (#22 Y.Abdullah) 14 yards from LOU28 to LOU14, 1ST DOWN.

1-10 LOU14 (12:38) #5 B.Armstrong pass complete to #4 B.Kemp for 14 yards to the LOU00 TOUCHDOWN, clock 12:33, 1ST DOWN. P5

LOU03 #53 B.Farrell kick attempt good.

Virginia 7, Louisville 0.

8 plays, 85 yards, 02:24

#53 B.Farrell kickoff 62 yards to the LOU03 #19 H.Hall return 20 yards to the LOU23 (#47 T.Harrison) PENALTY LOU Illegal Block in Back (#23 T.Cooley) 8 yards from LOU16 to LOU08.

Louisville drive starts at 12:26

1-10 LOU08 #3 M.Cunningham pass complete to #8 T.Harrell for 92 yards to the UVA00 TOUCHDOWN, clock 12:14, 1ST DOWN. P1 UVA03 #32 J.Turner kick attempt good.

Virginia 7, Louisville 7.

1 plays, 92 yards, 00:12

#40 B.Travelstead kickoff 63 yards to the UVA02 muffed by #7 M.Hollins at UVA02 recovered by UVA #7 M.Hollins at UVA02, End Of Play.

Virginia drive starts at 12:14

1-10 UVA02 (12:13) #7 M.Hollins rush for 7 yards gain to the UVA09 (#91 D.Dorsey).

UVA09 (11:45) #5 B.Armstrong pass complete to #2 R.Henry for 33 yards to the UVA42 (#21 G.Vance), 1ST DOWN.

1-10 UVA42 (11:11) #21 W.Taulapapa rush for 5 yards gain to the UVA47 (#24 J.Alderman)

PENALTY UVA False Start (#55 O.Oluwatimi) 5 yards from UVA47 to UVA42. NO PLAY. UVA47

(10:35) #5 B.Armstrong pass incomplete to #0 J.Woods. 2-10 UVA42

(10:31) #7 M.Hollins rush for 1 yard gain to the UVA43 (#27 K.Duncan). 3-10 UVA42

UVA43 (09:50) #16 J.Finn punt 45 yards to the LOU12 fair catch by #1 J.Watkins at LOU12.

5 plays, 41 yards, 02:31

3 plays, 9 yards, 02:34

Louisville drive starts at 09:43

1-10 LOU12 (09:40) #15 J.Mitchell rush for 3 yards gain to the LOU15 (#2 D.Cross) PENALTY LOU Holding (#68 M.Gonzalez) 6 yards from LOU12 to LOU06. NO PLAY.

1-16 LOU06 (09:19) #3 M.Cunningham rush for 3 yards loss to the LOU03 (#91 M.Alonso).

2-19 LOU03 (08:36) #3 M.Cunningham rush for 2 yards gain to the LOU05 (#4 E.Brown).

3-17 LOU05 (08:00) #3 M.Cunningham pass complete to #1 J.Watkins for 16 yards to the LOU21 (#1 N.Grant).

LOU21 (07:20) #49 M. Vassett punt 56 yards to the UVA23 #4 B.Kemp return 12 yards to the UVA35 (#36 M.Burkley). 4-1

Virginia drive starts at 07:09

1-10 UVA35 (07:06) #5 B.Armstrong pass complete to #99 K.Thompson for 7 yards to the UVA42 (#12 Q.Cole; #38 J.Fagot).

UVA42 (06:37) #5 B.Armstrong pass complete to #86 M.Fields for 4 yards to the UVA46 (#9 C.Avery), 1ST DOWN.

1-10 UVA46 (06:11) #5 B.Armstrong pass complete to #2 R.Henry for 34 yards to the LOU20, End Of Play, 1ST DOWN.

1-10 LOU20 (05:40) #5 B.Armstrong pass complete to #2 R.Henry for 11 yards to the LOU09 (#21 G.Vance), 1ST DOWN.

1-G LOU09 (05:13) #5 B.Armstrong pass complete to #4 B.Kemp for 1 yard loss to the LOU10 (#6 Y.Diaby).

(04:43) #21 W.Taulapapa rush for 3 yards gain to the LOU07 (#38 J.Fagot) 2-G LOU10

3-G LOU07 (04:09) #5 B.Armstrong pass incomplete to #4 B.Kemp broken up by #13 K.Clark.

LOU07 (04:02) #53 B.Farrell field goal attempt from 25 yards GOOD, clock 04:02. 4-G

Virginia 10, Louisville 7.

8 plays, 58 yards, 03:07

#53 B.Farrell kickoff 65 yards to the LOU00, Touchback. Louisville drive starts at 04:02

1-10 LOU25 (04:00) #3 M.Cunningham pass complete to #1 J.Watkins for 22 yards to the LOU47 (#11 J.Hayes), 1ST DOWN.

1-10 LOU47 (03:29) #23 T.Cooley rush for 3 yards gain to the LOU50 (#6 N.Jackson).

(03:00) #3 M.Cunningham pass complete to #83 M.Ford for 3 yards to the UVA47, End Of Play. 2-7 LOU50

3-4 UVA47 (02:40) #23 T.Cooley rush for 1 yard gain to the UVA46 (#4 E.Brown).

UVA46 (02:02) #3 M.Cunningham rush for 24 yards gain to the UVA22, End Of Play, 1ST DOWN, PENALTY UVA Holding (#11 4-3 RX4 J. Hayes) 10 yards from UVA22 to UVA12, 1ST DOWN.

1-10 UVA12 (01:21) #19 H.Hall rush for 2 yards gain to the UVA10 (#7 N.Taylor; #14 A.Clary).

UVA10 (00:45) #3 M.Cunningham pass incomplete to #1 S.Werts QB hurried by #11 J.Hayes. 2-8

3-8 UVA10 (00:41) #3 M.Cunningham pass incomplete to #18 J.Marshall QB hurried by #4 E.Brown.

(00:35) #32 J.Turner field goal attempt from 28 yards GOOD, clock 00:34. UVA10 4-8

Virginia 10, Louisville 10.

9 plays, 65 yards, 03:28

#40 B.Travelstead kickoff 65 yards to the UVA00, Touchback.

Virginia drive starts at 00:34

1-10 UVA25 (00:31) #5 B.Armstrong pass complete to #4 B.Kemp for 6 yards to the UVA31, End Of Play.

UVA31 (00:03) #21 W.Taulapapa rush for 2 yards gain to the UVA33 (#22 Y.Abdullah).

Time 1st Downs Conversions Score **Poss** R 3rd Rushing Passing **Penalties** Summary Х 4td





 Virginia
 10
 08:39
 0
 8
 1
 9
 2-4
 0-0
 7-12
 11-15-0-171
 2-15

 Louisville
 10
 06:21
 1
 2
 1
 4
 0-3
 1-1
 6-29
 4-6-0-133
 3-28



1st 00:34 LOU - #32 J.Turner 28 yd FG, 9-65, 03:28

Date: Oct 09, 2021 Site: Louisville, Kentucky Stadium: Cardinal Stadium Attendance: 40320

10-10

FIRST QUARTER								UVA				LOU		
Score								10				10		
FIRST DOWNS								9				4		
RUSHES-YARDS (NE	T)							7-12				6-29)	
PASSING YDS (NET)								171				133		
Passes Cmp-Att-Int								11-15-0				4-6-0)	
TOTAL OFFENSE PL	AYS-YA	RDS						22-183				12-16	2	
Fumble Returns-Yards								0-0				0-0		
Punt Returns-Yards								1-12				0-0		
Kickoff Returns-Yards								2-8				1-13	;	
Interception Returns-Y	ards							0-0				0-0		
Punts (Number-Avg)								1-45.0				1-56.	0	
Fumbles-Lost								1-0				0-0		
Penalties-Yards								2-15				3-28	;	
Possession Time								08:39				06:2	1	
Third-Down Conversion	ns							2 of 4				0 of 3	3	
Fourth-Down Conversi	ons							0 of 0				1 of '	1	
Red-Zone Scores-Cha	nces							3-3				1-1		
		VIRG	INIA					L	.ouis	VILLE				
Rushing	No.	Gain	Loss	Net	TD L	g Avg	Rushing	No.	Gain	Loss	Net	TD	Lg	Αv
Wayne Taulapapa	3	10	0	10	0 5	3.3	Malik Cunningham	3	26	3	23	0	24	7.
Mike Hollins	2	8	0	8	0 7	4.0	Trevion Cooley	2	4	0	4	0	3	2.
Keytaon Thompson	1	0	1	-1	0 0	-1.0	Hassan Hall	1	2	0	2	0	2	2.
Brennan Armstrong	1	0	5	-5	0 0	-5.0								
Passing	C-A	I	Yds	TD	Long	Sack	Passing	C-A-	l Y	/ds T	D	Long	3	Sack
Brennan Armstrong	11-15	5-0	171	1	34	1	Malik Cunningham	4-6-0) .	133	1	92		0
Receiving	TAR	No.	Yards	YAC	TD	Long	Receiving	TAR	No.	Yards	YA	C	TD	Lon
Ra'Shaun Henry	4	4	108	7	0	34	Jordan Watkins	2	2	38	1	2	0	22
Billy Kemp	4	3	19	13	1	14	Tyler Harrell	1	1	92	5	3	1	92
Keytaon Thompson	3	2	21	9	0	14	Marshon Ford	1	1	3	()	0	3
Dontayvion Wicks	1	1	19	6	0	19	Shai Werts	1	0	0	()	0	0
Punting	No.	Yds	Avg	Long	In20	тв	Punting	No.	Yds	Avg	Lor	ng	In20	TI
Jacob Finn	1	45	45.0	45	1	0	Mark Vassett	1	56	56.0	56	3	0	0
Punt Returns	No.		Yards	TD)	Long	Punt Returns	No.		Yards		TD	L	.ong
Billy Kemp	1		12	0		12								_
Kick Returns	No.		Yards	TD)	Long	Kick Returns	No.		Yards		TD	L	.ong
Perris Jones	1		8	0		8	Hassan Hall	1		13		0		13
Mike Hollins	1		0	0		0								
Tackles	UA-	Α	Total		icks	TFL	Tackles	UA-	·A	Total		Sacks		TFL
Elliott Brown	2-0		2).0	0.0	Kenderick Duncan	2-1		3		0.0		0.0
Antonio Clary	0-1		1).0	0.0	Yasir Abdullah	3-0		3		1.0		2.0
Josh Hayes	1-0		1).0	0.0	Greedy Vance	2-(2		0.0		0.0
Mandy Alonso	1-0		1).0	1.0	Jack Fagot	1-1		2		0.0		0.0
Qtr Time Scoring F			,	U		1.0	ouon rugot	1-1		_		0.0		V-
1st 12:33 UVA - #4		14 24 -	ance from	#5 D A :	notrona (#52 D Earrall	kiok) 9 95 00:04							7-
1st 12:33 UVA - #4 1st 12:14 LOU - #8														7-
151 17 14 1 UIII - #X	Lanell	J∠ VU [Jass IIUII	#JUIVILUI										/-
1st 04:02 UVA - #53					ırırıyıaı	ii (#32 0. i uii	iei kick), 1-32, 00.12							10-



P7

P14

P8

P9

2nd Quarter

		2114 444.101	
3-2	UVA33	#5 B.Armstrong pass complete to #2 R.Henry for 6 yards to the UVA39 (#13 K.Clark), 1ST DOWN.	P10
		#5 B.Armstrong pass complete to #99 K.Thompson for 5 yards to the UVA44 (#23 K.Cloyd).	
2-5	UVA44	#5 B.Armstrong pass complete to #86 M.Fields for 51 yards to the LOU05 (#38 J.Fagot), 1ST DOWN.	P11
1-G	LOU05	#21 W.Taulapapa rush for 0 yards to the LOU05 (#22 Y.Abdullah).	
2-G	LOU05	#5 B.Armstrong pass complete to #99 K.Thompson for 1 yard to the LOU04 (#23 K.Cloyd).	
3-G	LOU04	#5 B.Armstrong pass incomplete to #44 S.Wood Jr. PENALTY UVA Holding declined.	
4-G	1 01 104	#53 B Farrell field goal attempt from 22 yards GOOD, clock 11:37	

Virginia 13, Louisville 10.

9 plays, 71 yards, 03:57

#53 B.Farrell kickoff 65 yards to the LOU00, Touchback. Louisville drive starts at 11:37

- 1-10 LOU25 #23 T.Cooley rush for 2 yards gain to the LOU27 (#6 N.Jackson; #9 C.King).
- LOU27 #23 T.Cooley rush for 2 yards gain to the LOU29 (#6 N.Jackson).
- 3-6 LOU29 #3 M.Cunningham pass incomplete to #23 T.Cooley.
- LOU29 #49 M.Vassett punt 44 yards to the UVA27 #4 B.Kemp return 7 yards to the UVA34 (#27 K.Duncan). 4-6

Virginia drive starts at 10:24

3 plays, 4 yards, 01:13 1-10 UVA34 #5 B.Armstrong pass complete to #2 R.Henry for 15 yards to the UVA49 (#38 J.Fagot), 1ST DOWN. P12

- 1-10 UVA49 #5 B.Armstrong pass incomplete to #99 K.Thompson broken up by #13 K.Clark. 2-10 UVA49 #5 B.Armstrong pass incomplete to #4 B.Kemp.
- 3-10 UVA49 #5 B.Armstrong sacked for loss of 4 yards to the UVA45 (#38 J.Fagot). 4-14 UVA45 #16 J.Finn punt 30 yards to the LOU25.

Louisville drive starts at 08:44

4 plays, 11 yards, 01:40

- 1-10 LOU25 #15 J.Mitchell rush for 2 yards gain to the LOU27 (#6 N.Jackson).
- LOU27 #15 J.Mitchell rush for 6 yards gain to the LOU33 (#14 A.Clary).
- LOU33 #3 M.Cunningham pass complete to #83 M.Ford for 2 yards to the LOU35 (#3 A.Johnson), 1ST DOWN. P5 3-2 1-10 LOU35 #3 M.Cunningham pass incomplete to #18 J.Marshall PENALTY UVA Pass Interference (#3 A.Johnson) 11 yard from X6
- LOU35 to LOU46, 1ST DOWN. NO PLAY. 1-10 LOU46 #15 J.Mitchell rush for 0 yards to the LOU46 (#4 E.Brown).
- 2-10 LOU46 #3 M.Cunningham pass complete to #83 M.Ford for 7 yards to the UVA47 (#14 A.Clary).
- UVA47 #3 M.Cunningham pass complete to #8 T.Harrell for 8 yards to the UVA39, End Of Play, 1ST DOWN. 3-3
- 1-10 UVA39 #15 J.Mitchell rush for 4 yards gain to the UVA35 (#7 N.Taylor; #14 A.Clary).
- UVA35 #3 M.Cunningham pass incomplete to #83 M.Ford QB hurried by #91 M.Alonso. 2-6
- UVA35 #3 M.Cunningham pass complete to #11 J.Johnson for 1 yard to the UVA34 fumbled by #11 J.Johnson at UVA34 forced by 3-6 #9 C.King recovered by UVA #9 C.King at UVA34, End Of Play.

Virginia drive starts at 04:27

- 1-10 UVA34 #5 B.Armstrong pass complete to #7 M.Hollins for 1 yard loss to the UVA33 (#29 T.Peterson).
- 2-11 UVA33 #5 B.Armstrong pass incomplete to #98 J.Rodriguez.
- 3-11 UVA33 #5 B.Armstrong pass incomplete to #99 K.Thompson broken up by #21 G.Vance PENALTY LOU Pass Interference (#21 X13 G. Vance) 13 yards from UVA33 to UVA46, 1ST DOWN. NO PLAY.

9 plays, 41 yards, 04:17

- 1-10 UVA46 #99 K.Thompson rush for 2 yards loss to the UVA44 (#11 N.Okeke).
- 2-12 UVA44 #5 B.Armstrong pass complete to #98 J.Rodriguez for 9 yards to the LOU47 (#11 N.Okeke; #23 K.Cloyd). (02:24) Timeout by UVA.
- 3-3 LOU47 #5 B.Armstrong pass complete to #2 R.Henry for 10 yards to the LOU37 (#21 G.Vance), out of bounds, 1ST DOWN.
- 1-10 LOU37 #5 B.Armstrong pass complete to #4 B.Kemp for 7 yards to the LOU30 (#13 K.Clark).
- LOU30 #7 M.Hollins rush for 1 yard gain to the LOU29 (#29 T.Peterson).
- - (01:18) Timeout by LOU.
- LOU29 #98 J.Rodriguez rush for 1 yard gain to the LOU28 (#12 Q.Cole).
 - (01:14) Timeout by LOU. (01:14) Timeout by UVA.
- LOU28 #21 W.Taulapapa rush for 4 yards gain to the LOU24 (#38 J.Fagot) PENALTY UVA Holding (#70 B.Haskins) UVA Illegal
- Formation declined 10 yards from LOU28 to LOU38. NO PLAY.
- 4-11 LOU38 #53 B.Farrell field goal attempt from 55 yards NO GOOD, clock 00:57 #12 T.Lewis return 20 yards to the LOU20 (#52 J.Bissinger).

9 plays, 28 yards, 03:30

Louisville drive starts at 00:57

- 1-10 LOU20 #23 T.Cooley rush for 0 yards to the LOU20 (#91 M.Alonso).
- 2-10 LOU20 #3 M.Cunningham pass complete to #9 A.Huggins-Bruce for 25 yards to the LOU45 (#33 W.Weeks), 1ST DOWN.
- 1-10 LOU45 #3 M.Cunningham pass incomplete, Spike.
- 2-10 LOU45 #3 M.Cunningham pass complete to #18 J.Marshall for 15 yards to the UVA40, End Of Play, 1ST DOWN.
- 1-10 UVA40 #3 M.Cunningham pass incomplete, Spike.
- 2-10 UVA40 #3 M.Cunningham pass incomplete to #83 M.Ford broken up by #6 N.Jackson.
- 3-10 UVA40 #3 M.Cunningham pass complete to #9 A.Huggins-Bruce for 13 yards to the UVA27 (#9 C.King), 1ST DOWN. P10 (00:03) Timeout by LOU.
- 1-10 UVA27 #32 J.Turner field goal attempt from 45 yards NO GOOD, clock 00:00.

8 plays, 53 yards, 00:57

		Time		1st D	owns		Conve	ersions			
Summary	Score	Poss	R	Р	X	Т	3rd	4td	Rushing	Passing	Penalties
Virginia	3	08:33	0	4	1	5	2-5	0-0	54	9-13-0-103	2-21
Louisville	0	06:27	Ω	5	1	6	3-5	0-0	7-16	7-12-0-71	1-13







SECOND QUAR	TER								UVA				LOU		
Score									3				0		
FIRST DOWNS									5				6		
RUSHES-YARD	S (NET)								54				7-16		
PASSING YDS	(NET)								103				71		
Passes Cmp-Att	-Int								9-13-0				7-12-0)	
TOTAL OFFENS	SE PLAYS-YA	ARDS							18-99				19-87		
Fumble Returns-	Yards								0-0				0-0		
Punt Returns-Ya	rds								1-7				0-0		
Kickoff Returns-	Yards								0-0				0-0		
Interception Retu	ırns-Yards								0-0				0-0		
Punts (Number-A	Avg)								1-30.0				1-44.0)	
Fumbles-Lost									0-0				1-1		
Penalties-Yards									2-21				1-13		
Possession Time	е								08:33				06:27		
Third-Down Conv	ersions/								2 of 5				3 of 5		
Fourth-Down Cor	nversions								0 of 0				0 of 0		
Red-Zone Score	s-Chances								0-0				0-0		
		VIRGI	NIA						L	.ouisv	/ILLE				
Rushina	No.	Gain	Loss	Net	TD	La	Ava	Rushing	No.	Gain	Loss	Net	TD	La	Ava

		VIRG	INIA				
Rushing	No.	Gain	Loss	Net	TD	Lg	Avg
Mike Hollins	1	1	0	1	0	1	1.0
Jacob Rodriguez	1	1	0	1	0	1	1.0
Wayne Taulapapa	1	0	0	0	0	0	0.0
Keytaon Thompson	1	0	2	-2	0	0	-2.0
Passing	C-A	\- I	Yds	TD	Long		Sack
Brennan Armstrong	9-13	R-N	103	0	51		1

Receiving	TAR	No.	Yards	YAC	TD	Long
Ra'Shaun Henry	3	3	31	14	0	15
Keytaon Thompson	3	2	6	5	0	5
Malachi Fields	1	1	51	38	0	51
Jacob Rodriguez	2	1	9	1	0	9
Punting	No.	Yds	Avg	Long	In20	ТВ
Jacob Finn	1	30	30.0	30	0	0
Punt Returns	No.		Yards	TD	L	.ong
Billy Kemp	1		7	0		7
Kick Returns	No.		Yards	TD	L	.ong
Tackles	UA-	A	Total	Sacl	(S	TFL
Antonio Clary	2-1		3	0.0)	0.0
Coen King	2-1		3	0.0)	0.0
Nick Jackson	2-1		3	0.0)	0.0

0.0

0.0

		LUUIS	/ILLE				
Rushing	No.	Gain	Loss	Net	TD	Lg	Avg
Jalen Mitchell	4	12	0	12	0	6	3.0
Trevion Cooley	3	4	0	4	0	2	1.3

Passing	C-A-l	l	Yds	TD	L	ong	Sack
Malik Cunningham	7-10-0)	71	0		25	0
TEAM	0-2-0)	0	0		0	0
Receiving	TAR	No.	Yard	sk	YAC	TD	Long
Ahmari Huggins-Bruce	2	2	38		7	0	25
Marshon Ford	4	2	9		8	0	7
Justin Marshall	1	1	15		0	0	15
Tyler Harrell	1	1	8		0	0	8
Punting	No.	Yds	Avg	ı	Long	In20	ТВ
Mark Vassett	1	44	44.0)	44	0	0
Punt Returns	No.		Yards		TD	L	.ong

Kick Returns	No.	Yards	TD	Long
Tackles	UA-A	Total	Sacks	TFL
Jack Fagot	3-0	3	1.0	1.0
K.J. Cloyd	2-1	3	0.0	0.0
Kei'Trel Clark	2-0	2	0.0	0.0
Nick Okeke	1-1	2	0.0	1.0
				V-H

2nd 11:37 UVA - #53 B.Farrell 22 yd FG, 9-71, 03:57

1-0

Anthony Johnson

Qtr Time Scoring Play

3-0



P11

P12 R13

R14

R15

R16

3rd Quarter

#53 B.Farrell kickoff 65 yards to the LOU00, Touchback.

1-10 LOU25 (14:59) #15 J.Mitchell rush for 5 yards gain to the LOU30 (#7 N.Taylor; #4 E.Brown).

(14:22) #3 M.Cunningham pass complete to #1 J.Watkins for 6 yards to the LOU36 (#23 F.Cypress II), 1ST DOWN. LOU30 2-5

1-10 LOU36 (13:49) #15 J.Mitchell rush for 1 yard gain to the LOU37 (#7 N.Taylor).

2-9 LOU37 (13:13) #3 M.Cunningham pass complete to #18 J.Marshall for 11 yards to the LOU48 (#3 A.Johnson), 1ST DOWN.
1-10 LOU48 (12:55) #19 H.Hall rush for 52 yards gain to the UVA00 TOUCHDOWN, clock 12:47, 1ST DOWN.

UVA03 #32 J. Turner kick attempt good.

Virginia 13, Louisville 17.

5 plays, 75 yards, 02:13

#40 B.Travelstead kickoff 65 yards to the UVA00, Touchback.

Virginia drive starts at 12:48

1-10 UVA25 (12:47) #5 B.Armstrong pass incomplete to #0 J.Woods.

(12:42) #5 B.Armstrong pass complete to #98 J.Rodriguez for 4 yards to the UVA29 (#92 M.Clark). 2-10 UVA25

(12:03) #5 B.Armstrong pass complete to #0 J.Woods for 7 yards to the UVA36 fumbled by #0 J.Woods at UVA36 forced by P15 UVA29 3-6 #38 J.Fagot recovered by UVA #0 J.Woods at UVA36 (#38 J.Fagot), 1ST DOWN.

1-10 UVA36 (11:37) #5 B.Armstrong pass complete to #7 M.Hollins for 1 yard loss to the UVA35 (#97 A.Gillotte; #29 T.Peterson).

(11:04) #21 W.Taulapapa rush for 12 yards gain to the UVA47 (#90 J.Turner; #2 C.Jones), out of bounds, 1ST DOWN. 2-11 UVA35 R16

1-10 UVA47 (10:25) #5 B.Armstrong pass incomplete to #99 K.Thompson broken up by #23 K.Cloyd.

(10:18) #5 B.Armstrong pass incomplete to #99 K.Thompson. 2-10 UVA47

(10:15) #5 B.Armstrong pass intercepted by #28 T.Franklin at LOU43 #28 T.Franklin return 32 yards to the UVA25 (#5 3-10 UVA47

B.Armstrong).

8 plays, 22 yards, 02:41

Louisville drive starts at 10:07

1-10 UVA25 (10:06) #19 H.Hall rush for 10 yards gain to the UVA15 (#14 A.Clary), 1ST DOWN.

(09:38) #19 H.Hall rush for 6 yards gain to the UVA09 (#90 J.Carter; #14 A.Clary). 1-10 UVA15

UVA09 (08:59) #19 H.Hall rush for 1 yard loss to the UVA10 (#94 A.Faumui). 2-4

3-5 UVA10 (07:59) #3 M.Cunningham pass incomplete to #9 A.Huggins-Bruce broken up by #2 D.Cross.

(07:54) #32 J.Turner field goal attempt from 28 yards GOOD, clock 07:54. 4-5 UVA10

Virginia 13, Louisville 20.

5 plays, 15 yards, 02:13 #40 B.Travelstead kickoff 63 yards to the UVA02 fair catch by #4 B.Kemp at UVA02.

Virginia drive starts at 07:54

1-10 UVA25 (07:52) #5 B.Armstrong pass complete to #86 M.Fields for 5 yards to the UVA30, End Of Play.

(07:24) #5 B.Armstrong pass complete to #4 B.Kemp for 5 yards loss to the UVA25 (#13 K.Clark). UVA30 2-5

(06:55) #5 B.Armstrong rush for 12 yards gain to the UVA37 (#2 C.Jones), out of bounds PENALTY UVA Holding (#70 3-10 UVA25 B.Haskins) 10 yards from UVA25 to UVA15. NO PLAY.

3-20 UVA15 (06:33) #5 B.Armstrong sacked for loss of 8 yards to the UVA07 (#29 T.Peterson).

4-28 UVA07 (05:51) #16 J.Finn punt 29 yards to the UVA36.

Louisville drive starts at 05:46

3 plays. -18 yards. 02:08

1-10 UVA36 (05:45) #19 H.Hall rush for 11 yards gain to the UVA25 (#9 C.King; #90 J.Carter), 1ST DOWN.

(05:10) #19 H.Hall rush for 7 yards gain to the UVA18 (#9 C.King; #7 N.Taylor). 1-10 UVA25

2-3 UVA18 (04:36) #19 H.Hall rush for 15 yards gain to the UVA03 (#3 A.Johnson), 1ST DOWN.

(04:02) #15 J.Mitchell rush for 3 yards gain to the UVA00 TOUCHDOWN, clock 04:02 PENALTY UVA Offside declined. 1-G UVA03

UVA03 #32 J.Turner kick attempt good.

Virginia 13, Louisville 27.

4 plays, 36 yards, 01:44

#40 B.Travelstead kickoff 65 yards to the UVA00, Touchback.

Virginia drive starts at 04:02

1-10 UVA25 (04:01) #5 B.Armstrong sacked for loss of 6 yards to the UVA19 (#41 R.Purvear, #9 C.Avery).

(03:24) #5 B.Armstrong pass intercepted by #27 K.Duncan at UVA30 #27 K.Duncan return 3 yards to the UVA27 (#4 2-16 UVA19 B.Kemp).

2 plays, -6 yards, 00:41

Louisville drive starts at 03:21

1-10 UVA27 (03:18) #19 H.Hall rush for 2 yards gain to the UVA25 (#9 C.King).

(02:55) #19 H.Hall rush for 4 yards gain to the UVA21 (#14 A.Clary; #33 W.Weeks). 2-8 UVA25

UVA21 (02:19) #3 M.Cunningham rush for 1 yard gain to the UVA20 (#13 H.Stewart; #6 N.Jackson).

UVA20 (01:29) #32 J.Turner field goal attempt from 38 yards GOOD, clock 01:29. 4-3

Virginia 13, Louisville 30.

4 plays, 7 yards, 01:52

#40 B.Travelstead kickoff 65 yards to the UVA00, Touchback.

Virginia drive starts at 01:29

1-10 UVA25 (01:26) #4 B.Kemp rush for 0 yards to the UVA25 (#6 Y.Diaby).

(01:00) #21 W.Taulapapa rush for 6 yards gain to the UVA31 (#12 Q.Cole; #38 J.Fagot). 2-10 UVA25

(00:37) #5 B.Armstrong pass complete to #99 K.Thompson for 20 yards to the LOU49 (#21 G.Vance), out of bounds, 1ST 3-4 UVA31 P17 DOWN.

1-10 LOU49 (00:06) #5 B.Armstrong pass incomplete to #2 R.Henry.

2-10 LOU49 (00:01) #21 W.Taulapapa rush for 0 yards to the LOU49 (#90 J.Turner).

		Time		1st D	owns		Conve	ersions			
Summary	Score	Poss	R	Р	X	Т	3rd	4td	Rushing	Passing	Penalties
Virginia	0	06:58	1	2	0	3	2-4	0-0	6-4	6-12-2-30	1-10





Louisville 20 08:02 4 2 0 6 0-2 0-0 13-116 2-3-0-17 0-0



3rd 04:02 LOU - #15 J.Mitchell 3 yd rush (#32 J.Turner kick), 4-36, 01:44

3rd 01:29 LOU - #32 J.Turner 38 yd FG, 4-7, 01:52

Date: Oct 09, 2021 Site: Louisville, Kentucky Stadium: Cardinal Stadium Attendance: 40320

0-17

0-20

THIRD QUARTER								U\	Ά				LO	J		
Score								()				20			
FIRST DOWNS								3	3				6			
RUSHES-YARDS (NE	T)							6-	4				13-11	16		
PASSING YDS (NET)								3	0				17			
Passes Cmp-Att-Int								6-1	2-2			2-3-0				
TOTAL OFFENSE PL	AYS-YA	RDS						18-		16-133						
Fumble Returns-Yards	;							0-	0			0-0				
Punt Returns-Yards								0-		0-0						
Kickoff Returns-Yards								0-			0-0					
Interception Returns-Y	'ards							0-	0				2-35	5		
Punts (Number-Avg)								1-2	9.0				0-0.	0		
Fumbles-Lost								1-	0				0-0			
Penalties-Yards								1-	10				0-0			
Possession Time								06:	58				08:0	2		
Third-Down Conversion	ns							2 0	f 4				0 of	2		
Fourth-Down Conversi	ons							0 0	f 0				0 of	0		
Red-Zone Scores-Cha	nces							1-1 3-3								
		VIRG	INIA						L	ouis\	VILLE					
Rushing	No.	Gain	Loss	Net	TD	Lg	Avg	Rushing	No.	Gain	Loss	Net	TD	Lg	Αv	
Wayne Taulapapa	3	18	0	18	0	12	6.0	Hassan Hall	9	107	1	106	1	52	11.	
Billy Kemp	1	0	0	0	0	0	0.0	Jalen Mitchell	3	9	0	9	1	5	3.0	
Brennan Armstrong	2	0	14	-14	0	0	-7.0	Malik Cunningham	1	1	0	1	0	1	1.0	
Passing	C-A-	ŀ	Yds	TD	Lon	g	Sack	Passing	C-A-I	Υ	'ds T	ΓD	Lon	g	Sack	
Brennan Armstrong	6-12-	-2	30	0	20		2	Malik Cunningham	2-3-0		17	0	11		0	
Receiving	TAR	No.	Yards	s YA	AC	TD	Long	Receiving	TAR	No.	Yards	Y.	AC	TD	Long	
Keytaon Thompson	3	1	20		1	0	20	Justin Marshall	1	1	11	- ;	3	0	11	
Jelani Woods	2	1	7	()	0	7	Jordan Watkins	1	1	6		0	0	6	
Malachi Fields	1	1	5	()	0	5	Ahmari Huggins-Bruce	1	0	0		0	0	0	
Jacob Rodriguez	1	1	4	8	3	0	4									
Punting	No.	Yds	Avg	Lor	ng	In20	ТВ	Punting	No.	Yds	Avg	Lo	ng	In20	ТВ	
Jacob Finn	1	29	29.0	29)	0	0	-			-					
Punt Returns	No.		Yards		TD	L	.ong	Punt Returns	No.		Yards		TD	L	.ong	
Kick Returns	No.		Yards		TD	L	.ong	Kick Returns	No.		Yards		TD	L	.ong	
Tackles	UA-	Α	Total		Sacks		TFL	Tackles	UA-A	١	Total		Sacks		TFL	
Antonio Clary	1-2)	3		0.0		0.0	Jack Fagot	2-1		3		0.0		0.0	
Coen King	1-2		3		0.0		0.0	Jacques Turner	1-1		2		0.0		0.0	
Noah Taylor	1-2		3		0.0		0.0	Tabarious Peterson	1-1		2	1.0				
Anthony Johnson	2-0		2		0.0		0.0	Ashton Gillotte	0-1		1		0.0		1.5 0.5	
Qtr Time Scoring I			_												V-H	
3rd 12:47 LOU - #19		2 vd n	ısh (#32 .	I. Turner	r kick)	5-75	02:13								0-7	
3rd 07:54 LOU - #32		-				5 7 5,	02.10								0-10	
0.0 07.04 LOO #02	- J ui i i c	. 20 yo		., 02.10											0 10	



UVA Holding offsetting. NO PLAY.

1-10 LOU19 (00:33) #5 B.Armstrong pass incomplete, Spike.

2-3

3-3 4-3 4-8

LOU35

Date: Oct 09, 2021 Site: Louisville, Kentucky Stadium: Cardinal Stadium Attendance: 40320

P25

P26

4th Quarter	
3-10 LOU49 #5 B.Armstrong pass complete to #4 B.Kemp for 15 yards to the LOU34, End Of Play, 1ST DOWN.	P18
1-10 LOU34 #26 D.Darrington rush for 4 yards gain to the LOU30 (#13 K.Clark).	
2-6 LOU30 (13:33) #5 B.Armstrong pass complete to #4 B.Kemp for 3 yards to the LOU27 (#14 M.Dallas). 3-3 LOU27 (13:17) #5 B.Armstrong pass complete to #2 R.Henry for 22 yards to the LOU05 (#27 K.Duncan), 1ST DOWN.	P19
1-G LOU05 (12:40) #99 K.Thompson rush for 5 yards gain to the LOU00 TOUCHDOWN, clock 12:40.	
LOU03 #53 B.Farrell kick attempt good. Virginia 20, Louisville 30.	
10 plays, 75 yards, 03:49	
#53 B.Farrell kickoff 65 yards to the LOU00, Touchback. Louisville drive starts at 12:40	
1-10 LOU25 (12:38) #3 M.Cunningham pass incomplete to #8 T.Harrell.	
2-10 LOU25 (12:26) #15 J.Mitchell rush for 5 yards gain to the LOU30 (#7 N.Taylor).	
3-5 LOU30 (11:44) #3 M.Cunningham pass incomplete to #11 J.Johnson broken up by #2 D.Cross. 4-5 LOU30 (11:39) #49 M.Vassett punt 43 yards to the UVA27 fair catch by #4 B.Kemp at UVA27.	
3 plays, 5 yards, 01:07	
Virginia drive starts at 11:33 1-10 UVA27 (11:31) #5 B.Armstrong pass incomplete to #2 R.Henry.	
2-10 UVA27 (11:25) #5 B.Armstrong pass complete to #2 R.Henry for 18 yards to the UVA45, End Of Play, 1ST DOWN.	P20
1-10 UVA45 (10:59) #5 B.Armstrong pass complete to #99 K.Thompson for 34 yards to the LOU21 (#92 M.Clark), out of bounds, 1S DOWN.	ST P21
1-10 LOU21 (10:20) #21 W.Taulapapa rush for 6 yards gain to the LOU15 (#6 Y.Diaby).	
2-4 LOU15 (09:51) #5 B.Armstrong pass complete to #4 B.Kemp for 8 yards to the LOU07 (#13 K.Clark), out of bounds, 1ST DOW	N. P22
1-G LOU07 (09:30) #21 W.Taulapapa rush for 1 yard gain to the LOU06 (#11 N.Okeke). 2-G LOU06 (08:52) PENALTY UVA False Start (#86 M.Fields) 5 yards from LOU06 to LOU11. NO PLAY.	
2-G LOU11 (08:37) #5 B.Armstrong rush for 8 yards gain to the LOU03 (#9 C.Avery; #12 Q.Cole).	
3-G LOU03 (07:51) #5 B.Armstrong pass complete to #0 J.Woods for 3 yards to the LOU00 TOUCHDOWN, clock 07:49. LOU03 #53 B.Farrell kick attempt good.	
Virginia 27, Louisville 30.	
8 plays, 73 yards, 03:44 #53 B.Farrell kickoff 65 yards to the LOU00, Touchback.	
Louisville drive starts at 07:49	
1-10 LOU25 (07:45) #3 M.Cunningham rush for 9 yards gain to the LOU34 (#6 N.Jackson). 2-1 LOU34 (07:07) #19 H.Hall rush for 0 yards to the LOU34 (#6 N.Jackson).	
2-1 LOU34 (07:07) #19 H.Hall rush for 0 yards to the LOU34 (#6 N.Jackson). 3-1 LOU34 (06:22) #19 H.Hall rush for 0 yards to the LOU34 (#90 J.Carter).	
4-1 LOU34 PENALTY LOU Delay Of Game 5 yards from LOU34 to LOU29. NO PLAY.	,
4-6 LOU29 (05:28) #49 M.Vassett punt 41 yards to the UVA30 fair catch by #4 B.Kemp at UVA30 PENALTY LOU Illegal Motion (#8 T.Harrell) 5 yards from UVA30 to UVA35.	,
3 plays, -1 yards, 02:23	
Virginia drive starts at 05:26 1-10 UVA35 (04:46) #5 B.Armstrong pass complete to #85 G.Misch for 7 yards to the UVA42 (#44 D.Jones; #38 J.Fagot).	
2-3 UVA42 (04:18) #5 B.Armstrong sacked for loss of 8 yards to the UVA34 (#95 M.Reiger).	
3-11 UVA34 (04:06) #5 B.Armstrong pass incomplete to #0 J.Woods broken up by #2 C.Jones. 4-11 UVA34 (04:03) #16 J.Finn punt 51 yards to the LOU15 fair catch by #1 J.Watkins at LOU15.	
3 plays, -1 yards, 01:28	
Louisville drive starts at 03:58 1-10 LOU15 (03:57) #3 M.Cunningham pass complete to #1 J.Watkins for 5 yards to the LOU20 (#8 D.Bratton).	
2-5 LOU20 (03:16) #19 H.Hall rush for 53 yards gain to the UVA27 (#8 D.Bratton), 1ST DOWN.	R17
1-10 UVA27 (02:42) #19 H.Hall rush for 1 yard gain to the UVA26 (#90 J.Carter).	
(02:40) Timeout by UVA. 2-9 UVA26 (02:37) #23 T.Cooley rush for 1 yard loss to the UVA27 (#94 A.Faumui).	
(02:35) Timeout by ÚVA.	
3-10 UVA27 (02:33) #3 M.Cunningham rush for 5 yards gain to the UVA22 (#7 N.Taylor; #91 M.Alonso). (02:27) Timeout by UVA.	
4-5 UVA22 (02:26) #32 J.Turner field goal attempt from 40 yards GOOD, clock 02:22.	
Virginia 27, Louisville 33. 6 plays, 63 yards, 01:36	
#40 B.Travelstead kickoff 64 yards to the UVA01 fair catch by #4 B.Kemp at UVA01.	
Virginia drive starts at 02:22	
(02:22) Timeout by LOU. 1-10 UVA25 (02:21) #5 B.Armstrong pass complete to #21 W.Taulapapa for 4 yards to the UVA29 (#28 T.Franklin).	
2-6 UVA29 (02:00) #5 B.Armstrong pass incomplete to #0 J.Woods.	
3-6 UVA29 (01:54) #5 B.Armstrong pass incomplete to #99 K.Thompson broken up by #21 G.Vance. 4-6 UVA29 (01:49) #5 B.Armstrong pass complete to #99 K.Thompson for 17 yards to the UVA46 (#21 G.Vance), 1ST DOWN.	P23
1-10 UVA46 (01:36) #5 B.Armstrong pass complete to #99 K.Thompson for 17 yards to the LOU37, End Of Play, 1ST DOWN.	P24
 1-10 LOU37 (01:22) #21 W.Taulapapa rush for 7 yards gain to the LOU30 (#27 K.Duncan). 2-3 LOU30 (01:06) #5 B.Armstrong rush for 26 yards gain to the LOU04 (#2 C.Jones; #12 Q.Cole) PENALTY LOU Holding offsetting 	na
LIVA Holding offsetting NO PLAY	' y



(00:39) #5 B.Armstrong pass complete to #99 K.Thompson for 16 yards to the LOU19, End Of Play, 1ST DOWN.

2-10 LOU19 #5 B.Armstrong pass complete to #99 K.Thompson for 18 yards to the LOU01 (#21 G.Vance), 1ST DOWN. The previous

LOU30 (00:50) #5 B.Armstrong pass incomplete to #99 K.Thompson broken up by #12 Q.Cole. LOU30 (00:47) #5 B.Armstrong pass incomplete to #4 B.Kemp broken up by #21 G.Vance. LOU30 (00:41) PENALTY UVA False Start (#99 K.Thompson) 5 yards from LOU30 to LOU35.

play is under review. The ruling on the field has been overturned. The runner was down by contact (OVERTURNED PLAY:

(00:31) #5 B.Armstrong pass complete to for 19 yards to the LOU00 TOUCHDOWN, clock 00:26, 1ST DOWN). (00:22) #5 B.Armstrong pass complete to #85 G.Misch for 1 yard to the LOU00 TOUCHDOWN, clock 00:22.

LOU03 #53 B.Farrell kick attempt good.

Virginia 34, Louisville 33.

12 plays, 75 yards, 02:00

#53 B.Farrell kickoff 65 yards to the LOU00, Touchback.

Louisville drive starts at 00:22

1-10 LOU25 (00:20) #3 M.Cunningham pass complete to #9 A.Huggins-Bruce for 17 yards to the LOU42 (#2 D.Cross), 1ST DOWN. P18

(00:16) Timeout by LOU.

1-10 LOU42 (00:14) #3 M.Cunningham pass complete to #9 A.Huggins-Bruce for 15 yards to the UVA43 (#9 C.King), 1ST DOWN. P19

1-10 UVA43 (00:08) #3 M.Cunningham pass incomplete, Spike.

(00:07) #3 M.Cunningham pass complete to #83 M.Ford for 12 yards to the UVA31 (#9 C.King), out of bounds, 1ST DOWN. P20 (00:02) #32 J.Turner field goal attempt from 49 yards NO GOOD, clock 00:00. 2-10 UVA43

1-10 UVA31

5 plays, 44 yards, 00:22

		Time		1st D	owns		Conve	rsions			
Summary	Score	Poss	R	Р	Χ	Т	3rd	4td	Rushing	Passing	Penalties
Virginia	21	09:32	0	9	0	9	3-6	2-2	7-23	14-21-0-183	2-10
Louisville	3	05:28	1	3	0	4	0-3	0-0	8-72	4-7-0-49	2-10



Jahmeer Carter

Qtr Time Scoring Play

Nick Jackson

2-0

2-0

02:22 LOU - #32 J.Turner 40 yd FG, 6-63, 01:36

2

2

12:40 UVA - #99 K.Thompson 5 yd rush (#53 B.Farrell kick), 10-75, 03:49

07:49 UVA - #0 J.Woods 3 yd pass from #5 B.Armstrong (#53 B.Farrell kick), 8-73, 03:44

00:22 UVA - #85 G.Misch 1 yd pass from #5 B.Armstrong (#53 B.Farrell kick), 12-75, 02:00

0.0

0.0

0.0

0.0

Kenderick Duncan

C.J. Avery

Date: Oct 09, 2021 Site: Louisville, Kentucky Stadium: Cardinal Stadium Attendance: 40320

2

0.0

0.0

0.0

0.0

V-H 7-0

14-0

14-3

21-3

2-0

0-1

FOURTH QUARTER								U	IVA				LO	J	
Score									21				3		
FIRST DOWNS									9				4		
RUSHES-YARDS (NE	T)							7	-23				8-72	2	
PASSING YDS (NET)								1	183						
Passes Cmp-Att-Int								14		4-7-0					
TOTAL OFFENSE PL	AYS-YA	RDS						28	-206				15-12	21	
Fumble Returns-Yards	;							(0-0				0-0		
Punt Returns-Yards								(0-0				0-0		
Kickoff Returns-Yards								(0-0				0-0		
Interception Returns-Y	ards							(0-0				0-0		
Punts (Number-Avg)								1-	51.0				2-42	.0	
Fumbles-Lost								(0-0				0-0		
Penalties-Yards								2	-10				2-10)	
Possession Time								09	9:32				05:2	8	
Third-Down Conversion	ns							3	of 6				0 of	3	
Fourth-Down Conversi	ons							2	of 2				0 of	0	
Red-Zone Scores-Cha	nces							2	2-2				0-0		
		VIRG	INIA						/ILLE						
Rushing	No.	Gain	Loss	Net	TD	Lg	Avg	Rushing	No.	Gain	Loss	Net	TD	Lg	Av
Wayne Taulapapa	3	14	0	14	0	7	4.7	Hassan Hall	4	54	0	54	0	53	13.
Keytaon Thompson	1	5	0	5	1	5	5.0	Malik Cunningham	2	14	0	14	0	9	7.0
Devin Darrington	1	4	0	4	0	4	4.0	Jalen Mitchell	1	5	0	5	0	5	5.0
Brennan Armstrong	2	8	8	0	0	8	0.0	Trevion Cooley	1	0	1	-1	0	0	-1.
Passing	C-A	-I	Yds	TD	Lon	g	Sack	Passing	C-A-I	Υ	ds 1	ΓD	Lon	g	Sack
Brennan Armstrong	14-20	0-0	183	2	34		1	Malik Cunningham	4-6-0	4	49	0	17		0
TEAM	0-1-	-0	0	0	0		0	TEAM	0-1-0		0	0	0		0
Receiving	TAR	No.	Yards	Y	AC '	TD	Long	Receiving	TAR	No.	Yards	Y	AC	TD	Long
Keytaon Thompson	7	5	102	3	0	0	34	Ahmari Huggins-Bruce	2	2	32	ţ	5	0	17
Billy Kemp	4	3	26	()	0	15	Marshon Ford	1	1	12	;	3	0	12
Ra'Shaun Henry	3	2	40	4	4	0	22	Jordan Watkins	1	1	5	(0	0	5
Grant Misch	2	2	8	()	1	7	Tyler Harrell	1	0	0	(0	0	0
Punting	No.	Yds	Avg	Loi	ng	In20	ТВ	Punting	No.	Yds	Avg	Lo	ng	In20	TE
Jacob Finn	1	51	51.0	5	1	1	0	Mark Vassett	2	84	42.0	4:	3	0	0
Punt Returns	No.		Yards		TD	L	_ong	Punt Returns	No.		Yards		TD	Long	
Kick Returns	No.		Yards		TD		ong.	Kick Returns No. Yards		Yards					
Tackles	UA-	A	Total		Sacks		TFL	Tackles	UA-A	4	Total		Sacks	;	TFL
Coen King	2-0		2		0.0		0.0	Greedy Vance	2-0		2		0.0		0.0
Darrius Bratton	2-0)	2		0.0		0.0	Kei'Trel Clark	2-0		2		0.0		0.0



SCORE BY QUARTERS

Team	1st	2nd	3rd	4th	Total
Duke	0	0	0	0	0
Virginia	10	24	7	7	48

SCORING SUMMARY

Qtr	Time	Scoring Play	V-H
Gti	1111110	Scotting Flay	V-11
1st	12:05	UVA - #53 B.Farrell 31 yd FG, 7-62, 02:55	0-3
1st	02:43	UVA - #3 D.Wicks 20 yd pass from #5 B.Armstrong (#53 B.Farrell kick), 10-80, 03:54	0-10
2nd	12:29	UVA - #99 K.Thompson 1 yd rush (#53 B.Farrell kick), 8-68, 03:11	0-17
2nd	07:52	UVA - #5 B.Armstrong 7 yd rush (#53 B.Farrell kick), 10-65, 03:13	0-24
2nd	02:04	UVA - #53 B.Farrell 34 yd FG, 11-52, 04:06	0-27
2nd	00:05	UVA - #0 J.Woods 7 yd pass from #5 B.Armstrong (#53 B.Farrell kick), 8-51, 00:45	0-34
3rd	00:11	UVA - #26 D.Darrington 7 yd rush (#53 B.Farrell kick), 6-81, 02:56	0-41
4th	12:57	UVA - #32 R.Walker Jr. 2 yd rush (#53 B.Farrell kick), 4-47, 01:52	0-48

TIME DETAILS

Kickoff time: 12:33 PM End of Game: 03:53 PM Total elapsed: 03:19

OFFICIALS

Referee: Mike Rosche Umpire: Mark Wilson Linesman: Michael Kelly Line judge: James Andrick Jr. Back judge: Robert Luklan Field judge: Jim Biddle Side judge: George Liotus Center judge: Sean Geraghty Replay Official: Bob Welch

WEATHER

Weather: Rain



FULL GAME	DUK	UVA
FIRST DOWNS	18	29
Rushing	8	7
Passing	10	19
Penalty	0	3
NET YARDS RUSHING	110	164
Rushing Attempts	35	33
Average Per Rush	3.1	5.0
Rushing Touchdowns	0	4
Yards Gained Rushing	121	188
Yards Lost Rushing	11	24
NET YARDS PASSING	215	364
Completions-Attempts-Int	28-46-2	25-46-0
Average Per Attempt	4.7	7.9
Average Per Completion	7.7	14.6
Passing Touchdowns	0	2
TOTAL OFFENSE YARDS	325	528
Total offense plays	81	79
Average Gain Per Play	4.0	6.7
Fumbles: Number-Lost	3-2	4-1
Penalties: Number-Yards	8-85	5-25
PUNTS-YARDS	5-232	3-155
Average Yards Per Punt	46.4	51.7
Net Yards Per Punt	46.6	43.3
Inside 20	3	0
50+ Yards	1	2
Touchbacks	0	1
Fair catch	3	0
KICKOFF-YARDS	1-63	9-547
Average Yards Per Kickoff	63.0	60.8
Net Yards Per Kickoff	40	40.1
Touchbacks	0	6
Fair Catch Yards	23	0
Punt returns: Number-Yards-TD	2-5-0	21-0
Average Per Return	2.5	-0.5
Kickoff returns: Number-Yds-TD	3-45-0	0-0-0
Average Per Return	15.0	0.0
•	0-0-0	2-14-0
nterceptions: Number-Yds-TD -umble Returns: Number-Yds-TD	0-0-0	0-0-0
Aiscellaneous Yards		
	0	0
Possession Time	29:13	30:47
1st Quarter	07:31	07:29
2nd Quarter	04:25	10:35
3rd Quarter	08:44	06:16
4th Quarter	08:33	06:27
Third-Down Conversions	7-17	3-11
Fourth-Down Conversions	2-4	0-0
Red-Zone Scores-Chances	0-3	8-8
Touchdowns	0-3	6-8
Field goals	0-3	2-8
Sacks By: Number-Yards	3-15	1-6
PAT Kicks	0-0	6-6
Field Goals	0-1	2-2
Points off Turnover	0	17



FULL GAME

DUKE

RUSHING	No.	Gain	Loss	Net	TD	Lg	Avg
Mataeo Durant	17	84	2	82	0	24	4.8
Riley Leonard	6	18	0	18	0	10	3.0
Jaquez Moore	4	9	0	9	0	5	2.2
Jordan Moore	1	3	0	3	0	3	3.0
Nate Kyei-Donkor	2	3	0	3	0	2	1.5
Jaylen Coleman	1	2	0	2	0	2	2.0
Jordan Waters	1	0	2	-2	0	0	-2.0
Gunnar Holmberg	3	2	7	-5	0	2	-1.7
Totals	35	121	11	110	0	24	3.1

PASSING			C-A	I	Yds	TD	L	ong	Sack
Gunnar Holmberg			20-3	4-2	134	0		18	1
Riley Leonard			8-12	2-0	81	0		19	0
	Tot	als:	28-4	6-2	215	0		19	1
RECEIVING			TAR	No.	Yard	s Y	AC	TD	Long
Jalon Calhoun			8	5	53		12	0	19
Mataeo Durant			5	5	5		15	0	7
Jake Bobo			10	4	30		4	0	12
Nicky Dalmolin			4	3	24		9	0	10
Jontavis Robertson			3	3	24		9	0	18
Jarett Garner			2	2	29		1	0	15
Eli Pancol			5	2	19		11	0	13
Darrell Harding Jr.			3	2	14		6	0	10
Malik Bowen-Sims			2	1	9		1	0	9
Jake Marwede			2	1	8		3	0	8
Cole Finney			1	0	0		0	0	0
	Tot	als:	45	28	215	7	71	0	19
PUNTING			No.	Yds	Avg	Lo	ng	In20) TB
Porter Wilson			5	232	46.4	. 5	2	3	0
	Tot	als:	5	232	46.4	. 5	2	3	0
RETURNS		Pun	t		Kicko	ff		Inter	cept
	No	Yds	Lg	No	Yds	Lg	No	y Yo	ls Lg
Scott Boylan	2	5	3	0	0	0	0	C	0
Jaylen Stinson	0	0	0	2	37	22	0	C	0
Grissim Anderson	0	0	0	1	8	8	0	C	0
Totals:	2	5	3	3	45	22	0	0	0
FIELD GOALS			Qtr	Т	ime	Dis	t	Re	sult
Matthew Alswanger			1st	06	6:37	25		MIS	SED

KICKOFFS	No.	Yard	s .	Avg	TB	ОВ
Jackson Hubbard	1	63		63.0	0	0
ALL-PURPOSE	Rush	Rcv	KR	PR	IR	Total
Mataeo Durant	82	5	0	0	0	87
Jalon Calhoun	0	53	0	0	0	53
Jaylen Stinson	0	0	37	0	0	37
Jake Bobo	0	30	0	0	0	30

FUMBLES

Duke - Jalon Calhoun 1-1,TEAM 1-0,Riley Leonard 1-1

Virginia - Brennan Armstrong 2-0, Dontayvion Wicks 1-0, Jacob Rodriguez 1-1

VIRGINIA

RUSHING	No.	Ga	ain	Loss	Ne	t TI)	Lg	Avg
Devin Darrington	5	6	06	0	60	1		34	12.0
Jay Woolfolk	5	3	38	0	38	0		14	7.6
Brennan Armstrong	8	5	50	16	34	1		25	4.2
Wayne Taulapapa	5	1	19	0	19	0		5	3.8
Ronnie Walker Jr.	2		8	0	8	1		6	4.0
Jacob Rodriguez	2		5	0	5	0		4	2.5
Keytaon Thompson	2		1	0	1	1		1	0.5
Malachi Fields	0		0	0	0	0		0	0.0
Grant Misch	0		0	0	0	0		0	0.0
Iraken Armstead	3		7	7	0	0		7	0.0
TEAM	1		0	1	-1	0		0	-1.0
Totals	: 33	1	88	24	164	1 4		34	5.0
PASSING	(C-A	-I	Yds	TD) L	ong	ı	Sack
Brennan Armstrong	2	5-45	5-0	364	2		27		3
TEAM		0-1-	0	0	0		0		0
Total	s: 2	25-46-0		364	2		27		3
RECEIVING	TA	۱R	No.	Yard	ls '	YAC	TI)	Long
Dontayvion Wicks	9	9	7	125	5	12	1		27
Billy Kemp	1	2	6	65		37	0		23
Jelani Woods	8	3	5	58		9	1		16
Keytaon Thompson		7	3	47		30	0		19
Demick Starling	2	2	2	25		0	0	1	18
Ra'Shaun Henry	2	2	1	25		1	0		25
Malachi Fields	2	2	1	19		6	0		19
Ronnie Walker Jr.		1	0	0		0	0		0
Jacob Rodriguez		1	0	0		0	0	1	0

PUNTING	No.	Yds	Avg	Lo	ng	In20	ТВ			
Jacob Finn	3	155	51.7	5	7	0	1			
	3	155	51.7	5	7	0	1			
RETURNS	Punt			ŀ	Cickof	f		Intercept		
	No	Yds	Lg	No	Yds	Lg	No	Yd	s Lg	
Billy Kemp	2	-1	0	0	0	0	0	0	0	
De'Vante Cross	0	0	0	0	0	0	1	0	0	
Joey Blount	0	0	0	0	0	0	1	14	14	
Totals:	2	-1	0	0	0	0	2	14	14	
FIELD GOALS			Qtr	Time		Dist		Result		
Brendan Farrell			1st	1:	12:05		1	GOOD		
Brendan Farrell			2nd	0:	02:04		4	GC	OOD	
KICKOFFS			No.	Yards		Avg	J	ТВ	ОВ	
Brendan Farrell			9	54	47	60.8	3	6	0	
ALL-PURPOSE			Rush	Rc	v KF	R P	R	IR	Total	
Dontayvion Wicks			0	12	5 0	()	0	125	
Billy Kemp			0	65	0	-	1	0	64	
Devin Darrington			60	0	0	()	0	60	
Jelani Woods			0	58	0	()	0	58	

Totals: 44 25



FULL GAME **DUKE**

# Name		Solo	Ast	Total	Sacks-Yds	TFL-Yds	FF	FR-Yds	Int-Yds	BrUp	Blks	QBH
23 Lummie Young IV		4	6	10	0.0-0	0.0-0	0	0-0	0-0	0	0	0
29 Nate Thompson		6	2	8	0.0-0	0.0-0	0	0-0	0-0	0	0	0
42 Shaka Heyward		3	3	6	0.0-0	0.0-0	0	0-0	0-0	0	0	0
32 Jalen Alexander		4	1	5	0.0-0	0.0-0	0	0-0	0-0	1	0	0
17 Da'Quan Johnson		3	2	5	0.0-0	0.0-0	0	0-0	0-0	1	0	0
31 Josh Blackwell		3	1	4	0.0-0	0.0-0	0	0-0	0-0	0	0	0
35 Dorian Mausi		2	1	3	0.0-0	0.0-0	0	0-0	0-0	0	0	0
39 Jeremiah Lewis		1	2	3	0.0-0	0.0-0	0	0-0	0-0	0	0	0
58 Gary Smith		1	1	2	1.0-3	1.0-3	0	0-0	0-0	0	0	0
16 Jaylen Stinson		1	1	2	0.0-0	0.0-0	0	0-0	0-0	1	0	0
45 Colby Campbell		1	1	2	0.0-0	0.0-0	1	0-0	0-0	0	0	0
94 R.J. Oben		1	0	1	1.0-4	1.0-4	1	0-0	0-0	0	0	0
93 Ben Frye		1	0	1	0.0-0	0.0-0	0	0-0	0-0	0	0	0
90 DeWayne Carter		1	0	1	1.0-8	1.0-8	1	0-0	0-0	1	0	1
38 Dominique Long		1	0	1	0.0-0	0.0-0	1	0-0	0-0	0	0	0
50 Jack Wohlabaugh		1	0	1	0.0-0	0.0-0	0	0-0	0-0	0	0	0
59 Michael Reese		1	0	1	0.0-0	1.0-1	0	0-0	0-0	0	0	1
40 Ryan Smith		1	0	1	0.0-0	1.0-7	0	0-0	0-0	0	0	0
34 Sayyid Stevens		1	0	1	0.0-0	0.0-0	0	0-0	0-0	0	0	0
11 Isaiah Fisher-Smith		1	0	1	0.0-0	0.0-0	0	0-0	0-0	0	0	0
92 Aeneas Peebles		1	0	1	0.0-0	0.0-0	0	0-0	0-0	0	0	0
91 Ahmad Craig		1	0	1	0.0-0	0.0-0	0	0-0	0-0	0	0	0
55 Jamion Franklin		0	1	1	0.0-0	0.0-0	0	0-0	0-0	0	0	0
19 Jake Bobo		0	1	1	0.0-0	0.0-0	0	0-0	0-0	0	0	0
97 Caleb Oppan		0	1	1	0.0-0	0.0-0	0	0-0	0-0	0	0	0
74 Michael Larbie		0	1	1	0.0-0	0.0-0	0	0-0	0-0	0	0	0
30 Brandon Johnson		0	1	1	0.0-0	0.0-0	0	1-0	0-0	0	0	0
	Totals	40	26	66	3.0-15	5.0-23	4	1-0	0-0	4	0	2

VIRGINIA

# Name	Solo	Ast	Total	Sacks-Yds	TFL-Yds	FF	FR-Yds	Int-Yds	BrUp	Blks	QBH
6 Nick Jackson	5	6	11	1.0-6	4.0-17	0	0-0	0-0	0	0	0
1 Nick Grant	6	1	7	0.0-0	0.0-0	0	0-0	0-0	1	0	0
13 Hunter Stewart	3	3	6	0.0-0	0.0-0	0	0-0	0-0	0	0	0
4 Elliott Brown	4	1	5	0.0-0	0.0-0	0	0-0	0-0	0	0	0
33 West Weeks	3	2	5	0.0-0	0.0-0	0	0-0	0-0	1	0	0
7 Noah Taylor	2	3	5	0.0-0	0.5-1	0	0-0	0-0	1	0	1
29 Joey Blount	3	1	4	0.0-0	0.5-0	0	0-0	1-14	0	0	0
28 Josh Ahern	2	2	4	0.0-0	1.0-1	1	0-0	0-0	0	0	0
91 Mandy Alonso	1	3	4	0.0-0	0.0-0	0	0-0	0-0	0	0	0
47 T.C. Harrison	2	1	3	0.0-0	0.0-0	0	1-0	0-0	0	0	0
20 Jonas Sanker	2	1	3	0.0-0	0.0-0	0	0-0	0-0	0	0	0
90 Jahmeer Carter	1	2	3	0.0-0	0.0-0	0	0-0	0-0	0	0	0
94 Aaron Faumui	1	2	3	0.0-0	0.5-1	0	0-0	0-0	0	0	0
30 James Jackson	1	2	3	0.0-0	0.0-0	0	0-0	0-0	0	0	0
14 Antonio Clary	1	2	3	0.0-0	0.0-0	0	1-0	0-0	0	0	0
19 Olasunkonmi Agunloye	1	1	2	0.0-0	0.5-1	0	0-0	0-0	0	0	0
8 Darrius Bratton	1	1	2	0.0-0	0.0-0	0	0-0	0-0	2	0	0
2 De'Vante Cross	1	1	2	0.0-0	0.0-0	0	0-0	1-0	0	0	0
25 Joseph White	1	1	2	0.0-0	0.0-0	0	0-0	0-0	0	0	0
22 Elijah Gaines	0	2	2	0.0-0	0.0-0	0	0-0	0-0	0	0	0
9 Coen King	1	0	1	0.0-0	0.0-0	0	0-0	0-0	0	0	0
5 Chayce Chalmers	0	1	1	0.0-0	0.0-0	0	0-0	0-0	0	0	0





	Totals	42	44	86	1.0-6	7.0-21	1	2-0	2-14	5	0	1
41 D'Sean Perry		0	1	1	0.0-0	0.0-0	0	0-0	0-0	0	0	0
57 Tucker Finkelston		0	1	1	0.0-0	0.0-0	0	0-0	0-0	0	0	0
15 Perris Jones		0	1	1	0.0-0	0.0-0	0	0-0	0-0	0	0	0
76 Jordan Redmond		0	1	1	0.0-0	0.0-0	0	0-0	0-0	0	0	0
27 Langston Long		0	1	1	0.0-0	0.0-0	0	0-0	0-0	0	0	0



DUKE

			Drive Starte	ed		Drive End	led	Consumed		
Team	Qtr	Spot	Time	Obtained	Spot	Time	How lost	PI - Yds	TOP	
DUK	1st	DUK25	12:05	Kickoff	UVA07	06:37	Missed FG	13 - 68	05:28	
DUK		DUK09	02:43	Kickoff	DUK38	00:40	Punt	6 - 14	02:03	
DUK	2nd	DUK27	12:29	Kickoff	DUK22	11:05	Punt	45	01:24	
DUK		DUK25	07:52	Kickoff	DUK36	06:10	Interception	5 - 11	01:42	
DUK		DUK25	02:04	Kickoff	DUK49	00:50	Interception	8 - 24	01:14	
DUK		DUK43	00:01	Kickoff	DUK43	00:00	End of half	1 - 0	00:01	
DUK	3rd	DUK25	15:00	Kickoff	DUK36	12:09	Punt	6 - 11	02:51	
DUK		DUK21	11:08	Punt	DUK18	09:06	Punt	33	02:02	
DUK		DUK20	06:47	Punt	UVA19	03:07	Downs	11 - 61	03:40	
DUK		DUK25	00:11	Kickoff	DUK47	14:49	Fumble	2 - 22	00:22	
DUK	4th	DUK25	12:57	Kickoff	DUK41	09:34	Punt	7 - 16	03:23	
DUK		DUK33	08:01	Punt	UVA33	06:07	Downs	8 - 34	01:54	
DUK		UVA43	04:48	Fumble	UVA01	01:43	Fumble	8 - 42	03:05	

Duke	Q1	Q2	Q3	Q4	H1	H2	Total
Time of possession	07:31	04:25	08:44	08:33	11:56	17:17	29:13
3rd down conversions	4-6	2-4	1-4	0-3	6-10	1-7	7-17
Average field position	DUK17	DUK30	DUK23	DUK38	DUK26	DUK29	DUK28
4th down conversions	0-0	1-1	0-1	1-2	1-1	1-3	2-4

			Drive	Started		Drive I	Ended	Consumed		
Team	Qtr	Spot	Time	Obtained	Spot	Time	How lost	PI - Yds	TOP	
UVA	1st	UVA25	15:00	Kickoff	DUK13	12:05	*FIELD GOAL	7 - 62	02:55	
UVA		UVA20	06:37	FieldGoalMissed	DUK00	02:43	*TOUCHDOWN	10 - 80	03:54	
UVA		UVA32	00:40	Punt	DUK00	12:29	*TOUCHDOWN	8 - 68	03:11	
UVA	2nd	UVA35	11:05	Punt	DUK00	07:52	*TOUCHDOWN	10 - 65	03:13	
UVA		UVA32	06:10	Interception	DUK16	02:04	*FIELD GOAL	11 - 52	04:06	
UVA		UVA49	00:50	Interception	DUK00	00:05	*TOUCHDOWN	8 - 51	00:45	
UVA	3rd	UVA12	12:09	Punt	UVA29	11:08	Punt	4 - 17	01:01	
UVA		UVA37	09:06	Punt	DUK46	06:47	Punt	4 - 17	02:19	
UVA		UVA19	03:07	Downs	DUK00	00:11	*TOUCHDOWN	6 - 81	02:56	
UVA	4th	DUK47	14:49	Fumble	DUK00	12:57	*TOUCHDOWN	4 - 47	01:52	
UVA		UVA11	09:34	Punt	UVA13	08:01	Punt	3 - 2	01:33	
UVA		UVA33	06:07	Downs	UVA43	04:48	Fumble	3 - 10	01:19	
UVA		UVA01	01:43	Fumble	UVA03	00:00	End of half	3 - 2	01:43	

Virginia	Q1	Q2	Q3	Q4	H1	H2	Total
Time of possession	07:29	10:35	06:16	06:27	18:04	12:43	30:47
3rd down conversions	1-3	2-3	0-2	0-3	3-6	0-5	3-11
Average field position	UVA26	UVA39	UVA23	UVA25	UVA32	UVA24	UVA28
4th down conversions	0-0	0-0	0-0	0-0	0-0	0-0	0-0



	I		Drive	Started		Drive l	Ended	Consumed			
Team	Qtr	Spot	Time	Obtained	Spot	Time	How lost	PI - Yds	TOP		
UVA	1st	UVA25	15:00	Kickoff	DUK13	12:05	*FIELD GOAL	7 - 62	02:55		
DUK		DUK25	12:05	Kickoff	UVA07	06:37	Missed FG	13 - 68	05:28		
UVA		UVA20	06:37	FieldGoalMissed	DUK00	02:43	*TOUCHDOWN	10 - 80	03:54		
DUK		DUK09	02:43	Kickoff	DUK38	00:40	Punt	6 - 14	02:03		
UVA		UVA32	00:40	Punt	DUK00	12:29	*TOUCHDOWN	8 - 68	03:11		
DUK	2nd	DUK27	12:29	Kickoff	DUK22	11:05	Punt	45	01:24		
UVA		UVA35	11:05	Punt	DUK00	07:52	*TOUCHDOWN	10 - 65	03:13		
DUK		DUK25	07:52	Kickoff	DUK36	06:10	Interception	5 - 11	01:42		
UVA		UVA32	06:10	Interception	DUK16	02:04	*FIELD GOAL	11 - 52	04:06		
DUK		DUK25	02:04	Kickoff	DUK49	00:50	Interception	8 - 24	01:14		
UVA		UVA49	00:50	Interception	DUK00	00:05	*TOUCHDOWN	8 - 51	00:45		
DUK		DUK43	00:01	Kickoff	DUK43	00:00	End of half	1 - 0	00:01		
DUK	3rd	DUK25	15:00	Kickoff	DUK36	12:09	Punt	6 - 11	02:51		
UVA		UVA12	12:09	Punt	UVA29	11:08	Punt	4 - 17	01:01		
DUK		DUK21	11:08	Punt	DUK18	09:06	Punt	33	02:02		
UVA		UVA37	09:06	Punt	DUK46	06:47	Punt	4 - 17	02:19		
DUK		DUK20	06:47	Punt	UVA19	03:07	Downs	11 - 61	03:40		
UVA		UVA19	03:07	Downs	DUK00	00:11	*TOUCHDOWN	6 - 81	02:56		
DUK		DUK25	00:11	Kickoff	DUK47	14:49	Fumble	2 - 22	00:22		
UVA	4th	DUK47	14:49	Fumble	DUK00	12:57	*TOUCHDOWN	4 - 47	01:52		
DUK		DUK25	12:57	Kickoff	DUK41	09:34	Punt	7 - 16	03:23		
UVA		UVA11	09:34	Punt	UVA13	08:01	Punt	3 - 2	01:33		
DUK		DUK33	08:01	Punt	UVA33	06:07	Downs	8 - 34	01:54		
UVA		UVA33	06:07	Downs	UVA43	04:48	Fumble	3 - 10	01:19		
DUK		UVA43	04:48	Fumble	UVA01	01:43	Fumble	8 - 42	03:05		
UVA		UVA01	01:43	Fumble	UVA03	00:00	End of half	3 - 2	01:43		



Pos	##	OFFENSE
WR	5	Calhoun, Jalon
QB	12	Holmberg, Gunnar
WR	19	Bobo, Jake
RB	21	Durant, Mataeo
WR	24	Garner, Jarett
OC	50	Wohlabaugh, Jack
OC	62	Barton, Graham
OL	63	Monk, Jacob
OT	70	Gelotte, John
OL	71	McIntyre, Maurice
TE	88	Marwede, Jake
Pos	##	DEFENSE
DB	23	Young IV, Lummie

Thompson, Nate

Blackwell, Josh

Alexander, Jalen

Lewis, Jeremiah

Heyward, Shaka

Carter, DeWayne

Smith, Gary

Frye, Ben

Oben, R.J.

Mausi, Dorian

VIRGINIA

-		
Pos	##	OFFENSE
TE	0	Woods, Jelani
WR	3	Wicks, Dontayvion
WR	4	Kemp, Billy
QB	5	Armstrong, Brennan
OL	54	Nelson, Ryan
OL	55	Oluwatimi, Olusegun
OL	69	Glaser, Chris
OL	70	Haskins, Bobby
OL	72	Swoboda, Ryan
TE	85	Misch, Grant
WR	86	Fields, Malachi
Pos	##	DEFENSE
DB	1	Grant, Nick
DB	2	Cross, De'Vante
DB	3	Johnson, Anthony
LB	6	Jackson, Nick
LB	7	Taylor, Noah
DB	9	King, Coen
LB	28	Ahern, Josh
DB	29	Blount, Joey
DL	90	Carter, Jahmeer
DL	91	Alonso, Mandy

Faumui, Aaron

Duke

DB

DB

DB

LB

DB

LB

ΤK

DL DE

DL

29

31

32

35

39

42

58

90

93

94

1-Robertson, Jontavis, 3-Harding Jr., Darrell, 4-Bergeron, Cameron, 6-Pancol, Eli, 7-Waters, Jordan, 8-Moore, Jordan, 10-Leonard, Riley, 11-Fisher-Smith, Isaiah, 13-Davis, Tony, 15-Montgomery, Nakeie, 16-Stinson, Jaylen, 17-Johnson, Da'Quan, 18-Bowen-Sims, Malik, 20-Moore, Jaquez, 22-Coleman, Jaylen, 26-Pickett, Joshua, 30-Johnson, Brandon, 34-Stevens, Sayyid, 37-Hubbard, Jackson, 38-Long, Dominique, 40-Smith, Ryan, 41-Anderson, Grissim, 43-Fakih, Adam, 45-Campbell, Colby, 46-Russell, Mason, 47-Kyei-Donkor, Nate, 49-Alswanger, Matthew, 52-Penn, Addison, 54-Hoffman, Jason, 55-Franklin, Jamion, 57-Taylor, John, 59-Reese, Michael, 69-Parmelly, Kade, 74-Larbie, Michael, 75-Perez, Calib, 76-Addo, Peace, 77-Pickett, Justin, 78-Holman, Casey, 79-Van Lynn, Carson, 81-Dalmolin, Nicky, 82-Finney, Cole, 86-Carr, Ron, 89-Boylan, Scott, 91-Craig, Ahmad, 92-Peebles, Aeneas, 97-Oppan, Caleb, 98-Wilson, Porter, 99-Rorie, Christian

94

DL

Virginia

2-Henry, Ra'Shaun, 4-Brown, Elliott, 5-Chalmers, Chayce, 8-Bratton, Darrius, 11-Armstead, Iraken, 13-Stewart, Hunter, 14-Clary, Antonio, 15-Jones, Perris, 16-Woolfolk, Jay, 16-Finn, Jacob, 17-Starling, Demick, 18-Mitchell, Hayden, 19-Agunloye, Olasunkonmi, 20-Sanker, Jonas, 21-Taulapapa, Wayne, 22-Gaines, Elijah, 25-White, Joseph, 26-Darrington, Devin, 27-Long, Langston, 30-Jackson, James, 31-Green, Mike, 32-Walker Jr., Ronnie, 33-Weeks, West, 34-Johnson, Donovan, 37-Klein, Darren, 39-Herard, Dave, 41-Perry, D'Sean, 44-Wood Jr., Sackett, 45-Malani, Nusi, 47-Harrison, T.C., 50-Christ, Tommy, 51-Furnish, Ty, 52-Bissinger, Joe, 53-Farrell, Brendan, 57-Finkelston, Tucker, 59-Caracciolo, Danny, 64-Keenan, Jack, 65-Leech, Jonathan, 76-Redmond, Jordan, 77-Josey, Noah, 80-Wentz, Luke, 82-Rawlings, Joshua, 83-Clifford, Josh, 87-Kosar, Mike, 88-Kindel, Zack, 98-Rodriguez, Jacob, 99-Thompson, Keytaon



P1

R2

R3

P3

P6

P7

R4

P8

1st Quarter

Duke wins toss and defers; UVA will receive; DUK will defend South end-zone.

#37 J.Hubbard kickoff 63 yards to the UVA02 fair catch by #4 B.Kemp at UVA02.

Virginia drive starts at 15:00

- 1-10 UVA25 #5 B.Armstrong pass complete to #3 D.Wicks for 7 yards to the UVA32 (#42 S.Heyward; #29 N.Thompson)
- UVA32 #5 B.Armstrong pass complete to #3 D.Wicks for 22 yards to the DUK46 (#35 D.Mausi; #42 S.Heyward), 1ST DOWN.
- 1-10 DUK46 #5 B.Armstrong rush for 25 yards gain to the DUK21 (#42 S.Heyward), 1ST DOWN.
- 1-10 DUK21 #5 B.Armstrong pass incomplete to #4 B.Kemp broken up by #90 D.Carter.
- 2-10 DUK21 #21 W.Taulapapa rush for 4 yards gain to the DUK17 (#42 S.Heyward). DUK17 #21 W.Taulapapa rush for 4 yards gain to the DUK13 (#58 G.Smith; #23 L.Young IV). 3-6
- DUK13 #53 B.Farrell field goal attempt from 31 yards GOOD, clock 12:05

Duke 0, Virginia 3.

7 plays, 62 yards, 02:55

#53 B.Farrell kickoff 65 yards to the DUK00, Touchback. Duke drive starts at 12:05

- 1-10 DUK25 #12 G.Holmberg pass incomplete to #19 J.Bobo broken up by #1 N.Grant.
- 2-10 DUK25 #21 M.Durant rush for 3 yards gain to the DUK28 (#7 N.Taylor; #91 M.Alonso).
- DUK28 #12 G.Holmberg pass complete to #19 J.Bobo for 12 yards to the DUK40 (#1 N.Grant), 1ST DOWN. P1 3-7
- 1-10 DUK40 #12 G.Holmberg pass complete to #5 J.Calhoun for 2 yards to the DUK42 (#6 N.Jackson; #91 M.Alonso).
- DUK42 PENALTY DUK False Start (#62 G.Barton) 5 yards from DUK42 to DUK37. NO PLAY. 2-8
- 2-13 DUK37 #12 G.Holmberg pass complete to #21 M.Durant for 3 yards to the DUK40 (#1 N.Grant).
- 3-10 DUK40 #12 G.Holmberg pass complete to #5 J.Calhoun for 16 yards to the UVA44 (#29 J.Blount), 1ST DOWN.
 1-10 UVA44 #21 M.Durant rush for 1 yard loss to the UVA45 (#28 J.Ahern). P2
- 2-11 UVA45 #12 G.Holmberg pass complete to #3 D.Harding Jr. for 10 yards to the UVA35 (#6 N.Jackson; #28 J.Ahern).
- UVA35 #21 M.Durant rush for 24 yards gain to the UVA11 (#29 J.Blount), 1ST DOWN. 3-1
- #8 J.Moore rush for 3 yards gain to the UVA08 (#91 M.Alonso). 1-10 UVA11
- 2-7
- UVA08 #21 M.Durant rush for 1 yard gain to the UVA07 (#91 M.Alonso; #90 J.Carter).
- UVA07 #12 G.Holmberg pass incomplete to #19 J.Bobo. 3-6
- UVA07 #49 M.Alswanger field goal attempt from 25 yards NO GOOD, clock 06:37.

13 plays, 68 yards, 05:28

- Virginia drive starts at 06:37 1-10 UVA20 (06:37) #5 B.Armstrong pass complete to #4 B.Kemp for 5 yards to the UVA25 (#29 N.Thompson).
- UVA25 #5 B.Armstrong pass complete to #4 B.Kemp for 12 yards to the UVA37 (#29 N.Thompson), 1ST DOWN.
- 1-10 UVA37 #5 B.Armstrong rush for 8 yards gain to the UVA45 (#35 D.Mausi).
- UVA45 #21 W.Taulapapa rush for 5 yards gain to the UVA50 (#29 N.Thompson; #23 L.Young IV), 1ST DOWN. 2-2 R4 P5
- 1-10 UVA50 #5 B.Armstrong pass complete to #17 D.Starling for 18 yards to the DUK32, out of bounds, 1ST DOWN.
- 1-10 DUK32 #5 B.Armstrong sacked for loss of 4 yards to the DUK36 (#94 R.Oben), fumble by #5 B.Armstrong recovered by UVA #86 M. Fields at DUK36, End Of Play.
- 2-14 DUK36 #5 B.Armstrong pass incomplete to #3 D.Wicks broken up by #31 J.Blackwell PENALTY DUK Offside (#94 R.Oben) 5 yards from DUK36 to DUK31. NO PLAY.
- DUK31 #5 B.Armstrong pass complete to #4 B.Kemp for 16 yards to the DUK15 (#29 N.Thompson), 1ST DOWN. 1-10 DUK15 PENALTY UVA Offside (#69 C.Glaser) 5 yards from DUK15 to DUK20. NO PLAY.
- DUK20 #5 B.Armstrong pass incomplete to #4 B.Kemp.
- 2-15 DUK20 #5 B.Armstrong pass incomplete to #4 B.Kemp.
- 3-15 DUK20 #5 B.Armstrong pass complete to #3 D.Wicks for 20 yards to the DUK00 TOUCHDOWN, clock 02:43, 1ST DOWN.
 - DUK03 #53 B.Farrell kick attempt good.

Duke 0, Virginia 10.

10 plays, 80 yards, 03:54

#53 B.Farrell kickoff 62 yards to the DUK03 #16 J.Stinson return 26 yards to the DUK29 (#47 T.Harrison) PENALTY DUK Holding (#3 D.Harding Jr.) 9 yards from DUK18 to DUK09.

Duke drive starts at 02:43

- 1-10 DUK09 #12 G.Holmberg pass complete to #19 J.Bobo for 6 yards to the DUK15 (#1 N.Grant).
- DUK15 #21 M.Durant rush for 3 yards gain to the DUK18 (#90 J.Carter).
- 3-1 DUK18 #21 M.Durant rush for 22 yards gain to the DUK40 (#29 J.Blount), 1ST DOWN.
- 1-10 DUK40 #7 J.Waters rush for 2 yards loss to the DUK38 (#94 A.Faumui; #7 N.Taylor).
- 2-12 DUK38 #12 G.Holmberg pass incomplete to #5 J.Calhoun broken up by #33 W.Weeks.
- DUK38 #12 G.Holmberg pass incomplete to #5 J.Calhoun.
- 4-12 DUK38 #98 P.Wilson punt 45 yards to the UVA17 fair catch by #4 B.Kemp at UVA17 PENALTY DUK Kick Catch Interference (#42 S.Heyward) 15 yards from UVA32 to UVA32.

6 plays, 14 yards, 02:03

Virginia drive starts at 00:40

- 1-10 UVA32 #5 B.Armstrong pass complete to #0 J.Woods for 11 yards to the UVA43 (#17 D.Johnson; #23 L.Young IV), 1ST DOWN.
- 1-10 UVA43 #21 W.Taulapapa rush for 5 yards gain to the UVA48 (#39 J.Lewis; #55 J.Franklin).

		Time		1st Downs			Conve	rsions			
Summary	Score	Poss	R	Р	X	Т	3rd	4td	Rushing	Passing	Penalties
Duke	0	07:31	2	2	0	4	4-6	0-0	8-53	6-10-0-49	4-34
Virginia	10	07:29	2	6	0	8	1-2	0-0	7-47	8-11-0-111	1-5





FIRST QUARTER	DUK	UVA
Score	0	10
FIRST DOWNS	4	8
RUSHES-YARDS (NET)	8-53	7-47
PASSING YDS (NET)	49	111
Passes Cmp-Att-Int	6-10-0	8-11-0
TOTAL OFFENSE PLAYS-YARDS	18-102	18-158
Fumble Returns-Yards	0-0	0-0
Punt Returns-Yards	0-0	0-0
Kickoff Returns-Yards	1-15	0-0
Interception Returns-Yards	0-0	0-0
Punts (Number-Avg)	1-45.0	0-0.0
Fumbles-Lost	0-0	1-0
Penalties-Yards	4-34	1-5
Possession Time	07:31	07:29
Third-Down Conversions	4 of 6	1 of 2
Fourth-Down Conversions	0 of 0	0 of 0
Red-Zone Scores-Chances	0-1	3-3
DIIKE	VIRCINIA	

Red-Zone Scores-Cha	ınces								0-1 3-3						
		DU	KE							VIRG	INIA				
Rushing	No.	Gain	Loss	Net	TD	Lg	Avg	Rushing	No.	Gain	Loss	Net	TD	Lg	Avg
Mataeo Durant	6	53	1	52	0	24	8.7	Brennan Armstrong	3	33	4	29	0	25	9.7
Jordan Moore	1	3	0	3	0	3	3.0	Wayne Taulapapa	4	18	0	18	0	5	4.5
Jordan Waters	1	0	2	-2	0	0	-2.0	Malachi Fields	0	0	0	0	0	0	0.0
Passing	C-A-	I	Yds	TD	Long		Sack	Passing	C-A	-I	Yds	TD	Long		Sack
Gunnar Holmberg	6-10-	0	49	0	16		0	Brennan Armstrong	8-11-	-0	111	1	22		1
Receiving	TAR	No.	Yards	YA	C T	D	Long	Receiving	TAR	No.	Yards	YA	C TI	כ	Long
Jake Bobo	4	2	18	2	? ()	12	Dontayvion Wicks	3	3	49	5	1		22
Jalon Calhoun	4	2	18	4	. ()	16	Billy Kemp	6	3	33	13	3 0		16
Darrell Harding Jr.	1	1	10	6	5 ()	10	Demick Starling	1	1	18	0	0		18
Mataeo Durant	1	1	3	ç) ()	3	Jelani Woods	1	1	11	1	0		11
Punting	No.	Yds	Avg	Lor	ıg I	n20	ТВ	Punting	No.	Yds	Avg	Lon	g Ir	120	ТВ
Porter Wilson	1	45	45.0	45	;	1	0								
Punt Returns	No.		Yards	•	ΓD	L	ong	Punt Returns	No.		Yards	1	ΓD	Lo	ong
Kick Returns	No.		Yards		ΓD	L	ong	Kick Returns	No.		Yards	1	D	Lo	ong
Jaylen Stinson	1		15		0		15								
Tackles	UA-	A	Total	,	Sacks		TFL	Tackles	UA-	Α	Total	5	acks		TFL
Nate Thompson	3-2		5		0.0		0.0	Mandy Alonso	1-3	3	4		0.0		0.0
Shaka Heyward	2-2		4		0.0		0.0	Joey Blount	3-0)	3		0.0		0.0
Lummie Young IV	0-3		3		0.0		0.0	Nick Grant	3-0)	3		0.0		0.0
Dorian Mausi	1-1		2		0.0		0.0	Jahmeer Carter	1-1		2		0.0		0.0
Qtr Time Scoring	Play														V-H
1st 12:05 UVA - #5	3 B.Farrel	l 31 yc	FG, 7-62	, 02:55											0-3
1st 02:43 UVA - #3	D.Wicks	20 yd	pass from	#5 B.	Armstro	ng (#	53 B.Farr	rell kick), 10-80, 03:54							0-10



R6

	2nd Quarter	
2-5	JVA48 #21 W.Taulapapa rush for 1 yard gain to the UVA49 (#93 B.Frye).	
	IVA49 #5 B.Armstrong sacked for loss of 3 yards to the UVA46 (#58 G.Smith).	
	JVA46 #16 J.Finn punt 54 yards to the DUK00, Touchback PENALTY DUK Personal Foul (#3 D.Harding Jr.) 15 yards from UVA46 to DUK39, 1ST DOWN. NO PLAY.	X9
	DUK39 #5 B.Armstrong pass complete to #86 M.Fields for 19 yards to the DUK20 (#23 L.Young IV), 1ST DOWN. DUK20 #5 B.Armstrong pass incomplete to #86 M.Fields.	P10
2-10	DUK20 #5 B.Armstrong pass complete to #99 K.Thompson for 19 yards to the DUK01 (#31 J.Blackwell), 1ST DOWN. DUK01 #99 K.Thompson rush for 1 yard gain to the DUK00 TOUCHDOWN, clock 12:29. DUK03 #53 B.Farrell kick attempt good.	P11
	Duke 0, Virginia 17.	
	8 plays, 68 yards, 03:11	
	#53 B.Farrell kickoff 60 yards to the DUK05 #16 J.Stinson return 22 yards to the DUK27 (#5 C.Chalmers; #47 T.Harrison).	
	DUK27 #21 M.Durant rush for 0 yards to the DUK27 (#7 N.Taylor). DUK27 #21 M.Durant rush for 12 yards gain to the DUK39 (#14 A.Clary) PENALTY DUK Holding (#79 C.Van Lynn) 10 yards from DUK35 to DUK25.	
2-12 3-15	DUK25 to DUK25. DUK25 #12 G.Holmberg pass complete to #21 M.Durant for 3 yards loss to the DUK22 (#6 N.Jackson; #19 O.Agunloye). DUK22 #12 G.Holmberg pass incomplete to #19 J.Bobo QB hurried by #7 N.Taylor.	
4-15	DUK22 #98 P.Wilson punt 42 yards to the UVA36 #4 B.Kemp return for 1 yard loss to the UVA35 (#19 J.Bobo; #23 L.Young IV). 4 plays, -5 yards, 01:24	
	a drive starts at 11:05	
2-5	JVA35 #26 D.Darrington rush for 5 yards gain to the UVA40 (#31 J.Blackwell). JVA40 #26 D.Darrington rush for 12 yards gain to the DUK48 (#23 L.Young IV; #31 J.Blackwell), 1ST DOWN.	R12
1-10 2-10	DUK48 #5 B.Armstrong pass incomplete to #4 B.Kemp. DUK48 PENALTY UVA False Start (#55 O.Oluwatimi) 5 yards from DUK48 to UVA47. NO PLAY.	
2-15	IVA47 #5 B.Armstrong pass complete to #0 J.Woods for 16 yards to the DUK37 (#32 J.Alexander), 1ST DOWN.	P13
1-10	DUK37 #5 B.Armstrong pass incomplete to #4 B.Kemp.	
	DUK37 #5 B.Armstrong pass complete to #3 D.Wicks for 13 yards to the DUK24 (#32 J.Alexander), 1ST DOWN. DUK24 #5 B.Armstrong pass complete to #99 K.Thompson for 17 yards to the DUK07 (#32 J.Alexander), 1ST DOWN.	P14 P15
1-10 1-G	DUK07 #5 B.Armstrong pass complete to #9 K. Monds broken up by #17 D.Johnson.	1 13
2-G	DUK07 #5 B.Armstrong pass incomplete to #3 D.Wicks.	
3-G	DUK07 #5 B.Armstrong rush for 7 yards gain to the DUK00 TOUCHDOWN, clock 07:52. DUK03 #53 B.Farrell kick attempt good.	
	Duke 0, Virginia 24.	
	10 plays, 65 yards, 03:13	
Duke	#53 B.Farrell kickoff 65 yards to the DUK00, Touchback. Irive starts at 07:52	
	DUK25 #12 G.Holmberg pass complete to #21 M.Durant for 7 yards to the DUK32 (#33 W.Weeks), out of bounds.	
2-3	DUK32 #21 M.Durant rush for 1 yard gain to the DUK33 (#94 A.Faumui).	
	DUK33 #21 M.Durant rush for 3 yards gain to the DUK36 (#33 W.Weeks), 1ST DOWN.	R5
	DUK36 #12 G.Holmberg pass incomplete to #19 J.Bobo. DUK36 #12 G.Holmberg pass intercepted by #2 D.Cross at UVA32, End Of Play.	
2 10	5 plays, 11 yards, 01:42	
	a drive starts at 06:10	
	JVA32 #5 B.Armstrong pass complete to #4 B.Kemp for 4 yards to the UVA36 (#42 S.Heyward; #16 J.Stinson).	P16
	IVA36 #5 B.Armstrong pass complete to #2 R.Henry for 25 yards to the DUK39 (#23 L.Young IV), out of bounds, 1ST DOWN. DUK39 #5 B.Armstrong pass incomplete to #3 D.Wicks.	FIG
2-10	DUK39 #5 B.Armstrong pass complete to #0 J.Woods for 11 yards to the DUK28 (#29 N.Thompson), out of bounds, 1ST DOWN.	P17
1-10	DUK28 #5 B.Armstrong sacked for loss of 8 yards to the DUK36 (#90 D.Carter), fumble by #5 B.Armstrong recovered by UVA #85 G.Misch at DUK36, End Of Play.	
	DUK36 #5 B.Armstrong pass complete to #4 B.Kemp for 5 yards to the DUK31 (#29 N.Thompson). DUK31 #5 B.Armstrong pass complete to #3 D.Wicks for 15 yards to the DUK16 fumbled by #3 D.Wicks at DUK16 forced by #38	P18
J-13	D.Long recovered by UVA #3 D.Wicks at DUK16, End Of Play, 1ST DOWN. (02:52) Timeout by UVA.	110
1-10	OUK16 #5 B.Armstrong pass incomplete to #4 B.Kemp. The previous play is under review. The ruling on the field has been overturned. The pass was incomplete (OVERTURNED PLAY: #5 B.Armstrong pass complete to #4 B.Kemp for 4 yards loss to the DUK20 (#23 L.Young IV)).	
2-10	DUK16 #5 B.Armstrong pass incomplete to #99 K.Thompson.	
	DUK16 #5 B.Armstrong pass incomplete to #99 K.Thompson QB hurried by #90 D.Carter.	
4-10	DUK16 #53 B.Farrell field goal attempt from 34 yards GOOD, clock 02:04. Duke 0, Virginia 27.	1
<u> </u>	11 plays, 52 yards, 04:06	,
	#53 B.Farrell kickoff 65 yards to the DUK00, Touchback.	

Duke drive starts at 02:04

- 1-10 DUK25 #12 G.Holmberg pass complete to #21 M.Durant for 5 yards to the DUK30 (#13 H.Stewart).
 - (01:59) Timeout by DUK.
- 2-5 DUK30 #12 G.Holmberg pass complete to #81 N.Dalmolin for 4 yards to the DUK34 (#1 N.Grant; #33 W.Weeks).
- (01:42) Timeout by DUK.
- 3-1 DUK34 #21 M.Durant rush for 0 yards to the DUK34 (#6 N.Jackson; #94 A.Faumui).

(01:33) Timeout by UVA.

- (01:33) Timeout by DUK.
- 4-1 DUK34 #12 G.Holmberg rush for 2 yards gain to the DUK36 (#6 N.Jackson), 1ST DOWN.
- 1-10 DUK36 #12 G.Holmberg pass incomplete to #19 J.Bobo broken up by #8 D.Bratton.



2-10	DUK36	#12 G.Holmberg pass incomplete to #6 E.Pancol.	
3-10	DUK36	#12 G.Holmberg pass complete to #6 E.Pancol for 13 yards to the DUK49 (#1 N.Grant), 1ST DOWN.	P7
1-10	DUK49	#12 G.Holmberg pass intercepted by #29 J.Blount at UVA35 #29 J.Blount return 14 yards to the UVA49 (#50	
		J.Wohlabaugh).	
		8 plays. 24 yards. 01:14	
Virair	nia drive	starts at 00:50	

		#5 B.Armstrong pass incomplete to #99 K.Thompson.	
2-10	UVA49	#5 B.Armstrong pass complete to #3 D.Wicks for 21 yards to the DUK30 (#17 D.Johnson), out of bounds, 1ST DOWN.	P19
		#5 B.Armstrong pass incomplete to #99 K.Thompson broken up by #16 J.Stinson.	
2-10	DUK30	#5 B.Armstrong rush for 10 yards gain to the DUK20 (#42 S.Heyward), 1ST DOWN.	R20
		(00:23) Timeout by UVA.	
1-10	DUK20	#5 B.Armstrong pass incomplete to #0 J.Woods.	
2-10	DUK20	#5 B.Armstrong pass complete to #0 J.Woods for 13 yards to the DUK07 (#32 J.Alexander), 1ST DOWN.	P21
		#5 B.Armstrong pass incomplete, Spike.	
2-G	DUK07	#5 B.Armstrong pass complete to #0 J.Woods for 7 yards to the DUK00 TOUCHDOWN, clock 00:05.	
	DUK03	#53 B.Farrell kick attempt good.	

Duke 0, Virginia 34.

8 plays, 51 yards, 00:45

#53 B.Farrell kickoff 35 yards to the DUK30 #41 G.Anderson return 8 yards to the DUK38 (#47 T.Harrison) PENALTY UVA Offside 5 yards from DUK38 to DUK43.

Duke drive starts at 00:01

1-10 DUK43 #12 G.Holmberg pass incomplete to #19 J.Bobo broken up by #8 D.Bratton.

1 plays, 0 yards, 00:01

	Time 1st Downs							rsions			
Summary	Score	Poss	R	Р	X	Т	3rd	4td	Rushing	Passing	Penalties
Duke	0	04:25	2	1	0	3	2-4	1-1	6-14	5-12-2-26	2-25
Virginia	24	10:35	2	10	1	13	2-4	0-0	8-25	13-26-0-185	2-10





SECOND QUARTER								DUK UVA				
Score								0 24				
FIRST DOWNS								3 13				
RUSHES-YARDS (N	ET)							6-14 8-25				
PASSING YDS (NET	Γ)							26 185				
Passes Cmp-Att-Int								5-12-2 13-26-0				
TOTAL OFFENSE P	LAYS-YA	ARDS						18-40 34-210				
Fumble Returns-Yard	ls							0-0 0-0				
Punt Returns-Yards							0-0 11					
Kickoff Returns-Yard	s							2-30 0-0				
Interception Returns-	Yards							0-0 2-14				
Punts (Number-Avg)								1-42.0 0-0.0				
Fumbles-Lost								0-0 2-0				
Penalties-Yards								2-25 2-10				
Possession Time								04:25 10:35				
Third-Down Conversi	ons							2 of 4 2 of 4				
Fourth-Down Convers	sions							1 of 1 0 of 0				
Red-Zone Scores-Ch	ances							0-0 3-3				
		DUI	KE					VIRGINIA				
Rushing	No.	Gain	Loss	Net	TD	Lg	Avg	Rushing No. Gain Loss Net TD Lo	Avg			
Mataeo Durant	5	12	0	12	0	8	2.4	Devin Darrington 2 17 0 17 0 12	8.5			
Gunnar Holmberg	1	2	0	2	0	2	2.0	Brennan Armstrong 4 17 11 6 1 10	1.5			
								Wayne Taulapapa 1 1 0 1 0 1	1.0			
								Keytaon Thompson 1 1 0 1 1 1	1.0			
Passing	C-A	\-l	Yds	TD	Long	J	Sack	Passing C-A-I Yds TD Long	Sack			
Gunnar Holmberg	5-12	2-2	26	0	13		0	Brennan Armstrong 13-25-0 185 1 25	2			
								TEAM 0-1-0 0 0 0	0			
Receiving	TAR	No.	Yards	S YA	C .	ΓD	Long	Receiving TAR No. Yards YAC TD	Long			
Mataeo Durant	3	3	9	6	;	0	7	Jelani Woods 6 4 47 8 1	16			
Eli Pancol	2	1	13	4		0	13	Dontayvion Wicks 5 3 49 6 0	21			
Nicky Dalmolin	1	1	4	C)	0	4	Keytaon Thompson 6 2 36 23 0				
Jake Bobo	4	0	0	C)	0	0	0 Billy Kemp 5 2 9 7 0				
Punting	No.	Yds	Avg	Lor	ng	In20	ТВ	Punting No. Yds Avg Long In20	ТВ			

0

Long

Kick Returns	No.	Yards	TD	Long				
Jaylen Stinson	1	22	0	22				
Grissim Anderson	1	8	0	8				
Tackles	UA-A	Total	Sacks	TFL				
Jalen Alexander	4-0	4	0.0	0.0				
Lummie Young IV	2-2	4	0.0	0.0				
Josh Blackwell	2-1	3	0.0	0.0				
Nate Thompson	2-0	2	0.0	0.0				
Qtr Time Scoring Play								

42

No.

42.0

Yards

42

TD

Porter Wilson

Punt Returns

Dontayvion Wicks	5	3	49	6	0	21
Keytaon Thompson	6	2	36	23	0	19
Billy Kemp	5	2	9	7	0	5
Punting	No.	Yds	Avg	Long	In20	ТВ
Punt Returns	No.	,	Yards	TD	L	ong
Punt Returns Billy Kemp	No.	,	Yards -1	TD	L	ong 0

Grissim Anderson	1	8	0	8					
Tackles	UA-A	Total	Sacks	TFL	Tackles	UA-A	Total	Sacks	TFL
Jalen Alexander	4-0	4	0.0	0.0	Nick Jackson	1-2	3	0.0	0.5
Lummie Young IV	2-2	4	0.0	0.0	West Weeks	2-1	3	0.0	0.0
Josh Blackwell	2-1	3	0.0	0.0	Aaron Faumui	1-1	2	0.0	0.0
Nate Thompson	2-0	2	0.0	0.0	Nick Grant	1-1	2	0.0	0.0
Qtr Time Scorin	ng Play								V-H
2nd 12:29 UVA -	#99 K.Thompson	1 yd rush (#5	3 B.Farrell kic	k), 8-68, 03:	11				0-7
2nd 07:52 UVA - #5 B.Armstrong 7 yd rush (#53 B.Farrell kick), 10-65, 03:13									0-14
2nd 02:04 UVA - #53 B.Farrell 34 yd FG, 11-52, 04:06									0-17
2nd 00:05 UVA - #0 J.Woods 7 yd pass from #5 B.Armstrong (#53 B.Farrell kick), 8-51, 00:45									0-24



P9

P10

P11

R12

P24

P25

R₂₆

3rd Quarter

#53 B.Farrell kickoff 65 yards to the DUK00, Touchback.

Duke drive starts at 15:00

- 1-10 DUK25 #12 G.Holmberg pass complete to #19 J.Bobo for 5 yards to the DUK30 (#1 N.Grant).
- DUK30 #21 M.Durant rush for 1 yard gain to the DUK31 (#6 N.Jackson).
- DUK31 #12 G.Holmberg pass complete to #3 D.Harding Jr. for 4 yards to the DUK35 (#8 D.Bratton; #28 J.Ahern), 1ST DOWN. **P8**
- 1-10 DUK35 #21 M.Durant rush for 1 yard loss to the DUK34 (#6 N.Jackson; #29 J.Blount).
- DUK34 #22 J.Coleman rush for 2 yards gain to the DUK36 (#6 N.Jackson; #90 J.Carter). 2-11
- 3-9 DUK36 #12 G.Holmberg pass incomplete to #3 D.Harding Jr..
- DUK36 #98 P. Wilson punt 52 yards to the UVA12 fair catch by #4 B.Kemp at UVA12. 4-9

6 plays, 11 yards, 02:51

Virginia drive starts at 12:09

- 1-10 UVA12 #5 B.Armstrong pass incomplete to #32 R.Walker Jr..
- 2-10 UVA12 #5 B.Armstrong pass incomplete to #3 D.Wicks, 1ST DOWN, PENALTY DUK Pass Interference (#39 J.Lewis) 11 yard from X22 UVA12 to UVA23, 1ST DOWN. NO PLAY.
- 1-10 UVA23 #32 R.Walker Jr. rush for 6 yards gain to the UVA29 (#23 L.Young IV; #32 J.Alexander).
- UVA29 #5 B.Armstrong pass incomplete to #0 J.Woods. 2-4
- 3-4
- UVA29 #5 B.Armstrong pass incomplete to #98 J.Rodriguez broken up by #32 J.Alexander. UVA29 #16 J.Finn punt 52 yards to the DUK19 #89 S.Boylan return 2 yards to the DUK21 (#30 J.Jackson).

4 plays, 17 yards, 01:01

Duke drive starts at 11:08

- 1-10 DUK21 #12 G.Holmberg pass complete to #21 M.Durant for 7 yards loss to the DUK14 (#6 N.Jackson).
- 2-17 DUK14 #12 G.Holmberg pass complete to #81 N.Dalmolin for 10 yards to the DUK24 (#1 N.Grant), out of bounds.
- 3-7 DUK24 #12 G.Holmberg sacked for loss of 6 yards to the DUK18 (#6 N.Jackson).
- 4-13 DUK18 #98 P.Wilson punt 45 yards to the UVA37 #4 B.Kemp return 0 yards to the UVA37 (#39 J.Lewis).

3 plays, -3 yards, 02:02

Virginia drive starts at 09:06

- 1-10 UVA37 #5 B.Armstrong pass complete to #99 K.Thompson for 11 yards to the UVA48 (#17 D.Johnson), out of bounds, 1ST DOWN. P23
- 1-10 UVA48 #99 K.Thompson rush for 0 yards to the UVA48 (#35 D.Mausi).
- 2-10 UVA48 #5 B.Armstrong pass complete to #17 D.Starling for 7 yards to the DUK45 (#31 J.Blackwell).
- 3-3 DUK45 #5 B.Armstrong rush for 1 yard loss to the DUK46 (#59 M.Reese).
- DUK46 PENALTY UVA UNS: Unsportsmanlike Conduct offsetting DUK UNS: Unsportsmanlike Conduct offsetting. NO PLAY. 4-4
- DUK46 #16 J.Finn punt 46 yards to the DUK00, Touchback.

4 plays, 17 yards, 02:19

Duke drive starts at 06:47

- 1-10 DUK20 #12 G.Holmberg pass complete to #88 J.Marwede for 8 yards to the DUK28 (#2 D.Cross; #4 E.Brown).
- 2-2 DUK28 #12 G.Holmberg pass complete to #5 J.Calhoun for 6 yards to the DUK34 (#2 D.Cross), 1ST DOWN.
- 1-10 DUK34 #12 G.Holmberg pass incomplete to #88 J.Marwede.
- 2-10 DUK34 #12 G.Holmberg pass complete to #5 J.Calhoun for 10 yards to the DUK44, out of bounds, 1ST DOWN.
- 1-10 DUK44 #21 M.Durant rush for 3 yards gain to the DUK47 (#13 H.Stewart).
- DUK47 #12 G.Holmberg pass complete to #1 J.Robertson for 18 yards to the UVA35 (#9 C.King), 1ST DOWN. 2-7
- 1-10 UVA35 #21 M.Durant rush for 11 yards gain to the UVA24 (#14 A.Clary), 1ST DOWN.
- 1-10 UVA24 #12 G.Holmberg pass complete to #1 J.Robertson for 5 yards to the UVA19 (#7 N.Taylor; #14 A.Clary).
- UVA19 #21 M.Durant rush for 1 yard gain to the UVA18 (#7 N.Taylor). 2-5
- UVA18 #12 G.Holmberg rush for 1 yard loss to the UVA19 (#6 N.Jackson). 3-4
- UVA19 #12 G.Holmberg pass incomplete to #82 C.Finney broken up by #7 N.Taylor. 4-5

11 plays, 61 yards, 03:40

- Virginia drive starts at 03:07 1-10 UVA19 #5 B.Armstrong pass complete to #4 B.Kemp for 23 yards to the UVA42 (#16 J.Stinson), out of bounds, 1ST DOWN.
- 1-10 UVA42 #5 B.Armstrong pass complete to #4 B.Kemp for 5 yards to the UVA47 (#16 J.Stinson) PENALTY UVA Illegal Formation 5 yards from UVA42 to UVA37. NO PLAY.
- 1-15 UVA37 PENALTY UVA False Start (#2 R.Henry) 5 yards from UVA37 to UVA32. NO PLAY.
- 1-20 UVA32 #5 B.Armstrong pass incomplete to #2 R.Henry.
- 2-20 UVA32 #5 B.Armstrong pass complete to #3 D.Wicks for 27 yards to the DUK41 (#23 L.Young IV), out of bounds, 1ST DOWN.
- 1-10 DUK41 #5 B.Armstrong pass incomplete QB hurried by #59 M.Reese.
- 2-10 DUK41 #26 D.Darrington rush for 34 yards gain to the DUK07 (#29 N.Thompson), 1ST DOWN.
- DUK07 #26 D.Darrington rush for 7 yards gain to the DUK00 TOUCHDOWN, clock 00:11.
 - DUK03 #53 B.Farrell kick attempt good.

Duke 0, Virginia 41.


6 plays, 81 yards, 02:56 #53 B.Farrell kickoff 65 yards to the DUK00, Touchback.

Duke drive starts at 00:11

1-10 DUK25 #21 M.Durant rush for 3 yards gain to the DUK28 (#14 A.Clary; #20 J.Sanker).

Time 1st Downs							Conve	ersions			
Summary	Score	Poss	R	Р	X	Т	3rd	4td	Rushing	Passing	Penalties
Duke	0	08:44	1	4	0	5	1-4	0-1	9-13	9-12-0-59	1-11
Virginia	7	06:16	1	3	1	5	0-2	0-0	5-46	4-9-0-68	2-10





0-7



THIRD QUARTER	DUK	UVA
Score	0	7
FIRST DOWNS	5	5
RUSHES-YARDS (NET)	9-13	5-46
PASSING YDS (NET)	59	68
Passes Cmp-Att-Int	9-12-0	4-9-0
TOTAL OFFENSE PLAYS-YARDS	21-72	14-114
Fumble Returns-Yards	0-0	0-0
Punt Returns-Yards	1-2	1-0
Kickoff Returns-Yards	0-0	0-0
Interception Returns-Yards	0-0	0-0
Punts (Number-Avg)	2-48.5	2-49.0
Fumbles-Lost	0-0	0-0
Penalties-Yards	1-11	2-10
Possession Time	08:44	06:16
Third-Down Conversions	1 of 4	0 of 2
Fourth-Down Conversions	0 of 1	0 of 0
Red-Zone Scores-Chances	0-1	1-1

Third-Down Conversion	ns							1 (of 4			0 of 2				
Fourth-Down Conversi	ions							0 (of 1				0 of ()		
Red-Zone Scores-Cha	ınces							0)-1			1-1				
		DU	KE							VIRG	INIA					
Rushing	No.	Gain	Loss	Net	TD	Lg	Avg	Rushing	No.	Gain	Loss	Net	TD	Lg	Avg	
Mataeo Durant	6	19	1	18	0	11	3.0	Devin Darrington	2	41	0	41	1	34	20.5	
Jaylen Coleman	1	2	0	2	0	2	2.0	Ronnie Walker Jr.	1	6	0	6	0	6	6.0	
Gunnar Holmberg 2 0 7 -7 0 0 -3.5		Keytaon Thompson	1	0	0	0	0	0	0.0							
								Brennan Armstrong	1	0	1	-1	0	0	-1.0	
Passing	C-A-	I	Yds	TD	Long	J	Sack	Passing	C-A-I	١	/ds ·	ΤD	Long	3	Sack	
Gunnar Holmberg	9-12-	0	59	0	18		1	Brennan Armstrong	4-9-0		68	0	27		0	
Receiving	TAR	No.	Yards	s YA	AC 1	ΓD	Long	Receiving	TAR	No.	Yards	YA	C	TD	Long	
Jontavis Robertson	2	2	23	1	0	0	18	Dontayvion Wicks	1	1	27	1		0	27	
Jalon Calhoun	2	2	16	2	2	0	10	Billy Kemp	1	1	23	1	7	0	23	
Nicky Dalmolin	1	1	10	4	4	0	10	Keytaon Thompson	1	1	11	7	7	0	11	
Jake Marwede	2	1	8	3	3	0	8	Demick Starling	1	1	7	()	0	7	
Punting	No.	Yds	Avg	Lor	ng	In20	ТВ	Punting	No.	Yds	Avg	Lor	ng	In20	ТВ	
Porter Wilson	2	97	48.5	52	2	1	0	Jacob Finn	2	98	49.0	52	2	0	1	
Punt Returns	No.		Yards		TD	L	ong.	Punt Returns	No.		Yards		TD	L	ong	
Scott Boylan	1		2		0		2	Billy Kemp	1		0		0		0	
Kick Returns	No.		Yards		TD	L	ong.	Kick Returns	No.		Yards		TD	L	ong	
Tackles	UA-	A	Total	;	Sacks		TFL	Tackles	UA-	A	Total	;	Sacks		TFL	
Lummie Young IV	1-1		2		0.0		0.0	Nick Jackson	4-2		6 1.0			3.5		
Da'Quan Johnson	1-0		1		0.0		0.0	Antonio Clary	1-2		3		0.0		0.0	
Dorian Mausi 1-0 1 0.0 0.0		De'Vante Cross	1-1		2		0.0		0.0							
Jalen Alexander	0-1		1		0.0		0.0	Nick Grant	2-0		2		0.0		0.0	
Qtr Time Scoring																

3rd 00:11 UVA - #26 D.Darrington 7 yd rush (#53 B.Farrell kick), 6-81, 02:56



4th Quarter

DUK28 #10 R.Leonard pass complete to #5 J.Calhoun for 19 yards to the DUK47 fumbled by #5 J.Calhoun at DUK45 forced by #28 2-7 J.Ahern recovered by UVA #14 A.Clary at DUK47, End Of Play.

2 plays, 22 yards, 00:22

Virginia drive starts at 14:49

- 1-10 DUK47 #16 J.Woolfolk rush for 14 yards gain to the DUK33 (#23 L.Young IV), 1ST DOWN. R27 R28
- 1-10 DUK33 #16 J.Woolfolk rush for 12 yards gain to the DUK21 (#17 D.Johnson), 1ST DOWN.
- 1-10 DUK21 #16 J.Woolfolk pass incomplete to #86 M.Fields, 1ST DOWN, PENALTY DUK Pass Interference (#32 J.Alexander) 15 yards X29 from DUK21 to DUK06, 1ST DOWN. NO PLAY.
- 1-G DUK06 #16 J.Woolfolk rush for 4 yards gain to the DUK02 (#39 J.Lewis; #17 D.Johnson).
- DUK02 #32 R.Walker Jr. rush for 2 yards gain to the DUK00 TOUCHDOWN, clock 12:57. 2-G
 - DUK03 #53 B.Farrell kick attempt good.

Duke 0, Virginia 48.

4 plays, 47 yards, 01:52

7 plays, 16 yards, 03:23

3 plays, 2 yards, 01:33

Duke drive starts at 12:57

- 1-10 DUK25 #10 R.Leonard pass complete to #1 J.Robertson for 1 yard to the DUK26 (#20 J.Sanker).
- DUK26 #10 R.Leonard pass complete to #19 J.Bobo for 7 yards to the DUK33 (#8 D.Bratton).
- DUK33 #47 N.Kyei-Donkor rush for 1 yard gain to the DUK34 (#27 L.Long; #76 J.Redmond).
- DUK34 #10 R.Leonard rush for 1 yard gain to the DUK35 (#4 E.Brown), 1ST DOWN. 4-1

#53 B.Farrell kickoff 65 yards to the DUK00, Touchback.

- 1-10 DUK35 #10 R.Leonard rush for 3 yards gain to the DUK38 (#4 E.Brown), out of bounds. DUK38 #47 N.Kyei-Donkor rush for 2 yards gain to the DUK40 (#33 W.Weeks; #13 H.Stewart). 2-7
- DUK40 #10 R.Leonard rush for 1 yard gain to the DUK41 (#33 W.Weeks). 3-5
- DUK41 #98 P.Wilson punt 48 yards to the UVA11 fair catch by #14 A.Clary at UVA11.

Virginia drive starts at 09:34

- 1-10 UVA11 #26 D.Darrington rush for 2 yards gain to the UVA13 (#97 C.Oppan; #74 M.Larbie).
- UVA13 #11 I.Armstead rush for 7 yards loss to the UVA06 (#40 R.Smith).
- 3-15 UVA06 #11 I.Armstead rush for 7 yards gain to the UVA13 (#34 S.Stevens), out of bounds PENALTY UVA Holding declined.
- UVA13 #16 J.Finn punt 57 yards to the DUK30 #89 S.Boylan return 3 yards to the DUK33 (#15 P.Jones; #57 T.Finkelston).

Duke drive starts at 08:01

- 1-10 DUK33 #10 R.Leonard pass complete to #6 E.Pancol for 6 yards to the DUK39 (#13 H.Stewart).
- DUK39 #10 R.Leonard pass complete to #24 J.Garner for 15 yards to the UVA46 (#20 J.Sanker), 1ST DOWN. 1-10 UVA46 #10 R.Leonard pass incomplete to #81 N.Dalmolin.

P14

P15

R₁₆

R17

P18

R13

- 2-10 UVA46 #10 R.Leonard pass complete to #81 N.Dalmolin for 10 yards to the UVA36 (#4 E.Brown), 1ST DOWN.
- 1-10 UVA36 #10 R.Leonard rush for 3 yards gain to the UVA33 (#4 E.Brown).
- 2-7 UVA33 #10 R.Leonard pass incomplete to #18 M.Bowen-Sims.
- 3-7 UVA33 #10 R.Leonard pass incomplete to #6 E.Pancol.
- 4-7 UVA33 #10 R.Leonard pass incomplete to #6 E.Pancol.

8 plays, 34 yards, 01:54

- Virginia drive starts at 06:07 1-10 UVA33 #98 J.Rodriguez rush for 1 yard gain to the UVA34 (#45 C.Campbell; #30 B.Johnson).
- UVA34 #16 J.Woolfolk rush for 5 yards gain to the UVA39 (#11 I.Fisher-Smith), out of bounds. 3-4 UVA39 #98 J.Rodriguez rush for 4 yards gain to the UVA43 fumbled by #98 J.Rodriguez at UVA45 forced by #45 C.Campbell recovered by DUK #30 B.Johnson at UVA43, End Of Play.
 - 3 plays, 10 yards, 01:19

Duke drive starts at 04:48

2-9

- 1-10 UVA43 #10 R.Leonard pass complete to #18 M.Bowen-Sims for 9 yards to the UVA34 (#22 E.Gaines; #41 D.Perry).
- UVA34 #20 J.Moore rush for 5 yards gain to the UVA29 (#19 O.Agunloye), 1ST DOWN.
- 1-10 UVA29 #20 J.Moore rush for 3 yards gain to the UVA26 (#13 H.Stewart; #30 J.Jackson)
- UVA26 #10 R.Leonard rush for 10 yards gain to the UVA16 (#47 T.Harrison), 1ST DOWN. 2-7
- 1-10 UVA16 #20 J.Moore rush for 1 yard gain to the UVA15 (#13 H.Stewart; #30 J.Jackson). 2-9
- UVA15 #10 R.Leonard pass complete to #24 J.Garner for 14 yards to the UVA01 (#25 J.White; #22 E.Gaines), 1ST DOWN. (02:28) Timeout by UVA.
- UVA01 #20 J.Moore rush for 0 yards to the UVA01 (#25 J.White).
- 2-G UVA01 #10 R.Leonard rush for 0 yards to the UVA01 fumbled by #10 R.Leonard at UVA01 recovered by UVA #47 T.Harrison at UVA01, End Of Play.

8 plays, 42 yards, 03:05

Virginia drive starts at 01:43

- 1-10 UVA01 #11 I.Armstead rush for 0 yards to the UVA01 (#92 A.Peebles).
- 2-10 UVA01 #16 J.Woolfolk rush for 3 yards gain to the UVA04 (#91 A.Craig).
- UVA04 Kneel down by Virginia at UVA03 for loss of 1 yard.

3 plays, 2 yards, 01:43

Time 1st					owns		Conve	ersions			
Summary	Score	Poss	R	Р	Χ	Т	3rd	4td	Rushing	Passing	Penalties
Duke	0	08:33	3	3	0	6	0-3	1-2	12-30	8-12-0-81	1-15
Virginia	7	06:27	2	0	1	3	0-3	0-0	13-46	0-0-0-0	0-0







FOURTH QUARTER DUK UVA Score 0 FIRST DOWNS 6 3 **RUSHES-YARDS (NET)** 12-30 13-46 PASSING YDS (NET) 81 0 Passes Cmp-Att-Int 8-12-0 0-0-0 **TOTAL OFFENSE PLAYS-YARDS** 24-111 13-46 Fumble Returns-Yards 0-0 0-0 Punt Returns-Yards 1-3 0-0 Kickoff Returns-Yards 0-0 0-0 Interception Returns-Yards 0-0 0-0 Punts (Number-Avg) 1-48.0 1-57.0 3-2 Fumbles-Lost 1-1 Penalties-Yards 1-15 0-0 Possession Time 08:33 06:27 Third-Down Conversions 0 of 3 0 of 3 Fourth-Down Conversions 1 of 2 0 of 0 Red-Zone Scores-Chances 0-1 1-1 VIDCINIA DIIVE

DUKE													
Rushing	No.	Gain	Loss	Net	TD	Lg	Avg						
Riley Leonard	6	18	0	18	0	10	3.0						
Jaquez Moore	4	9	0	9	0	5	2.2						
Nate Kyei-Donkor	2	3	0	3	0	2	1.5						

Passing	C-A-	I	Yds	TD	Long	Sack
Riley Leonard	8-12-	0	81	0	19	0
Receiving	TAR	No.	Yards	S YAC	TD	Long
Jarett Garner	2	2	29	1	0	15
Jalon Calhoun	1	1	19	6	0	19
Nicky Dalmolin	2	1	10	5	0	10
Malik Bowen-Sims	2	1	9	1	0	9
Punting	No.	Yds	Avg	g Long In		ТВ
Porter Wilson	1	48	48.0	48	1	0
Punt Returns	No.		Yards	TC)	Long
Scott Boylan	1		3	0		3
Kick Returns	No.		Yards	TC) [Long
Tackles	UA-	Δ	Total	Sa	cks	TFL

Scott Boylan	1	3	0	3
Kick Returns	No.	Yards	TD	Long
Tackles	UA-A	Total	Sacks	TFL
Colby Campbell	1-1	2	0.0	0.0
Da'Quan Johnson	1-1	2	0.0	0.0
Aeneas Peebles	1-0	1	0.0	0.0
Ahmad Craig	1-0	1	0.0	0.0
Qtr Time Scoring PI	ay			

VIRGINIA									
Rushing	No.	Gain	Loss	Net	TD	Lg	Avg		
Jay Woolfolk	5	38	0	38	0	14	7.6		
Jacob Rodriguez	2	5	0	5	0	4	2.5		
Ronnie Walker Jr.	1	2	0	2	1	2	2.0		
Devin Darrington	1	2	0	2	0	2	2.0		
Passing	C-A-	·I Y	'ds	TD	Long		Sack		

Receiving	TAR	No.	Yards	YAC	TD	Long

Punting	No.	Yds	Avg	Long	In20	ТВ
Jacob Finn	1	57	57.0	57	0	0
Punt Returns	No		Varde	TD	1.0	na

Kick Returns	No.	Yards	TD	Long
Tackles	UA-A	Total	Sacks	TFL
Elliott Brown	4-0	4	0.0	0.0
Hunter Stewart	1-3	4	0.0	0.0
Elijah Gaines	0-2	2	0.0	0.0
James Jackson	0-2	2	0.0	0.0
				V-H

 $4 th \quad 12:57 \quad UVA - \#32 \; R.Walker \; Jr. \; 2 \; yd \; rush \; (\#53 \; B.Farrell \; kick), \; 4-47, \; 01:52$





SCORE BY QUARTERS

Team	1st	2nd	3rd	4th	Total
Georgia Tech	13	3	8	16	40
Virginia	7	17	17	7	48

SCORING SUMMARY

Qtr	Time	Scoring Play	V-H
1st	13:20	GT - #2 K.McGowan 36 yd pass from #10 J.Sims (#42 B.Cimaglia kick), 5-75, 01:40	7-0
1st	06:28	GT - #4 D.Smith 3 yd rush (#42 B.Cimaglia kick blocked), 12-79, 05:05	13-0
1st	02:53	UVA - #4 B.Kemp 1 yd pass from #5 B.Armstrong (#53 B.Farrell kick), 9-75, 03:35	13-7
2nd	12:54	GT - #42 B.Cimaglia 26 yd FG, 13-66, 04:59	16-7
2nd	09:51	UVA - #3 D.Wicks 13 yd pass from #5 B.Armstrong (#53 B.Farrell kick), 7-83, 03:03	16-14
2nd	06:36	UVA - #3 D.Wicks 77 yd pass from #5 B.Armstrong (#53 B.Farrell kick), 3-82, 00:48	16-21
2nd	01:23	UVA - #53 B.Farrell 24 yd FG, 7-47, 02:36	16-24
3rd	09:41	UVA - #53 B.Farrell 26 yd FG, 11-67, 05:19	16-27
3rd	09:00	GT - #1 J.Gibbs 71 yd rush (#9 A.Boyd pass from #10 J.Sims), 2-75, 00:41	24-27
3rd	05:13	UVA - #5 B.Armstrong 4 yd rush (#53 B.Farrell kick), 8-75, 03:47	24-34
3rd	00:01	UVA - #5 B.Armstrong 14 yd rush (#53 B.Farrell kick), 8-77, 03:40	24-41
4th	08:59	GT - #42 B.Cimaglia 34 yd FG, 8-48, 03:27	27-41
4th	03:50	UVA - #2 R.Henry 20 yd pass from #5 B.Armstrong (#53 B.Farrell kick), 9-96, 05:09	27-48
4th	01:16	GT - #5 K.Norris 37 yd pass from #10 J.Sims (#42 B.Cimaglia kick), 8-75, 02:34	34-48
4th	00:22	GT - #2 K.McGowan 5 yd pass from #10 J.Sims (#10 J.Sims pass from #18 P.Harris failed), 5-51, 00:54	40-48

TIME DETAILS

Kickoff time: 07:35 PM End of Game: 11:05 PM Total elapsed: 03:29

OFFICIALS

Referee: Jeff Heaser Umpire: Mike Morton Linesman: Arthur Hardin Line judge: Peter Beratta Back judge: Jacques Hooper Field judge: Kip Johnson Side judge: Jerry Hocker Center judge: Jon Baden Replay Official: Keith Roden

WEATHER

Weather: Sunny



FULL GAME	GT	UVA
FIRST DOWNS	28	32
Rushing	11	14
Passing	15	17
Penalty	2	1
NET YARDS RUSHING	270	240
Rushing Attempts	34	30
Average Per Rush	7.9	8.0
Rushing Touchdowns	2	2
Yards Gained Rushing	278	256
Yards Lost Rushing	8	16
NET YARDS PASSING	300	396
Completions-Attempts-Int	27-44-1	29-43-0
Average Per Attempt	6.8	9.2
Average Per Completion	11.1	13.7
Passing Touchdowns	3	4
TOTAL OFFENSE YARDS	570	636
Total offense plays	78	73
Average Gain Per Play	7.3	8.7
Fumbles: Number-Lost	0-0	0-0
Penalties: Number-Yards	3-35	4-38
PUNTS-YARDS	4-152	2-97
Average Yards Per Punt	38.0	48.5
Net Yards Per Punt	38	45.5
Inside 20	1	0
50+ Yards	1	1
Touchbacks	0	0
Fair catch	3	0
KICKOFF-YARDS	6-384	9-585
Average Yards Per Kickoff	64.0	65.0
Net Yards Per Kickoff	44.8	40
Touchbacks	3	9
Fair Catch Yards	24	0
Punt returns: Number-Yards-TD	2-6-0	0-0-0
Average Per Return	3.0	0.0
Kickoff returns: Number-Yds-TD	0-0-0	1-26-0
Average Per Return	0.0	26.0
Interceptions: Number-Yds-TD	0-0-0	1-13-0
Fumble Returns: Number-Yds-TD	0-0-0	0-0-0
Miscellaneous Yards	0	0
Possession Time	28:05	31:55
1st Quarter	09:38	05:22
2nd Quarter	07:49	07:11
3rd Quarter	02:14	12:46
4th Quarter	08:24	06:36
Third-Down Conversions	6-13	7-11
Fourth-Down Conversions	1-1	0-0
Red-Zone Scores-Chances	4-4	7-7
Touchdowns	2-4	5-7
Field goals	2-4	2-7
Sacks By: Number-Yards	- · 1-14	1-7
PAT Kicks	2-3	6-6
Field Goals	2-2	2-2
Points off Turnover	0	7



FULL GAME

GEORGIA TECH

RUSHING			No.	G	ain	Loss	Net	TD) L	-g	Avg
Jahmyr Gibbs			13	1	33	1	132	1	-	71	10.2
Jeff Sims			10	7	72	7	65	0	3	38	6.5
Jordan Mason			8	5	58	0	58	0	2	21	7.2
Dontae Smith			3		5	0	15	1		9	5.0
	Total	s:	34	2	78	8	270	2	7	71	7.9
PASSING		·	С	-Α-	-1	Yds	TD	L	ong	,	Sack
Jeff Sims			27	-44	I-1	300	3		37		1
	Tota	als:	27	-44	l-1	300	3		37		1
RECEIVING			TA	R	No.	Yard	s Y	AC	TE)	ong
Kyric McGowan			12	2	7	86		15	2		36
Adonicas Sanders			7		6	79		19	0		25
Jahmyr Gibbs			4		4	24		44	0		16
Nate McCollum			6		3	29		14	0		14
Jordan Mason			3		2	24	24 2		0		17
Malachi Carter			3		2	12		2	0		7
Dylan Leonard			3		2	9		8	0		7
Kalani Norris			4		1	37		1	1		37
PeJe' Harris			2		0	0		0	0		0
	Tota	als:	44	ļ	27	300	1	24	3		37
PUNTING			No		Yds	Avg	Lo	ng	In	20	ТВ
David Shanahan			4		152	38.0) [53	-	1	0
	Tota	als:	4		152	38.0) (53	-	1	0
RETURNS		Pur	ıt			Kicko	ff		Inte	erce	ept
	No	Yds	s L	g	No	Yds	Lg	No	۱ ر	/ds	Lg
Azende Rey	2	6	4	1	0	0	0	0	T	0	0
Totals:	2	6	4	ļ	0	0	0	0		0	0

FIELD GOALS	Qtr	Tim	ıe	Dist	R	esult	
Brent Cimaglia	2nd	12:	54	26	G	OOD	
Brent Cimaglia	4th	08:	59	34	G	OOD	
KICKOFFS	No.	Yard	s	Avg TB 64.6 3		ОВ	
Gavin Stewart	5	323		64.6	3	0	
Jude Kelley	1	61		61.0	0	0	
ALL-PURPOSE	Rush	Rcv	KR	PR	IR	Total	
Jahmyr Gibbs	132	24	0	0	0	156	
Kyric McGowan	0	86	0	0	0	86	
Jordan Mason	58	24 0		0	0	82	
Adonicas Sanders	0	79	0	0	0	79	

FUMBLES Georgia Tech - None Virginia - None

RUSHING		No.	Gain	Loss	Net	TD	Lg	Avg
Brennan Armstrong		12	115	16	99	2	45	8.2
Keytaon Thompson	•		65	0	65	0	20	9.3
Wayne Taulapapa	•		54	0	54	0	15	6.8
Devin Darrington		3	22	0	22	0	14	7.3
	Totals:	30 256 C-A-I		16	240	2	45	8.0
PASSING		C-A-I		Yds	TD	Lor	ıg	Sack
Brennan Armstrong		29-43-0		396	4	77	7	1
	Totals:	29-43-0		396	4	77	'	1
RECEIVING		TAF	R No.	Yard	s Y	AC .	ΓD	Long
Keytaon Thompson		12	9	89	4	2	0	23
Billy Kemp		12	8	50	2	20	1	14
Dontayvion Wicks		11	6	168	8	0	2	77
Jelani Woods		3	3	63	3	6	0	24
Wayne Taulapapa		2 2		6	1	1	0	5
Ra'Shaun Henry		2	1	20	(0	1	20
Grant Misch			_	0	- 1 /)	0	0
CITALL MISSON		1	0	U	,	,	U	0

PUNTING			No.	Yds	Avg	Lo	ng	In20	ТВ
Jacob Finn			2	97	48.5	5	2	0	0
	Totals:			97	48.5	5	2	0	0
RETURNS		Pun	t Kickoff			l	nterce	pt	
	No	Yds	Lg	No	Yds	Lg	No	Yds	Lg
Billy Kemp	0	0	0	1	26	26	0	0	0
Joey Blount	0	0	0	0	0	0	1	13	13
Totals:	0	0	0	1	26	26	1	13	13
FIELD GOALS			Qtr	Т	ime	Di	st	Res	ult
Brendan Farrell			2nd	0	1:23	24	4	GO	DC
Brendan Farrell			3rd	0	9:41	26		GO	DC
KICKOFFS			No.	Ya	rds	Avg	<u> </u>	ТВ	ОВ
Brendan Farrell			9	58	35	65.0)	9	0

ALL-PURPOSE	Rush	Rcv	KR	PR	IR	Total
Dontayvion Wicks	0	168	0	0	0	168
Keytaon Thompson	65	89	0	0	0	154
Brennan Armstrong	99	0	0	0	0	99
Billy Kemp	0	50	26	0	0	76



FULL GAME GEORGIA TECH

#	Name	So	lo A	Ast	Total	Sacks-Yds	TFL-Yds	FF	FR-Yds	Int-Yds	BrUp	Blks	QBH
1	Juanyeh Thomas	5	i	3	8	0.0-0	0.0-0	0	0-0	0-0	1	0	0
13	Wesley Walker	ε	i	1	7	0.0-0	0.0-0	0	0-0	0-0	0	0	0
14	Jaylon King	3	}	4	7	0.0-0	0.0-0	0	0-0	0-0	1	0	0
25	Charlie Thomas	4		2	6	0.5-7	0.5-7	0	0-0	0-0	0	0	1
0	Djimon Brooks	4		2	6	0.0-0	1.0-2	0	0-0	0-0	0	0	0
4	Quez Jackson	1		5	6	0.0-0	0.0-0	0	0-0	0-0	0	0	0
2	Tariq Carpenter	3	}	2	5	0.0-0	0.0-0	0	0-0	0-0	0	0	0
10	Ayinde Eley	C)	5	5	0.0-0	0.0-0	0	0-0	0-0	0	0	0
16	Myles Sims	2)	0	2	0.0-0	0.0-0	0	0-0	0-0	0	0	0
3	Tre Swilling	1		1	2	0.0-0	0.0-0	0	0-0	0-0	1	0	0
27	Josh Robinson	1		1	2	0.0-0	0.0-0	0	0-0	0-0	0	0	0
32	Sylvain Yondjouen	1		1	2	0.0-0	0.0-0	0	0-0	0-0	1	0	0
15	Jared Ivey	C)	2	2	0.5-7	0.5-7	0	0-0	0-0	0	0	0
40	Trenilyas Tatum	1		0	1	0.0-0	0.0-0	0	0-0	0-0	0	0	0
8	Nate McCollum	1		0	1	0.0-0	0.0-0	0	0-0	0-0	0	0	0
20	Miles Brooks	1		0	1	0.0-0	0.0-0	0	0-0	0-0	0	0	0
22	Kaleb Edwards	1		0	1	0.0-0	0.0-0	0	0-0	0-0	0	0	0
88	Zeek Biggers	1		0	1	0.0-0	0.0-0	0	0-0	0-0	0	0	0
17	Demetrius Knight II	C)	1	1	0.0-0	0.0-0	0	0-0	0-0	0	0	0
11	Kevin Harris	C)	1	1	0.0-0	0.0-0	0	0-0	0-0	0	0	0
31	Kyle Kennard	C		1	1	0.0-0	0.0-0	0	0-0	0-0	0	0	0
8	Tobias Oliver	C	l	0	0	0.0-0	0.0-0	0	0-0	0-0	1	0	0
	To	tals 3	6 3	32	68	1.0-14	2.0-16	0	0-0	0-0	5	0	1

# Name	Solo	o Ast	Total	Sacks-Yds	TFL-Yds	FF	FR-Yds	Int-Yds	BrUp	Blks	QBH
1 Nick Grant	6	2	8	0.0-0	0.0-0	0	0-0	0-0	0	0	0
29 Joey Blount	5	3	8	0.0-0	0.0-0	0	0-0	1-13	1	0	0
6 Nick Jackson	4	2	6	0.0-0	0.0-0	0	0-0	0-0	0	0	2
9 Coen King	3	3	6	0.0-0	0.5-1	0	0-0	0-0	0	0	0
2 De'Vante Cross	3	2	5	0.0-0	0.0-0	0	0-0	0-0	0	0	0
28 Josh Ahern	3	2	5	0.0-0	0.0-0	0	0-0	0-0	0	0	0
91 Mandy Alonso	2	2	4	0.0-0	0.0-0	0	0-0	0-0	0	0	0
90 Jahmeer Carter	1	3	4	0.0-0	1.5-5	0	0-0	0-0	0	0	0
33 West Weeks	1	3	4	0.0-0	0.0-0	0	0-0	0-0	1	0	0
4 Elliott Brown	3	0	3	1.0-7	1.0-7	0	0-0	0-0	0	0	1
3 Anthony Johnson	2	1	3	0.0-0	0.0-0	0	0-0	0-0	2	0	0
94 Aaron Faumui	1	2	3	0.0-0	0.0-0	0	0-0	0-0	0	0	1
7 Noah Taylor	1	2	3	0.0-0	0.0-0	0	0-0	0-0	1	1	0
19 Olasunkonmi Agunloye	1	2	3	0.0-0	0.0-0	0	0-0	0-0	0	0	0
76 Jordan Redmond	0	2	2	0.0-0	0.0-0	0	0-0	0-0	0	0	0
8 Darrius Bratton	1	0	1	0.0-0	0.0-0	0	0-0	0-0	0	0	0
47 T.C. Harrison	0	1	1	0.0-0	0.0-0	0	0-0	0-0	0	0	0
57 Tucker Finkelston	0	1	1	0.0-0	0.0-0	0	0-0	0-0	0	0	0
13 Hunter Stewart	0	1	1	0.0-0	0.0-0	0	0-0	0-0	0	0	0
То	tals 37	34	71	1.0-7	3.0-13	0	0-0	1-13	5	1	4



GEORGIA TECH

	Drive Started			rted		Drive E	Ended	Consumed		
Team	Qtr	Spot	Time	Obtained	Spot	Time	How lost	PI - Yds	TOP	
GT	1st	GT25	15:00	Kickoff	UVA00	13:20	*TOUCHDOWN	5 - 75	01:40	
GT		GT21	11:33	Punt	UVA00	06:28	*TOUCHDOWN	12 - 79	05:05	
GT		GT25	02:53	Kickoff	UVA09	12:54	*FIELD GOAL	13 - 66	04:59	
GT	2nd	GT25	09:51	Kickoff	UVA28	07:24	Interception	7 - 47	02:27	
GT		GT25	06:36	Kickoff	GT26	03:59	Punt	3 - 1	02:37	
GT		GT25	01:23	Kickoff	GT45	00:44	Punt	4 - 20	00:39	
GT	3rd	GT25	09:41	Kickoff	UVA00	09:00	*TOUCHDOWN	2 - 75	00:41	
GT		GT25	05:13	Kickoff	GT42	03:41	Punt	5 - 17	01:32	
GT		GT25	00:01	Kickoff	GT25	13:51	Punt	4 - 0	01:10	
GT	4th	GT35	12:26	Punt	UVA17	08:59	*FIELD GOAL	8 - 48	03:27	
GT		GT25	03:50	Kickoff	UVA00	01:16	*TOUCHDOWN	8 - 75	02:34	
GT		GT49	01:16	Kickoff	UVA00	00:22	*TOUCHDOWN	5 - 51	00:54	
GT		GT50	00:20	Kickoff	UVA31	00:00	End of half	4 - 19	00:20	

Georgia Tech	Q1	Q2	Q3	Q4	H1	H2	Total
Time of possession	09:38	07:49	02:14	08:24	17:27	10:38	28:05
3rd down conversions	4-5	0-2	0-2	2-4	4-7	2-6	6-13
Average field position	GT24	GT25	GT25	GT40	GT24	GT33	GT29
4th down conversions	0-0	0-0	0-0	1-1	0-0	1-1	1-1

			Drive Sta	rted	Drive Ended			Consumed		
Team	Qtr	Spot	Time	Obtained	Spot	Time	How lost	PI - Yds	TOP	
UVA	1st	UVA25	13:20	Kickoff	UVA29	11:33	Punt	3 - 4	01:47	
UVA		UVA25	06:28	Kickoff	GT00	02:53	*TOUCHDOWN	9 - 75	03:35	
UVA	2nd	UVA17	12:54	Kickoff	GT00	09:51	*TOUCHDOWN	7 - 83	03:03	
UVA		UVA18	07:24	Interception	GT00	06:36	*TOUCHDOWN	3 - 82	00:48	
UVA		UVA47	03:59	Punt	GT06	01:23	*FIELD GOAL	7 - 47	02:36	
UVA		UVA18	00:44	Punt	GT44	00:00	End of half	7 - 38	00:44	
UVA	3rd	UVA25	15:00	Kickoff	GT08	09:41	*FIELD GOAL	11 - 67	05:19	
UVA		UVA25	09:00	Kickoff	GT00	05:13	*TOUCHDOWN	8 - 75	03:47	
UVA		UVA23	03:41	Punt	GT00	00:01	*TOUCHDOWN	8 - 77	03:40	
UVA	4th	UVA22	13:51	Punt	UVA24	12:26	Punt	3 - 2	01:25	
UVA		UVA04	08:59	Kickoff	GT00	03:50	*TOUCHDOWN	9 - 96	05:09	

Virginia	Q1	Q2	Q3	Q4	H1	H2	Total
Time of possession	05:22	07:11	12:46	06:36	12:33	19:22	31:55
3rd down conversions	0-1	4-5	3-4	0-1	4-6	3-5	7-11
Average field position	UVA25	UVA25	UVA24	UVA13	UVA25	UVA20	UVA23
4th down conversions	0-0	0-0	0-0	0-0	0-0	0-0	0-0





			Drive Sta	rted		Drive E	Ended	Consu	med
Team	Qtr	Spot	Time	Obtained	Spot	Time	How lost	PI - Yds	TOP
GT	1st	GT25	15:00	Kickoff	UVA00	13:20	*TOUCHDOWN	5 - 75	01:40
UVA		UVA25	13:20	Kickoff	UVA29	11:33	Punt	3 - 4	01:47
GT		GT21	11:33	Punt	UVA00	06:28	*TOUCHDOWN	12 - 79	05:05
UVA		UVA25	06:28	Kickoff	GT00	02:53	*TOUCHDOWN	9 - 75	03:35
GT		GT25	02:53	Kickoff	UVA09	12:54	*FIELD GOAL	13 - 66	04:59
UVA	2nd	UVA17	12:54	Kickoff	GT00	09:51	*TOUCHDOWN	7 - 83	03:03
GT		GT25	09:51	Kickoff	UVA28	07:24	Interception	7 - 47	02:27
UVA		UVA18	07:24	Interception	GT00	06:36	*TOUCHDOWN	3 - 82	00:48
GT		GT25	06:36	Kickoff	GT26	03:59	Punt	3 - 1	02:37
UVA		UVA47	03:59	Punt	GT06	01:23	*FIELD GOAL	7 - 47	02:36
GT		GT25	01:23	Kickoff	GT45	00:44	Punt	4 - 20	00:39
UVA		UVA18	00:44	Punt	GT44	00:00	End of half	7 - 38	00:44
UVA	3rd	UVA25	15:00	Kickoff	GT08	09:41	*FIELD GOAL	11 - 67	05:19
GT		GT25	09:41	Kickoff	UVA00	09:00	*TOUCHDOWN	2 - 75	00:41
UVA		UVA25	09:00	Kickoff	GT00	05:13	*TOUCHDOWN	8 - 75	03:47
GT		GT25	05:13	Kickoff	GT42	03:41	Punt	5 - 17	01:32
UVA		UVA23	03:41	Punt	GT00	00:01	*TOUCHDOWN	8 - 77	03:40
GT		GT25	00:01	Kickoff	GT25	13:51	Punt	4 - 0	01:10
UVA	4th	UVA22	13:51	Punt	UVA24	12:26	Punt	3 - 2	01:25
GT		GT35	12:26	Punt	UVA17	08:59	*FIELD GOAL	8 - 48	03:27
UVA		UVA04	08:59	Kickoff	GT00	03:50	*TOUCHDOWN	9 - 96	05:09
GT		GT25	03:50	Kickoff	UVA00	01:16	*TOUCHDOWN	8 - 75	02:34
GT		GT49	01:16	Kickoff	UVA00	00:22	*TOUCHDOWN	5 - 51	00:54
GT		GT50	00:20	Kickoff	UVA31	00:00	End of half	4 - 19	00:20



GEORGIA TECH

VIRGINIA

RB 1 Gibbs, Jahmyr TE 0 Woods, Jelani WR 2 McGowan, Kyric WR 3 Wicks, Dontayvion WR 7 Carter, Malachi WR 4 Kemp, Billy	
WD 7 Cortor Molochi WD 4 Komp Billy	
WR 7 Carter, Malachi WR 4 Kemp, Billy	
QB 10 Sims, Jeff QB 5 Armstrong, Brennan	
WR 12 Sanders, Adonicas RB 21 Taulapapa, Wayne	
OL 57 Minihan, Mikey OL 54 Nelson, Ryan	
OL 60 Vaipulu, Paula OL 55 Oluwatimi, Olusegun	
OL 70 Johnson, Ryan OL 65 Leech, Jonathan	
OL 77 Cochran, Devin OL 69 Glaser, Chris	
OL 79 Lay III, William OL 70 Haskins, Bobby	
TE 80 Leonard, Dylan TE 85 Misch, Grant	
Pos ## DEFENSE Pos ## DEFENSE	
DL 0 Brooks, Djimon DB 2 Cross, De'Vante	
DB 1 Thomas, Juanyeh DB 3 Johnson, Anthony	
DB 3 Swilling, Tre LB 6 Jackson, Nick	
LB 4 Jackson, Quez LB 7 Taylor, Noah	
LB 10 Eley, Ayinde DB 8 Bratton, Darrius	
DB 13 Walker, Wesley DB 9 King, Coen	
DB 14 King, Jaylon LB 28 Ahern, Josh	
DL 15 Ivey, Jared DB 29 Blount, Joey	
DB 16 Sims, Myles DL 90 Carter, Jahmeer	
LB 25 Thomas, Charlie DL 91 Alonso, Mandy	
DL 42 Domineck, Jordan DL 94 Faumui, Aaron	

Georgia Tech

2-Carpenter, Tariq, 3-Rey, Azende, 4-Smith, Dontae, 5-Norris, Kalani, 5-Chimedza, T.K., 7-Walton, Zamari, 8-Oliver, Tobias, 8-McCollum, Nate, 9-Boyd, Avery, 11-King, Ryan, 11-Harris, Kevin, 17-Knight II, Demetrius, 18-Harris, PeJe', 18-Allen, Derrik, 20-Brooks, Miles, 22-Edwards, Kaleb, 24-Johnson, Kenan, 26-Neuber, Cole, 27-Robinson, Josh, 27-Mason, Jordan, 29-Jordan-Swilling, Bruce, 31-Kennard, Kyle, 32-Yondjouen, Sylvain, 40-Tatum, Trenilyas, 42-Cimaglia, Brent, 43-Shanahan, David, 43-Collins, Noah, 47-Kent, Austin, 50-Camp, Jamal, 52-Long, Cade, 55-Cooper, Kenny, 61-Maye, Michael, 64-Pendley, Nick, 85-Ward, Billy, 87-Kelley, Jude, 88-Stewart, Gavin, 88-Biggers, Zeek, 90-Scott, Makius, 94-Lockhart, Mike, 95-Griffin, JaQuon, 97-Stone, Akelo

Virginia

1-Grant, Nick, 2-Henry, Ra'Shaun, 4-Brown, Elliott, 5-Chalmers, Chayce, 11-Armstead, Iraken, 13-Stewart, Hunter, 14-Clary, Antonio, 15-Jones, Perris, 16-Finn, Jacob, 17-Starling, Demick, 18-Mitchell, Hayden, 19-Agunloye, Olasunkonmi, 20-Sanker, Jonas, 25-White, Joseph, 26-Darrington, Devin, 27-Long, Langston, 30-Jackson, James, 31-Green, Mike, 32-Walker Jr., Ronnie, 33-Weeks, West, 41-Perry, D'Sean, 44-Wood Jr., Sackett, 45-Malani, Nusi, 47-Harrison, T.C., 52-Bissinger, Joe, 53-Farrell, Brendan, 57-Finkelston, Tucker, 58-Brady, Sam, 59-Caracciolo, Danny, 64-Keenan, Jack, 76-Redmond, Jordan, 80-Wentz, Luke, 86-Fields, Malachi, 96-Carter, Bryce, 98-Rodriguez, Jacob, 99-Thompson, Keytaon



P4

R5

P6

R7

X8

P1

R2

R3

R4

P5

R9

P10

R11

P12

1st Quarter

Georgia Tech wins toss and will receive; UVA will defend South end-zone.

#53 B.Farrell kickoff 65 yards to the GT00, Touchback.

Georgia Tech drive starts at 15:00

#10 J.Sims pass incomplete to #2 K.McGowan broken up by #7 N.Taylor. 1-10 GT25 2-10 GT25 #1 J.Gibbs rush for 2 yards gain to the GT27 (#90 J.Carter; #91 M.Alonso).

#10 J.Sims pass complete to #12 A.Sanders for 25 yards to the UVA48 (#29 J.Blount), out of bounds, 1ST DOWN. 3-8 GT27 1-10 UVA48 #27 J.Mason rush for 12 yards gain to the UVA36 (#2 D.Cross), 1ST DOWN. R2 1-10 UVA36 #10 J.Sims pass complete to #2 K.McGowan for 36 yards to the UVA00 TOUCHDOWN, clock 13:20, 1ST DOWN. P3

UVA03 #42 B.Cimaglia kick attempt good.

Georgia Tech 7, Virginia 0.

5 plays, 75 yards, 01:40

#88 G.Stewart kickoff 65 yards to the UVA00, Touchback. Virginia drive starts at 13:20

- 1-10 UVA25 #5 B.Armstrong pass complete to #4 B.Kemp for 1 yard to the UVA26 (#3 T.Swilling; #4 Q.Jackson).
- UVA26 #5 B.Armstrong pass complete to #99 K.Thompson for 1 yard to the UVA27 (#25 C.Thomas).
- UVA27 #5 B.Armstrong rush for 2 yards gain to the UVA29 (#25 C.Thomas) PENALTY UVA Personal Foul declined. 3-8
- UVA29 #16 J.Finn punt 52 yards to the GT19 #3 A.Rey return 2 yards to the GT21 (#47 T.Harrison; #57 T.Finkelston). 3 plays, 4 yards, 01:47

Georgia Tech drive starts at 11:33

#1 J.Gibbs rush for 3 yards gain to the GT24 (#3 A.Johnson; #94 A.Faumui). 1-10 GT21

#10 J.Sims pass incomplete to #5 K.Norris. 2-7 GT24

GT24 #10 J.Sims pass complete to #8 N.McCollum for 14 yards to the GT38 (#33 W.Weeks), out of bounds, 1ST DOWN. 3-7

1-10 GT38 #10 J.Sims rush for 8 yards gain to the GT46 (#3 A.Johnson), out of bounds.

2-2 GT46

#10 J.Sims rush for 1 yard gain to the GT47 (#28 J.Ahern). #10 J.Sims rush for 1 yard gain to the GT48 (#94 A.Faumui), 1ST DOWN. 3-1 GT47

#10 J.Sims rush for 7 yards gain to the UVA45 (#28 J.Ahern). 1-10 GT48 UVA45 #10 J.Sims pass complete to #1 J.Gibbs for 16 yards to the UVA29 (#28 J.Ahern; #1 N.Grant), 1ST DOWN. 2-3

1-10 UVA29 #1 J.Gibbs rush for 7 yards gain to the UVA22 (#2 D.Cross; #91 M.Alonso).

UVA22 #10 J.Sims rush for 6 yards gain to the UVA16 (#3 A.Johnson), out of bounds, 1ST DOWN. 2-3

1-10 UVA16 #10 J.Sims pass intercepted by #29 J.Blount at UVA00 #29 J.Blount return 42 yards to the UVA42 (#80 D.Leonard; #12 A.Sanders) PENALTY UVA Personal Foul (#7 N.Taylor) 8 yards from UVA16 to UVA08, 1ST DOWN. NO PLAY.

UVA08 #10 J.Sims rush for 5 yards gain to the UVA03 (#91 M.Alonso). 1-G

UVA03 #4 D.Smith rush for 3 yards gain to the UVA00 TOUCHDOWN, clock 06:28.

UVA03 #42 B.Cimaglia kick attempt failed (blocked) (blocked by #7 N.Taylor), out of bounds.

Georgia Tech 13, Virginia 0.

12 plays, 79 yards, 05:05

#88 G.Stewart kickoff 64 yards to the UVA01 fair catch by #4 B.Kemp at UVA01.

Virginia drive starts at 06:28 1-10 UVA25 #5 B.Armstrong pass complete to #3 D.Wicks for 16 yards to the UVA41 (#13 W.Walker), 1ST DOWN.

1-10 UVA41 #5 B.Armstrong pass incomplete to #4 B.Kemp.

2-10 UVA41 #5 B.Armstrong rush for 17 yards gain to the GT42 (#1 J.Thomas), 1ST DOWN.

#5 B.Armstrong pass complete to #4 B.Kemp for 7 yards to the GT35 (#4 Q.Jackson), out of bounds. #5 B.Armstrong rush for 7 yards gain to the GT28 (#2 T.Carpenter; #10 A.Eley), 1ST DOWN. 1-10 GT42

2-3 GT35

1-10 GT28 #99 K.Thompson rush for 12 yards gain to the GT16 (#1 J.Thomas), 1ST DOWN.

#5 B.Armstrong pass complete to #4 B.Kemp for 9 yards to the GT07 (#16 M.Sims), out of bounds. 1-10 GT16

2-1 GT07 #5 B.Armstrong pass complete to #99 K.Thompson for 6 yards to the GT01 (#2 T.Carpenter), out of bounds, 1ST DOWN.

#5 B.Armstrong pass complete to #4 B.Kemp for 1 yard to the GT00 TOUCHDOWN, clock 02:53. 1-G GT01

#53 B.Farrell kick attempt good. GT03

Georgia Tech 13, Virginia 7.

9 plays, 75 yards, 03:35

#53 B.Farrell kickoff 65 yards to the GT00, Touchback.

Georgia Tech drive starts at 02:53

1-10 GT25 #1 J.Gibbs rush for 6 yards gain to the GT31 (#29 J.Blount).

#1 J.Gibbs rush for 3 yards gain to the GT34 (#6 N.Jackson; #33 W.Weeks). 2-4 GT31 GT34 #10 J.Sims rush for 1 yard gain to the GT35 (#91 M.Alonso), 1ST DOWN.

1-10 GT35 #10 J.Sims pass complete to #27 J.Mason for 17 yards to the UVA48 (#9 C.King), out of bounds, 1ST DOWN.

1-10 UVA48 #10 J.Sims pass complete to #80 D.Leonard for 2 yards to the UVA46 (#29 J.Blount).

UVA46 #4 D.Smith rush for 9 yards gain to the UVA37 (#6 N.Jackson), 1ST DOWN.

1-10 UVA37 #10 J.Sims pass complete to #2 K.McGowan for 11 yards to the UVA26 (#2 D.Cross), 1ST DOWN.

		Time		1st D	owns		Conve	ersions			
Summary	Score	Poss	R	Р	X	Т	3rd	4td	Rushing	Passing	Penalties
Georgia Tech	13	09:38	5	6	1	12	4-4	0-0	15-74	7-9-0-121	0-0
Virginia	7	05:22	3	2	0	5	0-1	0-0	4-38	7-8-0-41	1-8





FIRST QUARTER	GT	UVA
Score	13	7
FIRST DOWNS	12	5
RUSHES-YARDS (NET)	15-74	4-38
PASSING YDS (NET)	121	41
Passes Cmp-Att-Int	7-9-0	7-8-0
TOTAL OFFENSE PLAYS-YARDS	24-195	12-79
Fumble Returns-Yards	0-0	0-0
Punt Returns-Yards	1-2	0-0
Kickoff Returns-Yards	0-0	0-0
Interception Returns-Yards	0-0	0-0
Punts (Number-Avg)	0-0.0	1-52.0
Fumbles-Lost	0-0	0-0
Penalties-Yards	0-0	1-8
Possession Time	09:38	05:22
Third-Down Conversions	4 of 4	0 of 1
Fourth-Down Conversions	0 of 0	0 of 0
Red-Zone Scores-Chances	2-2	1-1

:OR		

No.	Gain	Loss	Net	TD	Lg	Avg
7	29	0	29	0	8	4.1
5	21	0	21	0	7	4.2
2	12	0	12	1	9	6.0
1	12	0	12	0	12	12.0
C-A-I	١	/ds	TD	Long	g	Sack
7-9-0		121	1	36		0
TAR	No.	Yard	s Y	AC	TD	Long
3	2	47		4	1	36
1	1	25		14	0	25
1	1	17		15	0	17
	7 5 2 1 C-A-I 7-9-0 TAR 3 1	7 29 5 21 2 12 1 12 C-A-I 7-9-0 TAR No. 3 2 1 1	7 29 0 5 21 0 2 12 0 1 12 0 C-A-I Yds 7-9-0 121 TAR No. Yard 3 2 47 1 1 25	7 29 0 29 5 21 0 21 2 12 0 12 1 12 0 12 C-A-I Yds TD 7-9-0 121 1 TAR No. Yards Y 3 2 47 1 1 25	7 29 0 29 0 5 21 0 21 0 2 12 0 12 1 1 12 0 12 0 C-A-I Yds TD Long 7-9-0 121 1 36 TAR No. Yards YAC 3 2 47 4 1 1 25 14	7 29 0 29 0 8 5 21 0 21 0 7 2 12 0 12 1 9 1 12 0 12 0 12 C-A-I Yds TD Lorg 7-9-0 121 1 3 TD TAR No. Yards YAC TD 3 2 47 4 1 1 1 25 14 0

1

Yds

No.

Jahmyr Gibbs

Punting

16

Avg

21

Long

0

In20

16

TB

Punt Returns	No.	Yards	TD	Long
Azende Rey	1	2	0	2
Kick Returns	No.	Yards	TD	Long
Tackles	UA-A	Total	Sacks	TFL
Charlie Thomas	2-0	2	0.0	0.0
Juanyeh Thomas	2-0	2	0.0	0.0
Quez Jackson	1-1	2	0.0	0.0
Tariq Carpenter	1-1	2	0.0	0.0
Otr Time Seering F	llav			

	VIRGI	NIA				
٥.	Gain	Loss	Net	TD	Lg	Avg
		_				

Rushing	No.	Gain	Loss	Net	TD	Lg	Avg
Brennan Armstrong	3	26	0	26	0	17	8.7
Keytaon Thompson	1	12	0	12	0	12	12.0

Passing	C-A-I	Υ	ds	TD	Lo	ng	Sack
Brennan Armstrong	7-8-0	4	l 1	1	1	6	0
Receiving	TAR	No.	Yards	3	YAC	TD	Long
Billy Kemp	5	4	18		16	1	9
Keytaon Thompson	2	2	7		3	0	6
Dontayvion Wicks	1	1	16		1	0	16

Punting	No.	Yds	Avg	Long	In20	ТВ
Jacob Finn	1	52	52.0	52	0	0
Dunt Poturno	No		Vordo	TD	ا ا	

Kick Returns	No.	Yards	TD	Long
Tackles	UA-A	Total	Sacks	TFL
Mandy Alonso	2-2	4	0.0	0.0
Anthony Johnson	2-1	3	0.0	0.0
De'Vante Cross	2-1	3	0.0	0.0
Joey Blount	3-0	3	0.0	0.0
				V-H

Qtr	rime	Scoring Play	V-H
1st	13:20	GT - #2 K.McGowan 36 yd pass from #10 J.Sims (#42 B.Cimaglia kick), 5-75, 01:40	7-0
1st	06:28	GT - #4 D.Smith 3 yd rush (#42 B.Cimaglia kick blocked), 12-79, 05:05	13-0
1st	02:53	UVA - #4 B.Kemp 1 yd pass from #5 B.Armstrong (#53 B.Farrell kick), 9-75, 03:35	13-7



		2nd Quarter	
1-10	UVA26	#10 J.Sims pass complete to #1 J.Gibbs for 8 yards to the UVA18 (#7 N.Taylor; #29 J.Blount).	
		#1 J.Gibbs rush for 4 yards gain to the UVA14 (#7 N.Taylor; #90 J.Carter), 1ST DOWN. #10 J.Sims pass incomplete to #18 P.Harris broken up by #3 A.Johnson.	R13
2-10	UVA14	#10 3.3ims pass incomplete to #16 F.Hams broken up by #3 A.30imson. #1 J.Gibbs rush for 5 yards gain to the UVA09 (#9 C.King).	
3-5	UVA09	#10 J.Sims pass incomplete to #5 K.Norris. #42 B.Cimaglia field goal attempt from 26 yards GOOD, clock 12:54.	
4-5	UVAUS	Georgia Tech 16, Virginia 7.	
		13 plays, 66 yards, 04:59	
		#88 G.Stewart kickoff 64 yards to the UVA01 #4 B.Kemp return 30 yards to the UVA31 (#24 K.Johnson), out of bounds PENALTY UVA Holding (#26 D.Darrington) 10 yards from UVA27 to UVA17.	
_		e starts at 12:54	
1-10 2-9	UVA1/ UVA18	#5 B.Armstrong pass complete to #21 W.Taulapapa for 1 yard to the UVA18 (#40 T.Tatum). #5 B.Armstrong pass complete to #21 W.Taulapapa for 5 yards to the UVA23 (#25 C.Thomas), out of bounds.	
3-4	UVA23	#5 B.Armstrong pass complete to #99 K.Thompson for 14 yards to the UVA37 (#13 W.Walker), out of bounds, 1ST DOWN.	P6
		#5 B.Armstrong rush for 45 yards gain to the GT18 (#13 W.Walker), 1ST DOWN. #5 B.Armstrong pass incomplete to #99 K.Thompson.	R7
2-10	GT18	#21 W.Taulapapa rush for 5 yards gain to the GT13 (#14 J.King; #4 Q.Jackson).	
3-5	GT13 GT03	#5 B.Armstrong pass complete to #3 D.Wicks for 13 yards to the GT00 TOUCHDOWN, clock 09:51, 1ST DOWN. #53 B.Farrell kick attempt good.	P8
	000	Georgia Tech 16, Virginia 14.	
		7 plays, 83 yards, 03:03 #53 B.Farrell kickoff 65 yards to the GT00, Touchback.	
		h drive starts at 09:51	
1-10 2-10	GT25	#10 J.Sims pass incomplete to #8 N.McCollum. #27 J.Mason rush for 21 yards gain to the GT46 (#1 N.Grant), 1ST DOWN.	R14
1-10	GT46	#27 J.Mason rush for 3 yards gain to the GT49 (#76 J.Redmond; #94 A.Faumui).	
		#10 J.Sims pass complete to #8 N.McCollum for 10 yards to the UVA41 (#1 N.Grant), out of bounds, 1ST DOWN. #27 J.Mason rush for 9 yards gain to the UVA32 (#7 N.Taylor).	P15
2-1	UVA32	#27 J.Mason rush for 4 yards gain to the UVA28 (#6 N.Jackson), 1ST DOWN.	R16
1-10	UVA28	#10 J.Sims pass intercepted by #29 J.Blount at UVA05 #29 J.Blount return 13 yards to the UVA18 (#8 N.McCollum), out of bounds.	
		7 plays, 47 yards, 02:27	
		e starts at 07:24 #5 B.Armstrong pass complete to #99 K.Thompson for 5 yards to the UVA23 (#1 J.Thomas; #10 A.Eley).	
2-5	UVA23	#5 B.Armstrong pass incomplete to #2 R.Henry broken up by #32 S.Yondjouen.	
3-5		#5 B.Armstrong pass complete to #3 D.Wicks for 77 yards to the GT00 TOUCHDOWN, clock 06:36, 1ST DOWN.	P9
		#35 D.Farrell NCK allerrol dood.	
	G100	#53 B.Farrell kick attempt good. Georgia Tech 16, Virginia 21.	
		Georgia Tech 16, Virginia 21. 3 plays, 82 yards, 00:48 #53 B.Farrell kickoff 65 yards to the GT00, Touchback.	
	gia Tecl	Georgia Tech 16, Virginia 21. 3 plays, 82 yards, 00:48 #53 B.Farrell kickoff 65 yards to the GT00, Touchback. h drive starts at 06:36	
	gia Tecl	Georgia Tech 16, Virginia 21. 3 plays, 82 yards, 00:48 #53 B.Farrell kickoff 65 yards to the GT00, Touchback.	
1-10 1-20	gia Tecl GT25 GT15	Georgia Tech 16, Virginia 21. 3 plays, 82 yards, 00:48 #53 B.Farrell kickoff 65 yards to the GT00, Touchback. h drive starts at 06:36 #1 J.Gibbs rush for 15 yards gain to the GT40 (#1 N.Grant; #29 J.Blount) PENALTY GT Holding (#2 K.McGowan) 10 yards from GT25 to GT15. NO PLAY. #10 J.Sims pass complete to #1 J.Gibbs for 5 yards loss to the GT10 (#90 J.Carter).	
1-10 1-20 2-25	gia Tecl GT25	Georgia Tech 16, Virginia 21. 3 plays, 82 yards, 00:48 #53 B.Farrell kickoff 65 yards to the GT00, Touchback. h drive starts at 06:36 #1 J.Gibbs rush for 15 yards gain to the GT40 (#1 N.Grant; #29 J.Blount) PENALTY GT Holding (#2 K.McGowan) 10 yards from GT25 to GT15. NO PLAY. #10 J.Sims pass complete to #1 J.Gibbs for 5 yards loss to the GT10 (#90 J.Carter). #1 J.Gibbs rush for 11 yards gain to the GT21 (#9 C.King; #29 J.Blount).	
1-10 1-20 2-25 3-14	gia Tecl GT25 GT15 GT10	Georgia Tech 16, Virginia 21. 3 plays, 82 yards, 00:48 #53 B.Farrell kickoff 65 yards to the GT00, Touchback. h drive starts at 06:36 #1 J.Gibbs rush for 15 yards gain to the GT40 (#1 N.Grant; #29 J.Blount) PENALTY GT Holding (#2 K.McGowan) 10 yards from GT25 to GT15. NO PLAY. #10 J.Sims pass complete to #1 J.Gibbs for 5 yards loss to the GT10 (#90 J.Carter). #1 J.Gibbs rush for 11 yards gain to the GT21 (#9 C.King; #29 J.Blount). #10 J.Sims rush for 5 yards gain to the GT26 (#6 N.Jackson; #33 W.Weeks). #43 D.Shanahan punt 27 yards to the UVA47.	
1-10 1-20 2-25 3-14 4-9	gia Tecl GT25 GT15 GT10 GT21 GT26	Georgia Tech 16, Virginia 21. 3 plays, 82 yards, 00:48 #53 B.Farrell kickoff 65 yards to the GT00, Touchback. h drive starts at 06:36 #1 J.Gibbs rush for 15 yards gain to the GT40 (#1 N.Grant; #29 J.Blount) PENALTY GT Holding (#2 K.McGowan) 10 yards from GT25 to GT15. NO PLAY. #10 J.Sims pass complete to #1 J.Gibbs for 5 yards loss to the GT10 (#90 J.Carter). #1 J.Gibbs rush for 11 yards gain to the GT21 (#9 C.King; #29 J.Blount). #10 J.Sims rush for 5 yards gain to the GT26 (#6 N.Jackson; #33 W.Weeks).	
1-10 1-20 2-25 3-14 4-9 Virgi 1-10	gia Tecl GT25 GT15 GT10 GT21 GT26 nia drive	Georgia Tech 16, Virginia 21. 3 plays, 82 yards, 00:48 #53 B.Farrell kickoff 65 yards to the GT00, Touchback. h drive starts at 06:36 #1 J.Gibbs rush for 15 yards gain to the GT40 (#1 N.Grant; #29 J.Blount) PENALTY GT Holding (#2 K.McGowan) 10 yards from GT25 to GT15. NO PLAY. #10 J.Sims pass complete to #1 J.Gibbs for 5 yards loss to the GT10 (#90 J.Carter). #1 J.Gibbs rush for 11 yards gain to the GT21 (#9 C.King; #29 J.Blount). #10 J.Sims rush for 5 yards gain to the GT26 (#6 N.Jackson; #33 W.Weeks). #43 D.Shanahan punt 27 yards to the UVA47. 3 plays, 1 yards, 02:37 e starts at 03:59 #5 B.Armstrong pass incomplete to #3 D.Wicks broken up by #14 J.King.	P10
1-10 1-20 2-25 3-14 4-9 Virgi 1-10 2-10	gia Tecl GT25 GT15 GT10 GT21 GT26 nia drive	Georgia Tech 16, Virginia 21. 3 plays, 82 yards, 00:48 #53 B.Farrell kickoff 65 yards to the GT00, Touchback. h drive starts at 06:36 #1 J.Gibbs rush for 15 yards gain to the GT40 (#1 N.Grant; #29 J.Blount) PENALTY GT Holding (#2 K.McGowan) 10 yards from GT25 to GT15. NO PLAY. #10 J.Sims pass complete to #1 J.Gibbs for 5 yards loss to the GT10 (#90 J.Carter). #1 J.Gibbs rush for 11 yards gain to the GT21 (#9 C.King; #29 J.Blount). #10 J.Sims rush for 5 yards gain to the GT26 (#6 N.Jackson; #33 W.Weeks). #43 D.Shanahan punt 27 yards to the UVA47. 3 plays, 1 yards, 02:37 e starts at 03:59 #5 B.Armstrong pass incomplete to #3 D.Wicks broken up by #14 J.King. #21 W.Taulapapa rush for 15 yards gain to the GT38 (#13 W.Walker; #14 J.King), 1ST DOWN.	R10 P11
1-10 1-20 2-25 3-14 4-9 Virgi 1-10 2-10 1-10 1-G	gia Tecl GT25 GT15 GT10 GT21 GT26 nia drive UVA47 UVA47 GT38 GT10	Georgia Tech 16, Virginia 21. 3 plays, 82 yards, 00:48 #53 B.Farrell kickoff 65 yards to the GT00, Touchback. h drive starts at 06:36 #1 J.Gibbs rush for 15 yards gain to the GT40 (#1 N.Grant; #29 J.Blount) PENALTY GT Holding (#2 K.McGowan) 10 yards from GT25 to GT15. NO PLAY. #10 J.Sims pass complete to #1 J.Gibbs for 5 yards loss to the GT10 (#90 J.Carter). #1 J.Gibbs rush for 11 yards gain to the GT21 (#9 C.King; #29 J.Blount). #10 J.Sims rush for 5 yards gain to the GT26 (#6 N.Jackson; #33 W.Weeks). #43 D.Shanahan punt 27 yards to the UVA47. 3 plays, 1 yards, 02:37 #5 starts at 03:59 #5 B.Armstrong pass incomplete to #3 D.Wicks broken up by #14 J.King. #21 W.Taulapapa rush for 15 yards gain to the GT38 (#13 W.Walker; #14 J.King), 1ST DOWN. #5 B.Armstrong pass complete to #3 D.Wicks for 28 yards to the GT10 (#3 T.Swilling), out of bounds, 1ST DOWN. #5 B.Armstrong rush for 0 yards to the GT10 (#0 D.Brooks), out of bounds.	
1-10 1-20 2-25 3-14 4-9 Virgi 1-10 2-10 1-10 1-G 2-G	gia Tecl GT25 GT15 GT10 GT21 GT26 nia drive UVA47 UVA47 GT38	Georgia Tech 16, Virginia 21. 3 plays, 82 yards, 00:48 #53 B.Farrell kickoff 65 yards to the GT00, Touchback. h drive starts at 06:36 #1 J.Gibbs rush for 15 yards gain to the GT40 (#1 N.Grant; #29 J.Blount) PENALTY GT Holding (#2 K.McGowan) 10 yards from GT25 to GT15. NO PLAY. #10 J.Sims pass complete to #1 J.Gibbs for 5 yards loss to the GT10 (#90 J.Carter). #1 J.Gibbs rush for 11 yards gain to the GT21 (#9 C.King; #29 J.Blount). #10 J.Sims rush for 5 yards gain to the GT26 (#6 N.Jackson; #33 W.Weeks). #43 D.Shanahan punt 27 yards to the UVA47. 8 plays, 1 yards, 02:37 8 starts at 03:59 #5 B.Armstrong pass incomplete to #3 D.Wicks broken up by #14 J.King. #21 W.Taulapapa rush for 15 yards gain to the GT38 (#13 W.Walker; #14 J.King), 1ST DOWN. #5 B.Armstrong pass complete to #3 D.Wicks for 28 yards to the GT10 (#3 T.Swilling), out of bounds, 1ST DOWN. #5 B.Armstrong rush for 0 yards to the GT10 (#0 D.Brooks), out of bounds. #99 K.Thompson rush for 4 yards gain to the GT06 (#27 J.Robinson).	
1-10 1-20 2-25 3-14 4-9 Virgi 1-10 2-10 1-G 2-G 3-G	gia Tecl GT25 GT15 GT10 GT21 GT26 nia drive UVA47 UVA47 GT38 GT10 GT10	Georgia Tech 16, Virginia 21. 3 plays, 82 yards, 00:48 #53 B.Farrell kickoff 65 yards to the GT00, Touchback. h drive starts at 06:36 #1 J.Gibbs rush for 15 yards gain to the GT40 (#1 N.Grant; #29 J.Blount) PENALTY GT Holding (#2 K.McGowan) 10 yards from GT25 to GT15. NO PLAY. #10 J.Sims pass complete to #1 J.Gibbs for 5 yards loss to the GT10 (#90 J.Carter). #1 J.Gibbs rush for 11 yards gain to the GT21 (#9 C.King; #29 J.Blount). #10 J.Sims rush for 5 yards gain to the GT26 (#6 N.Jackson; #33 W.Weeks). #43 D.Shanahan punt 27 yards to the UVA47. 8 plays, 1 yards, 02:37 8 starts at 03:59 #5 B.Armstrong pass incomplete to #3 D.Wicks broken up by #14 J.King. #21 W.Taulapapa rush for 15 yards gain to the GT38 (#13 W.Walker; #14 J.King), 1ST DOWN. #5 B.Armstrong rush for 0 yards to the GT10 (#0 D.Brooks), out of bounds. #99 K.Thompson rush for 4 yards gain to the GT06 (#27 J.Robinson). #5 B.Armstrong pass incomplete to #3 D.Wicks. #53 B.Farrell field goal attempt from 24 yards GOOD, clock 01:23.	
1-10 1-20 2-25 3-14 4-9 Virgi 1-10 2-10 1-G 2-G 3-G	gia Tecl GT25 GT15 GT10 GT21 GT26 nia drive UVA47 UVA47 GT38 GT10 GT10 GT06	Georgia Tech 16, Virginia 21. 3 plays, 82 yards, 00:48 #53 B.Farrell kickoff 65 yards to the GT00, Touchback. h drive starts at 06:36 #1 J.Gibbs rush for 15 yards gain to the GT40 (#1 N.Grant; #29 J.Blount) PENALTY GT Holding (#2 K.McGowan) 10 yards from GT25 to GT15. NO PLAY. #10 J.Sims pass complete to #1 J.Gibbs for 5 yards loss to the GT10 (#90 J.Carter). #1 J.Gibbs rush for 11 yards gain to the GT21 (#9 C.King; #29 J.Blount). #10 J.Sims rush for 5 yards gain to the GT26 (#6 N.Jackson; #33 W.Weeks). #43 D.Shanahan punt 27 yards to the UVA47. 3 plays, 1 yards, 02:37 e starts at 03:59 #5 B.Armstrong pass incomplete to #3 D.Wicks broken up by #14 J.King. #21 W.Taulapapa rush for 15 yards gain to the GT38 (#13 W.Walker; #14 J.King), 1ST DOWN. #5 B.Armstrong pass complete to #3 D.Wicks for 28 yards to the GT10 (#3 T.Swilling), out of bounds, 1ST DOWN. #5 B.Armstrong rush for 0 yards to the GT10 (#0 D.Brooks), out of bounds. #99 K.Thompson rush for 4 yards gain to the GT06 (#27 J.Robinson). #5 B.Armstrong pass incomplete to #3 D.Wicks. #53 B.Farrell field goal attempt from 24 yards GOOD, clock 01:23. Georgia Tech 16, Virginia 24.	
1-10 2-25 3-14 4-9 Virgi 1-10 2-10 1-G 2-G 3-G 4-G	gia Tecl GT25 GT15 GT10 GT21 GT26 nia drive UVA47 UVA47 GT38 GT10 GT06 GT06	Georgia Tech 16, Virginia 21. 3 plays, 82 yards, 00:48 #53 B.Farrell kickoff 65 yards to the GT00, Touchback. h drive starts at 06:36 #1 J.Gibbs rush for 15 yards gain to the GT40 (#1 N.Grant; #29 J.Blount) PENALTY GT Holding (#2 K.McGowan) 10 yards from GT25 to GT15. NO PLAY. #10 J.Sims pass complete to #1 J.Gibbs for 5 yards loss to the GT10 (#90 J.Carter). #1 J.Gibbs rush for 11 yards gain to the GT21 (#9 C.King; #29 J.Blount). #10 J.Sims rush for 5 yards gain to the GT26 (#6 N.Jackson; #33 W.Weeks). #43 D.Shanahan punt 27 yards to the UVA47. 3 plays, 1 yards, 02:37 #5 starts at 03:59 #5 B.Armstrong pass incomplete to #3 D.Wicks broken up by #14 J.King. #21 W.Taulapapa rush for 15 yards gain to the GT38 (#13 W.Walker; #14 J.King), 1ST DOWN. #5 B.Armstrong pass complete to #3 D.Wicks for 28 yards to the GT10 (#3 T.Swilling), out of bounds, 1ST DOWN. #5 B.Armstrong rush for 0 yards to the GT06 (#27 J.Robinson). #5 B.Armstrong pass incomplete to #3 D.Wicks. #53 B.Farrell field goal attempt from 24 yards GOOD, clock 01:23. Georgia Tech 16, Virginia 24. 7 plays, 47 yards, 02:36 #53 B.Farrell kickoff 65 yards to the GT00, Touchback.	
1-10 1-20 2-25 3-14 4-9 Virgi 1-10 2-10 1-G 2-G 3-G 4-G	gia Tecl GT25 GT15 GT10 GT21 GT26 nia drive UVA47 GT38 GT10 GT10 GT06 GT06	Georgia Tech 16, Virginia 21. 3 plays, 82 yards, 00:48 #53 B.Farrell kickoff 65 yards to the GT00, Touchback. h drive starts at 06:36 #1 J.Gibbs rush for 15 yards gain to the GT40 (#1 N.Grant; #29 J.Blount) PENALTY GT Holding (#2 K.McGowan) 10 yards from GT25 to GT15. NO PLAY. #10 J.Sims pass complete to #1 J.Gibbs for 5 yards loss to the GT10 (#90 J.Carter). #1 J.Gibbs rush for 11 yards gain to the GT21 (#9 C.King; #29 J.Blount). #10 J.Sims rush for 5 yards gain to the GT26 (#6 N.Jackson; #33 W.Weeks). #43 D.Shanahan punt 27 yards to the UVA47. 8 starts at 03:59 #5 B.Armstrong pass incomplete to #3 D.Wicks broken up by #14 J.King. #21 W.Taulapapa rush for 15 yards gain to the GT38 (#13 W.Walker; #14 J.King), 1ST DOWN. #5 B.Armstrong pass complete to #3 D.Wicks for 28 yards to the GT10 (#3 T.Swilling), out of bounds, 1ST DOWN. #5 B.Armstrong rush for 0 yards to the GT10 (#0 D.Brooks), out of bounds. #99 K.Thompson rush for 4 yards gain to the GT06 (#27 J.Robinson). #5 B.Armstrong pass incomplete to #3 D.Wicks.	
1-10 1-20 2-25 3-14 4-9 Virgi 1-10 2-10 1-G 2-G 3-G 4-G	gia Tecl GT25 GT15 GT10 GT21 GT26 nia drive UVA47 UVA47 GT38 GT10 GT06 GT06 GT06 GT06 GT25 GT25 GT40	#53 B.Farrell kickoff 65 yards to the GT00, Touchback. #1 J.Gibbs rush for 15 yards gain to the GT40 (#1 N.Grant; #29 J.Blount) PENALTY GT Holding (#2 K.McGowan) 10 yards from GT25 to GT15. NO PLAY. #10 J.Sims pass complete to #1 J.Gibbs for 5 yards loss to the GT10 (#90 J.Carter). #1 J.Gibbs rush for 11 yards gain to the GT21 (#9 C.King; #29 J.Blount). #10 J.Sims rush for 5 yards gain to the GT26 (#6 N.Jackson; #33 W.Weeks). #43 D.Shanahan punt 27 yards to the UVA47. #5 B.Armstrong pass incomplete to #3 D.Wicks broken up by #14 J.King. #21 W.Taulapapa rush for 15 yards gain to the GT38 (#13 W.Walker; #14 J.King), 1ST DOWN. #5 B.Armstrong pass complete to #3 D.Wicks for 28 yards to the GT10 (#3 T.Swilling), out of bounds, 1ST DOWN. #5 B.Armstrong rush for 0 yards to the GT10 (#0 D.Brooks), out of bounds. #99 K.Thompson rush for 4 yards gain to the GT06 (#27 J.Robinson). #5 B.Armstrong pass incomplete to #3 D.Wicks. #53 B.Farrell field goal attempt from 24 yards GOOD, clock 01:23. Georgia Tech 16, Virginia 24. 7 plays, 47 yards, 02:36 #53 B.Farrell kickoff 65 yards to the GT00, Touchback. #1 J.Gibbs rush for 15 yards gain to the GT40 (#33 W.Weeks; #13 H.Stewart), 1ST DOWN. #10 J.Sims pass complete to #7 M.Carter for 5 yards to the GT45 (#1 N.Grant), out of bounds.	P11
1-10 1-20 2-25 3-14 4-9 Virgi 1-10 2-10 1-G 2-G 3-G 4-G	gia Tecl GT25 GT15 GT10 GT21 GT26 nia drive UVA47 GT38 GT10 GT10 GT06 GT06	Georgia Tech 16, Virginia 21. 3 plays, 82 yards, 00:48 #53 B.Farrell kickoff 65 yards to the GT00, Touchback. h drive starts at 06:36 #1 J.Gibbs rush for 15 yards gain to the GT40 (#1 N.Grant; #29 J.Blount) PENALTY GT Holding (#2 K.McGowan) 10 yards from GT25 to GT15. NO PLAY. #10 J.Sims pass complete to #1 J.Gibbs for 5 yards loss to the GT10 (#90 J.Carter). #1 J.Gibbs rush for 11 yards gain to the GT21 (#9 C.King; #29 J.Blount). #10 J.Sims rush for 5 yards gain to the GT21 (#9 C.King; #29 J.Blount). #10 J.Sims rush for 5 yards gain to the GT26 (#6 N.Jackson; #33 W.Weeks). #43 D.Shanahan punt 27 yards to the UVA47. 2 starts at 03:59 #5 B.Armstrong pass incomplete to #3 D.Wicks broken up by #14 J.King. #21 W.Taulapapa rush for 15 yards gain to the GT38 (#13 W.Walker; #14 J.King), 1ST DOWN. #5 B.Armstrong pass complete to #3 D.Wicks for 28 yards to the GT10 (#3 T.Swilling), out of bounds, 1ST DOWN. #5 B.Armstrong rush for 0 yards to the GT10 (#0 D.Brooks), out of bounds. #99 K.Thompson rush for 4 yards gain to the GT06 (#27 J.Robinson). #5 B.Armstrong pass incomplete to #3 D.Wicks. #53 B.Farrell field goal attempt from 24 yards GOOD, clock 01:23. Georgia Tech 16, Virginia 24. 7 plays, 47 yards, 02:36 #53 B.Farrell kickoff 65 yards to the GT00, Touchback. h drive starts at 01:23 #1 J.Gibbs rush for 15 yards gain to the GT40 (#33 W.Weeks; #13 H.Stewart), 1ST DOWN. #10 J.Sims pass incomplete to #7 M.Carter for 5 yards to the GT45 (#1 N.Grant), out of bounds. #10 J.Sims pass incomplete to #7 M.Carter for 5 yards to the GT45 (#1 N.Grant), out of bounds.	P11
1-10 1-20 2-25 3-14 4-9 Virgi 1-10 2-10 1-G 2-G 3-G 4-G Geor 1-10 1-10 2-5	gia Tecl GT15 GT10 GT21 GT26 nia drive UVA47 UVA47 GT38 GT10 GT06 GT06 GT06 GT06 GT06 GT06	#53 B.Farrell kickoff 65 yards to the GT00, Touchback. #1 J.Gibbs rush for 15 yards gain to the GT20 (#1 N.Grant; #29 J.Blount) PENALTY GT Holding (#2 K.McGowan) 10 yards from GT25 to GT15. NO PLAY. #10 J.Sims pass complete to #1 J.Gibbs for 5 yards loss to the GT10 (#90 J.Carter). #11 J.Gibbs rush for 11 yards gain to the GT26 (#6 N.Jackson; #33 W.Weeks). #10 J.Sims rush for 5 yards gain to the GT26 (#6 N.Jackson; #33 W.Weeks). #13 D.Shanahan punt 27 yards to the UVA47. #15 B.Armstrong pass incomplete to #3 D.Wicks broken up by #14 J.King. #16 B.Armstrong pass complete to #3 D.Wicks broken up by #14 J.King. #17 W.Taulapapa rush for 15 yards gain to the GT38 (#13 W.Walker; #14 J.King), 1ST DOWN. #18 B.Armstrong rush for 0 yards to the GT10 (#0 D.Brooks), out of bounds. #19 K.Thompson rush for 4 yards gain to the GT06 (#27 J.Robinson). #19 B.Armstrong pass incomplete to #3 D.Wicks. #19 B.Farrell field goal attempt from 24 yards GOOD, clock 01:23. Georgia Tech 16, Virginia 24. #10 J.Sims pass incomplete to #7 M.Carter for 5 yards to the GT45 (#1 N.Grant), out of bounds. #10 J.Sims pass incomplete to #7 M.Carter for 5 yards to the GT45 (#1 N.Grant), out of bounds. #10 J.Sims pass incomplete to #7 M.Carter. #10 J.Sims pass incomplete to #7 M.Carter for 5 yards to the GT45 (#1 N.Grant), out of bounds.	P11
1-10 1-20 2-25 3-14 4-9 Virgi 1-10 2-10 1-G 2-G 3-G 4-G 1-10 1-10 2-5 3-5 4-5	gia Tecl GT25 GT15 GT10 GT21 GT26 mia drive UVA47 GT38 GT10 GT06 GT06 GT06 GT06 GT06 GT25 GT45 GT45 GT45 GT45	#53 B.Farrell kickoff 65 yards to the GT00, Touchback. #1 J.Gibbs rush for 15 yards gain to the GT40 (#1 N.Grant; #29 J.Blount) PENALTY GT Holding (#2 K.McGowan) 10 yards from GT25 to GT15. NO PLAY. #10 J.Sims pass complete to #1 J.Gibbs for 5 yards loss to the GT10 (#90 J.Carter). #1 J.Gibbs rush for 11 yards gain to the GT21 (#9 C.King; #29 J.Blount). #10 J.Sims rush for 5 yards gain to the GT26 (#6 N.Jackson; #33 W.Weeks). #43 D.Shanahan punt 27 yards to the UVA47. #5 B.Armstrong pass incomplete to #3 D.Wicks broken up by #14 J.King. #21 W.Taulapapa rush for 15 yards gain to the GT38 (#13 W.Walker; #14 J.King), 1ST DOWN. #5 B.Armstrong pass complete to #3 D.Wicks for 28 yards to the GT10 (#3 T.Swilling), out of bounds, 1ST DOWN. #5 B.Armstrong rush for 0 yards to the GT10 (#0 D.Brooks), out of bounds. #99 K.Thompson rush for 4 yards gain to the GT06 (#27 J.Robinson). #5 B.Armstrong pass incomplete to #3 D.Wicks. #53 B.Farrell field goal attempt from 24 yards GOOD, clock 01:23. Georgia Tech 16, Virginia 24. 7 plays, 47 yards, 02:36 #53 B.Farrell kickoff 65 yards to the GT00, Touchback. #1 J.Gibbs rush for 15 yards gain to the GT40 (#33 W.Weeks; #13 H.Stewart), 1ST DOWN. #10 J.Sims pass complete to #7 M.Carter for 5 yards to the GT45 (#1 N.Grant), out of bounds. #10 J.Sims pass incomplete to #7 M.Carter for 5 yards to the GT45 (#1 N.Grant), out of bounds.	P11
1-10 1-20 2-25 3-14 4-9 Virgi 1-10 2-10 1-10 1-G 3-G 4-G 1-10 2-5 3-5 4-5 Virgi 1-10	gia Tecl GT15 GT10 GT21 GT26 nia drive UVA47 GT38 GT10 GT10 GT06 GT06 GT06 GT25 GT40 GT45 GT45 GT45 GT45	Georgia Tech 16, Virginia 21. 3 plays, 82 yards, 00:48 #53 B.Farrell kickoff 65 yards to the GT00, Touchback. h drive starts at 06:36 #1 J.Gibbs rush for 15 yards gain to the GT40 (#1 N.Grant; #29 J.Blount) PENALTY GT Holding (#2 K.McGowan) 10 yards from GT25 to GT15. NO PLAY. #10 J.Sims pass complete to #1 J.Gibbs for 5 yards loss to the GT10 (#90 J.Carter). #11 J.Gibbs rush for 11 yards gain to the GT21 (#9 C.King; #29 J.Blount). #10 J.Sims rush for 5 yards gain to the GT21 (#9 C.King; #29 J.Blount). #10 J.Sims rush for 5 yards gain to the GT26 (#6 N.Jackson; #33 W.Weeks). #43 D.Shanahan punt 27 yards to the UVA47. #2 starts at 03:59 #5 B.Armstrong pass incomplete to #3 D.Wicks broken up by #14 J.King. #21 W.Taulapapa rush for 15 yards gain to the GT38 (#13 W.Walker; #14 J.King), 1ST DOWN. #5 B.Armstrong pass complete to #3 D.Wicks for 28 yards to the GT10 (#3 T.Swilling), out of bounds, 1ST DOWN. #5 B.Armstrong rush for 0 yards to the GT10 (#0 D.Brooks), out of bounds. #99 K.Thompson rush for 4 yards gain to the GT06 (#27 J.Robinson). #53 B.Farrell field goal attempt from 24 yards GOOD, clock 01:23. Georgia Tech 16, Virginia 24. 7 plays, 47 yards, 02:36 #53 B.Farrell kickoff 65 yards to the GT00, Touchback. #64 Aplays, 47 yards, 02:36 #1 J.Gibbs rush for 15 yards gain to the GT40 (#33 W.Weeks; #13 H.Stewart), 1ST DOWN. #10 J.Sims pass incomplete to #7 M.Carter. #10 J.Sims pass incomplete to #2 K.McGowan. #43 D.Shanahan punt 37 yards to the UVA18 fair catch by #4 B.Kemp at UVA18. # 4 plays, 20 yards, 00:39 **Starts at 00:44 #5 B.Armstrong rush for 6 yards gain to the UVA24 (#4 Q.Jackson; #10 A.Eley).	P11
1-10 1-20 2-25 3-14 4-9 Virgi 1-10 2-10 1-G 2-G 3-G 4-G 1-10 1-10 2-5 3-5 4-5 Virgi	gia Tecl GT15 GT10 GT21 GT26 nia drive UVA47 GT38 GT10 GT10 GT06 GT06 GT06 GT25 GT40 GT45 GT45 GT45 GT45	Georgia Tech 16, Virginia 21. 3 plays, 82 yards, 00:48 #53 B.Farrell kickoff 65 yards to the GT00, Touchback. h drive starts at 06:36 #1 J.Gibbs rush for 15 yards gain to the GT40 (#1 N.Grant; #29 J.Blount) PENALTY GT Holding (#2 K.McGowan) 10 yards from GT25 to GT15. NO PLAY. #10 J.Sims pass complete to #1 J.Gibbs for 5 yards loss to the GT10 (#90 J.Carter). #1 J.Gibbs rush for 11 yards gain to the GT21 (#9 C.King; #29 J.Blount). #10 J.Sims rush for 5 yards gain to the GT26 (#6 N.Jackson; #33 W.Weeks). #43 D.Shanahan punt 27 yards to the UVA47. 2 starts at 03:59 #5 B.Armstrong pass incomplete to #3 D.Wicks broken up by #14 J.King. #21 W.Taulapapa rush for 15 yards gain to the GT38 (#13 W.Walker: #14 J.King), 1ST DOWN. #5 B.Armstrong pass complete to #3 D.Wicks for 28 yards to the GT10 (#3 T.Swilling), out of bounds, 1ST DOWN. #5 B.Armstrong rush for 0 yards to the GT10 (#0 D.Brooks), out of bounds. #99 K.Thompson rush for 4 yards gain to the GT06 (#27 J.Robinson). #5 B.Armstrong pass incomplete to #3 D.Wicks. #53 B.Farrell field goal attempt from 24 yards GOD, clock 01:23. Georgia Tech 16, Virginia 24. 7 plays, 47 yards, 02:36 #53 B.Farrell kickoff 65 yards to the GT00, Touchback. #64 drive starts at 01:23 #1 J.Gibbs rush for 15 yards gain to the GT40 (#33 W.Weeks; #13 H.Stewart), 1ST DOWN. #10 J.Sims pass incomplete to #7 M.Carter. #10 J.Sims pass incomplete to #7 M.Carter. #10 J.Sims pass incomplete to #2 F.McGowan. #43 D.Shanahan punt 37 yards to the UVA18 fair catch by #4 B.Kemp at UVA18. 4 plays, 20 yards, 00:39 9 starts at 00:44 #5 B.Armstrong rush for 6 yards gain to the UVA24 (#4 Q.Jackson; #10 A.Eley). #5 B.Armstrong rush for 6 yards gain to the UVA24 (#4 Q.Jackson; #10 A.Eley). #5 B.Armstrong rush for 6 yards gain to the UVA30 (#17 D.Knight II; #11 K.Harris), 1ST DOWN.	P11
1-10 1-20 2-25 3-14 4-9 Virgi 1-10 2-10 1-10 1-G 2-G 3-G 4-G 1-10 2-5 3-5 4-5 Virgi 1-10 2-4	gia Tecl GT25 GT15 GT10 GT21 GT26 nia drive UVA47 UVA47 GT38 GT10 GT06 GT06 GT06 GT05 GT45 GT45 GT45 GT45 UVA18 UVA24	Georgia Tech 16, Virginia 21. 3 plays, 82 yards, 00:48 #53 B.Farrell kickoff 65 yards to the GT00, Touchback. h drive starts at 06:36 #1 J. Gibbs rush for 15 yards gain to the GT40 (#1 N.Grant; #29 J.Blount) PENALTY GT Holding (#2 K.McGowan) 10 yards from GT25 to GT15. NO PLAY. #10 J.Sims pass complete to #1 J.Gibbs for 5 yards loss to the GT10 (#90 J.Carter). #11 J.Gibbs rush for 11 yards gain to the GT21 (#9 C.King; #29 J.Blount). #10 J.Sims rush for 5 yards gain to the GT26 (#6 N.Jackson; #33 W.Weeks). #43 D.Shanahan punt 27 yards to the UVA47. *3 plays, 1 yards, 02:37 *3 plays, 1 yards, 02:37 *3 plays, 1 yards, 02:37 *45 B.Armstrong pass incomplete to #3 D.Wicks broken up by #14 J.King. #21 W.Taulapapa rush for 15 yards gain to the GT38 (#13 W.Walker; #14 J.King), 1ST DOWN. #5 B.Armstrong pass complete to #3 D.Wicks for 28 yards to the GT10 (#3 T.Swilling), out of bounds, 1ST DOWN. #5 B.Armstrong rush for 0 yards to the GT10 (#0 D.Brooks), out of bounds. #99 K.Thompson rush for 4 yards gain to the GT06 (#27 J.Robinson). #5 B.Armstrong pass incomplete to #3 D.Wicks. #53 B.Farrell field goal attempt from 24 yards GOOD, clock 01:23. Georgia Tech 16, Virginia 24. 7 plays, 47 yards, 02:36 #53 B.Farrell kickoff 65 yards to the GT00, Touchback. #10 J.Sims pass complete to #7 M.Carter for 5 yards to the GT45 (#1 N.Grant), out of bounds. #10 J.Sims pass incomplete to #7 M.Carter for 5 yards to the GT45 (#1 N.Grant), out of bounds. #10 J.Sims pass incomplete to #7 M.Carter. #10 J.Sims pass incomplete to #7 M.Carter. #10 J.Sims pass incomplete to #3 D.Wicks. #5 B.Armstrong rush for 6 yards gain to the UVA24 (#4 Q.Jackson; #10 A.Eley). #21 W.Taulapapa rush for 6 yards gain to the UVA30 (#17 D.Knight II; #11 K.Harris), 1ST DOWN. #6 S.Barnstrong pass incomplete to #3 D.Wicks.	P11
1-10 1-20 2-25 3-14 4-9 Virgi 1-10 2-10 1-10 1-G 2-G 3-G 4-G 1-10 2-5 3-5 4-5 Virgi 1-10 2-4 1-10 2-4	gia Tecl GT25 GT15 GT10 GT21 GT26 nia drive UVA47 UVA47 GT38 GT10 GT06 GT06 GT06 GT45 GT45 GT45 GT45 GT45 UVA18 UVA24 UVA30 UVA30	Georgia Tech 16, Virginia 21. 3 plays, 82 yards, 00:48 #53 B.Farrell kickoff 65 yards to the GT00, Touchback. h drive starts at 06:36 #1 J.Gibbs rush for 15 yards gain to the GT40 (#1 N.Grant; #29 J.Blount) PENALTY GT Holding (#2 K.McGowan) 10 yards from GT25 to GT15. NO PLAY. #10 J.Sims pass complete to #1 J.Gibbs for 5 yards loss to the GT10 (#90 J.Carter). #11 J.Gibbs rush for 11 yards gain to the GT21 (#9 C.King; #29 J.Blount). #10 J.Sims rush for 5 yards gain to the GT21 (#9 C.King; #29 J.Blount). #10 J.Sims rush for 5 yards gain to the GT26 (#6 N.Jackson; #33 W.Weeks). #13 J.Gibbs rush for 11 yards gain to the GT26 (#6 N.Jackson; #33 W.Weeks). #14 J.King J.Shanahan punt 27 yards to the UVA47. 9 starts at 03:59 #5 B.Armstrong pass incomplete to #3 D.Wicks broken up by #14 J.King. #21 W.Taulapapa rush for 15 yards gain to the GT38 (#13 W.Walker; #14 J.King), 1ST DOWN. #5 B.Armstrong pass complete to #3 D.Wicks for 28 yards to the GT10 (#3 T.Swilling), out of bounds, 1ST DOWN. #5 B.Armstrong rush for 0 yards to the GT10 (#0 D.Brooks), out of bounds. #99 K.Thompson rush for 4 yards gain to the GT06 (#27 J.Robinson). #53 B.Farrell field goal attempt from 24 yards GOOD, clock 01:23. Georgia Tech 16, Virginia 24. 7 plays, 47 yards, 02:36 #53 B.Farrell kickoff 65 yards to the GT00, Touchback. h drive starts at 01:23 #1 J.Gibbs rush for 15 yards gain to the GT40 (#33 W.Weeks; #13 H.Stewart), 1ST DOWN. #10 J.Sims pass incomplete to #7 M.Carter for 5 yards to the GT45 (#1 N.Grant), out of bounds. #10 J.Sims pass incomplete to #2 K.McGowan. #43 D.Shanahan punt 37 yards to the UVA18 fair catch by #4 B.Kemp at UVA18. 4 plays, 20 yards, 00:39 9 starts at 00:44 #5 B.Armstrong rush for 6 yards gain to the UVA24 (#4 Q.Jackson; #10 A.Eley). #21 W.Taulapapa rush for 6 yards gain to the UVA30 (#17 D.Knight II; #11 K.Harris), 1ST DOWN.	P11





P14

(00:06) Timeout by UVA.

1-10 UVA42 #5 B.Armstrong pass complete to #3 D.Wicks for 14 yards to the GT44, End Of Play, 1ST DOWN. The previous play is under review. The ruling on the field is confirmed.

(00:01) Timeout by UVĂ.

1-10 GT44 #5 B.Armstrong pass incomplete to #99 K.Thompson.

7 plays, 38 yards, 00:44

		Time		1st D	owns		Conve	ersions			
Summary	Score	Poss	R	Р	X	Т	3rd	4td	Rushing	Passing	Penalties
Georgia Tech	3	07:49	4	1	0	5	0-3	0-0	9-77	4-10-1-18	1-10
Virginia	17	07:11	4	5	0	9	4-5	0-0	8-93	8-15-0-157	1-10





SECOND QUARTER	GT	UVA
Score	3	17
FIRST DOWNS	5	9
RUSHES-YARDS (NET)	9-77	8-93
PASSING YDS (NET)	18	157
Passes Cmp-Att-Int	4-10-1	8-15-0
TOTAL OFFENSE PLAYS-YARDS	19-95	23-250
Fumble Returns-Yards	0-0	0-0
Punt Returns-Yards	0-0	0-0
Kickoff Returns-Yards	0-0	1-26
Interception Returns-Yards	0-0	1-13
Punts (Number-Avg)	2-32.0	0-0.0
Fumbles-Lost	0-0	0-0
Penalties-Yards	1-10	1-10
Possession Time	07:49	07:11
Third-Down Conversions	0 of 3	4 of 5
Fourth-Down Conversions	0 of 0	0 of 0
Red-Zone Scores-Chances	0-0	2-2

GEORGIA TECH								
Rushing	No.	Gain	Loss	Net	TD	Lg	Avg	
Jordan Mason	4	37	0	37	0	21	9.2	
Jahmyr Gibbs	4	35	0	35	0	15	8.8	
Jeff Sims	1	5	0	5	0	5	5.0	
Passing	C-A	-l	Yds	TD	Long	3	Sack	
Jeff Sims	4-10	-1	18	0	10		0	
Receiving	TAR	No.	Yard	s YA	C.	TD	Long	
Jahmyr Gibbs	2	2	3	12	2	0	8	
Nate McCollum	3	1	10	4		0	10	
Malachi Carter	2	1	5	0		0	5	
PeJe' Harris	1	0	0	0		0	0	
Punting	No.	Yds	Avg	Lon	ıg	In20	ТВ	
David Shanahan	2	64	32.0	37	,	1	0	
Punt Returns	No.		Yards	7	ΓD	L	.ong	

Tackles	UA-A	Total	Sacks	TFL
Jaylon King	0-3	3	0.0	0.0
Wesley Walker	2-1	3	0.0	0.0
Ayinde Eley	0-2	2	0.0	0.0
Quez Jackson	0-2	2	0.0	0.0
Qtr Time Scoring Pla	ay			
2nd 12:54 GT - #42 B.	Cimaglia 26	yd FG, 13-66	, 04:59	

		VIRG	INIA				
Rushing	No.	Gain	Loss	Net	TD	Lg	Avg
Brennan Armstrong	3	51	0	51	0	45	17.0
Wayne Taulapapa	4	38	0	38	0	15	9.5
Keytaon Thompson	1	4	0	4	0	4	4.0
Passing	C-A	-l	Yds	TD	Long	g	Sack
Brennan Armstrong	8-15	-0	157	2	77		0
Receiving	TAR	No.	Yards	s YA	C	TD	Long
Dontayvion Wicks	7	4	132	7	1	2	77
Keytaon Thompson	4	2	19	10)	0	14
Wayne Taulapapa	2	2	6	11	1	0	5
Ra'Shaun Henry	1	0	0	0		0	0
Punting	No.	Yds	Avg	Lon	g	In20	ТВ

Punt Returns	NO.	Yaras	טו	Long	Punt Returns	NO.	Yaras	טו	Long
Kick Returns	No.	Yards	TD	Long	Kick Returns	No.	Yards	TD	Long
					Billy Kemp	1	26	0	26
Tackles	UA-A	Total	Sacks	TFL	Tackles	UA-A	Total	Sacks	TFL
Jaylon King	0-3	3	0.0	0.0	Nick Grant	3-0	3	0.0	0.0
Wesley Walker	2-1	3	0.0	0.0	Noah Taylor	1-2	3	0.0	0.0
Ayinde Eley	0-2	2	0.0	0.0	Coen King	1-1	2	0.0	0.0
Quez Jackson	0-2	2	0.0	0.0	Jahmeer Carter	1-1	2	0.0	1.0
Qtr Time Scoring	Play								V-H
2nd 12:54 GT - #42	B.Cimaglia 26	yd FG, 13-66	6, 04:59						3-0
2nd 09:51 UVA - #3 D.Wicks 13 yd pass from #5 B.Armstrong (#53 B.Farrell kick), 7-83, 03:03							3-7		
2nd 06:36 UVA - #3 D.Wicks 77 yd pass from #5 B.Armstrong (#53 B.Farrell					ell kick), 3-82, 00:48				3-14
2nd 01:23 UVA - #5	3 B.Farrell 24	yd FG, 7-47, (02:36						3-17



P15

P16

P17

P18

R18

R19

P25

P26

R27

3rd Quarter

#88 G.Stewart kickoff 65 yards to the UVA00, Touchback.

virginia drive starts at 15:00
1-10 UVA25 #5 B.Armstrong sacked for loss of 14 yards to the UVA11 (#25 C.Thomas, #15 J.Ivey).
2-24 UVA11 #5 B.Armstrong pass complete to #99 K.Thompson for 8 yards to the UVA19 (#13 W.Walker), out of bounds.
3-16 UVA19 #5 B.Armstrong pass complete to #99 K.Thompson for 23 yards to the UVA42 (#16 M.Sims), 1ST DOWN.
1-10 UVA42 #5 B.Armstrong pass complete to #99 K.Thompson for 14 yards to the GT44 (#25 C.Thomas), 1ST DOWN.

1-10 GT44 #5 B.Armstrong pass complete to #4 B.Kemp for 4 yards to the GT40 (#13 W.Walker). 2-6 GT40 #5 B.Armstrong pass complete to #99 K.Thompson for 9 yards to the GT31 (#10 A.Eley; #15 J.Ivey), 1ST DOWN. #5 B.Armstrong pass complete to #0 J.Woods for 19 yards to the GT12 (#20 M.Brooks), 1ST DOWN. 1-10 GT31

#5 B.Armstrong pass incomplete to #85 G.Misch QB hurried by #25 C.Thomas. 1-10 GT12

#5 B.Armstrong rush for 2 yards loss to the GT14 (#0 D.Brooks) 2-10 GT12 3-12 GT14 #5 B.Armstrong rush for 6 yards gain to the GT08 (#22 K.Edwards).

4-6 GT08 #53 B.Farrell field goal attempt from 26 yards GOOD, clock 09:41.

Georgia Tech 16, Virginia 27.

11 plays, 67 yards, 05:19 #53 B.Farrell kickoff 65 yards to the GT00, Touchback.

Georgia Tech drive starts at 09:41

1-10 GT25 #1 J.Gibbs rush for 4 yards gain to the GT29 (#28 J.Ahern; #9 C.King)

GT29 #1 J.Gibbs rush for 71 yards gain to the UVA00 TOUCHDOWN, clock 09:00, 1ST DOWN. 2-6

(09:00) Timeout by UVA.

UVA03 #9 A.Boyd pass attempt Successful.

Georgia Tech 24, Virginia 27.

2 plays, 75 yards, 00:41

#88 G.Stewart kickoff 65 yards to the UVA00, Touchback.

virginia unive s	starts at 09:00
1-10 UVA25 #	#99 K.Thompson rush for 11 yards gain to the UVA36 (#2 T.Carpenter), 1ST DOWN.

1-10 UVA36 #5 B.Armstrong pass complete to #0 J.Woods for 20 yards to the GT44 (#1 J.Thomas), out of bounds, 1ST DOWN. P20 1-10 GT44 #5 B.Armstrong pass incomplete to #3 D.Wicks.

2-10 GT44

#5 B.Armstrong pass complete to #4 B.Kemp for 8 yards to the GT36 (#13 W.Walker) PENALTY GT Personal Foul (#97 X21 A.Stone) 15 yards from GT36 to GT21, 1ST DOWN. 1-10 GT21 R22

#5 B.Armstrong rush for 14 yards gain to the GT07 (#2 T.Carpenter), 1ST DOWN. #21 W.Taulapapa rush for 0 yards to the GT07 (#0 D.Brooks). 1-G GT07

#21 W.Taulapapa rush for 3 yards gain to the GT04 (#0 D.Brooks; #32 S.Yondjouen). 2-G GT07

3-G GT04 #5 B.Armstrong rush for 4 yards gain to the GT00 TOUCHDOWN, clock 05:13.

GT03 #53 B.Farrell kick attempt good.

Georgia Tech 24, Virginia 34.

8 plays, 75 yards, 03:47

#53 B.Farrell kickoff 65 yards to the GT00, Touchback.

Georgia Tech drive starts at 05:13 1-10 GT25 #10 J.Sims pass complete to #1 J.Gibbs for 5 yards to the GT30 (#9 C.King).

#10 J.Sims pass complete to #7 M.Carter for 7 yards to the GT37 (#1 N.Grant), 1ST DOWN. 2-5 GT30 P19 1-10 GT37 #10 J.Sims pass complete to #2 K.McGowan for 5 yards to the GT42 (#28 J.Ahern).

GT42 #10 J.Sims pass incomplete to #2 K.McGowan. 2-5

GT42 #10 J.Sims pass incomplete to #80 D.Leonard broken up by #33 W.Weeks. 3-5

GT42 #43 D.Shanahan punt 35 yards to the UVA23 fair catch by #4 B.Kemp at UVA23. 5 plays, 17 yards, 01:32

Virginia drive starts at 03:41

1-10 UVA23 #5 B.Armstrong pass complete to #99 K.Thompson for 9 yards to the UVA32 (#1 J.Thomas).

UVA32 #21 W.Taulapapa rush for 6 yards gain to the UVA38 (#4 Q.Jackson; #25 C.Thomas), 1ST DOWN. R23 2-1 1-10 UVA38 #5 B.Armstrong pass complete to #4 B.Kemp for 14 yards to the GT48, End Of Play, 1ST DOWN. P24

1-10 GT48 #5 B.Armstrong pass incomplete to #4 B.Kemp.

#99 K.Thompson rush for 4 yards gain to the GT44 (#0 D.Brooks). 2-10 GT48

3-6 GT44 #5 B.Armstrong pass complete to #4 B.Kemp for 6 yards to the GT38 (#1 J.Thomas), 1ST DOWN. #5 B.Armstrong pass complete to #0 J.Woods for 24 yards to the GT14 (#1 J.Thomas; #14 J.King), 1ST DOWN. 1-10 GT38

1-10 GT14 #5 B.Armstrong rush for 14 yards gain to the GT00 TOUCHDOWN, clock 00:01, 1ST DOWN. The previous play is under review. The ruling on the field is confirmed.

GT03 #53 B.Farrell kick attempt good.

Georgia Tech 24, Virginia 41.

8 plays, 77 yards, 03:40

#53 B.Farrell kickoff 65 yards to the GT00, Touchback.

Georgia Tech drive starts at 00:01

1-10 GT25 #10 J.Sims pass incomplete to #8 N.McCollum QB hurried by #4 E.Brown and #6 N.Jackson.

		Time		1st D	owns		Conve	ersions			
Summary	Score	Poss	R	Р	X	Т	3rd	4td	Rushing	Passing	Penalties
Georgia Tech	8	02:14	1	1	0	2	0-1	0-0	2-75	3-6-0-17	1-15
Virginia	17	12:46	4	8	1	13	3-4	0-0	11-46	12-15-0-158	0-0





THIRD QUARTER	GT	UVA
Score	8	17
FIRST DOWNS	2	13
RUSHES-YARDS (NET)	2-75	11-46
PASSING YDS (NET)	17	158
Passes Cmp-Att-Int	3-6-0	12-15-0
TOTAL OFFENSE PLAYS-YARDS	8-92	26-204
Fumble Returns-Yards	0-0	0-0
Punt Returns-Yards	0-0	0-0
Kickoff Returns-Yards	0-0	0-0
Interception Returns-Yards	0-0	0-0
Punts (Number-Avg)	1-35.0	0-0.0
Fumbles-Lost	0-0	0-0
Penalties-Yards	1-15	0-0
Possession Time	02:14	12:46
Third-Down Conversions	0 of 1	3 of 4
Fourth-Down Conversions	0 of 0	0 of 0
Red-Zone Scores-Chances	0-0	3-3

Avg

37.5

Rushing

Passing

Receiving

Billy Kemp

Jelani Woods

Grant Misch

Punting

Brennan Armstrong

Keytaon Thompson

Wayne Taulapapa

Brennan Armstrong

Keytaon Thompson

	Gi		4 IECH				
Rushing	No.	Gain	Loss	Net	TD	Lg	
Jahmyr Gibbs	2	75	0	75	1	71	

Jahmyr Gibbs

David Shanahan

CEORGIA TECH

35.0

35

Passing	C-A-I	Yd	ls TD	Lo	ng	Sack
Jeff Sims	3-6-0	17	7 0	7	7	0
Receiving	TAR	No.	Yards	YAC	TD	Long
Malachi Carter	1	1	7	2	0	7
Jahmyr Gibbs	1	1	5	11	0	5
Kyric McGowan	2	1	5	2	0	5
Dylan Leonard	1	0	0	0	0	0
Punting	No.	Yds	Avg	Long	In20	ТВ

Punt Returns	No.	Yards	TD	Long
Kick Returns	No.	Yards	TD	Long
Tackles	UA-A	Total	Sacks	TFL
Djimon Brooks	3-1	4	0.0	1.0
Juanyeh Thomas	3-1	4	0.0	0.0
Charlie Thomas	1-2	3	0.5	0.5
Wesley Walker	3-0	3	0.0	0.0
Qtr Time Scoring Pla	y			

35

	0 0						
	Long		Punt Returns	No.	Yards	TD	Long
	Long		Kick Returns	No.	Yards	TD	Long
S	TFL		Tackles	UA-A	Total	Sacks	TFL
	1.0	<u>-</u> '	Coen King	1-1	2	0.0	0.0
	0.0		Josh Ahern	1-1	2	0.0	0.0
	0.5		Nick Grant	1-0	1	0.0	0.0
	0.0						
							V-
							0-

VIRGINIA Gain

38

15

9

No.

5

4

3

0

Yds

Loss

16

0

0

Yards

63

32

63

0

Avg

Yds

158

Net

22

15

9

TD

0

YAC

29

4

36

0

Long

TD

2

0

0

Long

24

TD

0

0

0

0

In20

Lg

14

11

6

Avg

3.7

7.5

3.0

Sack

Long

23

14

24

0

ТВ

No.

6

2

3

TAR

5

5

3

1

No.

C-A-I

12-15-0

3rd 09:41 UVA - #5	3 B.Farrell 26 yd FG, 11-67, 05:19	0-3
3rd 09:00 GT - #1 J	.Gibbs 71 yd rush (#9 A.Boyd pass from #10 J.Sims), 2-75, 00:41	8-3
3rd 05:13 UVA - #5	B.Armstrong 4 yd rush (#53 B.Farrell kick), 8-75, 03:47	8-10
3rd 00:01 UVA - #5	B.Armstrong 14 yd rush (#53 B.Farrell kick), 8-77, 03:40	8-17



P26

P27

P28

0.40	OTOF	4th Quarter	
2-10	GT25	#4 D.Smith rush for 28 yards gain to the UVA47 (#2 D.Cross), out of bounds PENALTY GT Holding (#50 J.Camp) 10 yards from GT28 to GT18.	
		#10 J.Sims pass complete to #80 D.Leonard for 7 yards to the GT25 (#6 N.Jackson).	
	GT25 GT25	#10 J.Sims pass incomplete to #27 J.Mason. #43 D.Shanahan punt 53 yards to the UVA22 fair catch by #4 B.Kemp at UVA22.	
		4 plays, 0 yards, 01:10	
		e starts at 13:51 #5 B.Armstrong pass incomplete to #99 K.Thompson broken up by #1 J.Thomas.	
	UVA22	#21 W.Taulapapa rush for 7 yards gain to the UVA29 (#10 A.Eley, #4 Q.Jackson).	
3-3 3-8		PENALTY UVA False Start (#55 O.Oluwatimi) 5 yards from UVA29 to UVA24. NO PLAY. #5 B.Armstrong pass incomplete to #3 D.Wicks broken up by #8 T.Oliver.	
4-8		#16 J.Finn punt 45 yards to the GT31 #3 A.Rey return 4 yards to the GT35 (#8 D.Bratton).	
Goor	raia Tacl	3 plays, 2 yards, 01:25	
		#27 J.Mason rush for 4 yards gain to the GT39 (#19 O.Agunloye).	
2-6		#27 J.Mason rush for 3 yards gain to the GT42 (#76 J.Redmond; #19 O.Agunloye).	
3-3 4-1		#27 J.Mason rush for 2 yards gain to the GT44 (#19 O.Agunloye; #29 J.Blount). #10 J.Sims rush for 38 yards gain to the UVA18, End Of Play, 1ST DOWN.	R20
		#1 J.Gibbs rush for 1 yard loss to the UVA19 (#9 C.King; #90 J.Carter).	1120
		#10 J.Sims pass incomplete to #2 K.McGowan.	
		#1 J.Gibbs rush for 2 yards gain to the UVA17 (#29 J.Blount). #42 B.Cimaglia field goal attempt from 34 yards GOOD, clock 08:59.	
	• • • • • • • • • • • • • • • • • • • •	Georgia Tech 27, Virginia 41.	
		8 plays, 48 yards, 03:27 (08:59) Timeout by UVA.	
		#87 J.Kelley kickoff 61 yards to the UVA04 #4 B.Kemp return 0 yards to the UVA04.	
-		e starts at 08:59	
		#26 D.Darrington rush for 5 yards gain to the UVA09 (#14 J.King), out of bounds. #26 D.Darrington rush for 14 yards gain to the UVA23 (#14 J.King), 1ST DOWN.	R28
		#5 B.Armstrong pass incomplete to #4 B.Kemp broken up by #3 T.Swilling.	
		#5 B.Armstrong pass complete to #3 D.Wicks for 20 yards to the UVA43 (#14 J.King), 1ST DOWN.	P29
		#26 D.Darrington rush for 3 yards gain to the UVA46 (#0 D.Brooks; #1 J.Thomas). #99 K.Thompson rush for 20 yards gain to the GT34 (#32 S.Yondjouen), 1ST DOWN.	R30
	GT34	#99 K.Thompson rush for 7 yards gain to the GT27 (#31 K.Kennard; #27 J.Robinson).	
	GT27	#99 K.Thompson rush for 7 yards gain to the GT20 (#88 Z.Biggers), 1ST DOWN.	R31
1-10	GT20 GT03	#5 B.Armstrong pass complete to #2 R.Henry for 20 yards to the GT00 TOUCHDOWN, clock 03:50, 1ST DOWN. #53 B.Farrell kick attempt good.	P32
		Georgia Tech 27, Virginia 48.	
		9 plays, 96 yards, 05:09 #53 B.Farrell kickoff 65 yards to the GT00, Touchback.	
		n drive starts at 03:50	
-		#10 J.Sims sacked for loss of 7 yards to the GT18 (#4 E.Brown).	
	GT18 GT23	#10 J.Sims pass complete to #8 N.McCollum for 5 yards to the GT23 (#29 J.Blount). #10 J.Sims pass complete to #12 A.Sanders for 14 yards to the GT37 (#1 N.Grant), out of bounds, 1ST DOWN.	P21
	GT37	#10 J.Sims pass complete to #12 A.Sanders for 11 yards to the GT48, End Of Play, 1ST DOWN.	P22
	GT48	#10 J.Sims pass complete to #2 K.McGowan for 5 yards to the UVA47 (#4 E.Brown), out of bounds.	Doo
		#10 J.Sims pass complete to #12 A.Sanders for 10 yards to the UVA37 (#6 N.Jackson), 1ST DOWN. #10 J.Sims pass incomplete to #2 K.McGowan.	P23
	UVA37	#10 J.Sims pass complete to #5 K.Norris for 37 yards to the UVA00 TOUCHDOWN, clock 01:16, 1ST DOWN.	P24
	UVA03	#42 B.Cimaglia kick attempt good. Georgia Tech 34, Virginia 48.	
		8 plays, 75 yards, 02:34	
0	wia Tasi	#87 J.Kelley onside kickoff 14 yards to the GT49. The previous play is under review. The ruling on the field stands.	
	gia i eci GT49	1 drive starts at 01:16 #10 J.Sims pass incomplete to #7 M.Carter PENALTY UVA Pass Interference (#3 A.Johnson) 15 yards from GT49 to	X25
		UVA36, 1ST DOWN. NO PLAY.	0
1-10	UVA36	#10 J.Sims pass complete to #12 A.Sanders for 7 yards to the UVA29 (#1 N.Grant).	

(01:00) Timeout by GT.

UVA29 #10 J.Sims pass incomplete to #5 K.Norris QB hurried by #6 N.Jackson and #94 A.Faumui. 2-3

UVA29 #10 J.Sims pass complete to #2 K.McGowan for 15 yards to the UVA14 (#2 D.Cross), 1ST DOWN.

1-10 UVA14 #10 J.Sims pass complete to #2 K.McGowan for 9 yards to the UVA05 (#1 N.Grant; #2 D.Cross).

(00:27) Timeout by GT.

UVA05 #10 J.Sims pass complete to #2 K.McGowan for 5 yards to the UVA00 TOUCHDOWN, clock 00:22, 1ST DOWN. UVA03 #18 P.Harris pass attempt Failed.

Georgia Tech 40, Virginia 48.

5 plays, 51 yards, 00:54

#87 J.Kelley onside kickoff 15 yards to the GT50.

Georgia Tech drive starts at 00:20

- 1-10 GT50 #10 J.Sims pass complete to #27 J.Mason for 7 yards to the UVA43 (#4 E.Brown), out of bounds. The previous play is under review. The ruling on the field is confirmed.
- UVA43 #10 J.Sims pass complete to #12 A.Sanders for 12 yards to the UVA31, out of bounds, 1ST DOWN.

1-10 UVA31 #10 J.Sims pass incomplete to #12 A.Sanders broken up by #3 A.Johnson. (00:05) Timeout by GT.





2-10 UVA31 #10 J.Sims pass incomplete to #18 P.Harris broken up by #29 J.Blount. 4 plays, 19 yards, 00:20

		Time		1st D	owns Conversions						
Summary	Score	Poss	R	Р	X	Т	3rd	4td	Rushing	Passing	Penalties
Georgia Tech	16	08:24	1	7	1	9	2-5	1-1	8-44	13-19-0-144	1-10
Virginia	7	06:36	3	2	0	5	0-1	0-0	7-63	2-5-0-40	2-20



16-7

FOURTH QUARTER	GT	UVA
Score	16	7
FIRST DOWNS	9	5
RUSHES-YARDS (NET)	8-44	7-63
PASSING YDS (NET)	144	40
Passes Cmp-Att-Int	13-19-0	2-5-0
TOTAL OFFENSE PLAYS-YARDS	27-188	12-103
Fumble Returns-Yards	0-0	0-0
Punt Returns-Yards	1-4	0-0
Kickoff Returns-Yards	0-0	0-0
Interception Returns-Yards	0-0	0-0
Punts (Number-Avg)	1-53.0	1-45.0
Fumbles-Lost	0-0	0-0
Penalties-Yards	1-10	2-20
Possession Time	08:24	06:36
Third-Down Conversions	2 of 5	0 of 1
Fourth-Down Conversions	1 of 1	0 of 0
Red-Zone Scores-Chances	2-2	1-1

Third-Down Conversion	ons								2 (of 5				0 of	1	
Fourth-Down Convers	ions								1 (of 1				0 of (0	
Red-Zone Scores-Cha	ances								2	-2				1-1		
	GE	ORGI	A TECH								VIRG	INIA				
Rushing	No.	Gain	Loss	Net	TD	Lg	Avg		Rushing	No.	Gain	Loss	Net	TD	Lg	Avg
Jeff Sims	2	38	7	31	0	38	15.5		Keytaon Thompson	3	34	0	34	0	20	11.3
Jordan Mason	3	9	0	9	0	4	3.0		Devin Darrington	3	22	0	22	0	14	7.3
Dontae Smith	1	3	0	3	0	3	3.0		Wayne Taulapapa	1	7	0	7	0	7	7.0
Jahmyr Gibbs	2	2	1	1	0	2	0.5									
Passing	C-A-	·l	Yds	TD	Loi	ng	Sack		Passing	C-A-	l Y	'ds T	ΓD	Long	3	Sack
Jeff Sims	13-19)-0	144	2	37	7	1		Brennan Armstrong	2-5-0	,	40	1	20		0
Receiving	TAR	No.	Yards	Y	AC	TD	Long		Receiving	TAR	No.	Yards	Y	AC .	TD	Long
Adonicas Sanders	6	5	54	į	5	0	14	•	Dontayvion Wicks	2	1	20	8	3	0	20
Kyric McGowan	6	4	34	9	9	1	15		Ra'Shaun Henry	1	1	20	()	1	20
Kalani Norris	2	1	37		l	1	37		Keytaon Thompson	1	0	0	()	0	0
Dylan Leonard	1	1	7	;	3	0	7		Billy Kemp	1	0	0	()	0	0
Punting	No.	Yds	Avg	Loi	ng	In20	ТВ		Punting	No.	Yds	Avg	Loi	ng	In20	ТВ
David Shanahan	1	53	53.0	50	3	0	0		Jacob Finn	1	45	45.0	45	5	0	0
Punt Returns	No.		Yards		TD	L	_ong		Punt Returns	No.		Yards		TD	L	ong.
Azende Rey	1		4		0		4									
Kick Returns	No.		Yards		TD	L	_ong		Kick Returns	No.		Yards		TD	L	ong.
Tackles	UA-A	4	Total		Sacks	;	TFL		Tackles	UA-	-A	Total		Sacks	;	TFL
Jaylon King	3-0		3		0.0		0.0	,	Elliott Brown	3-0	0	3		1.0		1.0
Ayinde Eley	0-1		1		0.0		0.0		Joey Blount	2-	1	3		0.0		0.0
Djimon Brooks	0-1		1		0.0		0.0		Nick Grant	2-	1	3		0.0		0.0
Josh Robinson	0-1		1		0.0		0.0		Olasunkonmi Agunloye	1-2	2	3		0.0		0.0
Qtr Time Scoring	Play															V-H
4th 08:59 GT - #42	B.Cimaglia	a 34 y	d FG, 8-48	3, 03:2	7											3-0
4th 03:50 UVA - #2	R.Henry 2	20 yd p	bass from	#5 B. <i>A</i>	Armstr	rong (#	53 B.Farr	ell kid	ck), 9-96, 05:09							3-7
4th 01:16 GT - #5 k	C.Norris 37	yd pa	ss from #	10 J.S	ims (#	#42 B.0	Cimaglia l	(ick),	8-75, 02:34							10-7



4th 00:22 GT - #2 K.McGowan 5 yd pass from #10 J.Sims (#10 J.Sims pass from #18 P.Harris failed), 5-51, 00:54

SCORE BY QUARTERS

Team	1st	2nd	3rd	4th	Total
Virginia	7	35	7	0	49
BYU	21	17	7	21	66

SCORING SUMMARY

Qtr	Time	Scoring Play	V-H
1st	12:43	BYU - #3 J.Hall 2 yd rush (#39 J.Oldroyd kick), 4-83, 01:18	0-7
1st	11:16	BYU - #25 T.Allgeier 1 yd rush (#39 J.Oldroyd kick), 4-11, 01:18	0-14
1st	08:04	BYU - #12 P.Nacua 26 yd pass from #3 J.Hall (#39 J.Oldroyd kick), 5-74, 01:40	0-21
1st	03:22	UVA - #5 B.Armstrong 5 yd rush (#53 B.Farrell kick), 12-75, 04:42	7-21
2nd	14:13	BYU - #25 T.Allgeier 4 yd rush (#39 J.Oldroyd kick), 10-75, 04:09	7-28
2nd	12:29	UVA - #0 J.Woods 40 yd pass from #5 B.Armstrong (#53 B.Farrell kick), 4-75, 01:44	14-28
2nd	09:59	UVA - #3 D.Wicks 70 yd pass from #5 B.Armstrong (#53 B.Farrell kick), 1-65, 00:39	21-28
2nd	07:27	BYU - #39 J.Oldroyd 32 yd FG, 8-60, 02:32	21-31
2nd	05:53	UVA - #26 D.Darrington 49 yd rush (#53 B.Farrell kick), 3-75, 01:34	28-31
2nd	01:59	UVA - #5 B.Armstrong 30 yd rush (#53 B.Farrell kick), 4-77, 01:46	35-31
2nd	01:27	BYU - #45 S.Nacua 40 yd pass from #3 J.Hall (#39 J.Oldroyd kick), 3-75, 00:32	35-38
2nd	00:22	UVA - #4 B.Kemp 12 yd pass from #5 B.Armstrong (#53 B.Farrell kick), 6-75, 01:05	42-38
3rd	13:08	BYU - #25 T.Allgeier 49 yd rush (#39 J.Oldroyd kick), 4-75, 01:52	42-45
3rd	02:10	UVA - #99 K.Thompson 2 yd pass from #5 B.Armstrong (#53 B.Farrell kick), 9-80, 04:46	49-45
4th	14:49	BYU - #2 N.Pau'u 10 yd pass from #3 J.Hall (#39 J.Oldroyd kick), 8-65, 02:21	49-52
4th	14:22	BYU - #25 T.Allgeier 31 yd rush (#39 J.Oldroyd kick), 2-31, 00:16	49-59
4th	07:12	BYU - #25 T.Allgeier 4 yd rush (#39 J.Oldroyd kick), 7-65, 03:28	49-66

TIME DETAILS

Kickoff time: 08:25 PM End of Game: 11:59 PM Total elapsed: 03:34

OFFICIALS

Referee: Stuart Mullins Umpire: Johnnie Fortie Linesman: Steve Clein Line judge: Colin Formulak Back judge: Rob Luklan Field judge: Mike Cullin Side judge: George Liotus Center judge: Adam Savole Replay Official: Peter Vaas

WEATHER

Weather: Sunny 55 F Wind: North East 4 mph



FULL GAME	UVA	вүи
FIRST DOWNS	28	36
Rushing	9	18
Passing	17	16
Penalty	2	2
NET YARDS RUSHING	216	385
Rushing Attempts	25	46
Average Per Rush	8.6	8.4
Rushing Touchdowns	3	6
Yards Gained Rushing	221	388
Yards Lost Rushing	5	3
NET YARDS PASSING	372	349
Completions-Attempts-Int	24-39-2	22-37-0
Average Per Attempt	9.5	9.4
Average Per Completion	15.5	15.9
Passing Touchdowns	4	3
TOTAL OFFENSE YARDS	588	734
Total offense plays	64	83
Average Gain Per Play	9.2	8.8
Fumbles: Number-Lost	1-1	0-0
Penalties: Number-Yards	4-40	6-55
PUNTS-YARDS	3-161	2-84
Average Yards Per Punt	53.7	42.0
Net Yards Per Punt	47.3	42
Inside 20	1	0
50+ Yards	2	0
Touchbacks	0	0
Fair catch	0	0
KICKOFF-YARDS	8-512	11-712
Average Yards Per Kickoff	64.0	64.7
Net Yards Per Kickoff	38.8	40
Touchbacks	7	10
Fair Catch Yards	0	22
Punt returns: Number-Yards-TD	1-0-0	3-19-0
Average Per Return	0.0	6.3
Kickoff returns: Number-Yds-TD	0.0	0-0-0
Average Per Return	0.0	0.0
nterceptions: Number-Yds-TD	0-0-0	2-24-0
Fumble Returns: Number-Yds-TD Miscellaneous Yards	0-0-0	0-0-0
Possession Time	0	0
	25:58	34:02
1st Quarter	07:22	07:38
2nd Quarter	06:48	08:12
3rd Quarter	05:39	09:21
4th Quarter	06:09	08:51
hird-Down Conversions	4-10	6-11
Fourth-Down Conversions	2-3	1-1
Red-Zone Scores-Chances	3-3	6-8
Touchdowns	3-3	5-8
Field goals	0-3	1-8
Sacks By: Number-Yards	0-0	1-5
PAT Kicks	7-7	9-9
Field Goals	0-0	1-2
Points off Turnover	0	21



FULL GAME

VIRGINIA

RUSHING	No.	Gain	Loss	Net	TD	Lg	Avg
Brennan Armstrong	11	99	5	94	2	30	8.5
Devin Darrington	2	60	0	60	1	49	30.0
Wayne Taulapapa	4	32	0	32	0	17	8.0
Keytaon Thompson	5	23	0	23	0	8	4.6
Jay Woolfolk	2	6	0	6	0	6	3.0
Jelani Woods	1	1	0	1	0	1	1.0
Totals:	25	221	5	216	3	49	8.6

PASSING			C-A	I	Yds	TD	Lo	ong	Sack
Brennan Armstrong			22-3	4-2	337	4	7	70	1
Jay Woolfolk			2-5	5-0 35		0 2		20	0
	Tot	als:	24-3	9-2	372	4	7	70	1
RECEIVING			TAR	No.	Yard	s Y	AC	TD	Long
Keytaon Thompson			10	9	91	5	53	1	27
Dontayvion Wicks			7	4	125	6	69	1	70
Jelani Woods			4	3	68	2	27	1	40
Billy Kemp			5	3	38	1	3	1	20
Ra'Shaun Henry			4	3	36		3	0	15
Wayne Taulapapa			1	1	9		8	0	9
Jacob Rodriguez			1	1	5		0	0	5
Grant Misch			3	0	0	-	0	0	0
Malachi Fields			2	0	0		0	0	0
	Tot	als:	37	24	372	1	73	4	70
PUNTING			No.	Yds	Avg	Lo	ng	In20	ТВ
Jacob Finn			3	161	53.7	5	9	1	0
	Tot	als:	3	161	53.7	5	9	1	0
RETURNS		Pun	t		Kickot	ff		Inter	cept
	No	Yds	Lg	No	Yds	Lg	No	Yd	s Lg
Billy Kemp	1	0	0	0	0	0	0	0	0
Totals:	1	0	0	0	0	0	0	0	0

KICKOFFS	No.	Yard	s .	Avg		ОВ
Brendan Farrell	8	512	64.0		7	1
ALL-PURPOSE	Rush	Rcv	KR	PR	IR	Total
Dontayvion Wicks	0	125	0	0	0	125
Keytaon Thompson	23	91	0	0	0	114
Brennan Armstrong	94	0	0	0	0	94
Jelani Woods	1	68	0	0	0	69

Qtr

Time

Dist

Result

FUMBLES

Virginia - Wayne Taulapapa 1-1

FIELD GOALS

BYU - None

BYU

RUSHING		No.	Gain	Loss	Net	TD	Lg	Avg
Tyler Allgeier		29	267	1	266	5	49	9.2
Jaren Hall		6	42	0	42	1	19	7.0
Puka Nacua		1	28	0	28	0	28	28.0
Lopini Katoa		5	21	0	21	0	6	4.2
Neil Pau'u		2	19	0	19	0	11	9.5
Samson Nacua		1	7	0	7	0	7	7.0
Jackson McChesney		1	4	0	4	0	4	4.0
TEAM		1	0	2	-2	0	0	-2.0
	Totals:	46	388	3	385	6	49	8.4
PASSING		(C-A-I	Yds	TD	Lor	ng	Sack
Jaren Hall		22-37-0		22-37-0 349		52		0
	Totals	: 22	2-37-0	349	3	52		0

RECEIVING	TAR	No.	Yards	YAC	TD	Long
Puka Nacua	11	8	107	47	1	26
Samson Nacua	6	3	107	15	1	52
Neil Pau'u	6	3	39	16	1	15
Tyler Allgeier	6	3	25	30	0	11
Keanu Hill	2	2	49	5	0	32
Isaac Rex	4	2	15	13	0	8
Masen Wake	2	1	7	3	0	7
Totals:	37	22	349	129	3	52

PUNTING			No.	Yds	Avg	Lo	ng	In20	тв
Ryan Rehkow			2	84	42.0) 4	17	0	0
	Tot	als:	2	84	42.0) 4	7	0	0
RETURNS		Pun	t	ı	Kicko	ff		Inter	cept
	No	Yds	: Lg	No	Yds	Lg	N	o Yo	ls Lg
Hobbs Nyberg	3	19	10	0	0	0	0	C	0
Payton Wilgar	0	0	0	0	0	0	1	2	4 24
Drew Jensen	0	0	0	0	0	0	1	C	0
Totals:	3	19	10	0	0	0	2	2	1 24
FIELD GOALS			Qtr	Ti	me	Dis	t	Re	sult
Jacob Oldroyd			2nd	07	:27	32		GC	OOD
Jacob Oldroyd			3rd	06	:56	33		MIS	SED
KICKOFFS			No.	Ya	rds	Αv	g	ТВ	ОВ
Jacob Oldroyd			11	7	12	64.	7	10	0
ALL-PURPOSE		,	Rush	Rc	v K	R F	R	IR	Total
Tyler Allgeier			266	25	5 ()	0	0	291
Puka Nacua			28	10	7 ()	0	0	135
Samson Nacua			7	10	7 ()	0	0	114
Neil Pau'u			19	39) ()	0	0	58



FULL GAME **VIRGINIA**

#	Name	Solo	Ast	Total	Sacks-Yds	TFL-Yds	FF	FR-Yds	Int-Yds	BrUp	Blks	QBH
6	Nick Jackson	9	7	16	0.0-0	0.0-0	0	0-0	0-0	1	0	0
29	Joey Blount	5	4	9	0.0-0	0.0-0	0	0-0	0-0	0	0	0
2	De'Vante Cross	6	1	7	0.0-0	0.0-0	0	0-0	0-0	0	0	0
3	Anthony Johnson	4	2	6	0.0-0	1.0-3	0	0-0	0-0	0	0	0
9	Coen King	3	3	6	0.0-0	0.0-0	0	0-0	0-0	1	0	0
8	Darrius Bratton	5	0	5	0.0-0	0.0-0	0	0-0	0-0	3	0	0
14	Antonio Clary	3	2	5	0.0-0	0.0-0	0	0-0	0-0	0	0	0
94	Aaron Faumui	2	1	3	0.0-0	0.0-0	0	0-0	0-0	0	0	0
28	Josh Ahern	1	2	3	0.0-0	0.0-0	0	0-0	0-0	0	0	1
33	West Weeks	1	2	3	0.0-0	0.0-0	0	0-0	0-0	0	0	0
7	Noah Taylor	2	0	2	0.0-0	1.0-1	0	0-0	0-0	1	0	0
1	Nick Grant	1	1	2	0.0-0	0.0-0	0	0-0	0-0	0	0	0
13	Hunter Stewart	1	1	2	0.0-0	0.0-0	0	0-0	0-0	0	0	0
19	Olasunkonmi Agunloye	0	2	2	0.0-0	0.0-0	0	0-0	0-0	1	0	0
98	Jacob Rodriguez	1	0	1	0.0-0	0.0-0	0	0-0	0-0	0	0	0
99	Keytaon Thompson	1	0	1	0.0-0	0.0-0	0	0-0	0-0	0	0	0
21	Wayne Taulapapa	1	0	1	0.0-0	0.0-0	0	0-0	0-0	0	0	0
76	Jordan Redmond	0	1	1	0.0-0	0.0-0	0	0-0	0-0	0	0	0
91	Mandy Alonso	0	1	1	0.0-0	0.0-0	0	0-0	0-0	0	0	0
	Totals	46	30	76	0.0-0	2.0-4	0	0-0	0-0	7	0	1

BYU

#	Name		Solo	Ast	Total	Sacks-Yds	TFL-Yds	FF	FR-Yds	Int-Yds	BrUp	Blks	QBH
49	Payton Wilgar		6	5	11	0.0-0	0.0-0	0	0-0	1-24	0	0	0
33	Ben Bywater		3	6	9	0.0-0	0.0-0	0	0-0	0-0	0	0	0
10	Morgan Pyper		4	3	7	0.0-0	0.0-0	0	0-0	0-0	0	0	0
0	Jakob Robinson		3	0	3	0.0-0	0.0-0	0	0-0	0-0	1	0	0
98	Gabe Summers		2	1	3	0.0-0	0.0-0	0	0-0	0-0	0	0	0
28	Hayden Livingston		1	2	3	0.0-0	0.0-0	0	0-0	0-0	0	0	0
38	Jackson Kaufusi		0	3	3	0.0-0	0.0-0	0	0-0	0-0	0	0	0
12	Malik Moore		1	1	2	0.0-0	0.0-0	0	0-0	0-0	0	0	0
92	Tyler Batty		1	1	2	0.0-0	0.0-0	0	0-0	0-0	0	0	0
94	John Nelson		1	1	2	0.5-2	0.5-2	0	0-0	0-0	0	0	0
46	Drew Jensen		0	2	2	0.0-0	0.0-0	0	0-0	1-0	0	0	0
31	Max Tooley		0	2	2	0.0-0	0.0-0	0	0-0	0-0	0	0	0
5	Chris Jackson		1	0	1	0.0-0	0.0-0	0	0-0	0-0	0	0	0
58	Uriah Leiataua		1	0	1	0.0-0	0.0-0	1	1-0	0-0	0	0	0
18	Kaleb Hayes		0	1	1	0.0-0	0.0-0	0	0-0	0-0	1	0	0
62	Atunaisa Mahe		0	1	1	0.0-0	0.0-0	0	0-0	0-0	0	0	0
51	Alden Tofa		0	1	1	0.5-3	0.5-3	0	0-0	0-0	0	0	0
53	Fisher Jackson		0	0	0	0.0-0	0.0-0	0	0-0	0-0	2	0	0
95	Caden Haws		0	0	0	0.0-0	0.0-0	0	0-0	0-0	1	0	0
57	Josh Larsen		0	0	0	0.0-0	0.0-0	0	0-0	0-0	0	0	1
		Totals	24	30	54	1.0-5	1.0-5	1	1-0	2-24	5	0	1



VIRGINIA

			Drive	Started		Drive I	Ended	Consu	med
Team	Qtr	Spot	Time	Obtained	Spot	Time	How lost	PI - Yds	TOP
UVA	1st	UVA25	15:00	Kickoff	UVA32	14:01	Punt	3 - 7	00:59
UVA		UVA25	12:43	Kickoff	UVA25	12:34	Interception	1 - 0	00:09
UVA		UVA25	11:16	Kickoff	UVA29	09:44	Punt	3 - 4	01:32
UVA		UVA25	08:04	Kickoff	BYU00	03:22	*TOUCHDOWN	12 - 75	04:42
UVA	2nd	UVA25	14:13	Kickoff	BYU00	12:29	*TOUCHDOWN	4 - 75	01:44
UVA		UVA35	10:38	Punt	BYU00	09:59	*TOUCHDOWN	1 - 65	00:39
UVA		UVA25	07:27	Kickoff	BYU00	05:53	*TOUCHDOWN	3 - 75	01:34
UVA		UVA23	03:45	Punt	BYU00	01:59	*TOUCHDOWN	4 - 77	01:46
UVA		UVA25	01:27	Kickoff	BYU00	00:22	*TOUCHDOWN	6 - 75	01:05
UVA	3rd	UVA25	13:08	Kickoff	UVA29	12:15	Punt	3 - 4	00:53
UVA		UVA20	06:56	FieldGoalMissed	BYU00	02:10	*TOUCHDOWN	9 - 80	04:46
UVA	4th	UVA25	14:49	Kickoff	UVA31	14:38	Fumble	1 - 6	00:11
UVA		UVA25	14:22	Kickoff	UVA49	10:40	Interception	7 - 24	03:42
UVA		UVA25	07:12	Kickoff	BYU34	04:56	Downs	7 - 41	02:16

Virginia	Q1	Q2	Q3	Q4	H1	H2	Total
Time of possession	07:22	06:48	05:39	06:09	14:10	11:48	25:58
3rd down conversions	1-4	1-1	0-2	2-3	2-5	2-5	4-10
Average field position	UVA25	UVA27	UVA23	UVA25	UVA26	UVA24	UVA25
4th down conversions	1-1	0-0	1-1	0-1	1-1	1-2	2-3

BYU

			Drive Sta	rted		Drive E	Ended	Consui	med
Team	Qtr	Spot	Time	Obtained	Spot	Time	How lost	PI - Yds	TOP
BYU	1st	BYU17	14:01	Punt	UVA00	12:43	*TOUCHDOWN	4 - 83	01:18
BYU		UVA11	12:34	Interception	UVA00	11:16	*TOUCHDOWN	4 - 11	01:18
BYU		BYU26	09:44	Punt	UVA00	08:04	*TOUCHDOWN	5 - 74	01:40
BYU		BYU25	03:22	Kickoff	UVA00	14:13	*TOUCHDOWN	10 - 75	04:09
BYU	2nd	BYU25	12:29	Kickoff	BYU33	10:38	Punt	3 - 8	01:51
BYU		BYU25	09:59	Kickoff	UVA15	07:27	*FIELD GOAL	8 - 60	02:32
BYU		BYU25	05:53	Kickoff	BYU40	03:45	Punt	6 - 15	02:08
BYU		BYU25	01:59	Kickoff	UVA00	01:27	*TOUCHDOWN	3 - 75	00:32
BYU		BYU25	00:22	Kickoff	BYU33	00:00	End of half	1 - 8	00:22
BYU	3rd	BYU25	15:00	Kickoff	UVA00	13:08	*TOUCHDOWN	4 - 75	01:52
BYU		BYU25	12:15	Punt	UVA16	06:56	Missed FG	13 - 59	05:19
BYU		BYU35	02:10	Kickoff	UVA00	14:49	*TOUCHDOWN	8 - 65	02:21
BYU	4th	UVA31	14:38	Fumble	UVA00	14:22	*TOUCHDOWN	2 - 31	00:16
BYU		BYU35	10:40	Interception	UVA00	07:12	*TOUCHDOWN	7 - 65	03:28
BYU		BYU34	04:56	Downs	UVA16	00:00	End of half	7 - 50	04:56

BYU	Q1	Q2	Q3	Q4	H1	H2	Total
Time of possession	07:38	08:12	09:21	08:51	15:50	18:12	34:02
3rd down conversions	1-1	1-4	2-4	2-2	2-5	4-6	6-11
Average field position	BYU39	BYU25	BYU28	BYU46	BYU31	BYU37	BYU34
4th down conversions	0-0	0-0	1-1	0-0	0-0	1-1	1-1



	I		Drive	Started		Drive I	Ended	Consu	med
Team	Qtr	Spot	Time	Obtained	Spot	Time	How lost	PI - Yds	TOP
UVA	1st	UVA25	15:00	Kickoff	UVA32	14:01	Punt	3 - 7	00:59
BYU		BYU17	14:01	Punt	UVA00	12:43	*TOUCHDOWN	4 - 83	01:18
UVA		UVA25	12:43	Kickoff	UVA25	12:34	Interception	1 - 0	00:09
BYU		UVA11	12:34	Interception	UVA00	11:16	*TOUCHDOWN	4 - 11	01:18
UVA		UVA25	11:16	Kickoff	UVA29	09:44	Punt	3 - 4	01:32
BYU		BYU26	09:44	Punt	UVA00	08:04	*TOUCHDOWN	5 - 74	01:40
UVA		UVA25	08:04	Kickoff	BYU00	03:22	*TOUCHDOWN	12 - 75	04:42
BYU		BYU25	03:22	Kickoff	UVA00	14:13	*TOUCHDOWN	10 - 75	04:09
UVA	2nd	UVA25	14:13	Kickoff	BYU00	12:29	*TOUCHDOWN	4 - 75	01:44
BYU		BYU25	12:29	Kickoff	BYU33	10:38	Punt	3 - 8	01:51
UVA		UVA35	10:38	Punt	BYU00	09:59	*TOUCHDOWN	1 - 65	00:39
BYU		BYU25	09:59	Kickoff	UVA15	07:27	*FIELD GOAL	8 - 60	02:32
UVA		UVA25	07:27	Kickoff	BYU00	05:53	*TOUCHDOWN	3 - 75	01:34
BYU		BYU25	05:53	Kickoff	BYU40	03:45	Punt	6 - 15	02:08
UVA		UVA23	03:45	Punt	BYU00	01:59	*TOUCHDOWN	4 - 77	01:46
BYU		BYU25	01:59	Kickoff	UVA00	01:27	*TOUCHDOWN	3 - 75	00:32
UVA		UVA25	01:27	Kickoff	BYU00	00:22	*TOUCHDOWN	6 - 75	01:05
BYU		BYU25	00:22	Kickoff	BYU33	00:00	End of half	1 - 8	00:22
BYU	3rd	BYU25	15:00	Kickoff	UVA00	13:08	*TOUCHDOWN	4 - 75	01:52
UVA		UVA25	13:08	Kickoff	UVA29	12:15	Punt	3 - 4	00:53
BYU		BYU25	12:15	Punt	UVA16	06:56	Missed FG	13 - 59	05:19
UVA		UVA20	06:56	FieldGoalMissed	BYU00	02:10	*TOUCHDOWN	9 - 80	04:46
BYU		BYU35	02:10	Kickoff	UVA00	14:49	*TOUCHDOWN	8 - 65	02:21
UVA	4th	UVA25	14:49	Kickoff	UVA31	14:38	Fumble	1 - 6	00:11
BYU		UVA31	14:38	Fumble	UVA00	14:22	*TOUCHDOWN	2 - 31	00:16
UVA		UVA25	14:22	Kickoff	UVA49	10:40	Interception	7 - 24	03:42
BYU		BYU35	10:40	Interception	UVA00	07:12	*TOUCHDOWN	7 - 65	03:28
UVA		UVA25	07:12	Kickoff	BYU34	04:56	Downs	7 - 41	02:16
BYU		BYU34	04:56	Downs	UVA16	00:00	End of half	7 - 50	04:56



VIRGINIA	E	3YU

Pos	##	OFFENSE	Pos	##	OFFENSE
TE	0	Woods, Jelani	WR	2	Pau'u, Neil
WR	2	Henry, Ra'Shaun	QB	3	Hall, Jaren
WR	3	Wicks, Dontayvion	WR	12	Nacua, Puka
QB	5	Armstrong, Brennan	RB	25	Allgeier, Tyler
OL	54	Nelson, Ryan	WR	45	Nacua, Samson
OL	55	Oluwatimi, Olusegun	OL	52	Tukuafu, Joe
OL	69	Glaser, Chris	OL	56	Barrington, Clark
OL	70	Haskins, Bobby	OL	70	Pay, Connor
OL	72	Swoboda, Ryan	OL	71	Freeland, Blake
TE	85	Misch, Grant	OL	74	Barrington, Campbell
WR	99	Thompson, Keytaon	TE	83	Rex, Isaac
D		DEFENOE	D		DEFENOE
Pos	##	DEFENSE	Pos	##	DEFENSE
Pos DB	## 2	DEFENSE Cross, De'Vante	Pos CB	## 0	DEFENSE Robinson, Jakob
DB	2	Cross, De'Vante	СВ	0	Robinson, Jakob
DB DB	2	Cross, De'Vante Johnson, Anthony	CB DB	0 5	Robinson, Jakob Mandell, D'Angelo
DB DB LB	2 3 6	Cross, De'Vante Johnson, Anthony Jackson, Nick	CB DB LB	0 5 10	Robinson, Jakob Mandell, D'Angelo Pyper, Morgan
DB DB LB LB	2 3 6 7	Cross, De'Vante Johnson, Anthony Jackson, Nick Taylor, Noah	CB DB LB DB	0 5 10 12	Robinson, Jakob Mandell, D'Angelo Pyper, Morgan Moore, Malik
DB DB LB LB DB	2 3 6 7 8	Cross, De'Vante Johnson, Anthony Jackson, Nick Taylor, Noah Bratton, Darrius	CB DB LB DB	0 5 10 12 18	Robinson, Jakob Mandell, D'Angelo Pyper, Morgan Moore, Malik Hayes, Kaleb
DB DB LB LB DB	2 3 6 7 8 9	Cross, De'Vante Johnson, Anthony Jackson, Nick Taylor, Noah Bratton, Darrius King, Coen	CB DB LB DB LB LB	0 5 10 12 18 33	Robinson, Jakob Mandell, D'Angelo Pyper, Morgan Moore, Malik Hayes, Kaleb Bywater, Ben
DB DB LB LB DB DB LB	2 3 6 7 8 9 28	Cross, De'Vante Johnson, Anthony Jackson, Nick Taylor, Noah Bratton, Darrius King, Coen Ahern, Josh	CB DB LB DB LB LB WR	0 5 10 12 18 33 45	Robinson, Jakob Mandell, D'Angelo Pyper, Morgan Moore, Malik Hayes, Kaleb Bywater, Ben Nacua, Samson
DB DB LB LB DB DB DB DB	2 3 6 7 8 9 28 29	Cross, De'Vante Johnson, Anthony Jackson, Nick Taylor, Noah Bratton, Darrius King, Coen Ahern, Josh Blount, Joey	CB DB LB DB LB WR LB	0 5 10 12 18 33 45 49	Robinson, Jakob Mandell, D'Angelo Pyper, Morgan Moore, Malik Hayes, Kaleb Bywater, Ben Nacua, Samson Wilgar, Payton

Virginia

1-Grant, Nick, 4-Kemp, Billy, 4-Brown, Elliott, 5-Chalmers, Chayce, 10-Smiley III, Ben, 13-Stewart, Hunter, 14-Clary, Antonio, 15-Jones, Perris, 16-Woolfolk, Jay, 16-Finn, Jacob, 17-Starling, Demick, 18-Mitchell, Hayden, 19-Agunloye, Olasunkonmi, 20-Sanker, Jonas, 21-Taulapapa, Wayne, 25-White, Joseph, 26-Darrington, Devin, 30-Jackson, James, 32-Walker Jr., Ronnie, 33-Weeks, West, 41-Perry, D'Sean, 44-Wood Jr., Sackett, 47-Harrison, T.C., 52-Bissinger, Joe, 53-Farrell, Brendan, 57-Finkelston, Tucker, 59-Caracciolo, Danny, 65-Leech, Jonathan, 76-Redmond, Jordan, 86-Fields, Malachi, 98-Rodriguez, Jacob

BYU

1-Hill, Keanu, 4-Katoa, Lopini, 5-Jackson, Chris, 7-Ropati, Hinckley, 11-Herron, Isaiah, 13-Wake, Masen, 17-Criddle, Matthew, 19-Brown, Javelle, 20-Boren, Jacob, 21-McChesney, Jackson, 22-Fakahua, Mason, 23-Nyberg, Hobbs, 24-Rehkow, Ryan, 26-Price, Mitchell, 27-Finau, Sione, 28-Livingston, Hayden, 29-Willis, Shamon, 31-Tooley, Max, 32-Holker, Dallin, 34-Wilson, Josh, 36-Gunther, Talmage, 38-Kaufusi, Jackson, 39-Oldroyd, Jacob, 43-Kapisi, Jared, 45-Tanuvasa, Pepe, 46-Jensen, Drew, 51-Tofa, Alden, 53-Jackson, Fisher, 57-Larsen, Josh, 58-Leiataua, Uriah, 62-Mahe, Atunaisa, 80-Lunt, Lane, 84-Riggs, Austin, 87-Hogan, Britton, 94-Nelson, John, 95-Haws, Caden, 97-Willis, Seth



Date: Oct 30, 2021 Site: Provo, Utah

Stadium: LaVell Edwards Stadium Attendance: 57685

R4

P5

R6

P7

P8

R₁

R2

P3

P4

P9

P10

R11

1st Quarter

BYU wins toss and defers; UVA will receive; BYU will defend South end-zone. #39 J.Oldroyd kickoff 65 yards to the UVA00, Touchback.

Virginia drive starts at 15:00

- 1-10 UVA25 #99 K.Thompson rush for 2 yards gain to the UVA27 (#10 M.Pyper).
- 2-8 UVA27 #5 B.Armstrong pass incomplete to #3 D.Wicks.
- 3-8 UVA27 #5 B.Armstrong pass incomplete to #99 K.Thompson PENALTY BYU Offside (#5 D.Mandell) 5 yards from UVA27 to UVA32. NO PLAY.
- 3-3 UVA32 #5 B.Armstrong pass incomplete to #85 G.Misch.
- 4-3 UVA32 #16 J.Finn punt 59 yards to the BYU09 #23 H.Nyberg return 8 yards to the BYU17 (#98 J.Rodriguez).

3 plays, 7 yards, 00:59

BYU drive starts at 14:01

- 1-10 BYU17 #3 J.Hall pass complete to #45 S.Nacua for 52 yards to the UVA31 (#8 D.Bratton), 1ST DOWN.
 1-10 UVA31 #3 J.Hall pass complete to #12 P.Nacua for 14 yards to the UVA17 (#29 J.Blount), 1ST DOWN.
 1-10 UVA17 #3 J.Hall pass complete to #45 S.Nacua for 15 yards to the UVA02 (#2 D.Cross), 1ST DOWN.
 1-G UVA02 #3 J.Hall rush for 2 yards gain to the UVA00 TOUCHDOWN, clock 12:43.
 - UVA03 #39 J.Oldroyd kick attempt good.

Virginia 0, BYU 7.

4 plays, 83 yards, 01:18

#39 J.Oldroyd kickoff 65 yards to the UVA00, Touchback.

Virginia drive starts at 12:43

1-10 UVA25 #5 B.Armstrong pass intercepted by #49 P.Wilgar at UVA35 #49 P.Wilgar return 24 yards to the UVA11 (#99 K.Thompson).

1 plays, 0 yards, 00:09

BYU drive starts at 12:34

- 1-10 UVA11 #3 J.Hall pass incomplete to #2 N.Pau'u broken up by #6 N.Jackson.
- 2-10 UVA11 #25 T.Allgeier rush for 2 yards gain to the UVA09 (#29 J.Blount; #9 C.King).
- 3-8 UVA09 #3 J.Hall rush for 8 yards gain to the UVA01 (#6 N.Jackson), 1ST DOWN.
- 1-G UVA01 #25 T.Allgeier rush for 1 yard gain to the UVA00 TOUCHDOWN, clock 11:16.
 - UVA03 #39 J.Oldroyd kick attempt good.

Virginia 0, BYU 14.

4 plays, 11 yards, 01:18

#39 J.Oldroyd kickoff 65 yards to the UVA00, Touchback.

Virginia drive starts at 11:16

- 1-10 UVA25 #5 B.Armstrong rush for 3 yards gain to the UVA28 (#10 M.Pyper).
- 2-7 UVA28 #5 B.Armstrong pass incomplete to #3 D.Wicks.
- 3-7 UVA28 #5 B.Armstrong rush for 1 yard gain to the UVA29 (#98 G.Summers).
- 4-6 UVA29 #16 J.Finn punt 55 yards to the BYU16 #23 H.Nyberg return 10 yards to the BYU26 (#21 W.Taulapapa). 3 plays, 4 yards, 01:32

BYU drive starts at 09:44

1-10 BYU26 #3 J.Hall pass complete to #25 T.Allgeier for 11 yards to the BYU37 (#6 N.Jackson; #9 C.King), 1ST DOWN.

1-10 BYU37 #25 T.Allgeier rush for 8 yards gain to the BYU45 (#29 J.Blount).

- 2-2 BYU45 #25 T.Allgeier rush for 12 yards gain to the UVA43 (#6 N.Jackson), 1ST DOWN.
- 1-10 UVA43 #3 J.Hall pass complete to #1 K.Hill for 17 yards to the UVA26 (#1 N.Grant), 1ST DOWN.
- 1-10 UVA26 #3 J.Hall pass complete to #12 P.Nacua for 26 yards to the UVA00 TOUCHDOWN, clock 08:04, 1ST DOWN.
 - UVA03 #39 J.Oldroyd kick attempt good.

Virginia 0, BYU 21.

5 plays, 74 yards, 01:40

#39 J.Oldroyd kickoff 65 yards to the UVA00, Touchback. Virginia drive starts at 08:04

- 1-10 UVA25 #5 B.Armstrong pass complete to #2 R.Henry for 9 yards to the UVA34 (#49 P.Wilgar).
- 2-1 UVA34 #21 W.Taulapapa rush for 17 yards gain to the BYU49 (#49 P.Wilgar; #33 B.Bywater), 1ST DOWN.

1-10 BYU49 #5 B.Armstrong pass incomplete to #86 M.Fields.

- 2-10 BYU49 #5 B.Armstrong rush for 9 yards gain to the BYU40 (#38 J.Kaufusi; #46 D.Jensen).
- 3-1 BYU40 #5 B.Armstrong pass incomplete to #3 D.Wicks.
- 4-1 BYU40 #21 W.Taulapapa rush for 3 yards gain to the BYU37 (#46 D.Jensen; #38 J.Kaufusi), 1ST DOWN.

1-10 BYU37 #5 B.Armstrong pass incomplete broken up by #53 F.Jackson.

2-10 BYU37 #5 B.Armstrong pass complete to #3 D.Wicks for 21 yards to the BYU16 (#12 M.Moore; #33 B.Bywater), 1ST DOWN.

1-10 BYU16 #5 B.Armstrong rush for 4 yards gain to the BYU12 (#92 T.Batty).

- 2-6 BYU12 #5 B.Armstrong pass complete to #99 K.Thompson for 5 yards to the BYU07 (#49 P.Wilgar; #28 H.Livingston).
- 3-1 BYU07 #5 B.Armstrong pass complete to #99 K.Thompson for 2 yards to the BYU05 (#28 H.Livingston), 1ST DOWN.
- 1-G BYU05 #5 B.Armstrong rush for 5 yards gain to the BYU00 TOUCHDOWN, clock 03:22.

BYU03 #53 B.Farrell kick attempt good.

Virginia 7, BYU 21.

12 plays, 75 yards, 04:42

(03:22) Timeout.

#53 B.Farrell kickoff 65 yards to the BYU00, Touchback.

BYU drive starts at 03:22

(03:22) Timeout.

- 1-10 BYU25 #3 J.Hall pass complete to #2 N.Pau'u for 14 yards to the BYU39 (#2 D.Cross), 1ST DOWN.
- 1-10 BYU39 #3 J.Hall pass complete to #12 P.Nacua for 11 yards to the BYU50 (#8 D.Bratton), 1ST DOWN.

1-10 BYU50 #25 T.Allgeier rush for 6 yards gain to the UVA44 (#29 J.Blount).

2-4 UVA44 #25 T.Allgeier rush for 5 yards gain to the UVA39 (#6 N.Jackson; #9 C.King), 1ST DOWN.

1-10 UVA39 #4 L.Katoa rush for 4 yards gain to the UVA35 (#91 M.Alonso; #6 N.Jackson) PENALTY UVA Offside (#94 A.Faumui) 5 yards from UVA39 to UVA34. NO PLAY.





Date: Oct 30, 2021 Site: Provo, Utah Stadium: LaVell Edwards Stadium

Attendance: 57685

1-5 UVA34 #4 L.Katoa rush for 4 yards gain to the UVA30 (#7 N.Taylor).

R12

2-1 UVA30 #3 J.Hall rush for 3 yards gain to the UVA27 (#19 O.Agunloye; #28 J.Ahern), 1ST DOWN.
1-10 UVA27 #3 J.Hall pass incomplete to #13 M.Wake broken up by #9 C.King.
2-10 UVA27 #3 J.Hall pass complete to #2 N.Pau'u for 15 yards to the UVA12 (#2 D.Cross), 1ST DOWN.

P13

		Time		1st D	owns		Conve	rsions			
Summary	Score	Poss	R	Р	X	Т	3rd	4td	Rushing	Passing	Penalties
Virginia	7	07:22	2	2	0	4	1-4	1-1	8-44	4-11-1-37	1-5
BYŬ	21	07:38	4	9	0	13	1-1	0-0	10-51	9-11-0-175	1-5



Date: Oct 30, 2021 Site: Provo, Utah Stadium: LaVell Edwards Stadium Attendance: 57685

0-21

7-21

													,	uu	
FIRST QUARTER									UVA				BYU		
Score									7				21		
FIRST DOWNS									4				13		
RUSHES-YARDS (NE	T)								8-44				10-51		
PASSING YDS (NET))								37				175		
Passes Cmp-Att-Int									4-11-1				9-11-0)	
TOTAL OFFENSE PL	AYS-YA	RDS							19-81				21-226	ŝ	
Fumble Returns-Yards	3								0-0				0-0		
Punt Returns-Yards									0-0				2-18		
Kickoff Returns-Yards	;								0-0				0-0		
Interception Returns-Y	′ards								0-0				1-24		
Punts (Number-Avg)									2-57.0				0-0.0		
Fumbles-Lost									0-0				0-0		
Penalties-Yards									1-5				1-5		
Possession Time									07:22				07:38	}	
Third-Down Conversio	ns								1 of 4				1 of 1		
Fourth-Down Conversi									1 of 1				0 of 0		
Red-Zone Scores-Cha									1-1				3-3		
rica zone ocores ona	11003	VIRG	AIMI							В	/I I		0.0		
Rushing	No.	Gain	Loss	Net	TD	Lg	Avg	Rushing	No.	Gain	Loss	Net	TD	Lg	Δ
Brennan Armstrong	5	22	0	22	1	9	4.4	Tyler Allgeier	6	34	0	34	1	12	į
Wayne Taulapapa	2	20	0	20	0	17		Jaren Hall	3	13	0	13	1	8	
Keytaon Thompson	1	2	0	2	0	2	2.0	Lopini Katoa	1	4	0	4	0	4	_
Passing	C-A-		Yds	TD	Lon		Sack	Passing	C-A	-		TD	Long	-	Sac
Brennan Armstrong	4-11-		37	0	21	9	0	Jaren Hall	9-11-		175	1	52		0
Receiving	TAR	No.	Yards	s Y	AC	TD	Long	Receiving	TAR	No.	Yards	YA	C .	TD	Lo
Keytaon Thompson	2	2	7	1	6	0	5	Puka Nacua	3	3	51	10	0	1	2
Dontayvion Wicks	4	1	21	;	3	0	21	Samson Nacua	2	2	67	15	5	0	5
Ra'Shaun Henry	1	1	9		2	0	9	Neil Pau'u	3	2	29	12	2	0	1
Grant Misch	1	0	0		0	0	0	Keanu Hill	1	1	17	4	ļ	0	1
Punting	No.	Yds	Avg	Lo	na	In20	ТВ	Punting	No.	Yds	Avg	Lon	ıa	In20	
Jacob Finn	2	114	57.0	5:		1	0	· 49			79		9	0	
Punt Returns	No.		Yards		TD		Long	Punt Returns	No.		Yards		TD	L	.ong
							- J	Hobbs Nyberg	2		18		0		10
Kick Returns	No.		Yards		TD		Long	Kick Returns	No.		Yards	-	TD	L	.ong
Tackles	UA-	Α	Total		Sacks		TFL	Tackles	UA-	·A	Total	5	Sacks		TF
Joey Blount	3-1		4		0.0		0.0	Payton Wilgar	1-2	2	3		0.0		0.
Nick Jackson	2-2)	4		0.0		0.0	Ben Bywater	0-2	2	2		0.0		0.
Coen King	0-3	3	3		0.0		0.0	Drew Jensen	0-2	2	2		0.0		0.
De'Vante Cross	3-0)	3		0.0		0.0	Hayden Livingston	1-1		2		0.0		0.
Qtr Time Scoring	Play														٧
1st 12:43 BYU - #3		/d rush	ı (#39 J.C	ldrovd	kick).	4-83.	01:18								0
1st 11:16 BYU - #2															0-
	3	, -	(,	,,									



1st 08:04 BYU - #12 P.Nacua 26 yd pass from #3 J.Hall (#39 J.Oldroyd kick), 5-74, 01:40

1st 03:22 UVA - #5 B.Armstrong 5 yd rush (#53 B.Farrell kick), 12-75, 04:42

Date: Oct 30, 2021 Site: Provo, Utah

Stadium: LaVell Edwards Stadium Attendance: 57685

P19

2nd Quarter

(03:22) Timeout. 1-10 UVA12 #3 J.Hall pass complete to #83 I.Rex for 8 yards to the UVA04 (#8 D.Bratton). UVA04 #25 T.Allgeier rush for 4 yards gain to the UVA00 TOUCHDOWN, clock 14:13, 1ST DOWN. 2-2 R14 UVA03 #39 J.Oldroyd kick attempt good. Virginia 7, BYU 28. 10 plays, 75 yards, 04:09 #39 J.Oldroyd kickoff 65 yards to the UVA00, Touchback. Virginia drive starts at 14:13 1-10 UVA25 #5 B.Armstrong rush for 19 yards gain to the UVA44 (#10 M.Pyper), 1ST DOWN. R5 #5 B.Armstrong pass complete to #99 K.Thompson for 7 yards to the BYU49 (#0 J.Robinson). 1-10 UVA44 BYU49 #5 B.Armstrong pass complete to #21 W.Taulapapa for 9 yards to the BYU40 (#33 B.Bywater), 1ST DOWN. P6 1-10 BYU40 #5 B.Armstrong pass complete to #0 J.Woods for 40 yards to the BYU00 TOUCHDOWN, clock 12:29, 1ST DOWN. P7 BYU03 #53 B.Farrell kick attempt good Virginia 14, BYU 28. 4 plays, 75 yards, 01:44 #53 B.Farrell kickoff 65 yards to the BYU00, Touchback. BYU drive starts at 12:29 (12:29) Timeout by UVA 1-10 BYU25 #25 T.Allgeier rush for 7 yards gain to the BYU32 (#29 J.Blount; #14 A.Clary). BYU32 #25 T.Allgeier rush for 1 yard gain to the BYU33 (#28 J.Ahern). 2-3 (11:33) Timeout by BYU. BYU33 #3 J.Hall rush for 3 yards gain to the BYU36 (#29 J.Blount) PENALTY BYU Holding (#52 J.Tukuafu) 10 yards from BYU33 to BYU23. NO PLAY. 3-12 BYU23 #3 J.Hall rush for 10 yards gain to the BYU33 (#6 N.Jackson; #33 W.Weeks). (10:47) Timeout by UVA. BYU33 #24 R.Rehkow punt 47 yards to the UVA20 #4 B.Kemp return 0 yards to the UVA20 (#5 C.Jackson) PENALTY BYU X15 Targeting (#5 C.Jackson) 15 yards from UVA20 to UVA35, 1ST DOWN. 3 plays, 8 yards, 01:51 Virginia drive starts at 10:38 1-10 UVA35 #5 B.Armstrong rush for 11 yards gain to the UVA46 (#0 J.Robinson; #10 M.Pyper) PENALTY UVA Illegal Shift 5 yards from UVA35 to UVA30. NO PLAY. 1-15 UVA30 #5 B.Armstrong pass complete to #3 D.Wicks for 70 yards to the BYU00 TOUCHDOWN, clock 09:59, 1ST DOWN. **P8** BYU03 #53 B.Farrell kick attempt good Virginia 21, BYU 28. 1 plays, 65 yards, 00:39 #53 B.Farrell kickoff 65 yards to the BYU00, Touchback. BYU drive starts at 09:59 1-10 BYU25 #3 J.Hall pass incomplete to #12 P.Nacua PENALTY UVA Pass Interference (#3 A.Johnson) 15 yards from BYU25 to X16 BYU40, 1ST DOWN. NO PLAY. 1-10 BYU40 #3 J.Hall pass complete to #83 I.Rex for 7 yards to the BYU47 (#14 A.Clary). 2-3 BYU47 #3 J.Hall pass complete to #12 P.Nacua for 16 yards to the UVA37 (#2 D.Cross), 1ST DOWN. P17 1-10 UVA37 #3 J.Hall pass incomplete to #12 P.Nacua. 2-10 UVA37 #25 T.Allgeier rush for 3 yards gain to the UVA34 (#6 N.Jackson; #33 W.Weeks) UVA34 #3 J.Hall pass incompleté to #1 K.Hill PENALTY UVA Roughing The Passer (#41 D.Perry) 15 yards from UVA34 to UVA19, X18 3-7 1ST DOWN. NO PLAY. 1-10 UVA19 #25 T.Allgeier rush for 4 yards gain to the UVA15 (#6 N.Jackson). UVA15 #3 J.Hall pass incomplete to #25 T.Allgeier QB hurried by #28 J.Ahern. 2-6 UVA15 #3 J.Hall pass incomplete to #12 P.Nacua broken up by #19 O.Agunloye. UVA15 #39 J.Oldroyd field goal attempt from 32 yards GOOD, clock 07:3 Virginia 21, BYU 31 8 plays, 60 yards, 02:32 (07:27) Timeout. #39 J.Oldroyd kickoff 62 yards to the UVA03 fair catch by #98 J.Rodriguez at UVA03. Virginia drive starts at 07:27 1-10 UVA25 #5 B.Armstrong sacked for loss of 5 yards to the UVA20 (#92 T.Batty) PENALTY BYU Offside (#45 P.Tanuvasa) 5 yards from UVA25 to UVA30. NO PLAY. 1-5 UVA30 #5 B.Armstrong pass complete to #99 K.Thompson for 9 yards to the UVA39 (#49 P.Wilgar), 1ST DOWN. P9 1-10 UVA39 #5 B.Armstrong pass complete to #2 R.Henry for 12 yards to the BYU49 (#33 B.Bywater; #18 K.Hayes), 1ST DOWN. P10 1-10 BYU49 #26 D.Darrington rush for 49 yards gain to the BYU00 TOUCHDOWN, clock 05:53, 1ST DOWN. R11 BYU03 #53 B.Farrell kick attempt good. Virginia 28, BYU 31. 3 plays, 75 yards, 01:34 #53 B.Farrell kickoff 65 yards to the BYU00, Touchback. BYU drive starts at 05:53 1-10 BYU25 #3 J.Hall pass complete to #12 P.Nacua for 1 yard to the BYU26 (#3 A.Johnson). BYU26 #3 J.Hall pass incomplete to #2 N.Pau'u broken up by #8 D.Bratton.

(05:17) Timeout by BYU.

- BYU26 #3 J.Hall pass complete to #25 T.Allgeier for 11 yards to the BYU37 (#2 D.Cross), 1ST DOWN.
- 1-10 BYU37 #3 J.Hall pass incomplete to #12 P.Nacua.
- 2-10 BYU37 #3 J.Hall pass complete to #25 T.Allgeier for 3 yards to the BYU40 (#6 N.Jackson).
- 3-7 BYU40 #3 J.Hall pass incomplete to #45 S.Nacua.
- 4-7 BYU40 #24 R.Rehkow punt 37 yards to the UVA23, out of bounds.

6 plays, 15 yards, 02:08



Date: Oct 30, 2021 Site: Provo, Utah Stadium: LaVell Edwards Stadium

Attendance: 57685

Virginia drive starts at 03:45

1-10 UVA23 #5 B.Armstrong pass complete to #3 D.Wicks for 21 yards to the UVA44 (#49 P.Wilgar), 1ST DOWN. P12 1-10 UVA44 #5 B.Armstrong pass complete to #4 B.Kemp for 6 yards to the UVA50 (#49 P.Wilgar). UVA50 #5 B.Armstrong pass complete to #4 B.Kemp for 20 yards to the BYU30 (#10 M.Pyper; #33 B.Bywater), 1ST DOWN. P13 1-10 BYU30 #5 B.Armstrong rush for 30 yards gain to the BYU00 TOUCHDOWN, clock 01:59, 1ST DOWN. R14 BYU03 #53 B.Farrell kick attempt good.

Virginia 35, BYU 31.

4 plays, 77 yards, 01:46

#53 B.Farrell kickoff 65 yards to the BYU00, Touchback.

BYU drive starts at 01:59

1-10 BYU25 #25 T.Allgeier rush for 13 yards gain to the BYU38 (#6 N.Jackson), 1ST DOWN. R20 1-10 BYU38 #3 J.Hall pass complete to #12 P.Nacua for 22 yards to the UVA40 (#3 A.Johnson), 1ST DOWN. P21 1-10 UVA40 #3 J.Hall pass complete to #45 S.Nacua for 40 yards to the UVA00 TOUCHDOWN, clock 01:27, 1ST DOWN. P22 UVA03 #39 J.Oldroyd kick attempt good.

Virginia 35, BYU 38.

3 plays, 75 yards, 00:32

#39 J.Oldroyd kickoff 65 yards to the UVA00, Touchback. Virginia drive starts at 01:27

1-10 UVA25 #5 B.Armstrong pass incomplete to #99 K.Thompson broken up by #0 J.Robinson.

2-10 UVA25 #21 W.Taulapapa rush for 6 yards gain to the UVA31 (#49 P.Wilgar; #33 B.Bywater).

UVA31 #5 B.Armstrong pass complete to #99 K.Thompson for 10 yards to the UVA41 (#0 J.Robinson), 1ST DOWN. P15 1-10 UVA41 #5 B.Armstrong pass complete to #99 K.Thompson for 27 yards to the BYU32 (#0 J.Robinson), 1ST DOWN. P16 #98 G.Summers injured on the play. 1-10 BYU32 #5 B.Armstrong rush for 20 yards gain to the BYU12, out of bounds, 1ST DOWN. R17

#5 D.Mandell injured on the play.

1-10 BYU12 #5 B.Armstrong pass complete to #4 B.Kemp for 12 yards to the BYU00 TOUCHDOWN, clock 00:22, 1ST DOWN. BYU03 #53 B.Farrell kick attempt good

P18

Virginia 42, BYU 38.

6 plays, 75 yards, 01:05

#53 B.Farrell kickoff 65 yards to the BYU00, Touchback.

BYU drive starts at 00:22

1-10 BYU25 #25 T.Allgeier rush for 8 yards gain to the BYU33 (#6 N.Jackson).

1 plays, 8 yards, 00:22

		Time		1st D	owns		Conve	rsions			
Summary	Score	Poss	R	Р	Χ	Т	3rd	4td	Rushing	Passing	Penalties
Virginia	35	06:48	4	10	1	15	1-1	0-0	5-124	12-13-0-243	3-35
BYŬ	17	08:12	2	4	2	8	1-4	0-0	8-50	8-14-0-108	3-30



Date: Oct 30, 2021 Site: Provo, Utah Stadium: LaVell Edwards Stadium Attendance: 57685

SECOND QUARTER									UVA				BYU	J	
Score									35				17		
FIRST DOWNS									15				8		
RUSHES-YARDS (NE	ET)								5-124				8-50)	
PASSING YDS (NET))								243				108		
Passes Cmp-Att-Int									12-13-0				8-14-	0	
TOTAL OFFENSE PL	_AYS-YA	RDS							18-367				22-15	8	
Fumble Returns-Yards	3								0-0				0-0		
Punt Returns-Yards									1-0				0-0		
Kickoff Returns-Yards	3								0-0				0-0		
Interception Returns-\	/ards								0-0				0-0		
Punts (Number-Avg)									0-0.0				2-42.	0	
Fumbles-Lost									0-0				0-0		
Penalties-Yards									3-35				3-30)	
Possession Time									06:48				08:12	2	
Third-Down Conversion	ns								1 of 1				1 of 4	4	
Fourth-Down Convers	ions								0 of 0				0 of (0	
Red-Zone Scores-Cha	ances								1-1				1-1		
		VIRG	INIA							В	'U				
Rushing	No.	Gain	Loss	Net	TD	Lg	Avg	Rushing	No.	Gain	Loss	Net	TD	Lg	Avg
Brennan Armstrong	3	69	0	69	1	30	23.0	Tyler Allgeier	7	40	0	40	1	13	5.7
Devin Darrington	1	49	0	49	1	49	49.0	Jaren Hall	1	10	0	10	0	10	10.0
Wayne Taulapapa	1	6	0	6	0	6	6.0								
Passing	C-A	A-I	Yds	TD	Lon	g	Sack	Passing	C-A	I	Yds	TD	Lon	g	Sack
Brennan Armstrong	12-1	3-0	243	3	70		0	Jaren Hall	8-14	-0	108	1	40		0
Receiving	TAR	No.	Yards	YA	C .	TD	Long	Receiving	TAR	No.	Yards	Y.	AC	TD	Long
Keytaon Thompson	5	4	53	9)	0	27	Puka Nacua	6	3	39	2	22	0	22
Billy Kemp	3	3	38	1;	3	1	20	Isaac Rex	2	2	15	1	3	0	8

Receiving	TAR	No.	Yards	YAC	TD	Long		Receiving	TAR	No.	Yards	YAC	TD	Long
Keytaon Thompson	5	4	53	9	0	27	•	Puka Nacua	6	3	39	22	0	22
Billy Kemp	3	3	38	13	1	20		Isaac Rex	2	2	15	13	0	8
Dontayvion Wicks	2	2	91	66	1	70		Tyler Allgeier	3	2	14	23	0	11
Jelani Woods	1	1	40	20	1	40		Samson Nacua	2	1	40	0	1	40
Punting	No.	Yds	Avg	Long	In20	ТВ		Punting	No.	Yds	Avg	Long	In20	ТВ
								Ryan Rehkow	2	84	42.0	47	0	0
Punt Returns	No.		Yards	TD	L	ong		Punt Returns	No.		Yards	TD	I	Long
Billy Kemp	1		0	0		0								

Billy Kemp	1	0	0	0		·		·	
Kick Returns	No.	Yards	TD	Long	Kick Returns	No.	Yards	TD	Long
Tackles	UA-A	Total	Sacks	TFL	Tackles	UA-A	Total	Sacks	TFL
Nick Jackson	4-2	6	0.0	0.0	Ben Bywater	1-3	4	0.0	0.0
Anthony Johnson	2-0	2	0.0	0.0	Payton Wilgar	3-1	4	0.0	0.0
Antonio Clary	1-1	2	0.0	0.0	Jakob Robinson	3-0	3	0.0	0.0
De'Vante Cross	2-0	2	0.0	0.0	Morgan Pyper	1-1	2	0.0	0.0
Qtr Time Scoring	Play								V-H
2nd 14:13 BYU - #2	5 T.Allgeier 4	yd rush (#39 J	.Oldroyd kick	(), 10-75, 04:	09				0-7
2nd 12:29 UVA - #0	J.Woods 40 y	d pass from #	5 B.Armstror	ng (#53 B.Far	rell kick), 4-75, 01:44				7-7
2nd 09:59 UVA - #3	D.Wicks 70 y	d pass from #	5 B.Armstron	ıg (#53 B.Farı	rell kick), 1-65, 00:39				14-7
2nd 07:27 BYU - #3	9 J.Oldroyd 32	yd FG, 8-60,	02:32						14-10
2nd 05:53 UVA - #2	6 D.Darrington	49 yd rush (#	53 B.Farrell k	kick), 3-75, 0	1:34				21-10
2nd 01:59 UVA - #5	B.Armstrong	30 yd rush (#5	3 B.Farrell ki	ck), 4-77, 01:	:46				28-10
2nd 01:27 BYU - #45 S.Nacua 40 yd pass from #3 J.Hall (#39 J.Oldroyd kick), 3-75, 00:32									28-17
2nd 00:22 UVA - #4	B.Kemp 12 yo	d pass from #	5 B.Armstron	g (#53 B.Farr	rell kick), 6-75, 01:05				35-17



Date: Oct 30, 2021 Site: Provo, Utah dium: LaVell Edwards Stadium

Stadium: LaVell Edwards Stadium
Attendance: 57685

P23

R24

R25

R26

R27

R28

P19

P20

R21

R29

R30

3rd Quarter

#53 B.Farrell kickoff 65 yards to the BYU00, Touchback.

BYU drive starts at 15:00

1-10 BYU25 #25 T.Allgeier rush for 1 yard loss to the BYU24 (#7 N.Taylor).

2-11 BYU24 #3 J.Hall pass complete to #12 P.Nacua for 20 yards to the BYU44 (#6 N.Jackson), 1ST DOWN.

1-10 BYU44 #45 S.Nacua rush for 7 yards gain to the UVA49 (#9 C.King).

2-3 UVA49 #25 T.Allgeier rush for 49 yards gain to the UVA00 TOUCHDOWN, clock 13:08, 1ST DOWN.

UVA03 #39 J.Oldroyd kick attempt good.

Virginia 42, BYU 45.

4 plays, 75 yards, 01:52

#39 J.Oldroyd kickoff 65 yards to the UVA00, Touchback.

Virginia drive starts at 13:08

- 1-10 UVA25 #99 K.Thompson rush for 4 yards gain to the UVA29 (#49 P.Wilgar; #33 B.Bywater).
- 2-6 UVA29 #5 B.Armstrong pass incomplete to #4 B.Kemp.
- 3-6 UVA29 #5 B.Armstrong pass incomplete to #2 R.Henry broken up by #18 K.Hayes.
- 4-6 UVA29 #16 J.Finn punt 47 yards to the BYU24 #23 H.Nyberg return 1 yard to the BYU25 (#1 N.Grant; #3 A.Johnson). 3 plays, 4 yards, 00:53

BYU drive starts at 12:15

(12:15) Timeout.

- 1-10 BYU25 #25 T.Allgeier rush for 5 yards gain to the BYU30 (#9 C.King).
- 2-5 BYU30 #25 T.Allgeier rush for 7 yards gain to the BYU37 (#29 J.Blount; #3 A.Johnson), 1ST DOWN.
- 1-10 BYU37 #12 P.Nacua rush for 28 yards gain to the UVA35 (#2 D.Cross; #6 N.Jackson), out of bounds, 1ST DOWN.
- 1-10 UVA35 #2 N.Pau'u rush for 8 yards gain to the UVA27 (#29 J.Blount), out of bounds.
- 2-2 UVA27 #4 L.Katoa rush for 2 yards gain to the UVA25 (#76 J.Redmond; #94 A.Faumui), 1ST DOWN.
- 1-10 UVA25 #4 L.Katoa rush for 6 yards gain to the UVA19 (#6 N.Jackson).
- 2-4 UVA19 #4 L.Katoa rush for 3 yards gain to the UVA16 (#6 N.Jackson; #91 M.Alonso).
- 3-1 UVA16 #3 J.Hall rush for 0 yards to the UVA16 (#94 A.Faumui).
- 4-1 UVA16 #25 T.Allgeier rush for 3 yards gain to the UVA13 (#6 N.Jackson; #28 J.Ahern), 1ST DOWN.
- 1-10 UVA13 #3 J.Hall pass incomplete to #25 T.Allgeier.
- 2-10 UVA13 #3 J.Hall pass incomplete to #25 T.Allgeier broken up by #7 N.Taylor.
- 3-10 UVA13 #3 J.Hall pass complete to #12 P.Nacua for 3 yards loss to the UVA16 (#3 A.Johnson).
- 4-13 UVA16 #39 J.Oldroyd field goal attempt from 33 yards NO GOOD, clock 06:56.

13 plays, 59 yards, 05:19

Virginia drive starts at 06:56

(06:56) Timeout.

- 1-10 UVA20 #5 B.Armstrong pass complete to #98 J.Rodriguez for 5 yards to the UVA25, End Of Play.
- 2-5 UVA25 #5 B.Armstrong pass complete to #99 K.Thompson for 17 yards to the UVA42 (#92 T.Batty; #28 H.Livingston), 1ST DOWN.
- 1-10 UVA42 #5 B.Armstrong pass complete to #3 D.Wicks for 13 yards to the BYU45, End Of Play, 1ST DOWN. The previous play is under review. The ruling on the field is confirmed.
- 1-10 BYU45 #26 D.Darrington rush for 11 yards gain to the BYU34 (#94 J.Nelson), 1ST DOWN.
- 1-10 BYU34 #99 K.Thompson rush for 8 yards gain to the BYU26 (#31 M.Tooley; #38 J.Kaufusi)
- 2-2 BYU26 #5 B.Armstrong pass incomplete to #3 D.Wicks PENALTY BYU Pass Interference (#29 S.Willis) 15 yards from BYU26 to X22 BYU11, 1ST DOWN. NO PLAY.
- 1-10 BYU11 #5 B.Armstrong rush for 4 yards gain to the BYU07 (#33 B.Bywater).
- 2-6 BYU07 #99 K.Thompson rush for 4 yards gain to the BYU03 (#10 M.Pyper)
- 3-2 BYU03 #0 J.Woods rush for 1 yard gain to the BYU02 (#98 G.Summers; #62 A.Mahe).
- 4-1 BYU02 #5 B.Armstrong pass complete to #99 K.Thompson for 2 yards to the BYU00 TOUCHDOWN, clock 02:10, 1ST DOWN. P23 BYU03 #53 B.Farrell kick attempt good.

Virginia 49, BYU 45.

9 plays, 80 yards, 04:46

(02:10) Timeout.

#53 B.Farrell kickoff 57 yards to the BYU08, out of bounds.

BYU drive starts at 02:10

- 1-10 BYU35 #3 J.Hall pass incomplete to #2 N.Pau'u.
- 2-10 BYU35 #25 T.Allgeier rush for 31 yards gain to the UVA34, out of bounds, 1ST DOWN.
- 1-10 UVA34 #3 J.Hall pass incomplete to #45 S.Nacua broken up by #8 D.Bratton.
- 2-10 UVA34 #4 L.Katoa rush for 6 yards gain to the UVA28 (#9 C.King).

#9 C.King injured on the play.

- 3-4 UVA28 #25 T.Allgeier rush for 19 yards gain to the UVA09 (#94 A.Faumui), 1ST DOWN.
- 1-G UVA09 #25 T.Allgeier rush for 4 yards gain to the UVA05 (#6 N.Jackson).

		Time		1st D	owns		Conve	rsions			
Summary	Score	Poss	R	Р	X	Т	3rd	4td	Rushing	Passing	Penalties
Virginia	7	05:39	1	3	1	5	0-2	1-1	6-32	4-6-0-37	0-0
BYŬ	7	09:21	7	1	0	8	1-3	1-1	16-177	2-6-0-17	1-15



Date: Oct 30, 2021 Site: Provo, Utah Stadium: LaVell Edwards Stadium Attendance: 57685

THIRD QUARTER										UVA				BYU	J	
Score										7				7		
FIRST DOWNS										5				8		
RUSHES-YARDS (NE	T)									6-32				16-17	77	
PASSING YDS (NET))									37				17		
Passes Cmp-Att-Int										4-6-0				2-6-0	0	
TOTAL OFFENSE PL	.AYS-YA	RDS								12-69				22-19	94	
Fumble Returns-Yards	3									0-0				0-0		
Punt Returns-Yards										0-0				1-1		
Kickoff Returns-Yards	i									0-0				0-0		
Interception Returns-Y	'ards									0-0				0-0		
Punts (Number-Avg)										1-47.0				0-0.0	0	
Fumbles-Lost										0-0				0-0		
Penalties-Yards										0-0				1-15	5	
Possession Time										05:39				09:2	1	
Third-Down Conversio	ns									0 of 2				1 of	3	
Fourth-Down Conversi	ions									1 of 1				1 of	1	
Red-Zone Scores-Cha	inces									1-1				1-2		
		VIRGI	NIA								BY	U				
Rushing	No.	Gain	Loss	Net	TD	Lg	Avg		Rushing	No.	Gain	Loss	Net	TD	Lg	Avg
Keytaon Thompson	3	16	0	16	0	8	5.3	=	Tyler Allgeier	8	118	1	117	1	49	14.6
Devin Darrington	1	11	0	11	0	11	11.0		Puka Nacua	1	28	0	28	0	28	28.0
Brennan Armstrong	1	4	0	4	0	4	4.0		Lopini Katoa	4	17	0	17	0	6	4.2
Jelani Woods	1	1	0	1	0	1	1.0		Neil Pau'u	1	8	0	8	0	8	8.0
Passing	C-A-	I Y	ds ⁻	TD	Lon	g	Sack		Passing	C-A	λ-I Υ	′ds	TD	Lon	g	Sack
Brennan Armstrong	4-6-0) 3	37	1	17		0	-	Jaren Hall	2-6	-0	17	0	20		0
Receiving	TAR	No.	Yards	S Y	AC	TD	Long		Receiving	TAF	No.	Yards	s Y	AC	TD	Long
Keytaon Thompson	2	2	19	2	23	1	17		Puka Nacua	2	2	17	1	5	0	20
Dontayvion Wicks	1	1	13		0	0	13		Tyler Allgeier	2	0	0	(0	0	0
Jacob Rodriguez	1	1	5		0	0	5		Neil Pau'u	1	0	0		0	0	0

Kick Returns	No.	Yards	TD	Long
Tackles	UA-A	Total	Sacks	TFL
Nick Jackson	3-3	6	0.0	0.0
Aaron Faumui	2-1	3	0.0	0.0
Anthony Johnson	1-2	3	0.0	1.0
Coen King	3-0	3	0.0	0.0
Qtr Time Scoring Pl	ay			

0

Yds

47

0

Avg

47.0

Yards

0

Long

47

TD

0

In20

0

0

TB

0

Long

1

No.

1

No.

Billy Kemp

Jacob Finn

Punt Returns

Punting

3						-9	9
Tyler Allgeier	8	118	1	117	1	49	14.6
Puka Nacua	1	28	0	28	0	28	28.0
Lopini Katoa	4	17	0	17	0	6	4.2
Neil Pau'u	1	8	0	8	0	8	8.0
Passing	C-A-	l Y	ds	TD	Long	l	Sack
Jaren Hall	2-6-0) -	17	0	20		0
Receiving	TAR	No.	Yards	s YA	C .	TD	Long
Receiving Puka Nacua	TAR 2	No.	Yards 17	5 YA 15		TD 0	Long 20
					5		
Puka Nacua	2	2	17	15	5	0	20
Puka Nacua Tyler Allgeier	2	2	17	15 0	5	0	20
Puka Nacua Tyler Allgeier Neil Pau'u	2 2 1	2 0 0	17 0 0	15 0 0	5	0 0 0	20 0 0

Punt Returns	No.	Yards	TD	Long
Hobbs Nyberg	1	1	0	1
Kick Returns	No.	Yards	TD	Long
Tackles	UA-A	Total	Sacks	TFL
Ben Bywater	1-1	2	0.0	0.0
Atunaisa Mahe	0-1	1	0.0	0.0
Gabe Summers	0-1	1	0.0	0.0
Hayden Livingston	0-1	1	0.0	0.0
				V-H

3rd 13:08 BYU - #25 T.Allgeier 49 yd rush (#39 J.Oldroyd kick), 4-75, 01:52 3rd 02:10 UVA - #99 K.Thompson 2 yd pass from #5 B.Armstrong (#53 B.Farrell kick), 9-80, 04:46

7-7

0-7



Date: Oct 30, 2021 Site: Provo, Utah

Stadium: LaVell Edwards Stadium Attendance: 57685

R31

R24

R25

R32

P33

P34

P26

P27

R35

R37

4th Quarter

UVA05 PENALTY BYU False Start (#74 C.Barrington) 5 yards from UVA05 to UVA10. NO PLAY.

UVA10 #3 J.Hall pass incomplete to #83 I.Rex.

3-G UVA10 #3 J.Hall pass complete to #2 N.Pau'u for 10 yards to the UVA00 TOUCHDOWN, clock 14:49.

UVA03 #39 J.Oldroyd kick attempt good.

Virginia 49, BYU 52.

8 plays, 65 yards, 02:21

#39 J.Oldroyd kickoff 65 yards to the UVA00, Touchback.

Virginia drive starts at 14:49

1-10 UVA25 #21 W.Taulapapa rush for 6 yards gain to the UVA31 fumbled by #21 W.Taulapapa at UVA32 forced by #58 U.Leiataua recovered by BYU #58 U.Leiataua at UVA31, End Of Play. The previous play is under review. The ruling on the field is confirmed.

1 plays, 6 yards, 00:11

BYU drive starts at 14:38

1-10 UVA31 #3 J.Hall pass incomplete to #45 S.Nacua broken up by #8 D.Bratton.

2-10 UVA31 #25 T.Allgeier rush for 31 yards gain to the UVA00 TOUCHDOWN, clock 14:22, 1ST DOWN.

UVA03 #39 J.Oldroyd kick attempt good.

Virginia 49, BYU 59.

2 plays, 31 yards, 00:16

(14:22) Timeout.

#39 J.Oldroyd kickoff 65 yards to the UVA00, Touchback.

Virginia drive starts at 14:22

1-10 UVA25 #5 B.Armstrong pass complete to #0 J.Woods for 8 yards to the UVA33 (#10 M.Pyper; #49 P.Wilgar).

UVA33 #5 B.Armstrong pass incomplete to #85 G.Misch.

UVA33 #99 K.Thompson rush for 5 yards gain to the UVA38 (#33 B.Bywater), 1ST DOWN. 1-10 UVA38 #5 B.Armstrong sacked for loss of 5 yards to the UVA33 (#51 A.Tofa, #94 J.Nelson)

2-15 UVA33 #5 B.Armstrong pass complete to #99 K.Thompson for 12 yards to the UVA45 (#49 P.Wilgar).

3-3 UVA45 #5 B.Armstrong rush for 4 yards gain to the UVA49 (#49 P.Wilgar), 1ST DOWN.

1-10 UVA49 #5 B.Armstrong pass intercepted by #46 D.Jensen at BYU35, End Of Play.

7 plays, 24 yards, 03:42

BYU drive starts at 10:40

1-10 BYU35 #25 T.Allgeier rush for 7 yards gain to the BYU42 (#29 J.Blount; #14 A.Clary).

#2 N.Pau'u rush for 11 yards gain to the UVA47 (#2 D.Cross), 1ST DOWN. 2-3

1-10 UVA47 #3 J.Hall pass complete to #1 K.Hill for 32 yards to the UVA15 (#8 D.Bratton), out of bounds, 1ST DOWN.

1-10 UVA15 #3 J.Hall pass incomplete to #83 I.Rex.

2-10 UVA15 #25 T.Allgeier rush for 4 yards gain to the UVA11 (#14 A.Clary).

UVA11 #3 J.Hall pass complete to #13 M.Wake for 7 yards to the UVA04 (#29 J.Blount), 1ST DOWN. 3-6

UVA04 #25 T.Allgeier rush for 4 yards gain to the UVA00 TOUCHDOWN, clock 07:12. 1-G

UVA03 #39 J.Oldroyd kick attempt good.

Virginia 49, BYU 66

7 plays, 65 yards, 03:28

(07:12) Timeout.

#39 J.Oldroyd kickoff 65 yards to the UVA00, Touchback.

Virginia drive starts at 07:12

1-10 UVA25 #16 J.Woolfolk rush for 0 yards to the UVA25 (#98 G.Summers).

2-10 UVA25 #16 J.Woolfolk pass complete to #2 R.Henry for 15 yards to the UVA40 (#31 M.Tooley; #10 M.Pyper), 1ST DOWN.

1-10 UVA40 #16 J.Woolfolk pass complete to #0 J.Woods for 20 yards to the BYU40 (#12 M.Moore), 1ST DOWN.

#4 B.Kemp injured on the play.

(05:58) Timeout.

1-10 BYU40 #16 J. Woolfolk rush for 6 yards gain to the BYU34, End Of Play.

BYU34 #16 J.Woolfolk pass incomplete to #86 M.Fields broken up by #53 F.Jackson. 2-4

BYU34 #16 J.Woolfolk pass incomplete to #85 G.Misch broken up by #95 C.Haws QB hurried by #57 J.Larsen.

BYU34 #16 J.Woolfolk pass incomplete to #0 J.Woods.

7 plays, 41 yards, 02:16

BYU drive starts at 04:56

(04:56) Timeout.

1-10 BYU34 #25 T.Allgeier rush for 14 yards gain to the BYU48 (#3 A.Johnson), 1ST DOWN.

1-10 BYU48 #25 T.Allgeier rush for 6 yards gain to the UVA46 (#33 W.Weeks).

UVA46 #25 T.Allgeier rush for 5 yards gain to the UVA41 (#19 O.Agunloye; #13 H.Stewart), 1ST DOWN. R36

1-10 UVA41 #25 T.Allgeier rush for 4 yards gain to the UVA37 (#14 A.Clary).

UVA37 #21 J.McChesney rush for 4 yards gain to the UVA33 (#13 H.Stewart)

UVA33 #3 J.Hall rush for 19 yards gain to the UVA14 (#8 D.Bratton), 1ST DOWN.

1-10 UVA14 Kneel down by BYU at UVA16 for loss of 2 yards.

7 plays, 50 yards, 04:56

		Time		1st D	owns		Conve	rsions			
Summary	Score	Poss	R	Р	X	Т	3rd	4td	Rushing	Passing	Penalties
Virginia	0	06:09	2	2	0	4	2-3	0-1	6-16	4-9-1-55	0-0
RYĬJ	21	08:51	5	2	0	7	3-3	0-0	12-107	3-6-0-49	1-5



4th 14:22 BYU - #25 T.Allgeier 31 yd rush (#39 J.Oldroyd kick), 2-31, 00:16

4th 07:12 BYU - #25 T.Allgeier 4 yd rush (#39 J.Oldroyd kick), 7-65, 03:28

Date: Oct 30, 2021 Site: Provo, Utah Stadium: LaVell Edwards Stadium Attendance: 57685

0-14

0-21

FOURTH QUARTER								l	JVA				BYU	I		
Score									0				21			
FIRST DOWNS									4				7			
RUSHES-YARDS (NE	T)							(6-16				12-10	7		
PASSING YDS (NET)									55				49			
Passes Cmp-Att-Int								4	-9-1			3-6-0				
TOTAL OFFENSE PL	.AYS-YAF	RDS						1	5-71				18-15	6		
Fumble Returns-Yards	;								0-0			0-0				
Punt Returns-Yards									0-0				0-0			
Kickoff Returns-Yards									0-0				0-0			
Interception Returns-Y	'ards								0-0				1-0			
Punts (Number-Avg)								C	-0.0				0-0.0)		
Fumbles-Lost									1-1				0-0			
Penalties-Yards									0-0				1-5			
Possession Time								0	6:09				08:5	1		
Third-Down Conversion	ns							2	of 3				3 of 3	3		
Fourth-Down Conversi	ons							0	of 1				0 of (0		
Red-Zone Scores-Cha	nces								0-0				1-2			
	,	VIRGI	NIA							ву	U					
Rushing	No.	Gain	Loss	Net	TD	Lg	Avg	Rushing	No.	Gain	Loss	Net	TD	Lg	Avg	
Jay Woolfolk	2	6	0	6	0	6	3.0	Tyler Allgeier	8	75	0	75	2	31	9.4	
Wayne Taulapapa	1	6	0	6	0	6	6.0	Jaren Hall	1	19	0	19	0	19	19.0	
Keytaon Thompson	1	5	0	5	0	5	5.0	Neil Pau'u	1	11	0	11	0	11	11.0	
Brennan Armstrong	2	4	5	-1	0	4	-0.5	Jackson McChesney	1	4	0	4	0	4	4.0	
Passing	C-A-I	Υ	ds .	ΓD	Long	j	Sack	Passing	C-A-I	Υ	′ds T	ΓD	Long	3	Sack	
Jay Woolfolk	2-5-0	3	35	0	20		0	Jaren Hall	3-6-0		49	1	32		0	
Brennan Armstrong	2-4-1	2	20	0	12		1									
Receiving	TAR	No.	Yards	YA	AC	TD	Long	Receiving	TAR	No.	Yards	Y	AC	TD	Long	
Jelani Woods	3	2	28	7	7	0	20	Keanu Hill	1	1	32	-	1	0	32	
Ra'Shaun Henry	1	1	15	()	0	15	Neil Pau'u	1	1	10	4	4	1	10	
Keytaon Thompson	1	1	12	5	5	0	12	Masen Wake	1	1	7	;	3	0	7	
Grant Misch	2	0	0	()	0	0	Isaac Rex	2	0	0	(0	0	0	
Punting	No.	Yds	Avg	Lor	ng	In20	ТВ	Punting	No.	Yds	Avg	Loi	ng	In20	ТВ	
Punt Returns	No.		Yards		TD		Long	Punt Returns	No.		Yards		TD	L	.ong	
Kick Returns	No.		Yards		TD		Long	Kick Returns	No.		Yards		TD	L	.ong	
Tackles	UA-A	١	Total	;	Sacks		TFL	Tackles	UA-	Α	Total		Sacks		TFL	
Antonio Clary	2-1		3		0.0		0.0	Payton Wilgar	2-1		3		0.0		0.0	
Darrius Bratton	2-0		2		0.0		0.0	Morgan Pyper	0-2		2		0.0		0.0	
Hunter Stewart	1-1		2		0.0		0.0	Alden Tofa 0-1 1			0.5		0.5			
Joey Blount	1-1		2		0.0		0.0	Ben Bywater	1-0		1		0.0		0.0	
Qtr Time Scoring I	Plav							,							V-H	
		0 vd pa	occ from	#3 I H	all (#3	9 1 0	ldrovd kick	x), 8-65, 02:21							0-7	



SCORE BY QUARTERS

Team	1st	2nd	3rd	4th	Total
Notre Dame	7	14	7	0	28
Virginia	0	0	0	3	3

SCORING SUMMARY

Qtr	Time	Scoring Play	V-H
1st	04:53	UND - #87 M.Mayer 6 yd pass from #17 J.Coan (#39 J.Doerer kick), 6-43, 02:40	7-0
2nd	14:11	UND - #0 B.Lenzy 4 yd pass from #17 J.Coan (#39 J.Doerer kick), 7-60, 03:28	14-0
2nd	04:33	UND - #23 K.Williams 22 yd rush (#39 J.Doerer kick), 9-80, 04:13	21-0
3rd	01:41	UND - #4 K.Austin 15 yd pass from #17 J.Coan (#39 J.Doerer kick), 5-61, 02:20	28-0
4th	12:16	UVA - #53 B.Farrell 34 yd FG, 10-59, 04:25	28-3

TIME DETAILS

Kickoff time: 07:44 PM End of Game: 10:44 PM Total elapsed: 03:00

OFFICIALS

Referee: Duane Heydt Umpire: Jim Eckl Linesman: Brian Perry Line judge: Colin Formulak Back judge: Michael Griffith Field judge: Jim Biddle Side judge: Tony Tarantini Center judge: Tee Jones Replay Official: Bob Welch

WEATHER

Weather: Sunny



FULL GAME	UND	UVA
FIRST DOWNS	22	17
Rushing	9	9
Passing	12	8
Penalty	1	0
NET YARDS RUSHING	249	82
Rushing Attempts	38	30
Average Per Rush	6.6	2.7
Rushing Touchdowns	1	0
Yards Gained Rushing	260	123
Yards Lost Rushing	11	41
NET YARDS PASSING	174	196
Completions-Attempts-Int	18-23-1	18-34-2
Average Per Attempt	7.6	5.8
Average Per Completion	9.7	10.9
Passing Touchdowns	3	0
TOTAL OFFENSE YARDS	423	278
Total offense plays	61	64
Average Gain Per Play	6.9	4.3
Fumbles: Number-Lost	1-1	1-0
Penalties: Number-Yards	4-32	6-51
PUNTS-YARDS	1-34	4-136
Average Yards Per Punt	34.0	34.0
Net Yards Per Punt	34	34
Inside 20	0	1
50+ Yards	0	1
Touchbacks	0	0
Fair catch	0	2
KICKOFF-YARDS	5-313	2-130
Average Yards Per Kickoff	62.6	65.0
Net Yards Per Kickoff	39.4	45.5
Touchbacks	0	1
Fair Catch Yards	72	0
Punt returns: Number-Yards-TD	1-0-0	0-0-0
Average Per Return	0.0	0.0
Kickoff returns: Number-Yds-TD	1-14-0	2-44-0
Average Per Return	14.0	22.0
Interceptions: Number-Yds-TD	2-14-0	1-0-0
Fumble Returns: Number-Yds-TD	0-0-0	0-0-0
Miscellaneous Yards	0	0
Possession Time	29:41	30:19
1st Quarter	10:45	04:15
2nd Quarter	06:18	08:42
3rd Quarter	04:40	10:20
4th Quarter	07:58	07:02
Third-Down Conversions	7-11	5-14
Fourth-Down Conversions	1-3	1-3
Red-Zone Scores-Chances	3-4	1-2
	3-4 3-4	
Touchdowns		0-2
Field goals	0-4	1-2
Sacks By: Number-Yards	7-34	0-0
PAT Kicks	4-4	0-0
Field Goals	0-0	1-2
Points off Turnover	0	0



FULL GAME

NOTRE DAME

RUSHING		١	No.	Gain	ı	Loss	Ne	t	TD	L	.g	Avg
Kyren Williams			14	73		3	70)	1	2	22	5.0
Logan Diggs			9	67		3	64		0	2	26	7.1
Lorenzo Styles			1	37		0	37	'	0	3	37	37.0
Chris Tyree			6	32		0	32	2	0		8	5.3
Braden Lenzy			1	31		0	31		0	3	31	31.0
Tyler Buchner			3	13		3	10)	0		7	3.3
Jack Coan			3	7		0	7		0		5	2.3
TEAM			1	0		2	-2		0		0	-2.0
	Totals	:: :	38	260		11	249	9	1	3	37	6.6
PASSING		-	С	-A-I		Yds	TE)	Lo	ng	;	Sack
Jack Coan			15	-20-1		132	3		1	16		0
Tyler Buchner			3	-3-0		42	0		4	22		0
	Tota	ls:	18	-23-1		174	3		- 2	22		0
RECEIVING			TAI	R No	э.	Yard	ls `	ΥA	C	TD) [ong
Michael Mayer			7	7	7	84		3	5	1		22
Kevin Austin			4	3	3	38		5	5	1		15
Braden Lenzy			3	3	3	23		1	1	1		13
Kyren Williams			2	2	2	15		ć	9	0		9
Mitchell Evans			1	1		8		6	6	0		8
Lorenzo Styles			4	1		4		()	0		4
Chris Tyree			1	1		2		6	6	0		2
	Tota	ls:	22	1	8	174	1	7	2	3		22
PUNTING			No.	. Yo	is	Avg	L	o.	ng	ln:	20	ТВ
Jay Bramblett			1	3	4	34.0)	34	4	()	0
	Tota		1	3		34.0	- 1	34	4 0			0
RETURNS		un	-			Kicko				Inte		ept
		Yds		9	lo	Yds	L	_	No	Y	'ds	Lg
Kyren Williams	1	0	C)	0	0		0		0	0
Chris Tyree	0	0	C		1	14	14	•	0		0	0
Ramon Henderson	0	0	C)	0	0		1		0	0
DJ Brown	0	0	C)	0	0		1	+	14	14
Totals:	1	0	0		1	14	14		2	- 1	14	14
FIELD GOALS			Qi	tr	T	ime	- 1	Dis	st		Res	ult

KICKOFFS	No.	Yard	s .	Avg	ТВ	ОВ
Jonathan Doerer	5	313		62.6	0	0
ALL-PURPOSE	Rush	Rcv	KR	PR	IR	Total
Kyren Williams	70	15	0	0	0	85
Michael Mayer	0	84	0	0	0	84
Logan Diggs	64	0	0	0	0	64
Braden Lenzy	31	23	0	0	0	54

FUMBLES

Notre Dame - Tyler Buchner 1-1 Virginia - Keytaon Thompson 1-0

VIRGINIA

RUSHING	No.	Gain	Loss	Net	TD	Lg	Avg
Mike Hollins	9	44	0	44	0	11	4.9
Jay Woolfolk	16	56	41	15	0	12	0.9
Devin Darrington	2	12	0	12	0	11	6.0
Keytaon Thompson	3	11	0	11	0	6	3.7
Jelani Woods	0	0	0	0	0	0	0.0
Totals:	30	123	41	82	0	12	2.7

PASSING		C-A	I	Yds	T	D	Long	l	Sack
Jay Woolfolk		18-3	3-2	196		0	28		7
Dontayvion Wicks		0-1-	-0	0		0	0		0
Tota	als:	18-3	4-2	196		0	28		7
RECEIVING		TAR	No.	Yard	ls	YA	С ТІ)	Long
Keytaon Thompson		12	9	110)	36	0		28
Billy Kemp		4	4	37		32	0		19
Dontayvion Wicks		6	2	32		1	0		17
Jelani Woods		6	2	13		4	0		9
Ra'Shaun Henry		5	1	4		1	0		4
Jacob Rodriguez		1	0	0		0	0		0
Tota	als:	34	18	196	6	74	. 0		28

PUNTING		No.	Yds	Avg	Lo	ng	In20	ТВ		
Jacob Finn			4	136	34.0	5	0	1	0	
	Tot	als:	4	136	34.0	5	0	1	0	
RETURNS		Punt		ı	Cickof	f	I	Intercept		
	No	Yds	Lg	No	Yds	Lg	No	Yds	Lg	
Billy Kemp	0	0	0	2	44	23	0	0	0	
Anthony Johnson	0	0	0	0	0	0	1	0	0	
Totals:	0	0	0	2	44	23	1	0	0	

FIELD GOALS	Qtr	Time	e l	Dist	Re	sult	
Brendan Farrell	3rd	11:3	2	44	MIS	SSED	
Brendan Farrell	4th	12:10	6	34	GC	OOD	
KICKOFFS	No.	Yard	s .	Avg	TB	ОВ	
Brendan Farrell	2	130		65.0	1	0	
ALL-PURPOSE	Rush	Rcv	KR	PR	IR	Total	
Keytaon Thompson	11	110	0	0	0	121	
Billy Kemp	0	37	44	0	0	81	
Mike Hollins	44	0	0	0	0	44	
WIIIC FIORITIS		-					



FULL GAME NOTRE DAME

#	Name		Solo	Ast	Total	Sacks-Yds	TFL-Yds	FF	FR-Yds	Int-Yds	BrUp	Blks	QBH
52	Bo Bauer		4	5	9	1.5-8	1.5-8	0	0-0	0-0	1	0	0
9	Justin Ademilola		4	1	5	1.5-4	1.5-4	0	0-0	0-0	0	0	0
26	Xavier Watts		4	1	5	0.0-0	0.0-0	0	0-0	0-0	0	0	0
5	Cam Hart		3	2	5	0.0-0	0.0-0	0	0-0	0-0	1	0	0
24	Jack Kiser		2	2	4	0.0-0	0.0-0	1	0-0	0-0	2	0	0
32	Prince Kollie		2	2	4	0.0-0	0.0-0	0	0-0	0-0	0	0	0
27	JD Bertrand		1	3	4	0.0-0	0.0-0	0	0-0	0-0	0	0	0
11	Ramon Henderson		1	3	4	0.0-0	0.5-4	0	0-0	1-0	0	0	0
12	Jordan Botelho		1	3	4	0.0-0	0.0-0	0	0-0	0-0	0	0	0
99	Rylie Mills		1	3	4	2.0-15	2.0-15	0	0-0	0-0	0	0	0
6	Clarence Lewis		3	0	3	1.0-6	1.0-6	0	0-0	0-0	0	0	0
2	DJ Brown		2	1	3	0.0-0	0.0-0	0	0-0	1-14	0	0	0
10	Isaiah Pryor		1	2	3	0.0-0	0.0-0	0	0-0	0-0	1	0	0
56	Howard Cross III		2	0	2	1.0-1	1.0-1	0	0-0	0-0	0	0	0
28	TaRiq Bracy		2	0	2	0.0-0	0.0-0	0	0-0	0-0	0	0	0
31	Nana Osafo-Mensah		0	2	2	0.0-0	0.0-0	0	0-0	0-0	0	0	0
3	Houston Griffith		0	1	1	0.0-0	0.0-0	0	0-0	0-0	0	0	0
57	Jayson Ademilola		0	1	1	0.0-0	0.5-3	0	0-0	0-0	0	0	0
44	Kahanu Kia		0	1	1	0.0-0	0.0-0	0	0-0	0-0	0	0	0
7	Isaiah Foskey		0	1	1	0.0-0	0.0-0	0	0-0	0-0	0	0	0
41	Kurt Hinish		0	0	0	0.0-0	0.0-0	0	0-0	0-0	0	0	1
		Totals	33	34	67	7.0-34	8.0-41	1	0-0	2-14	5	0	1

VIRGINIA

#	Name		Solo	Ast	Total	Sacks-Yds	TFL-Yds	FF	FR-Yds	Int-Yds	BrUp	Blks	QBH
6	Nick Jackson		3	6	9	0.0-0	0.0-0	0	0-0	0-0	0	0	0
29	Joey Blount		3	4	7	0.0-0	1.0-1	0	0-0	0-0	0	0	0
14	Antonio Clary		1	5	6	0.0-0	0.0-0	0	0-0	0-0	0	0	0
1	Nick Grant		3	2	5	0.0-0	1.0-3	0	0-0	0-0	0	0	0
7	Noah Taylor		1	4	5	0.0-0	0.5-1	0	1-0	0-0	0	0	1
28	Josh Ahern		1	4	5	0.0-0	0.0-0	0	0-0	0-0	0	0	0
8	Darrius Bratton		3	1	4	0.0-0	0.0-0	0	0-0	0-0	0	0	0
4	Elliott Brown		2	2	4	0.0-0	0.0-0	0	0-0	0-0	1	0	0
3	Anthony Johnson		2	2	4	0.0-0	0.0-0	0	0-0	1-0	0	0	0
13	Hunter Stewart		1	3	4	0.0-0	0.0-0	0	0-0	0-0	0	0	0
9	Coen King		3	0	3	0.0-0	0.0-0	0	0-0	0-0	1	0	0
33	West Weeks		0	3	3	0.0-0	0.0-0	0	0-0	0-0	0	0	0
31	Mike Green		1	1	2	0.0-0	0.0-0	0	0-0	0-0	0	0	0
91	Mandy Alonso		0	2	2	0.0-0	0.5-1	0	0-0	0-0	0	0	0
94	Aaron Faumui		1	0	1	0.0-0	0.0-0	0	0-0	0-0	0	0	0
26	Devin Darrington		1	0	1	0.0-0	0.0-0	0	0-0	0-0	0	0	0
2	Ra'Shaun Henry		1	0	1	0.0-0	0.0-0	0	0-0	0-0	0	0	0
10	Ben Smiley III		0	1	1	0.0-0	0.0-0	0	0-0	0-0	0	0	0
		Totals	27	40	67	0.0-0	3.0-6	0	1-0	1-0	2	0	1



NOTRE DAME

		Drive Started				Drive	Consumed		
Team	Qtr	Spot	Time	Obtained	Spot	Time	How lost	PI - Yds	TOP
UND	1st	UND25	15:00	Kickoff	UVA21	09:34	Downs	12 - 54	05:26
UND		UVA43	07:33	Punt	UVA00	04:53	*TOUCHDOWN	6 - 43	02:40
UND		UND40	02:39	Punt	UVA00	14:11	*TOUCHDOWN	7 - 60	03:28
UND	2nd	UND20	08:46	Downs	UVA00	04:33	*TOUCHDOWN	9 - 80	04:13
UND		UND15	01:16	Interception	UND32	00:00	End of half	3 - 17	01:16
UND	3rd	UND26	11:32	FieldGoalMissed	UND17	10:53	Interception	29	00:39
UND		UND17	09:16	Punt	UND24	07:35	Punt	3 - 7	01:41
UND		UND39	04:01	Downs	UVA00	01:41	*TOUCHDOWN	5 - 61	02:20
UND	4th	UND07	12:16	Kickoff	UVA08	08:13	Fumble	7 - 85	04:03
UND		UND42	07:00	Punt	UVA36	03:34	Downs	6 - 22	03:26
UND		UND14	00:29	Interception	UND12	00:00	End of half	12	00:29

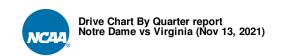
Notre Dame	Q1	Q2	Q3	Q4	H1	H2	Total
Time of possession	10:45	06:18	04:40	07:58	17:03	12:38	29:41
3rd down conversions	4-6	2-2	1-2	0-1	6-8	1-3	7-11
Average field position	UND41	UND18	UND27	UND21	UND31	UND24	UND27
4th down conversions	1-2	0-0	0-0	0-1	1-2	0-1	1-3

VIRGINIA

			Drive Sta	rted		Drive Ended			med
Team	Qtr	Spot	Time	Obtained	Spot	Time	How lost	PI - Yds	TOP
UVA	1st	UVA21	09:34	Downs	UVA29	07:33	Punt	3 - 8	02:01
UVA		UVA25	04:53	Kickoff	UVA21	02:39	Punt	34	02:14
UVA	2nd	UVA31	14:11	Kickoff	UND20	08:46	Downs	10 - 49	05:25
UVA		UVA11	04:33	Kickoff	UVA40	01:16	Interception	6 - 29	03:17
UVA	3rd	UVA25	15:00	Kickoff	UND26	11:32	Missed FG	9 - 49	03:28
UVA		UVA40	10:53	Interception	UND50	09:16	Punt	5 - 10	01:37
UVA		UVA42	07:35	Punt	UND39	04:01	Downs	9 - 19	03:34
UVA		UVA25	01:41	Kickoff	UND16	12:16	*FIELD GOAL	10 - 59	04:25
UVA	4th	UVA08	08:13	Fumble	WA08	07:00	Punt	3 - 0	01:13
UVA		UVA36	03:34	Downs	UND25	00:29	Interception	8 - 39	03:05

Virginia	Q1	Q2	Q3	Q4	H1	H2	Total
Time of possession	04:15	08:42	10:20	07:02	12:57	17:22	30:19
3rd down conversions	0-2	2-3	3-7	0-2	2-5	3-9	5-14
Average field position	UVA23	UVA21	UVA33	UVA22	UVA22	UVA29	UVA26
4th down conversions	0-0	0-1	0-1	1-1	0-1	1-2	1-3





	Drive Started			Started		Drive	Consumed		
Team	Qtr	Spot	Time	Obtained	Spot	Time	How lost	PI - Yds	TOP
UND	1st	UND25	15:00	Kickoff	UVA21	09:34	Downs	12 - 54	05:26
UVA		UVA21	09:34	Downs	UVA29	07:33	Punt	3 - 8	02:01
UND		UVA43	07:33	Punt	UVA00	04:53	*TOUCHDOWN	6 - 43	02:40
UVA		UVA25	04:53	Kickoff	UVA21	02:39	Punt	34	02:14
UND		UND40	02:39	Punt	UVA00	14:11	*TOUCHDOWN	7 - 60	03:28
UVA	2nd	UVA31	14:11	Kickoff	UND20	08:46	Downs	10 - 49	05:25
UND		UND20	08:46	Downs	UVA00	04:33	*TOUCHDOWN	9 - 80	04:13
UVA		UVA11	04:33	Kickoff	UVA40	01:16	Interception	6 - 29	03:17
UND		UND15	01:16	Interception	UND32	00:00	End of half	3 - 17	01:16
UVA	3rd	UVA25	15:00	Kickoff	UND26	11:32	Missed FG	9 - 49	03:28
UND		UND26	11:32	FieldGoalMissed	UND17	10:53	Interception	29	00:39
UVA		UVA40	10:53	Interception	UND50	09:16	Punt	5 - 10	01:37
UND		UND17	09:16	Punt	UND24	07:35	Punt	3 - 7	01:41
UVA		UVA42	07:35	Punt	UND39	04:01	Downs	9 - 19	03:34
UND		UND39	04:01	Downs	UVA00	01:41	*TOUCHDOWN	5 - 61	02:20
UVA		UVA25	01:41	Kickoff	UND16	12:16	*FIELD GOAL	10 - 59	04:25
UND	4th	UND07	12:16	Kickoff	UVA08	08:13	Fumble	7 - 85	04:03
UVA		UVA08	08:13	Fumble	UVA08	07:00	Punt	3 - 0	01:13
UND		UND42	07:00	Punt	UVA36	03:34	Downs	6 - 22	03:26
UVA		UVA36	03:34	Downs	UND25	00:29	Interception	8 - 39	03:05
UND		UND14	00:29	Interception	UND12	00:00	End of half	12	00:29



NOTRE DAME

VIRGINIA

Pos	##	OFFENSE	Pos	##	OFFENSE
WR	0	Lenzy, Braden	TE	0	Woods, Jelani
WR	4	Austin, Kevin	WR	3	Wicks, Dontayvion
QB	17	Coan, Jack	WR	4	Kemp, Billy
WR	21	Styles, Lorenzo	QB	16	Woolfolk, Jay
RB	23	Williams, Kyren	OL	54	Nelson, Ryan
OL	55	Patterson, Jarrett	OL	55	Oluwatimi, Olusegun
OL	62	Madden, Cain	OL	69	Glaser, Chris
OL	73	Kristofic, Andrew	OL	70	Haskins, Bobby
OL	75	Lugg, Josh	OL	72	Swoboda, Ryan
OL	76	Alt, Joe	TE	85	Misch, Grant
TE	87	Mayer, Michael	WR	99	Thompson, Keytaon
Pos	##	DEFENSE	Pos	##	DEFENSE
СВ	3	Griffith, Houston	DB	3	Johnson, Anthony
CB	5	Hart, Cam	LB	4	Brown, Elliott
СВ	6	Lewis, Clarence	LB	6	Jackson, Nick
DL	7	Foskey, Isaiah	LB	7	Taylor, Noah
СВ	11	Henderson, Ramon	DB	8	Bratton, Darrius
LB	24	Kiser, Jack	DB	9	King, Coen
LB	27	Bertrand, JD	LB	13	Stewart, Hunter
DL	31	Osafo-Mensah, Nana	DB	14	Clary, Antonio
DL	41	Hinish, Kurt	DB	29	Blount, Joey
LB	52	Bauer, Bo	DL	91	Alonso, Mandy
DL	57	Ademilola, Jayson	DL	94	Faumui, Aaron

Notre Dame

2-Brown, DJ, 4-Ajavon, Litchfield, 9-Ademilola, Justin, 10-Pryor, Isaiah, 12-Buchner, Tyler, 12-Botelho, Jordan, 15-Barnes, Ryan, 16-Wallace, KJ, 16-Colzie, Deion, 19-Bramblett, Jay, 22-Diggs, Logan, 24-Estime, Audric, 25-Tyree, Chris, 26-Watts, Xavier, 28-Bracy, TaRiq, 29-Salerno, Matt, 32-Kollie, Prince, 38-Sherwood, Davis, 39-Doerer, Jonathan, 44-Kia, Kahanu, 52-Correll, Zeke, 54-Lacey, Jacob, 56-Dirksen, John, 56-Cross III, Howard, 65-Vinson, Michael, 68-Carmody, Michael, 77-Carroll, Quinn, 79-Baker, Tosh, 83-Thomas, Jayden, 84-Bauman, Kevin, 85-Takacs, George, 88-Evans, Mitchell, 90-Ehrensberger, Alexander, 99-Mills, Rylie

Virginia

1-Grant, Nick, 2-Henry, Ra'Shaun, 5-Chalmers, Chayce, 7-Hollins, Mike, 10-Smiley III, Ben, 11-Armstead, Iraken, 15-Jones, Perris, 16-Finn, Jacob, 17-Starling, Demick, 18-Mitchell, Hayden, 19-Agunloye, Olasunkonmi, 20-Sanker, Jonas, 22-Gaines, Elijah, 25-White, Joseph, 26-Darrington, Devin, 27-Long, Langston, 28-Ahern, Josh, 30-Jackson, James, 31-Green, Mike, 32-Walker Jr., Ronnie, 33-Weeks, West, 34-Johnson, Donovan, 37-Klein, Darren, 41-Perry, D'Sean, 44-Wood Jr., Sackett, 51-Attaway, Ryan, 52-Bissinger, Joe, 53-Farrell, Brendan, 57-Finkelston, Tucker, 59-Caracciolo, Danny, 65-Leech, Jonathan, 82-Rawlings, Joshua, 86-Fields, Malachi, 90-Carter, Jahmeer, 98-Rodriguez, Jacob



P1

P2

R3

P4

R5

R6

P7

1st Quarter

Notre Dame wins toss and will receive; UVA will defend South end-zone.

#53 B.Farrell kickoff 65 yards to the UND00, Touchback.

Notre Dame drive starts at 15:00

1-10 UND25 #17 J.Coan pass complete to #23 K.Williams for 6 yards to the UND31 (#9 C.King).

2-4 UND31 #23 K.Williams rush for 1 yard gain to the UND32 (#29 J.Blount; #6 N.Jackson).

3-3 UND32 #17 J.Coan pass complete to #4 K.Austin for 13 yards to the UND45 (#8 D.Bratton), 1ST DOWN.

1-10 UND45 #23 K.Williams rush for 2 yards loss to the UND43 (#7 N.Taylor; #91 M.Alonso).

2-12 UND43 #17 J.Coan pass complete to #0 B.Lenzy for 13 yards to the UVA44, End Of Play, 1ST DOWN.

1-10 UVA44 #17 J.Coan pass incomplete to #21 L.Styles.

2-10 UVA44 #23 K.Williams rush for 8 yards gain to the UVA36 (#28 J.Ahern).

3-2 UVA36 #23 K.Williams rush for 6 yards gain to the UVA30 (#28 J.Ahern; #29 J.Blount), 1ST DOWN.

1-10 UVA30 #17 J.Coan rush for 2 yards gain to the UVA28 (#7 N.Taylor).

2-8 UVA28 #25 C.Tyree rush for 3 yards gain to the UVA25 (#7 N.Taylor; #29 J.Blount)

3-5 UVA25 #17 J.Coan pass complete to #21 L.Styles for 4 yards to the UVA21, End Of Play.

4-1 UVA21 #17 J.Coan rush for 0 yards to the UVÁ21 (#94 Á.Faumui). The previous play is under review. The ruling on the field stands.

12 plays, 54 yards, 05:26

Virginia drive starts at 09:34

1-10 UVA21 #99 K.Thompson rush for 1 yard gain to the UVA22 (#3 H.Griffith; #52 B.Bauer).

2-9 UVA22 #16 J.Woolfolk pass complete to #4 B.Kemp for 4 yards to the UVA26 (#52 B.Bauer; #27 J.Bertrand).

3-5 UVA26 #16 J.Woolfolk rush for 3 yards gain to the UVA29 (#9 J.Ademilola).

4-2 UVA29 #16 J.Finn punt 14 yards to the UVA43, out of bounds.

3 plays, 8 yards, 02:01

Notre Dame drive starts at 07:33

1-10 UVA43 #17 J.Coan pass complete to #87 M.Mayer for 14 yards to the UVA29 (#29 J.Blount), 1ST DOWN.

1-10 UVA29 #23 K.Williams rush for 4 yards gain to the UVA25 (#14 A.Clary; #10 B.Smiley III).

2-6 UVA25 #17 J.Coan pass incomplete to #21 L.Styles broken up by #4 É.Brown.

3-6 UVA25 #23 K.Williams rush for 5 yards gain to the UVA20 (#7 N.Taylor; #4 E.Brown).

(05:34) Timeout by UND.
4-1 UVA20 #23 K.Williams rush for 14 yards gain to the UVA06 (#7 N.Taylor; #29 J.Blount), 1ST DOWN.

1-G UVA06 #17 J.Coan pass complete to #87 M.Mayer for 6 yards to the UVA00 TOUCHDOWN, clock 04:53.

UVA03 #39 J.Doerer kick attempt good.

Notre Dame 7, Virginia 0.

6 plays, 43 yards, 02:40

#39 J.Doerer kickoff 65 yards to the UVA00 fair catch by #4 B.Kemp at UVA00.

Virginia drive starts at 04:53

1-10 UVA25 #16 J.Woolfolk pass incomplete to #3 D.Wicks PENALTY UND Offside (#99 R.Mills) 5 yards from UVA25 to UVA30. NO PLAY.

-5 UVA30 PENALTY UVA False Start (#69 C.Glaser) 5 yards from UVA30 to UVA25. NO PLAY.

1-10 UVA25 #16 J.Woolfolk pass complete to #99 K.Thompson for 5 yards to the UVA30 (#24 J.Kiser; #11 R.Henderson).

2-5 UVA30 PENALTY UVA False Start (#85 G.Misch) 5 yards from UVA30 to UVA25. NO PLAY.

2-10 UVA25 #26 D.Darrington rush for 1 yard gain to the UVA26 (#52 B.Bauer).

3-9 UVA26 #16 J.Woolfolk sacked for loss of 5 yards to the UVA21 (#52 B.Bauer).

4-14 UVA21 #16 J.Finn punt 39 yards to the UND40 #23 K.Williams return 0 yards to the UND40, End Of Play.

Notre Dame drive starts at 02:39

1-10 UND40 #17 J.Coan pass complete to #0 B.Lenzy for 6 yards to the UND46 (#8 D.Bratton).

2-4 UND46 #22 L.Diggs rush for 2 yards gain to the UND48 (#3 A.Johnson; #14 A.Clary).

3-2 UND48 #22 L.Diggs rush for 26 yards gain to the UVA26 (#4 E.Brown), out of bounds, 1ST DOWN.

1-10 UVA26 #17 J.Coan pass complete to #87 M.Mayer for 16 yards to the UVA10 (#6 N.Jackson), 1ST DOWN.

1-G UVA10 #25 C.Tyree rush for 4 yards gain to the UVA06 (#13 H.Stewart; #6 N.Jackson).

		Time		1st D	owns		Conve	rsions			
Summary	Score	Poss	R	Р	X	Т	3rd	4td	Rushing	Passing	Penalties
Notre Dame	7	10:45	3	4	0	7	3-5	1-2	13-73	8-10-0-78	1-5
Virginia	0	04:15	0	0	0	0	0-2	0-0	4-0	2-2-0-9	2-10

3 plays, -4 yards, 02:14



FIRST QUARTER	UND	UVA
Score	7	0
FIRST DOWNS	7	0
RUSHES-YARDS (NET)	13-73	4-0
PASSING YDS (NET)	78	9
Passes Cmp-Att-Int	8-10-0	2-2-0
TOTAL OFFENSE PLAYS-YARDS	23-151	6-9
Fumble Returns-Yards	0-0	0-0
Punt Returns-Yards	1-0	0-0
Kickoff Returns-Yards	0-0	0-0
Interception Returns-Yards	0-0	0-0
Punts (Number-Avg)	0-0.0	2-26.5
Fumbles-Lost	0-0	0-0
Penalties-Yards	1-5	2-10
Possession Time	10:45	04:15
Third-Down Conversions	3 of 5	0 of 2
Fourth-Down Conversions	1 of 2	0 of 0
Red-Zone Scores-Chances	2-2	0-0
NOTRE DAME	VIRGINIA	

NOTRE DAME										
Rushing	No.	Gain	Loss	Net	TD	Lg	Avg			
Kyren Williams	7	38	2	36	0	14	5.1			
Logan Diggs	2	28	0	28	0	26	14.0			
Chris Tyree	2	7	0	7	0	4	3.5			
Jack Coan	2	2	0	2	0	2	1.0			
Passing	C-A-	-1	Yds	TD	Lon	g	Sack			
Jack Coan	8-10-	-0	78	1	16		0			
Receiving	TAR	No.	Yards	YA	С	TD	Long			
Michael Mayer	3	3	36	12	2	1	16			
Braden Lenzy	2	2	19	1		0	13			
Kevin Austin	1	1	13	5		0	13			
Kyren Williams	1	1	6	8		0	6			
Punting	No.	Yds	Avg	Lon	q	In20	ТВ			

Punt Returns	No.	Yards	TD	Long
Kyren Williams	1	0	0	0
Kick Returns	No.	Yards	TD	Long
Tackles	UA-A	Total	Sacks	TFL
Bo Bauer	2-2	4	1.0	1.0
Houston Griffith	0-1	1	0.0	0.0
Jack Kiser	0-1	1	0.0	0.0
JD Bertrand	0-1	1	0.0	0.0
Qtr Time Scoring Pl	ay			

Rushing	No.	Gain	Loss	Net	TD	Lg	Avg
Keytaon Thompson	1	1	0	1	0	1	1.0
Devin Darrington	1	1	0	1	0	1	1.0
Jay Woolfolk	2	3	5	-2	0	3	-1.0

Passing	C-A-I Yds		ds TD	Lo	ng	Sack
Jay Woolfolk	2-2-0	2-0 9 0		5		1
Receiving	TAR	No.	Yards	YAC	TD	Long
Keytaon Thompson	1	1	5	0	0	5
Billy Kemp	1	1	4	10	0	4

Punting	No.	Yds	Avg	Long	In20	ТВ
Jacob Finn	2	53	26.5	39	0	0
Dunt Poturne	No		Varde	TD	1.0	na

Kick Returns	No.	Yards	TD	Long
Tackles	UA-A	Total	Sacks	TFL
Joey Blount	1-4	5	0.0	0.0
Noah Taylor	1-4	5	0.0	0.5
Nick Jackson	1-2	3	0.0	0.0
Antonio Clary	0-2	2	0.0	0.0
				V-H

1st 04:53 UND - #87 M.Mayer 6 yd pass from #17 J.Coan (#39 J.Doerer kick), 6-43, 02:40





P₁

PΘ

P10

R12

R4

R5

R13

2nd Quarter

2	-G UV	VA06	#22 L.Diggs rush for 2 yards gain to the UVA04 (#91 M.Alonso; #28 J.Ahern).	
3	-G UV	VA04	#17 J.Coan pass complete to #0 B.Lenzy for 4 yards to the UVA00 TOUCHDOWN, clock 14:11, 1ST DOWN.	P8
	U٧	VA03	#39 J.Doerer kick attempt good.	
			Notre Dame 14, Virginia 0.	

7 plays, 60 yards, 03:28

#39 J.Doerer kickoff 57 yards to the UVA08 #4 B.Kemp return 23 yards to the UVA31 (#12 J.Botelho).

Virginia drive starts at 14:11

- 1-10 UVA31 #16 J.Woolfolk sacked for loss of 1 yard to the UVA30 (#56 H.Cross III)
- 2-11 UVA30 #7 M.Hollins rush for 2 yards gain to the UVA32 (#27 J.Bertrand; #99 R.Mills).
- UVA32 #16 J.Woolfolk pass complete to #99 K.Thompson for 15 yards to the UVA47 (#2 D.Brown; #10 I.Pryor), 1ST DOWN. 3-9
- 1-10 UVA47 #7 M.Hollins rush for 3 yards gain to the UVA50 (#56 H.Cross III).
- 2-7 UVA50 #16 J.Woolfolk rush for 12 yards gain to the UND38 (#52 B.Bauer), 1ST DOWN.
- R2 1-10 UND38 #7 M.Hollins rush for 10 yards gain to the UND28 (#31 N.Osafo-Mensah; #12 J.Botelho), 1ST DOWN. R3
- 1-10 UND28 #16 J.Woolfolk pass incomplete to #2 R.Henry QB hurried by #41 K.Hinish.
- 2-10 UND28 #16 J.Woolfolk pass complete to #4 B.Kemp for 5 yards to the UND23 (#2 D.Brown).
- UND23 #16 J.Woolfolk rush for 7 yards loss to the UND30 (#11 R.Henderson; #57 J.Ademilola). 3-5
- 4-12 UND30 #16 J.Woolfolk rush for 10 yards gain to the UND20 (#24 J.Kiser) PENALTY UVA Illegal Block in Back declined. 10 plays, 49 yards, 05:25

Notre Dame drive starts at 08:46

- 1-10 UND20 #23 K.Williams rush for 1 yard loss to the UND19 (#29 J.Blount).
- 2-11 UND19 #17 J.Coan rush for 5 yards gain to the UND24 (#1 N.Grant), out of bounds.
- UND24 #17 J.Coan pass complete to #4 K.Austin for 10 yards to the UND34 (#3 A.Johnson), 1ST DOWN. 3-6
- 1-10 UND34 #17 J.Coan pass incomplete QB hurried by #7 N.Taylor.
- 2-10 UND34 #23 K.Williams rush for 5 yards gain to the UND39 (#6 N.Jackson; #8 D.Bratton).
- UND39 #17 J.Coan pass complete to #23 K.Williams for 9 yards to the UND48, End Of Play, 1ST DOWN. 3-5
- 1-10 UND48 #21 L.Styles rush for 52 yards gain to the UVA00 TOUCHDOWN nullified by penalty, clock 05:25, 1ST DOWN, PENALTY R11 UND Holding (#16 D.Colzie) 10 yards from UVA15 to UVA25.
- 1-10 UVA25 #23 K.Williams rush for 3 yards gain to the UVA22 (#9 C.King).
- UVA22 #23 K.Williams rush for 22 yards gain to the UVA00 TOUCHDOWN, clock 04:33, 1ST DOWN. 2-7
 - UVA03 #39 J.Doerer kick attempt good.

Notre Dame 21, Virginia 0.

9 plays, 80 yards, 04:13 #39 J.Doerer kickoff 64 yards to the UVA01 #4 B.Kemp return 21 yards to the UVA22 (#44 K.Kia; #32 P.Kollie) PENALTY UVA Personal Foul (#30 J.Jackson) 11 yard from UVA22 to UVA11.

Virginia drive starts at 04:33

- 1-10 UVA11 #16 J.Woolfolk pass complete to #0 J.Woods for 9 yards to the UVA20 (#10 I.Pryor).
- UVA20 #16 J.Woolfolk rush for 7 yards gain to the UVA27 (#26 X.Watts), 1ST DOWN.
- #16 J.Woolfolk rush for 6 yards gain to the UVA33 (#26 X.Watts) 1-10 UVA27
- 2-4 UVA33 PENALTY UVA Delay Of Game 5 yards from UVA33 to UVA28. NO PLAY.
- UVA28 #16 J.Woolfolk pass complete to #99 K.Thompson for 8 yards to the UVA36 (#27 J.Bertrand; #26 X.Watts). 2-9
- UVA36 #7 M.Hollins rush for 4 yards gain to the UVA40 (#9 J.Ademilola), 1ST DOWN. (01:23) Timeout by UVA.
- 1-10 UVA40 #16 J.Woolfolk pass intercepted by #11 R.Henderson at UND15, End Of Play. The previous play is under review. The ruling
 - on the field stands. 6 plays, 29 yards, 03:17

Notre Dame drive starts at 01:16

- 1-10 UND15 #25 C.Tyree rush for 5 yards gain to the UND20 (#13 H.Stewart; #4 E.Brown).
- UND20 #25 C.Tyree rush for 8 yards gain to the UND28 (#6 N.Jackson; #1 N.Grant), 1ST DOWN.
- 1-10 UND28 #25 C.Tyree rush for 4 yards gain to the UND32 (#3 A.Johnson).

3 plays, 17 yards, 01:16

		Time		1st D	owns		Conve	ersions			
Summary	Score	Poss	R	Р	X	Т	3rd	4td	Rushing	Passing	Penalties
Notre Dame	14	06:18	3	3	0	6	3-3	0-0	10-90	3-4-0-23	1-10
Virginia	0	08:42	4	1	0	5	2-3	0-1	10-46	4-6-1-37	2-16



														Allei	luarice	. 40004
SECOND QUARTER	₹									UND				UVA		
Score										14				0		
FIRST DOWNS										6				5		
RUSHES-YARDS (N	IET)								•	10-90				10-4	3	
PASSING YDS (NE	T)									23				37		
Passes Cmp-Att-Int									;	3-4-0				4-6-		
TOTAL OFFENSE F	PLAYS-YA	RDS							1	4-113				16-8	3	
Fumble Returns-Yar	ds									0-0				0-0		
Punt Returns-Yards										0-0				0-0		
Kickoff Returns-Yard	ds									0-0				2-44		
Interception Returns	-Yards									1-0				0-0		
Punts (Number-Avg)										0-0.0				0-0.0)	
Fumbles-Lost										0-0				0-0		
Penalties-Yards										1-10				2-16		
Possession Time									(06:18				08:4	2	
Third-Down Convers	ions								3	3 of 3				2 of	3	
Fourth-Down Conver	sions								(of 0				0 of	1	
Red-Zone Scores-Ch	nances									0-0				0-0		
	N	OTRE	DAME								VIRGI	NIA				
Rushing	No.	Gain	Loss	Net	TD	Lg	Avg	F	Rushing	No.	Gain	Loss	Net	TD	Lg	Avg
Lorenzo Styles	1	37	0	37	0	37	37.0	·	Jay Woolfolk	6	35	8	27	0	12	4.5
Kyren Williams	4	30	1	29	1	22	7.2	N	Mike Hollins	4	19	0	19	0	10	4.8
Chris Tyree	3	17	0	17	0	8	5.7									
Jack Coan	1	5	0	5	0	5	5.0									
Passing	C-A-	I Y	'ds	TD	Long		Sack	F	Passing	C-A-	I Y	ds ⁻	ΓD	Long	3	Sack
Jack Coan	3-4-0) :	23	1	10		0	J	Jay Woolfolk	4-6-1	3	37	0	15		1
Receiving	TAR	No.	Yard	s Y	AC 1	ΓD	Long	F	Receiving	TAR	No.	Yards	Y.	AC.	TD	Long
Kevin Austin	1	1	10		0	0	10	ŀ	Keytaon Thompson	2	2	23	1	3	0	15
Kyren Williams	1	1	9		1	0	9	J	Jelani Woods	1	1	9	4	1	0	9
Braden Lenzy	1	1	4	1	0	1	4	E	Billy Kemp	1	1	5	()	0	5
								F	Ra'Shaun Henry	1	0	0	()	0	0
Punting	No.	Yds	Avg	Lo	ng	In20	ТВ	F	Punting	No.	Yds	Avg	Lor	ng	In20	ТВ
Punt Returns	No.		Yards		TD	L	ong.	F	Punt Returns	No.		Yards		TD	L	ong
Kick Returns	No		Varde		TD	ī	ona	ı	Cick Returns	No		Varde		TD		ona

,						, ,						
						Ra'Shaun Henry	1	0	0	0	0	0
Punting	No. Yd	ls Avg	Long	In20	ГВ	Punting	No.	Yds	Avg	Long	In20	ТВ
Punt Returns	No.	Yards	TD	Long		Punt Returns	No.		Yards	TD	Lo	ong
Kick Returns	No.	Yards	TD	Long		Kick Returns	No.		Yards	TD	Lo	ong
						Billy Kemp	2		44	0	2	23
Tackles	UA-A	Total	Sacks	TF	L	Tackles	UA-A	١	Total	Sacks		TFL
Xavier Watts	2-1	3	0.0	0.)	Anthony Johnson	2-0		2	0.0		0.0
DJ Brown	1-1	2	0.0	0.)	Nick Grant	1-1		2	0.0		0.0
Howard Cross III	2-0	2	1.0	1.)	Nick Jackson	0-2		2	0.0		0.0
Isaiah Pryor	1-1	2	0.0	0.)	Coen King	1-0		1	0.0		0.0
Qtr Time Scoring	Play											V-H
2nd 14:11 UND - #0	0 B.Lenzy 4 yd	pass from #	17 J.Coan (#	#39 J.Doer	er kick), 7	7-60, 03:28						7-0
2nd 04:33 UND - #2	23 K.Williams 2	2 vd rush (#	39 J.Doerer	kick), 9-80	. 04:13							14-0



> P6 P7

> P8

R9

P11

R14

P15

R12

3rd Quarter

#39 J.Doerer kickoff 63 yards to the UVA02 fair catch by #4 B.Kemp at UVA02.

			-	4 = 00
Virginia	drive	starts	at	15:00

1-10 UVA25 #16 J.Woolfolk pass incomplete to #2 R.Henry.

2-10 UVA25 #16 J.Woolfolk pass complete to #0 J.Woods for 4 yards to the UVA29 (#52 B.Bauer; #24 J.Kiser).

3-6 UVA29 #16 J.Woolfolk pass complete to #3 D.Wicks for 15 yards to the UVA44 (#5 C.Hart), 1ST DOWN.

1-10 UVA44 #16 J.Woolfolk pass complete to #3 D.Wicks for 17 yards to the UND39 (#5 C.Hart), 1ST DOWN.

1-10 UND39 #16 J.Woolfolk pass complete to #4 B.Kemp for 19 yards to the UND20 (#5 C.Hart), 1ST DOWN.

1-10 UND20 #16 J.Woolfolk pass incomplete to #3 D.Wicks.

2-10 UND20 #16 J.Woolfolk pass incomplete to #99 K.Thompson broken up by #24 J.Kiser.

3-10 UND20 #16 J.Woolfolk sacked for loss of 6 yards to the UND26 (#99 R.Mills, #52 B.Bauer).

4-16 UND26 #53 B.Farrell field goal attempt from 44 yards NO GOOD, clock 11:32.

9 plays, 49 yards, 03:28

Notre Dame drive starts at 11:32

1-10 UND26 #23 K.Williams rush for 6 yards gain to the UND32 (#6 N.Jackson; #13 H.Stewart) PENALTY UND Holding (#87 M.Mayer) 10 yards from UND27 to UND17.

1-19 UND17 #17 J.Coan pass intercepted by #3 A.Johnson at UVA40, End Of Play.

2 plays, -9 yards, 00:39

Virginia drive starts at 10:53

1-10 UVA40 #16 J.Woolfolk pass complete to #4 B.Kemp for 9 yards to the UVA49 (#11 R.Henderson; #12 J.Botelho).

2-1 UVA49 #26 D.Darrington rush for 11 yards gain to the UND40 (#6 C.Lewis), 1ST DOWN. The previous play is under review. The ruling on the field has been overturned. The runner was down by contact (OVERTURNED PLAY: #26 D.Darrington rush for 15 yards gain to the UND36 fumbled by #26 D.Darrington at UND40 forced by #6 C.Lewis recovered by UND #6 C.Lewis at UND36, End Of Play).

1-10 UND40 #3 D.Wicks pass incomplete to #0 J.Woods broken up by #5 C.Hart.

2-10 UND40 #16 J.Woolfolk pass incomplete to #0 J.Woods broken up by #52 B.Bauer.

3-10 UND40 #16 J.Woolfolk rush for 5 yards gain to the UND35 (#52 B.Bauer) PENALTY UVA Holding (#52 J.Bissinger) 10 yards from UND40 to UND50. NO PLAY.

3-20 UND50 #16 J.Woolfolk pass incomplete to #2 R.Henry.

4-20 UND50 #16 J.Finn punt 33 yards to the UND17 fair catch by #23 K.Williams at UND17.

5 plays, 10 yards, 01:37

Notre Dame drive starts at 09:16

1-10 UND17 #23 K.Williams rush for 4 yards gain to the UND21 (#14 A.Clary; #13 H.Stewart).

2-6 UND21 #17 J.Coan pass complete to #87 M.Mayer for 3 yards to the UND24 (#9 C.King).

3-3 UND24 #17 J.Coan pass incomplete to #21 L.Styles broken up by #9 C.King.

4-3 UND24 #19 J.Bramblett punt 34 yards to the UVA42.

Virginia drive starts at 07:35

3 plays, 7 yards, 01:41

1-10 UVA42 #16 J.Woolfolk pass incomplete to #3 D.Wicks broken up by #24 J.Kiser.

2-10 UVA42 #16 J.Woolfolk rush for 8 yards gain to the UVA50 (#27 J.Bertrand), out of bounds.

3-2 UVA50 #99 K.Thompson rush for 4 yards gain to the UND46 fumbled by #99 K.Thompson at UVA50 forced by #24 J.Kiser R10 recovered by UVA #0 J.Woods at UND46, End Of Play, 1ST DOWN.

1-10 UND46 #7 M.Hollins rush for 2 yards gain to the UND44 (#31 N.Osafo-Mensah; #7 I.Foskey).

2-8 UND44 #16 J.Woolfolk pass complete to #99 K.Thompson for 11 yards to the UND33 (#26 X.Watts), 1ST DOWN.

1-10 UND33 #16 J.Woolfolk pass incomplete to #98 J.Rodriguez.

2-10 UND33 #16 J.Woolfolk pass incomplete to #99 K.Thompson.
3-10 UND33 #16 J.Woolfolk rush for 5 yards gain to the UND28 (#6 C.Lewis).

4-5 UND28 #16 J. Woolfolk sacked for loss of 11 yards to the UND39 (#99 R.Mills).

9 plays, 19 yards, 03:34

Notre Dame drive starts at 04:01

1-10 UND39 #0 B.Lenzy rush for 31 yards gain to the UVA30 (#8 D.Bratton), 1ST DOWN.

1-10 UVA30 #17 J.Coan pass complete to #87 M.Mayer for 11 yards to the UVA19 (#1 N.Grant; #33 W.Weeks), 1ST DOWN.

1-10 UVA19 #22 L.Diggs rush for 2 yards gain to the UVA17 (#33 W.Weeks; #6 N.Jackson).

2-8 UVA17 #17 J.Coan pass complete to #25 C.Tyree for 2 yards to the UVA15 (#6 N.Jackson; #3 A.Johnson).

3-6 UVA15 #17 J.Coan pass complete to #4 K.Austin for 15 yards to the UVA00 TOUCHDOWN, clock 01:41, 1ST DOWN, PENALTY P16 UVA Holding declined.

UVA03 #39 J.Doerer kick attempt good.

Notre Dame 28, Virginia 0.

5 plays, 61 yards, 02:20

#39 J.Doerer kickoff 64 yards to the UVA01 fair catch by #98 J.Rodriguez at UVA01.

Virginia drive starts at 01:41

1-10 UVA25 #16 J.Woolfolk pass complete to #2 R.Henry for 4 yards to the UVA29 (#10 I.Pryor; #5 C.Hart).

2-6 UVA29 #16 J.Woolfolk rush for 5 yards gain to the UVA34 (#32 P.Kollie), out of bounds.

3-1 UVA34 #7 M.Hollins rush for 5 yards gain to the UVA39 (#2 D.Brown), 1ST DOWN.
1-10 UVA39 #99 K.Thompson rush for 6 yards gain to the UVA45 (#52 B.Bauer).

		Time		1st D	owns		Conve	ersions			
Summary	Score	Poss	R	Р	X	Т	3rd	4td	Rushing	Passing	Penalties
Notre Dame	7	04:40	1	2	0	3	1-2	0-0	4-38	4-6-1-31	1-10
Virginia	0	10:20	3	4	0	7	3-6	0-1	10-29	7-16-0-79	1-10



Net

11

10

7

1

TD

0

0

Yards

TD

0

0

0

0

Long

19

0

TD

0

0

0

0

In20

YAC

22

1

1

Long

33

TD

TD

Sacks

0.0

0.0

Lg

11

6

5

8

Avg

11.0

5.0

3.5

0.2

Sack

2

0 Long

17

19

11

4

TB

0

Long

Long

TFL

0.0

0.0

0.0

0.0

V-H

7-0

THIRD QUARTER	UND	UVA
Score	7	0
FIRST DOWNS	3	7
RUSHES-YARDS (NET)	4-38	10-29
PASSING YDS (NET)	31	79
Passes Cmp-Att-Int	4-6-1	7-16-0
TOTAL OFFENSE PLAYS-YARDS	10-69	26-108
Fumble Returns-Yards	0-0	0-0
Punt Returns-Yards	0-0	0-0
Kickoff Returns-Yards	0-0	0-0
Interception Returns-Yards	0-0	1-0
Punts (Number-Avg)	1-34.0	1-33.0
Fumbles-Lost	0-0	1-0
Penalties-Yards	1-10	1-10
Possession Time	04:40	10:20
Third-Down Conversions	1 of 2	3 of 6
Fourth-Down Conversions	0 of 0	0 of 1
Red-Zone Scores-Chances	1-1	1-2
NOTRE DAME	VIRGINIA	

	NO	OTRE	DAME				
Rushing	No.	Gain	Loss	Net	TD	Lg	Avg
Braden Lenzy	1	31	0	31	0	31	31.0
Kyren Williams	2	5	0	5	0	4	2.5
Logan Diggs	1	2	0	2	0	2	2.0
Passing	C-A-I	I Y	ds '	TD	Lon	ıg	Sack
Jack Coan	4-6-1	1 3	31	1	15	;	0
Receiving	TAR	No.	Yards	s Y	AC	TD	Long
Michael Mayer	2	2	14		11	0	11
Kevin Austin	2	1	15		0	1	15
Chris Tyree	1	1	2		6	0	2
Lorenzo Styles	1	0	0		0	0	0
Punting	No.	Yds	Avg	Lo	ng	In20	ТВ
Jay Bramblett	1	34	34.0	3	34	0	0
Punt Returns	No.		Yards		TD	L	_ong
Kick Returns	No.		Yards		TD	L	ong
Tackles	UA-	Α	Total		Sacks	s	TFL
Cam Hart	3-1		4		0.0		0.0
Bo Bauer	1-2	2	3		0.5		0.5
Clarence Lewis	2-0)	2		0.0		0.0
Jack Kiser	1-1		2		0.0		0.0

1 0.0 1 0.0 Qtr Time Scoring Play 3rd 01:41 UND - #4 K.Austin 15 yd pass from #17 J.Coan (#39 J.Doerer kick), 5-61, 02:20



P17

		4th Quarter	
2-4	UVA45	#16 J.Woolfolk pass complete to #99 K.Thompson for 28 yards to the UND27 (#28 T.Bracy), out of bounds, 1ST DOWN.	P13
		#16 J.Woolfolk pass complete to #99 K.Thompson for 11 yards to the UND16 (#11 R.Henderson), out of bounds, 1ST	P14
		DOWN.	
		#16 J.Woolfolk pass incomplete to #0 J.Woods.	
2-10		#7 M.Hollins rush for 3 yards gain to the UND13 (#32 P.Kollie).	
3-7		#16 J.Woolfolk sacked for loss of 3 yards to the UND16 (#9 J.Ademilola).	
4-10	UND16	#53 B.Farrell field goal attempt from 34 yards GOOD, clock 12:16.	
		Notre Dame 28, Virginia 3.	
		10 plays, 59 yards, 04:25	
		#53 B.Farrell kickoff 65 yards to the UND00 #25 C.Tyree return 14 yards to the UND14 (#26 D.Darrington) PENALTY UND	
		Holding (#12 J.Botelho) 7 yards from UND14 to UND07.	
		rive starts at 12:16	
1-10		#12 T.Buchner rush for 7 yards gain to the UND14 (#14 A.Clary), out of bounds.	
2-3		#12 T.Buchner rush for 6 yards gain to the UND20 (#14 A.Clary; #33 W.Weeks), 1ST DOWN.	R17
1-10	UND20	#22 L.Diggs rush for 7 yards gain to the UND27 (#1 N.Grant).	
2-3	UND27	#12 T.Buchner pass incomplete to #0 B.Lenzy PENALTY UVA Pass Interference (#20 J.Sanker) 15 yards from UND27 to	X18
		UND42, 1ST DOWN. NO PLAY.	
		#12 T.Buchner pass complete to #87 M.Mayer for 22 yards to the UVA36 (#6 N.Jackson), 1ST DOWN.	P19
1-10	UVA36	#22 L.Diggs rush for 19 yards gain to the UVA17 (#29 J.Blount), 1ST DOWN.	R20
		#12 T.Buchner pass complete to #87 M.Mayer for 12 yards to the UVA05 (#6 N.Jackson), out of bounds, 1ST DOWN.	P21

Virginia drive starts at 08:13

g a	o otalio at ourio	
1-10 IIVA08	8 #16.I Woolfolk pass complete to #99 K Thompson for 6 yards to the LIVA14 (#5 C Ha	rt: #12 J Botelho)

- 2-4 UVA14 #16 J.Woolfolk sacked for loss of 6 yards to the UVA08 (#6 C.Lewis).
- 3-10 UVA08 #16 J.Woolfolk pass incomplete to #0 J.Woods broken up by #10 I.Pryor.

(07:08) Timeout by UVA.

UVA08, End Of Play.

4-10 UVA08 #16 J. Finn punt 50 yards to the UND42 fair catch by #29 M.Salerno at UND42.

3 plays, 0 yards, 01:13

UVA05 #12 T.Buchner rush for 3 yards loss to the UVA08 fumbled by #12 T.Buchner at UVA09 recovered by UVA #7 N.Taylor at

7 plays, 85 yards, 04:03

1-10 LIND42	#25 C Tyree rush for 8	vards gain to the LIND50	(#14 A.Clary: #28 J.Ahern).

- 2-2 UND50 #12 T.Buchner pass complete to #88 M.Evans for 8 yards to the UVA42 (#28 J.Ahern; #31 M.Green), 1ST DOWN.
- 1-10 UVA42 #23 K.Williams rush for 0 yards to the UVA42 (#4 E.Brown).
- 2-10 UVA42 #22 L.Diggs rush for 7 yards gain to the UVA35 (#13 H.Stewart).
- 3-3 UVA35 #22 L.Diggs rush for 2 yards gain to the UVA33 (#31 M.Green).
- 4-1 UVA33 #22 L.Diggs rush for 3 yards loss to the UVA36 (#1 N.Grant).

Virginia drive starts at 03:34

6 plays, 22 yards, 03:26

- 1-10 UVA36 #7 M.Hollins rush for 11 yards gain to the UVA47 (#52 B.Bauer; #32 P.Kollie), 1ST DOWN.
 1-10 UVA47 #16 J.Woolfolk pass complete to #99 K.Thompson for 7 yards to the UND46 (#26 X.Watts).
- 2-3 UND46 #7 M.Hollins rush for 4 yards gain to the UND42 (#9 J.Ademilola), 1ST DOWN.
- 1-10 UND42 #16 J.Woolfolk pass incomplete to #3 D.Wicks.
- 2-10 UND42 #16 J.Woolfolk pass incomplete to #2 R.Henry.
- 3-10 UND42 #16 J.Woolfolk sacked for loss of 2 yards to the UND44 (#9 J.Ademilola, #99 R.Mills).
- 4-12 UND44 #16 J.Woolfolk pass complete to #99 K.Thompson for 19 yards to the UND25 (#28 T.Bracy), 1ST DOWN.
- 1-10 UND25 #16 J.Woolfolk pass intercepted by #2 D.Brown at UND00 #2 D.Brown return 14 yards to the UND14 (#2 R.Henry).

8 plays, 39 yards, 03:05

Notre Dame drive starts at 00:29

1-10 UND14 Kneel down by Notre Dame at UND12 for loss of 2 yards.

1 plays, -2 yards, 00:29

		Time		1st D	owns		Conve	rsions			
Summary	Score	Poss	R	Р	X	Т	3rd	4td	Rushing	Passing	Penalties
Notre Dame	0	07:58	2	3	1	6	0-1	0-1	11-48	3-3-0-42	1-7
Virginia	3	07:02	2	3	0	5	0-3	1-1	6-7	5-10-1-71	1-15



FOURTH QUARTER	UND	UVA
Score	0	3
FIRST DOWNS	6	5
RUSHES-YARDS (NET)	11-48	6-7
PASSING YDS (NET)	42	71
Passes Cmp-Att-Int	3-3-0	5-10-1
TOTAL OFFENSE PLAYS-YARDS	14-90	16-78
Fumble Returns-Yards	0-0	0-0
Punt Returns-Yards	0-0	0-0
Kickoff Returns-Yards	1-14	0-0
Interception Returns-Yards	1-14	0-0
Punts (Number-Avg)	0-0.0	1-50.0
Fumbles-Lost	1-1	0-0
Penalties-Yards	1-7	1-15
Possession Time	07:58	07:02
Third-Down Conversions	0 of 1	0 of 3
Fourth-Down Conversions	0 of 1	1 of 1
Red-Zone Scores-Chances	0-1	0-0
NOTRE DAME	VIRGINIA	

NOTRE DAME								
Rushing	No.	Gain	Loss	Net	TD	Lg	Avg	
Logan Diggs	5	35	3	32	0	19	6.4	
Tyler Buchner	3	13	3	10	0	7	3.3	
Chris Tyree	1	8	0	8	0	8	8.0	
Kyren Williams	1	0	0	0	0	0	0.0	
Passing	C-A-	l Y	'ds	TD	Long		Sack	

Kyren Williams	1	0	0	0	0 (0.0
Passing	C-A-I	Yo	ds TI) Le	ong	Sack
Tyler Buchner	3-3-0	4	2 0		22	0
Receiving	TAR	No.	Yards	YAC	TD	Long
Receiving Michael Mayer	TAR 2	No.	Yards 34	YAC 12	TD	Long 22

|--|

Punt Returns	No.	Yards	TD	Long			
Kick Returns	No.	Yards	TD	Long			
Chris Tyree	1	14	0	14			
Tackles	UA-A	Total	Sacks	TFL			
Justin Ademilola	2-1	3	1.5	1.5			
Prince Kollie	1-1	2	0.0	0.0			
TaRiq Bracy	2-0	2	0.0	0.0			
Bo Bauer	0-1	1	0.0	0.0			
Qtr Time Scoring Play							

VIII CINIA								
Rushing	No.	Gain	Loss	Net	TD	Lg	Avg	
Mike Hollins	3	18	0	18	0	11	6.0	
lay Woolfolk	3	0	11	-11	Λ	Λ	-3.7	

Passing	C-A-l	l	Yds	TD	Lo	ong	Sack
Jay Woolfolk	5-10-	1	71	0	2	28	3
Receiving	TAR	No.	Yards	3	YAC	TD	Long
Keytaon Thompson	6	5	71		22	0	28
Jelani Woods	2	0	0		0	0	0
Dontayvion Wicks	1	0	0		0	0	0
Ra'Shaun Henry	1	0	0		0	0	0
Punting	No.	Yds	Avg		Long	In20	ТВ
Jacob Finn	1	50	50.0		50	0	0
Punt Returns	No		Varde		TD	1	ona

Punt Returns	No.	Yards	TD	Long
Kick Returns	No.	Yards	TD	Long

Tackles	UA-A	Total	Sacks	TFL
Antonio Clary	1-2	3	0.0	0.0
Josh Ahern	0-2	2	0.0	0.0
Mike Green	1-1	2	0.0	0.0
Nick Grant	2-0	2	0.0	1.0
				V-H

4th 12:16 UVA - #53 B.Farrell 34 yd FG, 10-59, 04:25

0-3



SCORE BY QUARTERS

Team	1st	2nd	3rd	4th	Total
Virginia	7	14	10	7	38
Pitt	0	24	10	14	48

SCORING SUMMARY

•			
Qtr	Time	Scoring Play	V-H
1st	10:28	UVA - #99 K.Thompson 3 yd pass from #5 B.Armstrong (#53 B.Farrell kick), 10-70, 04:32	7-0
2nd	14:56	PIT - #3 J.Addison 11 yd pass from #8 K.Pickett (#91 S.Scarton kick), 10-88, 03:23	7-7
2nd	10:01	PIT - #3 J.Addison 18 yd pass from #8 K.Pickett (#91 S.Scarton kick), 8-75, 02:54	7-14
2nd	06:52	UVA - #7 M.Hollins 2 yd rush (#53 B.Farrell kick), 6-75, 03:09	14-14
2nd	06:39	PIT - #2 I.Abanikanda 98 yd kickoff return (#91 S.Scarton kick), 00:00	14-21
2nd	02:49	PIT - #91 S.Scarton 36 yd FG, 7-20, 02:25	14-24
2nd	00:52	UVA - #0 J.Woods 7 yd pass from #5 B.Armstrong (#53 B.Farrell kick), 9-75, 01:57	21-24
3rd	12:53	UVA - #53 B.Farrell 30 yd FG, 4-0, 01:28	24-24
3rd	08:32	PIT - #3 J.Addison 34 yd pass from #8 K.Pickett (#91 S.Scarton kick), 5-55, 01:53	24-31
3rd	05:06	UVA - #99 K.Thompson 8 yd rush (#53 B.Farrell kick), 7-75, 03:26	31-31
3rd	01:46	PIT - #91 S.Scarton 23 yd FG, 10-70, 03:20	31-34
4th	09:43	PIT - #9 R.Hammond Jr. 1 yd rush (#91 S.Scarton kick), 15-78, 05:34	31-41
4th	09:18	UVA - #2 R.Henry 39 yd pass from #5 B.Armstrong (#53 B.Farrell kick), 2-75, 00:25	38-41
4th	02:10	PIT - #3 J.Addison 62 yd pass from #8 K.Pickett (#91 S.Scarton kick), 5-77, 01:37	38-48

TIME DETAILS

Kickoff time: 03:35 PM End of Game: 07:17 PM Total elapsed: 03:42

OFFICIALS

Referee: Mike Roche Umpire: Jim Eckl Linesman: Michael Kelley Line judge: Tracy Lynch Back judge: Michael Griffith Field judge: Conor Clougherty Side judge: Milton Britton Center judge: Sean Geraghty Replay Official: Peter Vaas

WEATHER

Weather: Sunny 49 F Wind: South West 7 mph



FULL GAME	UVA	PIT
FIRST DOWNS	27	28
Rushing	4	8
Passing	21	17
Penalty	2	3
NET YARDS RUSHING	27	169
Rushing Attempts	24	38
Average Per Rush	1.1	4.4
Rushing Touchdowns	2	1
Yards Gained Rushing	74	197
Yards Lost Rushing	47	28
NET YARDS PASSING	487	340
Completions-Attempts-Int	36-51-1	26-42-2
Average Per Attempt	9.5	8.1
Average Per Completion	13.5	13.1
Passing Touchdowns	3	4
TOTAL OFFENSE YARDS	514	509
Total offense plays	75	80
Average Gain Per Play	6.9	6.4
Fumbles: Number-Lost	2-0	1-0
Penalties: Number-Yards	8-65	8-65
PUNTS-YARDS	6-245	3-122
Average Yards Per Punt	40.8	40.7
Net Yards Per Punt	34.5	40.7
Inside 20	1	1
50+ Yards	1	0
Touchbacks	0	0
Fair catch	3	2
KICKOFF-YARDS	7-453	9-556
Average Yards Per Kickoff	64.7	61.8
Net Yards Per Kickoff	29.3	40
Touchbacks	6	3
Fair Catch Yards	0	121
Punt returns: Number-Yards-TD	0-0-0	2-38-0
Average Per Return	0.0	19.0
Kickoff returns: Number-Yds-TD	0-0-0	1-98-1
Average Per Return	0.0	98.0
nterceptions: Number-Yds-TD	2-33-0	1-0-0
Fumble Returns: Number-Yds-TD	0-0-0	0-0-0
Miscellaneous Yards	0	0
Possession Time	30:05	29:55
1st Quarter	09:16	05:44
2nd Quarter	08:44	06:16
3rd Quarter	07:59	07:01
4th Quarter	04:06	10:54
hird-Down Conversions	5-13	5-14
Fourth-Down Conversions	0-1	2-2
Red-Zone Scores-Chances	5-6	5-5
Touchdowns	4-6	3-5
Field goals	1-6	2-5
Sacks By: Number-Yards	3-26	5-31
PAT Kicks	5-5	6-6
Field Goals	1-1	2-2
Points off Turnover	3	0



FULL GAME

VIRGINIA

RUSHING			No.	Gain	ı	Loss	Net	TI	D	Lg	Avg
Mike Hollins			7	31		1	30	1		13	4.3
Keytaon Thompson			3	17		0	17	1		8	5.7
Wayne Taulapapa			2	11		0	11	C)	7	5.5
Devin Darrington			3	11		8	3	C)	7	1.0
TEAM			1	0		7	-7	C)	0	-7.0
Brennan Armstrong			8	4		31	-27	C)	2	-3.4
	Tota	ls:	24	74		47	27	2	2	13	1.1
PASSING			C-	A-I	•	Yds	TD	L	on	g	Sack
Brennan Armstrong			36-	49-1		487	3		40		5
Keytaon Thompson			0-	1-0		0	0		0		0
TEAM			0-	1-0		0	0		0		0
	Tot	als:	36-	51-1		487	3		40		5
RECEIVING			TAF	R No		Yard	s Y	AC	T	D	Long
Keytaon Thompson			14	11		126		47		1	23
Dontayvion Wicks			13	10)	144		28	-	0	36
Jelani Woods			11	6		75		44		1	40
Ra'Shaun Henry			4	3		76		9		1	39
Billy Kemp			3	3		24		4		0	9
Malachi Fields			2	2		32		14		0	21
Devin Darrington			1	1		10		9		0	10
Jacob Rodriguez			1	0		0		0		0	0
Grant Misch			1	0		0		0		0	0
	Tot	als:	50	36	;	487	1	55	-	3	40
PUNTING			No.	Yd	s	Avg	Lo	ng	ı	n20	ТВ
Jacob Finn			6	24	5	40.8	-,	52		1	0
	Totals:		6	24	5	40.8	. !	52		1	0
RETURNS	Pun		nt		k	Cickot	ff		In	terc	ept
	No	Yds	s Lo	j No)	Yds	Lg	N	0	Yds	s Lg
Anthony Johnson	0	0	0	0		0	0	1		0	0
Joey Blount	0	0	0	0		0	0	1		33	33
Totals:	0	0	0	0		0	0	2	2	33	33

FIELD GOALS	Qtr	Time	Dist	Result
Brendan Farrell	3rd	12:53	30	GOOD

No.	Yards		Avg	ТВ	ОВ
2	128		64.0	1	0
5	325		65.0	5	0
Rush	Rcv	KR	PR	IR	Total
0	144	0	0	0	144
17	126	0	0	0	143
0	76	0	0	0	76
0	75	0	0	0	75
	2 5 Rush 0 17 0	2 128 5 325 Rush Rcv 0 144 17 126 0 76	2 128 5 325 Rush Rcv KR 0 144 0 17 126 0 0 76 0	2 128 64.0 5 325 65.0 Rush Rcv KR PR 0 144 0 0 17 126 0 0 0 76 0 0	2 128 64.0 1 5 325 65.0 5 Rush Rcv KR PR IR 0 144 0 0 0 17 126 0 0 0 0 76 0 0 0

FUMBLES

Virginia - Dontayvion Wicks 1-0,TEAM 1-0

Pitt - Jordan Addison 1-0

PITT

RUSHING		No.	Gain	Loss	Net	TD	Lg	Avg
Vincent Davis		12	100	0	100	0	23	8.3
Rodney Hammond Jr.		15	66	0	66	1	12	4.4
Israel Abanikanda		3	19	0	19	0	14	6.3
TEAM		2	0	2	-2	0	0	-1.0
Kenny Pickett		6	12	26	-14	0	5	-2.3
	Totals:	38	197	28	169	1	23	4.4

PASSING	C-A-I	Yds	TD	Long	Sack
Kenny Pickett	26-41-2	340	4	62	3
Nick Patti	0-1-0	0	0	0	0
Totals:	26-42-2	340	4	62	3

RECEIVING			TAR	No.	Yards	s Y	AC	TD	Long
Jordan Addison			19	14	202	7	8	4	62
Jared Wayne			7	4	28	8	3	0	12
Shocky Jacques-Louis			3	2	33	2	6	0	21
Gavin Bartholomew			3	2	32	1	5	0	17
Lucas Krull			3	2	23	1	7	0	15
Israel Abanikanda			1	1	15	1	4	0	15
Tre Tipton			1	1	7	()	0	7
Vincent Davis			1	0	0	(0	0	0
Rodney Hammond Jr.			1	0	0	()	0	0
	Tot	als:	39	26	340	14	48	4	62
PUNTING			No.	Yds	Avg	Lo	ng	In20	ТВ
Kirk Christodoulou			3	122	40.7	4	9	1	0
	Tot	als:	3	122	40.7	4	9	1	0
RETURNS		Pun	t	Kickoff		ff		Intercept	
	No	Yds	s Lg	No	Yds	Lg	No	Yd	s Lg
Jordan Addison	2	38	39	0	0	0	0	0	0
Israel Abanikanda	0	0	0	1	98	98	0	0	0
Phil Campbell	0	0	0	0	0	0	1	0	0
Totals:	2	38	39	1	98	98	1	0	0
FIELD GOALS			Qtr	Т	ime	Di	st	Re	esult
Sam Scarton			2nd	0	2:49	3	6	G	DOC
Sam Scarton			3rd	0	1:46	23		G	OOD
KICKOFFS			No.	Ya	rds	Avg	<u> </u>	ТВ	ОВ
Ben Sauls			9	5	56	61.8	3	3	0

ALL-PURPOSE	Rush	Rcv	KR	PR	IR	Total
Jordan Addison	0	202	0	38	0	240
Israel Abanikanda	19	15	98	0	0	132
Vincent Davis	100	0	0	0	0	100
Rodney Hammond Jr.	66	0	0	0	0	66



FULL GAME VIRGINIA

#	Name	Solo	Ast	Total	Sacks-Yds	TFL-Yds	FF	FR-Yds	Int-Yds	BrUp	Blks	QBH
6	Nick Jackson	7	5	12	1.0-11	1.0-11	0	0-0	0-0	0	0	0
33	West Weeks	3	5	8	0.0-0	0.0-0	0	0-0	0-0	2	0	2
4	Elliott Brown	4	3	7	0.0-0	1.0-1	0	0-0	0-0	0	0	2
8	Darrius Bratton	5	1	6	0.0-0	0.0-0	0	0-0	0-0	1	0	0
1	Nick Grant	4	2	6	0.0-0	0.0-0	0	0-0	0-0	1	0	0
3	Anthony Johnson	3	3	6	0.0-0	0.0-0	0	0-0	1-0	0	0	0
7	Noah Taylor	2	3	5	0.0-0	0.0-0	0	0-0	0-0	0	0	4
29	Joey Blount	3	1	4	1.0-10	1.0-10	0	0-0	1-33	0	0	2
13	Hunter Stewart	1	3	4	0.0-0	0.0-0	0	0-0	0-0	0	0	3
9	Coen King	3	0	3	0.0-0	0.0-0	0	0-0	0-0	1	0	0
90	Jahmeer Carter	2	0	2	0.0-0	0.0-0	0	0-0	0-0	0	0	1
10	Ben Smiley III	1	1	2	0.0-0	0.0-0	0	0-0	0-0	0	0	1
23	Fentrell Cypress II	1	0	1	0.0-0	0.0-0	0	0-0	0-0	0	0	0
31	Mike Green	1	0	1	1.0-5	1.0-5	0	0-0	0-0	0	0	0
14	Antonio Clary	1	0	1	0.0-0	0.0-0	0	0-0	0-0	0	0	0
19	Olasunkonmi Agunloye	1	0	1	0.0-0	0.0-0	0	0-0	0-0	0	0	0
16	Jacob Finn	0	1	1	0.0-0	0.0-0	0	0-0	0-0	0	0	0
94	Aaron Faumui	0	0	0	0.0-0	0.0-0	0	0-0	0-0	0	0	1
91	Mandy Alonso	0	0	0	0.0-0	0.0-0	0	0-0	0-0	0	0	2
	Totals	42	28	70	3.0-26	4.0-27	0	0-0	2-33	5	0	18

PITT

# Nam	е	Solo	Ast	Total	Sacks-Yds	TFL-Yds	FF	FR-Yds	Int-Yds	BrUp	Blks	QBH
9 Bran	don Hill	5	2	7	0.0-0	0.0-0	0	0-0	0-0	0	0	0
5 Desli	in Alexandre	2	4	6	2.0-14	2.5-15	0	0-0	0-0	0	0	1
31 Erick	K Hallett	5	0	5	0.0-0	0.0-0	0	0-0	0-0	0	0	0
25 A.J.	Woods	5	0	5	0.0-0	0.0-0	1	0-0	0-0	1	0	0
21 Dam	arri Mathis	4	1	5	0.0-0	0.0-0	0	0-0	0-0	1	0	0
38 Cam	Bright	3	2	5	0.0-0	0.0-0	0	0-0	0-0	0	0	0
24 Phil	Campbell	2	2	4	0.0-0	0.0-0	0	0-0	1-0	0	0	0
0 John	Petrishen	2	2	4	0.0-0	0.0-0	0	0-0	0-0	0	0	0
36 Chas	se Pine	2	2	4	0.0-0	1.0-1	0	0-0	0-0	0	0	0
8 Calija	ah Kancey	2	2	4	1.5-10	3.0-24	0	0-0	0-0	0	0	0
30 Bran	don George	2	1	3	0.0-0	0.0-0	0	0-0	0-0	1	0	0
14 Marq	quis Williams	2	1	3	0.0-0	0.0-0	0	0-0	0-0	0	0	0
92 Tyler	r Bentley	1	1	2	0.0-0	0.0-0	0	0-0	0-0	0	0	0
6 John	Morgan	1	1	2	1.5-7	1.5-7	0	0-0	0-0	0	0	0
2 David	d Green	0	2	2	0.0-0	0.0-0	0	0-0	0-0	0	0	0
87 Haba	akkuk Baldonado	0	2	2	0.0-0	0.0-0	0	0-0	0-0	0	0	0
60 Ower	n Drexel	1	0	1	0.0-0	0.0-0	0	0-0	0-0	0	0	0
12 M.J.	Devonshire	1	0	1	0.0-0	0.0-0	0	0-0	0-0	0	0	0
26 Juds	on Tallandier	1	0	1	0.0-0	0.0-0	0	0-0	0-0	0	0	0
50 Dayo	on Hayes	0	1	1	0.0-0	0.0-0	0	0-0	0-0	0	0	0
	Totals	41	26	67	5.0-31	8.0-47	1	0-0	1-0	3	0	1



VIRGINIA

			Drive Sta	rted		Drive I	Ended	Consumed		
Team	Qtr	Spot	Time	Obtained	Spot	Time	How lost	PI - Yds	TOP	
UVA	1st	UVA30	15:00	Kickoff	PIT00	10:28	*TOUCHDOWN	10 - 70	04:32	
UVA		UVA05	08:03	Punt	PIT45	03:19	Punt	10 - 50	04:44	
UVA	2nd	UVA25	14:56	Kickoff	UVA34	12:55	Punt	4 - 9	02:01	
UVA		UVA25	10:01	Kickoff	PIT00	06:52	*TOUCHDOWN	6 - 75	03:09	
UVA		UVA25	06:39	Kickoff	UVA25	05:14	Punt	3 - 0	01:25	
UVA		UVA25	02:49	Kickoff	PIT00	00:52	*TOUCHDOWN	9 - 75	01:57	
UVA		UVA25	00:12	Interception	UVA47	00:00	Interception	3 - 22	00:12	
UVA	3rd	PIT12	14:21	Interception	PIT12	12:53	*FIELD GOAL	4 - 0	01:28	
UVA		UVA23	12:01	Punt	WA08	10:25	Punt	315	01:36	
UVA		UVA25	08:32	Kickoff	PIT00	05:06	*TOUCHDOWN	7 - 75	03:26	
UVA		UVA25	01:46	Kickoff	UVA32	00:17	Punt	3 - 17	01:29	
UVA	4th	UVA25	09:43	Kickoff	PIT00	09:18	*TOUCHDOWN	2 - 75	00:25	
UVA		UVA22	06:37	Punt	UVA40	03:47	Punt	5 - 18	02:50	
UVA		UVA13	02:10	Kickoff	PIT14	01:19	Downs	7 - 73	00:51	

Virginia	Q1	Q2	Q3	Q4	H1	H2	Total
Time of possession	09:16	08:44	07:59	04:06	18:00	12:05	30:05
3rd down conversions	4-5	0-2	1-4	0-2	4-7	1-6	5-13
Average field position	UVA18	UVA25	UVA40	UVA20	UVA23	UVA32	UVA27
4th down conversions	0-0	0-0	0-0	0-1	0-0	0-1	0-1

PITT

			Drive Start	ed		Drive I	Ended	Consu	med
Team	Qtr	Spot	Time	Obtained	Spot	Time	How lost	PI - Yds	TOP
PIT	1st	PIT25	10:28	Kickoff	UVA41	08:03	Punt	6 - 34	02:25
PIT		PIT12	03:19	Punt	UVA00	14:56	*TOUCHDOWN	10 - 88	03:23
PIT	2nd	PIT25	12:55	Punt	UVA00	10:01	*TOUCHDOWN	8 - 75	02:54
PIT		UVA38	05:14	Punt	UVA18	02:49	*FIELD GOAL	7 - 20	02:25
PIT		PIT25	00:52	Kickoff	PIT43	00:12	Interception	4 - 18	00:40
PIT	3rd	PIT25	15:00	Kickoff	PIT25	14:21	Interception	2 - 0	00:39
PIT		PIT25	12:53	Kickoff	PIT28	12:01	Punt	3 - 3	00:52
PIT		PIT45	10:25	Punt	UVA00	08:32	*TOUCHDOWN	5 - 55	01:53
PIT		PIT25	05:06	Kickoff	UVA05	01:46	*FIELD GOAL	10 - 70	03:20
PIT		PIT22	00:17	Punt	UVA00	09:43	*TOUCHDOWN	15 - 78	05:34
PIT	4th	PIT25	09:18	Kickoff	PIT41	06:37	Punt	5 - 16	02:41
PIT		PIT23	03:47	Punt	UVA00	02:10	*TOUCHDOWN	5 - 77	01:37
PIT		PIT14	01:19	Downs	PIT12	00:00	End of half	22	01:19

Pitt	Q1	Q2	Q3	Q4	H1	H2	Total
Time of possession	05:44	06:16	07:01	10:54	12:00	17:55	29:55
3rd down conversions	1-2	2-4	1-6	1-2	3-6	2-8	5-14
Average field position	PIT19	PIT37	PIT28	PIT21	PIT30	PIT26	PIT27
4th down conversions	0-0	1-1	1-1	0-0	1-1	1-1	2-2



			Drive Sta	rted		Drive E	Ended	Consu	med
Team	Qtr	Spot	Time	Obtained	Spot	Time	How lost	PI - Yds	TOP
UVA	1st	UVA30	15:00	Kickoff	PIT00	10:28	*TOUCHDOWN	10 - 70	04:32
PIT		PIT25	10:28	Kickoff	UVA41	08:03	Punt	6 - 34	02:25
UVA		UVA05	08:03	Punt	PIT45	03:19	Punt	10 - 50	04:44
PIT		PIT12	03:19	Punt	UVA00	14:56	*TOUCHDOWN	10 - 88	03:23
UVA	2nd	UVA25	14:56	Kickoff	UVA34	12:55	Punt	4 - 9	02:01
PIT		PIT25	12:55	Punt	UVA00	10:01	*TOUCHDOWN	8 - 75	02:54
UVA		UVA25	10:01	Kickoff	PIT00	06:52	*TOUCHDOWN	6 - 75	03:09
UVA		UVA25	06:39	Kickoff	UVA25	05:14	Punt	3 - 0	01:25
PIT		UVA38	05:14	Punt	UVA18	02:49	*FIELD GOAL	7 - 20	02:25
UVA		UVA25	02:49	Kickoff	PIT00	00:52	*TOUCHDOWN	9 - 75	01:57
PIT		PIT25	00:52	Kickoff	PIT43	00:12	Interception	4 - 18	00:40
UVA		UVA25	00:12	Interception	UVA47	00:00	Interception	3 - 22	00:12
PIT	3rd	PIT25	15:00	Kickoff	PIT25	14:21	Interception	2 - 0	00:39
UVA		PIT12	14:21	Interception	PIT12	12:53	*FIELD GOAL	4 - 0	01:28
PIT		PIT25	12:53	Kickoff	PIT28	12:01	Punt	3 - 3	00:52
UVA		UVA23	12:01	Punt	UVA08	10:25	Punt	315	01:36
PIT		PIT45	10:25	Punt	UVA00	08:32	*TOUCHDOWN	5 - 55	01:53
UVA		UVA25	08:32	Kickoff	PIT00	05:06	*TOUCHDOWN	7 - 75	03:26
PIT		PIT25	05:06	Kickoff	UVA05	01:46	*FIELD GOAL	10 - 70	03:20
UVA		UVA25	01:46	Kickoff	UVA32	00:17	Punt	3 - 17	01:29
PIT		PIT22	00:17	Punt	UVA00	09:43	*TOUCHDOWN	15 - 78	05:34
UVA	4th	UVA25	09:43	Kickoff	PIT00	09:18	*TOUCHDOWN	2 - 75	00:25
PIT		PIT25	09:18	Kickoff	PIT41	06:37	Punt	5 - 16	02:41
UVA		UVA22	06:37	Punt	UVA40	03:47	Punt	5 - 18	02:50
PIT		PIT23	03:47	Punt	UVA00	02:10	*TOUCHDOWN	5 - 77	01:37
UVA		UVA13	02:10	Kickoff	PIT14	01:19	Downs	7 - 73	00:51
PIT		PIT14	01:19	Downs	PIT12	00:00	End of half	22	01:19



VIRGINIA	PITT

Pos	##	OFFENSE	Pos	##	OFFENSE
TE	0	Woods, Jelani	RB	2	Abanikanda, Israel
WR	2	Henry, Ra'Shaun	WR	3	Addison, Jordan
WR	3	Wicks, Dontayvion	WR	5	Wayne, Jared
QB	5	Armstrong, Brennan	TE	7	Krull, Lucas
RB	21	Taulapapa, Wayne	QB	8	Pickett, Kenny
OL	54	Nelson, Ryan	WR	18	Jacques-Louis, Shocky
OL	55	Oluwatimi, Olusegun	OL	55	Minor, Marcus
OL	69	Glaser, Chris	OL	60	Drexel, Owen
OL	70	Haskins, Bobby	OL	68	Zubovic, Blake
OL	72	Swoboda, Ryan	OL	76	Goncalves, Matt
WR	99	Thompson, Keytaon	OL	77	Warren, Carter
Pos	##	DEFENSE	Pos	##	DEFENSE
Pos DB	## 1	DEFENSE Grant, Nick	Pos LB	## 0	DEFENSE Petrishen, John
	## 1 3	-			
DB	1	Grant, Nick	LB	0	Petrishen, John
DB DB	1	Grant, Nick Johnson, Anthony	LB DL	0 5	Petrishen, John Alexandre, Deslin
DB DB LB	1 3 4	Grant, Nick Johnson, Anthony Brown, Elliott	LB DL LB	0 5 7	Petrishen, John Alexandre, Deslin Dennis, SirVocea
DB DB LB LB	1 3 4 6	Grant, Nick Johnson, Anthony Brown, Elliott Jackson, Nick	LB DL LB DL	0 5 7 8	Petrishen, John Alexandre, Deslin Dennis, SirVocea Kancey, Calijah
DB DB LB LB LB	1 3 4 6 7	Grant, Nick Johnson, Anthony Brown, Elliott Jackson, Nick Taylor, Noah	LB DL LB DL DB	0 5 7 8 9	Petrishen, John Alexandre, Deslin Dennis, SirVocea Kancey, Calijah Hill, Brandon
DB DB LB LB LB DB	1 3 4 6 7 8	Grant, Nick Johnson, Anthony Brown, Elliott Jackson, Nick Taylor, Noah Bratton, Darrius	LB DL LB DL DB	0 5 7 8 9 14	Petrishen, John Alexandre, Deslin Dennis, SirVocea Kancey, Calijah Hill, Brandon Williams, Marquis
DB DB LB LB LB DB	1 3 4 6 7 8	Grant, Nick Johnson, Anthony Brown, Elliott Jackson, Nick Taylor, Noah Bratton, Darrius King, Coen	LB DL LB DL DB DB	0 5 7 8 9 14 21	Petrishen, John Alexandre, Deslin Dennis, SirVocea Kancey, Calijah Hill, Brandon Williams, Marquis Mathis, Damarri
DB DB LB LB LB DB DB DB DL	1 3 4 6 7 8 9	Grant, Nick Johnson, Anthony Brown, Elliott Jackson, Nick Taylor, Noah Bratton, Darrius King, Coen Smiley III, Ben	LB DL LB DL DB DB LB	0 5 7 8 9 14 21	Petrishen, John Alexandre, Deslin Dennis, SirVocea Kancey, Calijah Hill, Brandon Williams, Marquis Mathis, Damarri Campbell, Phil

Virginia

4-Kemp, Billy, 5-Chalmers, Chayce, 7-Hollins, Mike, 14-Clary, Antonio, 15-Jones, Perris, 16-Finn, Jacob, 17-Starling, Demick, 18-Mitchell, Hayden, 19-Agunloye, Olasunkonmi, 20-Sanker, Jonas, 22-Gaines, Elijah, 23-Cypress II, Fentrell, 26-Darrington, Devin, 28-Ahern, Josh, 31-Green, Mike, 32-Walker Jr., Ronnie, 33-Weeks, West, 34-Johnson, Donovan, 44-Wood Jr., Sackett, 47-Harrison, T.C., 52-Bissinger, Joe, 53-Farrell, Brendan, 57-Finkelston, Tucker, 59-Caracciolo, Danny, 65-Leech, Jonathan, 66-Duenkel, Justin, 82-Rawlings, Joshua, 85-Misch, Grant, 86-Fields, Malachi, 90-Carter, Jahmeer, 94-Faumui, Aaron, 98-Rodriguez, Jacob

Pitt

2-Green, David, 6-Tipton, Tre, 6-Morgan, John, 9-Hammond Jr., Rodney, 11-Kamara, Bangally, 12-Patti, Nick, 12-Devonshire, M.J., 22-O'Brien, P.J., 22-Davis, Vincent, 23-Sibley Jr., Todd, 25-Woods, A.J., 25-Mimes, Kaymar, 26-Tallandier, Judson, 27-Mack III, Buddy, 28-Biglow, Noah, 30-George, Brandon, 34-DeShields, Solomon, 36-Pine, Chase, 38-Bright, Cam, 40-Carter, Daniel, 41-Zilinskas, Jake, 50-Hayes, Dayon, 78-Taylor, Branson, 81-Bradley, Jaden, 85-Bickhart, Garrett, 86-Bartholomew, Gavin, 90-Sauls, Ben, 91-Scarton, Sam, 94-Adomitis, Cal, 95-Danielson, Devin, 96-Maloney, Chris, 98-Christodoulou, Kirk



P2

P3

P4

P5

P6

R3

P4

P5

P6

P7

1st Quarter

Virginia wins toss and will receive; PIT will defend South end-zone.

#90 B.Sauls kickoff 64 yards to the UVA01 fair catch by #98 J.Rodriguez at UVA01 PENALTY PIT Offside (#40 D.Carter) 5 yards from UVA25 to UVA30.

Virginia drive starts at 15:00

- 1-10 UVA30 #5 B.Armstrong rush for 0 yards to the UVA30 (#92 T.Bentley).
- 2-10 UVA30 #21 W.Taulapapa rush for 7 yards gain to the UVA37 (#5 D.Alexandre; #24 P.Campbell).
- 3-3 UVA37 #5 B.Armstrong pass incomplete to #99 K.Thompson broken up by #14 M.Williams QB hurried by #5 D.Alexandre PENALTY X1 PIT Targeting (#7 S.Dennis) 15 yards from UVA37 to PIT48, 1ST DOWN. NO PLAY.
- 1-10 PIT48 #5 B.Armstrong pass complete to #0 J.Woods for 5 yards to the PIT43 (#9 B.Hill).
- PIT43 #5 B.Armstrong pass complete to #99 K.Thompson for 12 yards to the PIT31 (#31 E.Hallett), out of bounds, 1ST DOWN. 2-5
- 1-10 PIT31 #5 B.Armstrong pass complete to #4 B.Kemp for 8 yards to the PIT23 (#21 D.Mathis).
- 2-2 PIT23 #7 M.Hollins rush for 0 yards to the PIT23 (#2 D.Green; #87 H.Baldonado). (11:41) Timeout by UVA.
- PIT23 #5 B.Armstrong pass incomplete to #0 J.Woods PENALTY UVA False Start (#85 G.Misch) 5 yards from PIT23 to PIT28. NO 3-2 PLAY.
- #5 B.Armstrong pass complete to #99 K.Thompson for 23 yards to the PIT05 (#0 J.Petrishen; #30 B.George), 1ST DOWN. PIT28 3-7
- 1-G PIT05 #5 B.Armstrong rush for 2 yards gain to the PIT03 (#24 P.Campbell).
- 2-G PIT03 #5 B.Armstrong pass incomplete to #3 D.Wicks.
- 3-G PIT03 #5 B.Armstrong pass complete to #99 K.Thompson for 3 yards to the PIT00 TOUCHDOWN, clock 10:28.
 - PIT03 #53 B.Farrell kick attempt good.

Virginia 7, Pitt 0.

10 plays, 70 yards, 04:32

#53 B.Farrell kickoff 65 yards to the PIT00, Touchback. Pitt drive starts at 10:28

- 1-10 PIT25 #8 K.Pickett pass complete to #3 J.Addison for 12 yards to the PIT37 QB hurried by #7 N.Taylor (#8 D.Bratton), 1ST DOWN. P1
- #8 K.Pickett pass complete to #3 J.Addison for 8 yards to the PIT45 (#23 F.Cypress II). 1-10 PIT37
- #2 I.Abanikanda rush for 14 yards gain to the UVA41 (#29 J.Blount; #1 N.Grant), 1ST DOWN. PIT45 R2 2-2

6 plays, 34 yards, 02:25

- 1-10 UVA41 #8 K.Pickett pass incomplete to #5 J.Wayne broken up by #8 D.Bratton.
- 2-10 UVA41 #2 I.Abanikanda rush for 5 yards gain to the UVA36 (#13 H.Stewart; #6 N.Jackson).
- UVA36 #8 K.Pickett sacked for loss of 5 yards to the UVA41 (#31 M.Green).
- 4-10 UVA41 #98 K.Christodoulou punt 36 yards to the UVA05 fair catch by #4 B.Kemp at UVA05.

Virginia drive starts at 08:03

- 1-10 UVA05 #5 B.Armstrong pass complete to #99 K.Thompson for 13 yards to the UVA18 (#36 C.Pine), 1ST DOWN.
- UVA18 #26 D.Darrington rush for 7 yards gain to the UVA25 (#24 P.Campbell; #50 D.Hayes).
- UVA25 #5 B.Armstrong pass incomplete to #2 R.Henry. 2-3
- UVA25 #5 B.Armstrong pass complete to #26 D.Darrington for 10 yards to the UVA35 (#30 B.George), 1ST DOWN. 3-3
- 1-10 UVA35 #5 B.Armstrong rush for 2 yards gain to the UVA37, End Of Play.
- UVA37 #7 M.Hollins rush for 3 yards gain to the UVA40 (#5 D.Alexandre; #14 M.Williams). 2-8
- UVA40 #5 B.Armstrong pass complete to #4 B.Kemp for 7 yards to the UVA47 (#0 J.Petrishen), 1ST DOWN.
- 1-10 UVA47 #5 B.Armstrong pass complete to #3 D.Wicks for 9 yards to the PIT44 (#21 D.Mathis).
 2-1 PIT44 #26 D.Darrington rush for 1 yard loss to the PIT45 (#5 D.Alexandre; #8 C.Kancey).
- #5 B.Armstrong pass incomplete to #0 J.Woods. 3-2 PIT45
- 4-2 PIT45 #16 J.Finn punt 33 yards to the PIT12 fair catch by #3 J.Addison at PIT12.

Pitt drive starts at 03:19

- 1-10 PIT12 #8 K.Pickett pass incomplete to #7 L.Krull broken up by #1 N.Grant.
- 2-10 PIT12 #22 V.Davis rush for 23 yards gain to the PIT35 (#8 D.Bratton), 1ST DOWN.
- 1-10 PIT35 #22 V.Davis rush for 3 yards gain to the PIT38 (#7 N.Taylor).
- 2-7 PIT38 #8 K.Pickett pass complete to #5 J.Wayne for 12 yards to the PIT50 QB hurried by #7 N.Taylor (#1 N.Grant), 1ST DOWN.

10 plays, 50 yards, 04:44

- #8 K.Pickett pass complete to #86 G.Bartholomew for 15 yards to the UVA35 (#1 N.Grant), out of bounds, 1ST DOWN. 1-10 PIT50
- 1-10 UVA35 #8 K.Pickett pass complete to #3 J.Addison for 12 yards to the UVA23 (#8 D.Bratton), 1ST DOWN.
- 1-10 UVA23 #22 V.Davis rush for 5 yards gain to the UVA18 (#9 C.King).
- 2-5 UVA18 #22 V.Davis rush for 2 yards gain to the UVA16 (#4 E.Brown; #33 W.Weeks).
- UVA16 #8 K.Pickett pass complete to #5 J.Wayne for 5 yards to the UVA11 (#8 D.Bratton; #13 H.Stewart), 1ST DOWN.

	Time 1st Downs						Conve	rsions			
Summary	Score	Poss	R	Р	X	Т	3rd	4td	Rushing	Passing	Penalties
Virginia	7	09:16	0	5	1	6	4-5	0-0	8-20	9-12-0-90	1-5
Pitt	0	05:44	2	5	0	7	1-2	0-0	7-47	6-8-0-64	2-20



FIRST QUARTER	UVA	PIT
Score	7	0
FIRST DOWNS	6	7
RUSHES-YARDS (NET)	8-20	7-47
PASSING YDS (NET)	90	64
Passes Cmp-Att-Int	9-12-0	6-8-0
TOTAL OFFENSE PLAYS-YARDS	20-110	15-111
Fumble Returns-Yards	0-0	0-0
Punt Returns-Yards	0-0	0-0
Kickoff Returns-Yards	0-0	0-0
Interception Returns-Yards	0-0	0-0
Punts (Number-Avg)	1-33.0	1-36.0
Fumbles-Lost	0-0	0-0
Penalties-Yards	1-5	2-20
Possession Time	09:16	05:44
Third-Down Conversions	4 of 5	1 of 2
Fourth-Down Conversions	0 of 0	0 of 0
Red-Zone Scores-Chances	1-1	1-1

Fourth-Down Conversi	ons								0 of 0				0 of (0	
Red-Zone Scores-Cha	nces								1-1				1-1		
		VIRG	INIA							PIT	Т				
Rushing	No.	Gain	Loss	Net	TD	Lg	Avg	Rushing	No.	Gain	Loss	Net	TD	Lg	Avg
Wayne Taulapapa	1	7	0	7	0	7	7.0	Vincent Davis	4	33	0	33	0	23	8.2
Devin Darrington	2	7	1	6	0	7	3.0	Israel Abanikanda	2	19	0	19	0	14	9.5
Brennan Armstrong	3	4	0	4	0	2	1.3	Kenny Pickett	1	0	5	-5	0	0	-5.0
Mike Hollins	2	3	0	3	0	3	1.5								
Passing	C-A-	I	Yds	TD	Long	I	Sack	Passing	C-A-I	Υ	'ds T	ΓD	Long	3	Sack
Brennan Armstrong	9-12-	0	90	1	23		0	Kenny Pickett	6-8-0		64	0	15		1
Receiving	TAR	No.	Yards	YA	C 1	ΓD	Long	Receiving	TAR	No.	Yards	Y	C	TD	Long
Keytaon Thompson	4	4	51	1	7	1	23	Jordan Addison	3	3	32	1	9	0	12
Billy Kemp	2	2	15	2	<u> </u>	0	8	Jared Wayne	3	2	17	5	5	0	12
Devin Darrington	1	1	10	9)	0	10	Gavin Bartholomew	1	1	15	1	5	0	15
Dontayvion Wicks	2	1	9	C)	0	9	Lucas Krull	1	0	0	()	0	0
Punting	No.	Yds	Avg	Lor	ng	In20	ТВ	Punting	No.	Yds	Avg	Lor	ng	In20	ТВ
Jacob Finn	1	33	33.0	33	}	1	0	Kirk Christodoulou	1	36	36.0	36	6	1	0
Punt Returns	No.		Yards	-	TD	L	.ong	Punt Returns	No.		Yards		TD	L	.ong
Kick Returns	No.		Yards	-	TD	L	.ong	Kick Returns	No.		Yards		TD	L	.ong
Tackles	UA-	4	Total	;	Sacks		TFL	Tackles	UA-	A	Total	;	Sacks		TFL
Darrius Bratton	3-1		4		0.0		0.0	Deslin Alexandre	0-3		3		0.0		0.5
Nick Grant	2-1		3		0.0		0.0	Phil Campbell	1-2		3		0.0		0.0
Hunter Stewart	0-2		2		0.0		0.0	Brandon George	1-1		2		0.0		0.0
Coen King	1-0		1		0.0		0.0	Damarri Mathis	2-0		2		0.0		0.0
Qtr Time Scoring I	Play														V-H

7-0

1st 10:28 UVA - #99 K.Thompson 3 yd pass from #5 B.Armstrong (#53 B.Farrell kick), 10-70, 04:32



UVA03 #91 S.Scarton kick attempt good.

Date: Nov 20, 2021 Site: Pittsburgh, Pennsylvania Stadium: Heinz Field Attendance: 45183

P8

P11

P12

P13

P14

P15

2nd Quarter

1-10 UVA11 #8 K.Pickett pass complete to #3 J.Addison for 11 yards to the UVA00 TOUCHDOWN, clock 14:56, 1ST DOWN.

Virginia 7, Pitt 7. 10 plays, 88 yards, 03:23 #90 B.Sauls kickoff 61 yards to the UVA04 fair catch by #4 B.Kemp at UVA04. Virginia drive starts at 14:56 1-10 UVA25 #5 B.Armstrong pass complete to #3 D.Wicks for 11 yards to the UVA36 fumbled by #3 D.Wicks at UVA33 forced by #25 P7 A. Woods recovered by UVA #98 J. Rodriguez at UVA36, End Of Play, 1ST DOWN. 1-10 UVA36 #5 B.Armstrong pass incomplete to #3 D.Wicks. 2-10 UVA36 #7 M.Hollins rush for 8 yards gain to the UVA44 (#9 B.Hill). UVA44 #5 B.Armstrong sacked for loss of 10 yards to the UVA34 (#8 C.Kancey). 4-12 UVA34 #16 J.Finn punt 40 yards to the PIT26 #3 J.Addison return for 1 yard loss to the PIT26 fumbled by #3 J.Addison at PIT26 recovered by PIT #25 A.Woods at PIT25, End Of Play. 4 plays, 9 vards, 02:01 Pitt drive starts at 12:55 #8 K.Pickett pass incomplete to #3 J.Addison. 1-10 PIT25 2-10 PIT25 #8 K.Pickett rush for 5 yards gain to the PIT30 (#33 W.Weeks). 3-5 PIT30 #8 K.Pickett pass complete to #2 I.Abanikanda for 15 yards to the PIT45 (#1 N.Grant), out of bounds, 1ST DOWN. P9 #8 K.Pickett pass incomplete to #3 J.Addison, 1ST DOWN, PENALTY UVA Pass Interference (#3 A.Johnson) 14 yards from 1-10 PIT45 X10

PIT45 to UVA41, 1ST DOWN. NO PLAY. 1-10 UVA41 #8 K.Pickett pass complete to #86 G.Bartholomew for 17 yards to the UVA24, out of bounds, 1ST DOWN.

1-10 UVA24 #8 K.Pickett pass incomplete QB hurried by #94 A.Faumui and #91 M.Alonso. 2-10 UVA24 #8 K.Pickett pass complete to #3 J.Addison for 1 yard loss to the UVA25 (#4 E.Brown).

3-11 UVA25 #8 K.Pickett pass complete to #3 J.Addison for 7 yards to the UVA18 (#9 C.King) UVA18 #8 K.Pickett pass complete to #3 J.Addison for 18 yards to the UVA00 TOUCHDOWN, clock 10:01, 1ST DOWN. 4-4

UVA03 #91 S.Scarton kick attempt good.

Virginia 7, Pitt 14.

8 plays, 75 yards, 02:54

#90 B.Sauls kickoff 65 yards to the UVA00, Touchback.

Virgii	nia drive	e starts at 10:01	
1-10	UVA25	#5 B.Armstrong pass complete to #3 D.Wicks for 19 yards to the UVA44 (#21 D.Mathis; #2 D.Green), 1ST DOWN.	P8
1-10	UVA44	#21 W.Taulapapa rush for 2 yards gain to the UVA46 (#5 D.Alexandre) PENALTY PIT Illegal Substitution 5 yards from	
		UVA44 to UVA49. NO PLAY.	
1-5	UVA49	#5 B.Armstrong pass complete to #99 K.Thompson for 16 yards to the PIT35 QB hurried by #5 D.Alexandre (#14	P9
		M.Williams), out of bounds, 1ST DOWN.	
1 10	DITOR	#E.D. Aymeticans page complete to #4.D. Komp for 0 yards to the DITOC. End Of Disy.	

#5 B.Armstrong pass complete to #4 B.Kemp for 9 yards to the PIT26, End Of Play

PIT26 #99 K.Thompson rush for 2 yards gain to the PIT24 (#87 H.Baldonado; #38 C.Bright), 1ST DOWN. 2-1 R10 1-10 PIT24 #5 B.Armstrong pass complete to #3 D.Wicks for 22 yards to the PIT02 (#25 A.Woods), 1ST DOWN. P11

1-G PIT02 #7 M.Hollins rush for 2 yards gain to the PIT00 TOUCHDOWN, clock 06:52. PIT03 #53 B.Farrell kick attempt good.

Virginia 14, Pitt 14.

6 plays, 75 yards, 03:09

#53 B.Farrell kickoff 63 yards to the PIT02 #2 I.Abanikanda return 98 yards to the UVA00 TOUCHDOWN, clock 06:39.

UVA03 #91 S.Scarton kick attempt good.

Virginia 14, Pitt 21.

#90 B.Sauls kickoff 58 yards to the UVA07 fair catch by #4 B.Kemp at UVA07.

Virginia drive starts at 06:39

1-10 UVA25 #5 B.Armstrong pass complete to #3 D.Wicks for 6 yards to the UVA31 (#21 D.Mathis).

UVA31 #5 B.Armstrong pass incomplete to #0 J.Woods broken up by #25 A.Woods.

3-4 UVA31 #5 B.Armstrong sacked for loss of 6 yards to the UVA25 (#6 J.Morgan).

4-10 UVA25 #16 J.Finn punt 52 yards to the PIT23 #3 J.Addison return 39 yards to the UVA38 (#16 J.Finn; #1 N.Grant).

3 plays, 0 yards, 01:25

Pitt drive starts at 05:14

1-10 UVA38 #8 K.Pickett pass incomplete to #5 J.Wayne QB hurried by #90 J.Carter.

2-10 UVA38 #9 R.Hammond Jr. rush for 7 yards gain to the UVA31 (#4 E.Brown; #6 N.Jackson).

UVA31 #8 K.Pickett pass complete to #7 L.Krull for 15 yards to the UVA16 (#14 A.Clary), 1ST DOWN. 3-3

1-10 UVA16 #8 K.Pickett pass incomplete to #3 J.Addison.

2-10 UVA16 #8 K.Pickett sacked for loss of 10 yards to the UVA26 (#29 J.Blount).

3-20 UVA26 #8 K.Pickett pass complete to #7 L.Krull for 8 yards to the UVA18 (#6 N.Jackson).

4-12 UVA18 #91 S.Scarton field goal attempt from 36 yards GOOD, clock 02:49.

Virginia 14, Pitt 24.

7 plays, 20 yards, 02:25

#90 B.Sauls kickoff 64 yards to the UVA01 fair catch by #4 B.Kemp at UVA01.

Virginia drive starts at 02:49

1-10 UVA25 #5 B.Armstrong pass incomplete to #0 J.Woods broken up by #30 B.George. 2-10 UVA25 #5 B.Armstrong pass complete to #86 M.Fields for 11 yards to the UVA36 (#30 B.George), 1ST DOWN. P12 1-10 UVA36 #5 B.Armstrong pass complete to #99 K.Thompson for 9 yards to the UVA45 (#31 E.Hallett) UVA45 #5 B.Armstrong pass complete to #3 D.Wicks for 3 yards to the UVA48 (#14 M.Williams), 1ST DOWN. 2-1 P13

1-10 UVA48 #5 B.Armstrong pass complete to #86 M.Fields for 21 yards to the PIT31 (#9 B.Hill; #36 C.Pine), 1ST DOWN. 1-10 PIT31 #5 B.Armstrong pass complete to #3 D.Wicks for 10 yards to the PIT21 (#25 A.Woods), out of bounds, 1ST DOWN.

1-10 PIT21 #5 B.Armstrong pass complete to #2 R.Henry for 5 yards to the PIT16 (#21 D.Mathis).

#5 B.Armstrong pass complete to #99 K.Thompson for 9 yards to the PIT07 (#9 B.Hill), out of bounds, 1ST DOWN. P16 2-5 PIT16 (00:58) Timeout by PIT.



#5 B.Armstrong pass complete to #0 J.Woods for 7 yards to the PIT00 TOUCHDOWN, clock 00:52.

#53 B.Farrell kick attempt good PIT03

Virginia 21, Pitt 24.

9 plays, 75 yards, 01:57

#66 J.Duenkel kickoff 65 yards to the PIT00, Touchback.

Pitt drive starts at 00:52

1-10 PIT25 #8 K.Pickett pass complete to #5 J.Wayne for 5 yards to the PIT30 (#4 E.Brown).

PIT30 2-5

#8 K.Pickett pass complete to #6 T.Tipton for 7 yards to the PIT37, out of bounds, 1ST DOWN. #8 K.Pickett pass complete to #5 J.Wayne for 6 yards to the PIT43 (#6 N.Jackson; #4 E.Brown). 1-10 PIT37

(00:21) Timeout by PIT.

2-4 PIT43 #8 K.Pickett pass intercepted by #3 A.Johnson at UVA25 broken up by #9 C.King QB hurried by #7 N.Taylor and #91 M.Alonso, End Of Play.

4 plays, 18 yards, 00:40

Virginia drive starts at 00:12

1-10 UVA25 #7 M.Hollins rush for 13 yards gain to the UVA38 (#31 E.Hallett), 1ST DOWN. (00:04) Timeout by UVA.

R17

P14

1-10 UVA38 #5 B.Armstrong pass complete to #3 D.Wicks for 9 yards to the UVA47 (#24 P.Campbell), out of bounds.

UVA47 #5 B.Armstrong pass intercepted by #24 P.Campbell at PIT00, End Of Play.

3 plays, 22 yards, 00:12

		Time		1st D	owns		Conve	rsions			
Summary	Score	Poss	R	Р	X	Т	3rd	4td	Rushing	Passing	Penalties
Virginia	14	08:44	2	9	0	11	0-2	0-0	6-9	15-19-1-167	1-14
Pitt	24	06:16	0	6	1	7	2-4	1-1	3-2	11-16-1-108	1-5



In20

ТВ

Long

Long

TD



Punting

Jacob Finn

Punt Returns

No.

2

No.

Yds

92

Avg

46.0

Yards

Long

52

TD

SECOND QUARTER									U	VA				PIT		
Score										14				24		
FIRST DOWNS										11				7		
RUSHES-YARDS (NE	T)								6	6-9				3-2		
PASSING YDS (NET))								1	67				108		
Passes Cmp-Att-Int									15-	-19-1				11-16-	-1	
TOTAL OFFENSE PL	AYS-YA	RDS							25	-176				19-11	0	
Fumble Returns-Yards	3								(0-0				0-0		
Punt Returns-Yards									(0-0				2-38		
Kickoff Returns-Yards									(0-0				1-98		
Interception Returns-Y	'ards								1	1-0				1-0		
Punts (Number-Avg)									2-4	46.0				0-0.0)	
Fumbles-Lost									1	1-0				1-0		
Penalties-Yards									1	-14				1-5		
Possession Time									30	3:44				06:16	3	
Third-Down Conversion	ns								0	of 2				2 of 4	1	
Fourth-Down Conversi	ons								0	of 0				1 of 1	1	
Red-Zone Scores-Cha	nces								2	2-2				2-2		
		VIRG	INIA								PIT	Т				
Rushing	No.	Gain	Loss	Net	TD	Lg	Avg		Rushing	No.	Gain	Loss	Net	TD	Lg	Avg
Mike Hollins	3	23	0	23	1	13	7.7		Rodney Hammond Jr.	1	7	0	7	0	7	7.0
Keytaon Thompson	1	2	0	2	0	2	2.0		Kenny Pickett	2	5	10	-5	0	5	-2.5
Brennan Armstrong	2	0	16	-16	0	0	-8.0									
Passing	C-A	1- I	Yds	TD	Long	3	Sack		Passing	C-/	4-I	Yds	TD	Lon	g	Sack
Brennan Armstrong	15-1	9-1	167	1	22		2	_	Kenny Pickett	11-1	6-1	108	2	18	1	1
Receiving	TAR	No.	Yards	YA	C T	ΓD	Long		Receiving	TAR	No.	Yards	YΑ	C	TD	Long
Dontayvion Wicks	8	7	80	23	3	0	22		Jordan Addison	6	4	35	4		2	18
Keytaon Thompson	3	3	34	17	7	0	16		Lucas Krull	2	2	23	7		0	15
Malachi Fields	2	2	32	14	4	0	21		Jared Wayne	4	2	11	3		0	6
Billy Kemp	1	1	9	2		0	9		Gavin Bartholomew	1	1	17	0		0	17

				-	-	Jordan Addison	2	38	0	39
							2	30	U	39
Kick Returns	No.	Yards	TD	Long		Kick Returns	No.	Yards	TD	Long
						Israel Abanikanda	1	98	1	98
Tackles	UA-A	Total	Sacks	TFL		Tackles	UA-A	Total	Sacks	TFL
Elliott Brown	2-2	4	0.0	1.0		A.J. Woods	3-0	3	0.0	0.0
Nick Jackson	1-2	3	0.0	0.0		Brandon Hill	2-1	3	0.0	0.0
Nick Grant	1-1	2	0.0	0.0		Damarri Mathis	2-1	3	0.0	0.0
Antonio Clary	1-0	1	0.0	0.0		Erick Hallett	2-0	2	0.0	0.0
Qtr Time Scor	ing Play									V-H
2nd 14:56 PIT -	#3 J.Addison 11 y	d pass from #	8 K.Pickett (#91 S.Scarto	n kick	:), 10-88, 03:23				0-7
2nd 10:01 PIT -	#3 J.Addison 18 y	d pass from #	8 K.Pickett (#91 S.Scarto	n kick	3), 8-75, 02:54				0-14
2nd 06:52 UVA	- #7 M.Hollins 2 yo	d rush (#53 B.	Farrell kick), (6-75, 03:09						7-14
2nd 06:39 PIT -	#2 I.Abanikanda 9	8 yd kickoff r	eturn (#91 S.S	Scarton kick)	, 00:0	0				7-21
2nd 02:49 PIT -	#91 S.Scarton 36	yd FG, 7-20,	02:25							7-24
2nd 00:52 UVA	- #0 J.Woods 7 yd	pass from #5	B.Armstrong	(#53 B.Farre	ell kick	k), 9-75, 01:57				14-24

In20

0

ТВ

0

Long

Punting

Punt Returns

No.

No.

Yds

Avg

Yards



Date: Nov 20, 2021 Site: Pittsburgh, Pennsylvania Stadium: Heinz Field Attendance: 45183

P16

P18

R19

P20

R21

R17

R18

P19

P20

3rd Quarter

#66 J.Duenkel kickoff 65 yards to the PIT00, Touchback.

Pitt drive starts at 15:00

1-10 PIT25 #2 I.Abanikanda rush for 0 yards to the PIT25 (#4 E.Brown).

#8 K.Pickett pass intercepted by #29 J.Blount at PIT45 #29 J.Blount return 33 yards to the PIT12 (#60 O.Drexel). 2-10 PIT25

2 plays, 0 yards, 00:39

Virginia drive starts at 14:21

- 1-10 PIT12 #7 M.Hollins rush for 5 yards gain to the PIT07 (#0 J.Petrishen; #92 T.Bentley).
- 2-5 PIT07 #99 K.Thompson pass incomplete to #85 G.Misch.
- PIT07 #5 B.Armstrong sacked for loss of 5 yards to the PIT12 (#5 D.Alexandre). 3-5

(12:57) Timeout by UVA.

#53 B.Farrell field goal attempt from 30 yards GOOD, clock 12:53 4-10 PIT12

Virginia 24, Pitt 24.

4 plays, 0 yards, 01:28

#66 J.Duenkel kickoff 65 yards to the PIT00, Touchback.

Pitt drive starts at 12:53

- 1-10 PIT25 #8 K.Pickett pass incomplete to #3 J.Addison.
- 2-10 PIT25 #22 V.Davis rush for 3 yards gain to the PIT28 (#90 J.Carter).
- #8 K.Pickett pass incomplete to #22 V.Davis QB hurried by #4 E.Brown and #7 N.Taylor. 3-7 PIT28
- 4-7 PIT28 #98 K.Christodoulou punt 49 yards to the UVA23 fair catch by #4 B.Kemp at UVA23 PENALTY UVA Equipment Violation declined.

Virginia drive starts at 12:01

- 1-10 UVA23 PENALTY UVA False Start (#55 O.Oluwatimi) 5 yards from UVA23 to UVA18. NO PLAY.
- 1-15 UVA18 #5 B.Armstrong sacked for loss of 9 yards to the UVA09 (#5 D.Alexandre).
- 2-24 UVA09 #5 B.Armstrong pass incomplete to #99 K.Thompson PENALTY UVA Illegal Motion declined.
- 3-24 UVA09 #5 B.Armstrong sacked for loss of 1 yard to the UVA08 (#6 J.Morgan, #8 C.Kancey).
- 4-25 UVA08 #16 J.Finn punt 47 yards to the PIT45, out of bounds.

3 plays, -15 yards, 01:36

3 plays, 3 yards, 00:52

Pitt drive starts at 10:25

- 1-10 PIT45 #9 R.Hammond Jr. rush for 12 yards gain to the UVA43 (#29 J.Blount), 1ST DOWN. R15
- 1-10 UVA43 #8 K.Pickett pass complete to #3 J.Addison for 4 yards to the UVA39 (#3 A.Johnson).
- UVA39 #9 R.Hammond Jr. rush for 5 yards gain to the UVA34 (#3 A.Johnson). 2-6 3-1 UVA34 #9 R.Hammond Jr. rush for 0 yards to the UVA34 (#7 N.Taylor).
- UVA34 #8 K.Pickett pass complete to #3 J.Addison for 34 yards to the UVA00 TOUCHDOWN, clock 08:32, 1ST DOWN. 4-1

UVA03 #91 S.Scarton kick attempt good.

Virginia 24, Pitt 31.

5 plays, 55 yards, 01:53

#90 B.Sauls kickoff 65 yards to the UVA00, Touchback. Virginia drive starts at 08:32

- 1-10 UVA25 #5 B.Armstrong pass complete to #2 R.Henry for 32 yards to the PIT43 (#31 E.Hallett), 1ST DOWN.
- 1-10 PIT43 #5 B.Armstrong pass incomplete to #99 K.Thompson.
- 2-10 PIT43
- #99 K.Thompson rush for 7 yards gain to the PIT36 (#36 C.Pine; #5 D.Alexandre). #26 D.Darrington rush for 4 yards gain to the PIT32 (#0 J.Petrishen), 1ST DOWN. PIT36 3-3
- 1-10 PIT32 #5 B.Armstrong pass complete to #3 D.Wicks for 19 yards to the PIT13 (#25 A.Woods), 1ST DOWN.
- PENALTY UVA False Start (#70 B.Haskins) 5 yards from PIT13 to PIT18. NO PLAY. PENALTY PIT Offside (#87 H.Baldonado) 5 yards from PIT18 to PIT13. NO PLAY. 1-10 PIT13
- 1-15 PIT18
- 1-10 PIT13 #5 B.Armstrong pass complete to #0 J.Woods for 5 yards to the PIT08 (#31 E.Hallett), out of bounds.
- PIT08 #99 K.Thompson rush for 8 yards gain to the PIT00 TOUCHDOWN, clock 05:06, 1ST DOWN. 2-5
 - PIT03 #53 B.Farrell kick attempt good.

Virginia 31, Pitt 31

7 plays, 75 yards, 03:26

#66 J.Duenkel kickoff 65 yards to the PIT00, Touchback. Pitt drive starts at 05:06

- 1-10 PIT25 #22 V.Davis rush for 9 yards gain to the PIT34 (#6 N.Jackson; #13 H.Stewart).
- 2-1 PIT34 #22 V.Davis rush for 11 yards gain to the PIT45 (#4 E.Brown), 1ST DOWN. 1-10 PIT45 #8 K.Pickett pass incomplete QB hurried by #10 B.Smiley III.
- #22 V.Davis rush for 20 yards gain to the UVA35 (#29 J.Blount), out of bounds, 1ST DOWN. 2-10 PIT45
- 1-10 UVA35 PENALTY PIT False Start (#68 B.Zubovic) 5 yards from UVA35 to UVA40. NO PLAY.
- 1-15 UVA40 #8 K.Pickett pass complete to #18 S.Jacques-Louis for 21 yards to the UVA19 QB hurried by #13 H.Stewart (#8 D.Bratton), 1ST DOWN.
- 1-10 UVA19 #8 K.Pickett pass complete to #18 S.Jacques-Louis for 12 yards to the UVA07 (#13 H.Stewart), 1ST DOWN.
- UVA07 #8 K.Pickett pass incomplete to #3 J.Addison. 1-G 2-G UVA07 #8 K.Pickett pass complete to #3 J.Addison for 2 yards to the UVA05 (#8 D.Bratton).
- 3-G UVA05 #8 K.Pickett pass incomplete to #3 J.Addison QB hurried by #13 H.Stewart.
- 4-G UVA05 #91 S.Scarton field goal attempt from 23 yards GOOD, clock 01:46

Virginia 31, Pitt 34.

10 plays, 70 yards, 03:20

#90 B.Sauls kickoff 65 yards to the UVA00, Touchback.

Virginia drive starts at 01:46

- 1-10 UVA25 #21 W.Taulapapa rush for 4 yards gain to the UVA29 (#9 B.Hill; #38 C.Bright).
- UVA29 #5 B.Armstrong pass incomplete to #98 J.Rodriguez.
- UVA29 PENALTY UVA False Start (#98 J.Rodriguez) 5 yards from UVA29 to UVA24. NO PLAY. 3-6
- 3-11 UVA24 #5 B.Armstrong pass complete to #99 K.Thompson for 8 yards to the UVA32 (#9 B.Hill).





Date: Nov 20, 2021 Site: Pittsburgh, Pennsylvania Stadium: Heinz Field Attendance: 45183

4-3 UVA32 #16 J.Finn punt 36 yards to the PIT32 fair catch by #3 J.Addison at PIT32 PENALTY PIT Holding (#14 M.Williams) 10 yards from PIT32 to PIT22.

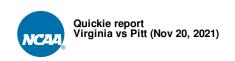
3 plays, 17 yards, 01:29

Pitt drive starts at 00:17

1-10 PIT22 #22 V.Davis rush for 0 yards to the PIT22 (#7 N.Taylor; #33 W.Weeks). (11:46) Timeout by PIT.

		Time		1st D	owns		Conve	rsions			
Summary	Score	Poss	R	Р	Χ	Т	3rd	4td	Rushing	Passing	Penalties
Virginia	10	07:59	2	2	0	4	1-4	0-0	8-13	4-8-0-64	3-15
Pitt	10	07:01	3	3	0	6	0-3	1-1	9-60	5-11-1-73	3-20





THIRD QUARTER								UVA PIT	
Score								10 10	
FIRST DOWNS								4 6	
RUSHES-YARDS (NE	T)							8-13 9-60	
PASSING YDS (NET)								64 73	
Passes Cmp-Att-Int								4-8-0 5-11-1	
TOTAL OFFENSE PL	AYS-YA	RDS						16-77 20-133	
Fumble Returns-Yards	3							0-0 0-0	
Punt Returns-Yards								0-0 0-0	
Kickoff Returns-Yards	i							0-0 0-0	
Interception Returns-Y	'ards							1-33 0-0	
Punts (Number-Avg)								2-41.5 1-49.0	
Fumbles-Lost								0-0 0-0	
Penalties-Yards								3-15 3-20	
Possession Time								07:59 07:01	
Third-Down Conversion	ns							1 of 4 0 of 3	
Fourth-Down Conversi	ions							0 of 0 1 of 1	
Red-Zone Scores-Cha	inces							2-2 2-2	
		VIRGI	NIA					PITT	
Rushing	No.	Gain	Loss	Net	TD	Lg	Avg	Rushing No. Gain Loss Net TD Lg	Avg
Keytaon Thompson	2	15	0	15	1	8	7.5	Vincent Davis 5 43 0 43 0 20	8.6
Mike Hollins	1	5	0	5	0	5	5.0	Rodney Hammond Jr. 3 17 0 17 0 12	5.7
Devin Darrington	1	4	0	4	0	4	4.0	Israel Abanikanda 1 0 0 0 0 0	0.0
Wayne Taulapapa	1	4	0	4	0	4	4.0		
Passing	C-A-	I Y	ds	TD	Long		Sack	Passing C-A-I Yds TD Long	Sack
Brennan Armstrong	4-7-0) 6	64	0	32		3	Kenny Pickett 5-11-1 73 1 34	0
Keytaon Thompson	0-1-0)	0	0	0		0		
Receiving	TAR	No.	Yards	Y.	AC 1	ΓD	Long	Receiving TAR No. Yards YAC TD	Long
Ra'Shaun Henry	1	1	32	3	3	0	32	Jordan Addison 6 3 40 13 1	34
Dontayvion Wicks	1	1	19	5	5	0	19	Shocky Jacques-Louis 3 2 33 26 0	21
Keytaon Thompson	3	1	8	2	2	0	8	Vincent Davis 1 0 0 0 0	0
Jelani Woods	1	1	5	1		0	5		
Punting	No.	Yds	Avg	Lor	ng	In20	ТВ	Punting No. Yds Avg Long In20	ТВ

. unung	110.	. 43	Avg	Long			i uning	110.	. 45	719	Long	20	
Jacob Finn	2	83	41.5	47	0	0	Kirk Christodoulou	1	49	49.0	49	0	0
Punt Returns	No.		Yards	TD	Lo	ong	Punt Returns	No.		Yards	TD	Lo	ng
Kick Returns	No.		Yards	TD	Lo	ong	Kick Returns	No.		Yards	TD	Lo	ng
Tackles	UA-A		Total	Sacks	;	TFL	Tackles	UA-A		Total	Sacks		TFL
Anthony Johnson	2-0		2	0.0		0.0	Deslin Alexandre	2-1		3	2.0		2.0
Darrius Bratton	2-0		2	0.0		0.0	Brandon Hill	1-1		2	0.0		0.0
Elliott Brown	2-0		2	0.0		0.0	Erick Hallett	2-0		2	0.0		0.0
Hunter Stewart	1-1		2	0.0		0.0	John Petrishen	1-1		2	0.0		0.0
Qtr Time Scoring	Play												V-H
3rd 12:53 UVA - #5	3 B.Farrell	30 yd	FG, 4-0, (01:28									3-0

 3rd
 08:32
 PIT - #3 J.Addison 34 yd pass from #8 K.Pickett (#91 S.Scarton kick), 5-55, 01:53
 3-7

 3rd
 05:06
 UVA - #99 K.Thompson 8 yd rush (#53 B.Farrell kick), 7-75, 03:26
 10-7

 3rd
 01:46
 PIT - #91 S.Scarton 23 yd FG, 10-70, 03:20
 10-10



Date: Nov 20, 2021 Site: Pittsburgh, Pennsylvania Stadium: Heinz Field Attendance: 45183

		4th Quarter	
2-10	PIT22	#8 K.Pickett pass complete to #3 J.Addison for 13 yards to the PIT35 QB hurried by #29 J.Blount (#7 N.Taylor; #3	P21
1-10	PIT35	A.Johnson), 1ST DOWN. #9 R.Hammond Jr. rush for 4 yards gain to the PIT39 (#6 N.Jackson).	
	PIT39	#8 K.Pickett pass complete to #3 J.Addison for 11 yards to the PIT50 (#3 A.Johnson), out of bounds, 1ST DOWN.	P22
	PIT50	#9 R.Hammond Jr. rush for 7 yards gain to the UVA43 (#33 W.Weeks).	Doo
2-3	UVA43	#9 R.Hammond Jr. rush for 4 yards gain to the UVA39 (#19 O.Agunloye), 1ST DOWN. #9 R.Hammond Jr. rush for 5 yards gain to the UVA34 (#3 A.Johnson; #33 W.Weeks), out of bounds.	R23
2-5		#8 K.Pickett rush for 4 yards gain to the UVA30 (#6 N.Jackson). (11:46) Timeout by PIT.	
3-1 4-1	UVA30	#8 K.Pickett pass incomplete broken up by #33 W.Weeks QB hurried by #29 J.Blount and #33 W.Weeks. #12 N.Patti pass incomplete to #5 J.Wayne QB hurried by #6 N.Jackson, 1ST DOWN, PENALTY UVA Pass Interference (#9 C.King) 14 yards from UVA30 to UVA16, 1ST DOWN. NO PLAY.	X24
2-8		#9 R.Hammond Jr. rush for 2 yards gain to the UVA14 (#33 W.Weeks). #9 R.Hammond Jr. rush for 4 yards gain to the UVA10 (#1 N.Grant).	
3-4	UVA10	#8 K.Pickett pass incomplete to #86 G.Bartholomew broken up by #33 W.Weeks QB hurried by #33 W.Weeks.	
4-4		#91 S.Scarton field goal attempt from 28 yards GOOD nullified by penalty, clock 10:32 PENALTY UVA Offside 5 yards from UVA10 to UVA05, 1ST DOWN. NO PLAY.	X25
1-G	UVAUS	#8 K.Pickett pass incomplete to #5 J.Wayne QB hurried by #6 N.Jackson and #19 O.Agunloye PENALTY PIT Ineligible Downfield on Pass (#68 B.Zubovic) 5 yards from UVA05 to UVA10. NO PLAY.	
1-G	UVA10	#12 N.Patti pass incomplete to #9 R.Hammond Jr. QB hurried by #13 H.Stewart and #4 E.Brown.	
2-G	UVA10	#8 K.Pickett pass complete to #3 J.Addison for 9 yards to the UVA01 (#6 N.Jackson).	
3-G	UVA01	#9 R.Hammond Jr. rush for 1 yard gain to the UVA00 TOUCHDOWN, clock 09:43. #91 S.Scarton kick attempt good.	
		Virginia 31, Pitt 41.	
		15 plays, 78 yards, 05:34	
Virai	nia drive	#90 B.Sauls kickoff 59 yards to the UVA06 fair catch by #4 B.Kemp at UVA06. • starts at 09:43	
		#5 B.Armstrong pass complete to #3 D.Wicks for 36 yards to the PIT39 (#12 M.Devonshire), 1ST DOWN, PENALTY PIT	P22
	PIT39	Pass Interference declined. #5 B.Armstrong pass complete to #2 R.Henry for 39 yards to the PIT00 TOUCHDOWN, clock 09:18, 1ST DOWN.	P23
	PIT03	#53 B.Farrell kick attempt good. Virginia 38, Pitt 41.	1
		2 plays, 75 yards, 00:25	
		#66 J.Duenkel kickoff 65 yards to the PIT00, Touchback.	
		rts at 09:18	
2-2		#22 V.Davis rush for 8 yards gain to the PIT33 (#6 N.Jackson). #22 V.Davis rush for 11 yards gain to the PIT44 (#6 N.Jackson), 1ST DOWN.	R26
	PIT44	#22 V.Davis rush for 5 yards gain to the PIT49 (#10 B.Smiley III; #33 W.Weeks).	0
	PIT49	#8 K.Pickett rush for 3 yards gain to the UVA48 (#10 B.Smiley III), out of bounds.	
		#8 K.Pickett sacked for loss of 11 yards to the PIT41 (#6 N.Jackson).	
4-13	FII4I	#98 K.Christodoulou punt 37 yards to the UVA22. 5 plays, 16 yards, 02:41	
Virgi	nia drive	e starts at 06:37	
1-10	UVA22	#7 M.Hollins rush for 1 yard loss to the UVA21 (#36 C.Pine).	D0.4
		#5 B.Armstrong pass complete to #99 K.Thompson for 22 yards to the UVA43 (#38 C.Bright), 1ST DOWN. #5 B.Armstrong pass complete to #99 K.Thompson for 3 yards to the UVA46 (#38 C.Bright).	P24
2-7	UVA46	Virginia rush for 7 yards loss to the UVA39 fumbled by Virginia at UVA46 recovered by UVA #26 D.Darrington at UVA39 (#8 C.Kancey).	
		#5 B.Armstrong pass complete to #0 J.Woods for 8 yards to the UVA40 (#38 C.Bright), out of bounds. #16 J.Finn punt 37 yards to the PIT23 fair catch by #3 J.Addison at PIT23.	
Pitt c	Irive sta	5 plays, 18 yards, 02:50 rts at 03:47	
1-10	PIT23	#9 R.Hammond Jr. rush for 7 yards gain to the PIT30 (#6 N.Jackson; #33 W.Weeks).	_
2-3 1-10	PIT30 PIT33	#9 R.Hammond Jr. rush for 3 yards gain to the PIT33 (#90 J.Carter), 1ST DOWN. #9 R.Hammond Jr. rush for 4 yards gain to the PIT37 (#3 A.Johnson; #7 N.Taylor).	R27
2-6	PIT37	(02:28) Timeout by UVA. #9 R.Hammond Jr. rush for 1 yard gain to the PIT38 (#9 C.King). (02:23) Timeout by UVA.	
3-5	PIT38 UVA03	#8 K.Pickett pass complete to #3 J.Addison for 62 yards to the UVA00 TOUCHDOWN, clock 02:10, 1ST DOWN. #91 S.Scarton kick attempt good.	P28
		Virginia 38, Pitt 48.	
		5 plays, 77 yards, 01:37	
Virai	nia drive	#90 B.Sauls kickoff 55 yards to the UVA10 fair catch by #4 B.Kemp at UVA10 PENALTY UVA UNR: Unnecessary Roughness (#33 W.Weeks) 12 yards from UVA25 to UVA13.	

Virginia drive starts at 02:10

1-10 UVA13 #5 B.Armstrong pass complete to #0 J.Woods for 40 yards to the PIT47 (#9 B.Hill), 1ST DOWN. P25

1-10 PIT47 #5 B.Armstrong pass incomplete to #99 K.Thompson.

2-10 PIT47 #5 B.Armstrong pass incomplete to #2 R.Henry broken up by #9 B.Hill PENALTY PIT Targeting (#9 B.Hill) 15 yards from X26 PIT47 to PIT32, 1ST DOWN. NO PLAY. 1-10 PIT32 #5 B.Armstrong pass complete to #0 J.Woods for 10 yards to the PIT22 (#26 J.Tallandier), 1ST DOWN. P27

1-10 PIT22 Virginia pass incomplete, Spike.

2-10 PIT22 #5 B.Armstrong pass complete to #99 K.Thompson for 8 yards to the PIT14 (#25 A.Woods), out of bounds.

3-2 PIT14 #5 B.Armstrong pass incomplete to #3 D.Wicks broken up by #21 D.Mathis.



Date: Nov 20, 2021 Site: Pittsburgh, Pennsylvania Stadium: Heinz Field Attendance: 45183

4-2 PIT14 #5 B.Armstrong pass incomplete to #0 J.Woods.

7 plays, 73 yards, 00:51

Pitt drive starts at 01:19

1-10 PIT14 Pitt rush for 1 yard loss to the PIT13, End Of Play. 2-11 PIT13 Pitt rush for 1 yard loss to the PIT12, End Of Play.

2 plays, -2 yards, 01:19

		Time 1st Downs					Conve	rsions			
Summary	Score	Poss	R	Р	X	Т	3rd	4td	Rushing	Passing	Penalties
Virginia	7	04:06	0	5	1	6	0-2	0-1	215	8-12-0-166	3-31
Pitt	14	10:54	3	3	2	8	2-5	0-0	19-60	4-7-0-95	2-20



0-7

7-7

7-14



UVA **FOURTH QUARTER** PIT Score 7 14 **FIRST DOWNS** 6 8 **RUSHES-YARDS (NET)** 2--15 19-60 PASSING YDS (NET) 166 95 Passes Cmp-Att-Int 8-12-0 4-7-0 **TOTAL OFFENSE PLAYS-YARDS** 14-151 26-155 Fumble Returns-Yards 0-0 0-0 Punt Returns-Yards 0-0 0-0 Kickoff Returns-Yards 0-0 0-0 Interception Returns-Yards 0-0 0-0 Punts (Number-Avg) 1-37.0 1-37.0 Fumbles-Lost 0-0 1-0 Penalties-Yards 3-31 2-20 Possession Time 04:06 10:54

Third-Down Conversion	ns								0 0	of 2			2 of 5			
Fourth-Down Conversi	ons								0 0	of 1				0 of	0	
Red-Zone Scores-Cha	nces								0	-1				0-0		
		VIRG	AINIA								Ρľ	TT				
Rushing	No.	Gain	Loss	Net	TD	Lg	Avg		Rushing	No.	Gain	Loss	. Net	TD	Lg	Avg
Mike Hollins	1	0	1	-1	0	0	-1.0	=	Rodney Hammond Jr.	11	42	0	42	1	7	3.8
TEAM	1	0	7	-7	0	0	-7.0		Vincent Davis	3	24	0	24	0	11	8.0
Devin Darrington	0	0	7	-7	0	0	0.0		TEAM	2	0	2	-2	0	0	-1.0
									Kenny Pickett	3	7	11	-4	0	4	-1.3
Passing	C-A-	l	Yds	TD	Long	j	Sack		Passing	C-A-I		Yds	TD	Lon	g	Sack
Brennan Armstrong	8-11-	0	166	1	40		0	_	Kenny Pickett	4-6-0	ı	95	1	62		1
TEAM	0-1-0)	0	0	0		0		Nick Patti	0-1-0		0	0	0		0
Receiving	TAR	No.	Yard	s YA	AC 7	ΓD	Long		Receiving	TAR	No.	Yard	ds Y	'AC	TD	Long
Jelani Woods	4	3	58	3	7	0	40		Jordan Addison	4	4	95		42	1	62
Keytaon Thompson	4	3	33	1	1	0	22		Gavin Bartholomew	1	0	0		0	0	0
Ra'Shaun Henry	1	1	39	6	3	1	39		Rodney Hammond Jr.	1	0	0		0	0	0
Dontayvion Wicks	2	1	36	()	0	36									
Punting	No.	Yds	Avg	Lor	ng	In20	ТВ		Punting	No.	Yds	Avç	j Lo	ng	In20	ТВ
Jacob Finn	1	37	37.0	37	7	0	0	-	Kirk Christodoulou	1	37	37.0) (37	0	0
Punt Returns	No.		Yards	•	TD	L	ong		Punt Returns	No.		Yards		TD	L	.ong
Kick Returns	No.		Yards	•	TD	L	ong		Kick Returns	No.		Yards		TD	L	.ong
Tackles	UA-A	4	Total	;	Sacks		TFL		Tackles	UA-	A	Total		Sacks	\$	TFL
Nick Jackson	6-1		7		1.0		1.0		Cam Bright	3-0		3		0.0		0.0
West Weeks	2-3		5		0.0		0.0		A.J. Woods	1-0		1		0.0		0.0
Anthony Johnson	1-3		4		0.0		0.0		Brandon Hill	1-0		1		0.0		0.0
Ben Smiley III	1-1		2		0.0		0.0		Calijah Kancey	1-0		1		0.0		1.0
Qtr Time Scoring F	Play															V-H

4th 09:43 PIT - #9 R.Hammond Jr. 1 yd rush (#91 S.Scarton kick), 15-78, 05:34

4th 09:18 UVA - #2 R.Henry 39 yd pass from #5 B.Armstrong (#53 B.Farrell kick), 2-75, 00:25

4th 02:10 PIT - #3 J.Addison 62 yd pass from #8 K.Pickett (#91 S.Scarton kick), 5-77, 01:37



SCORE BY QUARTERS

Team	1st	2nd	3rd	4th	Total
Virginia Tech	7	10	7	5	29
Virginia	14	7	3	0	24

SCORING SUMMARY

Qtr	Time	Scoring Play	V-H
1st	06:20	UVA - #0 J.Woods 11 yd pass from #5 B.Armstrong (#53 B.Farrell kick), 10-86, 04:10	0-7
1st	05:12	VaT - #9 T.Robinson 61 yd pass from #3 B.Burmeister (#96 J.Romo kick), 3-75, 01:08	7-7
1st	00:54	UVA - #5 B.Armstrong 1 yd rush (#53 B.Farrell kick), 11-75, 04:18	7-14
2nd	06:05	VaT - #5 R.Blackshear 18 yd rush (#96 J.Romo kick), 5-53, 02:34	14-14
2nd	03:32	UVA - #5 B.Armstrong 5 yd rush (#53 B.Farrell kick), 6-75, 02:33	14-21
2nd	00:00	VaT - #96 J.Romo 32 yd FG, 14-60, 03:32	17-21
3rd	12:30	UVA - #53 B.Farrell 34 yd FG, 7-59, 02:30	17-24
3rd	10:19	VaT - #3 B.Burmeister 3 yd pass from #9 T.Robinson (#96 J.Romo kick), 6-81, 02:11	24-24
4th	09:31	VaT - #96 J.Romo 38 yd FG, 12-71, 07:24	27-24
4th	03:17	VaT - SAFETY, 01:01	29-24

TIME DETAILS

Kickoff time: 03:50 PM End of Game: 07:08 PM Total elapsed: 03:17

OFFICIALS

Referee: Jeff Flanagan Umpire: Mike Mortono Linesman: Josiah Ford Line judge: Kirk Lewis Back judge: Michael Griffith Field judge: Wayne Rundell Side judge: Jeffrey Shears Center judge: Joe Baden Replay Official: Jack Cramer

WEATHER

Weather: Sunny



FULL GAME	VaT	UVA
FIRST DOWNS	20	26
Rushing	12	5
Passing	6	19
Penalty	2	2
NET YARDS RUSHING	320	55
Rushing Attempts	47	23
Average Per Rush	6.8	2.4
Rushing Touchdowns	1	2
Yards Gained Rushing	346	99
Yards Lost Rushing	26	44
NET YARDS PASSING	144	419
Completions-Attempts-Int	7-16-0	31-47-1
Average Per Attempt	9.0	8.9
Average Per Completion	20.6	13.5
Passing Touchdowns	2	1
TOTAL OFFENSE YARDS	464	474
Total offense plays	63	70
Average Gain Per Play	7.4	6.8
Fumbles: Number-Lost	2-1	2-1
Penalties: Number-Yards	10-84	6-65
PUNTS-YARDS	3-111	2-85
Average Yards Per Punt	37.0	42.5
Net Yards Per Punt	37	32.5
Inside 20	2	0
50+ Yards		0
Touchbacks	0	1
Fair catch	3	1
KICKOFF-YARDS	5-299	5-307
Average Yards Per Kickoff	59.8	61.4
Net Yards Per Kickoff	40	37.8
Touchbacks	0	3
Fair Catch Yards	99	0
Punt returns: Number-Yards-TD	0-0-0	0-0-0
Average Per Return	0.0	0.0
Kickoff returns: Number-Yds-TD	2-53-0	0-0-0
Average Per Return	26.5	0.0
Interceptions: Number-Yds-TD	1-14-0	0-0-0
Fumble Returns: Number-Yds-TD	0-0-0	0-0-0
Miscellaneous Yards	0	0
Possession Time	31:18	28:42
1st Quarter	06:32	08:28
2nd Quarter	08:01	06:59
	06:03	08:57
3rd Quarter		
4th Quarter	10:42	04:18
Third-Down Conversions Fourth-Down Conversions	5-12 0-1	5-10
		0-2
Red-Zone Scores-Chances	4-5	4-5
Touchdowns	2-5	3-5
Field goals	2-5	1-5
Sacks By: Number-Yards	2-23	4-22
PAT Kicks	3-3	3-3
Field Goals	2-2	1-1
Points off Turnover	10	0



FULL GAME

VIRGINIA TECH

RUSHING	No.	Gain	Loss	Net	TD	Lg	Avg
Raheem Blackshear	18	169	0	169	1	50	9.4
Braxton Burmeister	12	137	22	115	0	71	9.6
Connor Blumrick	10	28	0	28	0	10	2.8
Malachi Thomas	4	12	0	12	0	7	3.0
Tayvion Robinson	1	0	2	-2	0	0	-2.0
TEAM	2	0	2	-2	0	0	-1.0
Totals:	47	346	26	320	1	71	6.8

PASSING		C-A-	-I	Υ	'ds	TI	D	Lo	ng	Sack
Braxton Burmeister		6-14	-0	1	41	1		61		4
Connor Blumrick		0-1-	0		0 0)	0		0
Tayvion Robinson		1-1-	0		3	1	1 3		3	0
	Totals:	7-16	-0	1	44	2	:	6	61	4
RECEIVING		TAR	No).	Yar	ds	Υ/	AC.	TD	Long
Tayvion Robinson		7	3	,	89	9	3	3	1	61
Da'Wain Lofton		3	2		42	2	3	3	0	35
Kaleb Smith		3	1		1()	1	5	0	10
Braxton Burmeister		1	1		3		()	1	3
Raheem Blackshear		1	0)	0		()	0	0
Drake Deluliis		1	0)	0		()	0	0
	Totals:	16	7	,	14	4	5	1	2	61

PUNTING			No.	Yds	Avg	Lo	ng	In20	ТВ
Peter Moore			3	111	37.0	5	3	2	0
	Tot	als:	3	111	37.0	5	3	2	0
RETURNS		Pun	t	ŀ	Cickof	f		Interd	ept
	No	Yds	Lg	No	Yds	Lg	No	Yd	s Lg
Keshawn King	0	0	0	2	53	29	0	0	0
Tae Daley	0	0	0	0	0	0	1	14	14
Totals:	0	0	0	2	53	29	1	14	14
FIELD GOALS			Qtr	Т	ime	Di	st	Re	sult
John Parker Romo			2nd	0	0:00	3	2	GO	OOD
John Parker Romo			4th	09	09:31		В	GC	OOD
KICKOFFS		-	No.	Ya	rds	Avg	l	ТВ	ОВ
John Parker Romo			5	29	99	59.8	3	0	0
ALL-PURPOSE		,	Rush	Rc	v KF	P	R	IR	Total
Raheem Blackshear			169	0	0	C)	0	169
Braxton Burmeister			115	3	0	C)	0	118
Tayvion Robinson			-2	89	0	C)	0	87
Keshawn King			0	0	53	C)	0	53

FUMBLES

Virginia Tech - Tayvion Robinson 1-0,Connor Blumrick 1-1 Virginia - Keytaon Thompson 1-1,Brennan Armstrong 1-0

VIRGINIA

RUSHING		No.	Gain	Loss	Net	TD	Lg	Avg
Wayne Taulapapa		5	23	0	23	0	8	4.6
Mike Hollins		4	16	0	16	0	9	4.0
Jay Woolfolk		1	13	0	13	0	13	13.0
Devin Darrington		3	9	0	9	0	7	3.0
Brennan Armstrong		9	35	28	7	2	12	0.8
Keytaon Thompson		1	3	0	3	0	3	3.0
Bobby Haskins		0	0	16	-16	0	0	0.0
-	Totals:	23	99	44	55	2	13	2.4
PASSING		C	-A-I	Yds	TD	Lor	ng	Sack
Brennan Armstrong		29	-45-1	405	1	34	1	2
Jay Woolfolk		2	-2-0	14	0	8		0
	Totals:	31	-47-1	419	1	34	ŀ	2

RECEIVING			TAR	No.	Yards	YA	C	TD	Long
Billy Kemp			9	8	102	5	0	0	25
Keytaon Thompson			11	7	91	4	9	0	23
Jelani Woods			9	7	64	3	3	1	18
Dontayvion Wicks			8	3	55	1	1	0	27
Ra'Shaun Henry			5	2	30	7	7	0	20
Wayne Taulapapa			2	2	25	3	0	0	17
Devin Darrington			1	1	34	3	1	0	34
Malachi Fields			1	1	18	1	4	0	18
Mike Hollins			1	0	0	()	0	0
	Tot	als:	47	31	419	22	25	1	34
PUNTING			No.	Yds	Avg	Lor	ng	In20	ТВ
Jacob Finn			2	85	42.5	48	3	0	1
	Tot	als:	2	85	42.5	48		0	1
RETURNS		Pun	t	ı	Kickoff		In		ept
	No	Yds	s Lg	No	Yds	Lg	No	Yd	s Lg
Totals:	0	0	0	0	0	0	0	0	0

FIELD GOALS	Qtr	Time	Dist	Result
Brendan Farrell	3rd	12:30	34	GOOD

KICKOFFS	No.	Yard	s	Avg	ТВ	ОВ
Justin Duenkel	5	307		61.4	3	0
ALL-PURPOSE	Rush	Rcv	KR	PR	IR	Total
Billy Kemp	0	102	0	0	0	102
Keytaon Thompson	3	91	0	0	0	94
Jelani Woods	0	64	0	0	0	64
Dontayvion Wicks	0	55	0	0	0	55



FULL GAME VIRGINIA TECH

#	Name		Solo	Ast	Total	Sacks-Yds	TFL-Yds	FF	FR-Yds	Int-Yds	BrUp	Blks	QBH
17	Tae Daley		6	3	9	0.0-0	0.0-0	0	0-0	1-14	2	0	0
4	Dax Hollifield		4	3	7	0.0-0	0.0-0	0	0-0	0-0	0	0	0
44	Dorian Strong		5	1	6	0.0-0	1.0-5	0	0-0	0-0	1	0	0
1	Chamarri Conner		4	2	6	0.0-0	0.0-0	0	0-0	0-0	1	0	0
37	Brion Murray		4	1	5	0.0-0	0.0-0	0	0-0	0-0	1	0	0
12	Jordan Williams		1	4	5	1.0-16	1.0-16	1	0-0	0-0	0	0	0
34	Alan Tisdale		3	1	4	1.0-7	1.0-7	0	0-0	0-0	0	0	0
91	Wilfried Pene		2	2	4	0.0-0	0.0-0	0	0-0	0-0	0	0	0
31	Nasir Peoples		1	2	3	0.0-0	0.0-0	0	0-0	0-0	0	0	0
26	Jalen Stroman		1	2	3	0.0-0	0.0-0	0	0-0	0-0	0	0	0
15	Keshon Artis		2	0	2	0.0-0	0.0-0	0	0-0	0-0	0	0	0
45	TyJuan Garbutt		1	1	2	0.0-0	1.0-1	0	0-0	0-0	0	0	0
3	Norell Pollard		1	0	1	0.0-0	0.0-0	1	1-0	0-0	1	0	0
27	Armani Chatman		1	0	1	0.0-0	0.0-0	0	0-0	0-0	0	0	0
41	Jaylen Griffin		0	1	1	0.0-0	0.0-0	0	0-0	0-0	0	0	0
6	Josh Fuga		0	1	1	0.0-0	0.0-0	0	0-0	0-0	0	0	0
11	Amare Barno		0	0	0	0.0-0	0.0-0	0	0-0	0-0	1	0	0
_		Totals	36	24	60	2.0-23	4.0-29	2	1-0	1-14	7	0	0

VIRGINIA

# Name	Solo	Ast	Total	Sacks-Yds	TFL-Yds	FF	FR-Yds	Int-Yds	BrUp	Blks	QBH
6 Nick Jackson	4	6	10	0.5-1	0.5-1	0	0-0	0-0	0	0	0
29 Joey Blount	5	4	9	0.0-0	1.0-2	0	0-0	0-0	0	0	1
1 Nick Grant	5	3	8	0.0-0	0.0-0	1	0-0	0-0	1	0	0
33 West Weeks	5	0	5	1.0-14	1.0-14	0	0-0	0-0	0	0	0
4 Elliott Brown	4	0	4	2.0-7	2.0-7	0	0-0	0-0	0	0	0
9 Coen King	3	1	4	0.0-0	0.0-0	0	0-0	0-0	0	0	0
94 Aaron Faumui	2	2	4	0.0-0	0.0-0	0	0-0	0-0	0	0	0
3 Anthony Johnson	1	2	3	0.0-0	0.0-0	0	0-0	0-0	1	0	0
7 Noah Taylor	1	2	3	0.0-0	0.0-0	0	0-0	0-0	0	0	1
8 Darrius Bratton	2	0	2	0.0-0	0.0-0	0	0-0	0-0	0	0	0
19 Olasunkonmi Agunloye	1	1	2	0.0-0	0.0-0	0	1-0	0-0	0	0	0
91 Mandy Alonso	1	1	2	0.5-0	0.5-0	0	0-0	0-0	0	0	0
28 Josh Ahern	0	2	2	0.0-0	0.0-0	0	0-0	0-0	0	0	0
54 Ryan Nelson	1	0	1	0.0-0	0.0-0	0	0-0	0-0	0	0	0
56 Michael Diatta	0	1	1	0.0-0	0.0-0	0	0-0	0-0	0	0	0
20 Jonas Sanker	0	1	1	0.0-0	0.0-0	0	0-0	0-0	0	0	0
90 Jahmeer Carter	0	1	1	0.0-0	0.0-0	0	0-0	0-0	0	0	0
31 Mike Green	0	1	1	0.0-0	0.0-0	0	0-0	0-0	0	0	0
Totals	s 35	28	63	4.0-22	5.0-24	1	1-0	0-0	2	0	2



VIRGINIA TECH

			Drive Sta	rted		Drive I	Ended	Consu	med
Team	Qtr	Spot	Time	Obtained	Spot	Time	How lost	PI - Yds	TOP
VaT	1st	VaT27	15:00	Kickoff	UVA41	10:30	Punt	5 - 32	04:30
VaT		VaT25	06:20	Kickoff	UVA00	05:12	*TOUCHDOWN	3 - 75	01:08
VaT		VaT25	00:54	Kickoff	UVA01	13:05	Downs	6 - 74	02:49
VaT	2nd	VaT47	08:39	Interception	UVA00	06:05	*TOUCHDOWN	5 - 53	02:34
VaT		VaT25	03:32	Kickoff	UVA15	00:00	*FIELD GOAL	14 - 60	03:32
VaT	3rd	VaT19	12:30	Kickoff	UVA00	10:19	*TOUCHDOWN	6 - 81	02:11
VaT		VaT20	06:59	Punt	VaT20	05:02	Punt	3 - 0	01:57
VaT		VaT09	01:55	Fumble	UVA20	09:31	*FIELD GOAL	12 - 71	07:24
VaT	4th	VaT24	08:49	Punt	UVA39	04:18	Punt	7 - 37	04:31
VaT		UVA38	03:17	Kickoff	UVA35	03:05	Fumble	2 - 3	00:12
VaT		VaT14	00:30	Downs	VaT12	00:00	End of half	22	00:30

Virginia Tech	Q1	Q2	Q3	Q4	H1	H2	Total
Time of possession	06:32	08:01	06:03	10:42	14:33	16:45	31:18
3rd down conversions	0-2	2-4	3-5	0-1	2-6	3-6	5-12
Average field position	VaT26	VaT36	VaT16	VaT33	VaT30	VaT25	VaT27
4th down conversions	0-1	0-0	0-0	0-0	0-1	0-0	0-1

VIRGINIA

			Drive Start	ed		Drive E	Ended	Consu	med
Team	Qtr	Spot	Time	Obtained	Spot	Time	How lost	PI - Yds	TOP
UVA	1st	UVA14	10:30	Punt	VaT00	06:20	*TOUCHDOWN	10 - 86	04:10
UVA		UVA25	05:12	Kickoff	VaT00	00:54	*TOUCHDOWN	11 - 75	04:18
UVA	2nd	UVA01	13:05	Downs	VaT38	08:39	Interception	10 - 61	04:26
UVA		UVA25	06:05	Kickoff	VaT00	03:32	*TOUCHDOWN	6 - 75	02:33
UVA	3rd	UVA25	15:00	Kickoff	VaT16	12:30	*FIELD GOAL	7 - 59	02:30
UVA		UVA25	10:19	Kickoff	VaT37	06:59	Punt	6 - 38	03:20
UVA		UVA27	05:02	Punt	VaT17	01:55	Fumble	6 - 56	03:07
UVA	4th	UVA25	09:31	Kickoff	UVA28	08:49	Punt	3 - 3	00:42
UVA		UVA08	04:18	Punt	UVA00	03:17	*SAFETY	424	01:01
UVA		UVA35	03:05	Fumble	VaT14	00:30	Downs	8 - 51	02:35

Virginia	Q1	Q2	Q3	Q4	H1	H2	Total
Time of possession	08:28	06:59	08:57	04:18	15:27	13:15	28:42
3rd down conversions	2-2	2-2	0-2	1-4	4-4	1-6	5-10
Average field position	UVA20	UVA13	UVA26	UVA23	UVA16	UVA24	UVA21
4th down conversions	0-0	0-0	0-0	0-2	0-0	0-2	0-2





			Drive Sta	rted		Drive I	Ended	Consui	med
Team	Qtr	Spot	Time	Obtained	Spot	Time	How lost	PI - Yds	TOP
VaT	1st	VaT27	15:00	Kickoff	UVA41	10:30	Punt	5 - 32	04:30
UVA		UVA14	10:30	Punt	VaT00	06:20	*TOUCHDOWN	10 - 86	04:10
VaT		VaT25	06:20	Kickoff	UVA00	05:12	*TOUCHDOWN	3 - 75	01:08
UVA		UVA25	05:12	Kickoff	VaT00	00:54	*TOUCHDOWN	11 - 75	04:18
VaT		VaT25	00:54	Kickoff	UVA01	13:05	Downs	6 - 74	02:49
UVA	2nd	UVA01	13:05	Downs	VaT38	08:39	Interception	10 - 61	04:26
VaT		VaT47	08:39	Interception	UVA00	06:05	*TOUCHDOWN	5 - 53	02:34
UVA		UVA25	06:05	Kickoff	VaT00	03:32	*TOUCHDOWN	6 - 75	02:33
VaT		VaT25	03:32	Kickoff	UVA15	00:00	*FIELD GOAL	14 - 60	03:32
UVA	3rd	UVA25	15:00	Kickoff	VaT16	12:30	*FIELD GOAL	7 - 59	02:30
VaT		VaT19	12:30	Kickoff	UVA00	10:19	*TOUCHDOWN	6 - 81	02:11
UVA		UVA25	10:19	Kickoff	VaT37	06:59	Punt	6 - 38	03:20
VaT		VaT20	06:59	Punt	VaT20	05:02	Punt	3 - 0	01:57
UVA		UVA27	05:02	Punt	VaT17	01:55	Fumble	6 - 56	03:07
VaT		VaT09	01:55	Fumble	UVA20	09:31	*FIELD GOAL	12 - 71	07:24
UVA	4th	UVA25	09:31	Kickoff	UVA28	08:49	Punt	3 - 3	00:42
VaT		VaT24	08:49	Punt	UVA39	04:18	Punt	7 - 37	04:31
UVA		UVA08	04:18	Punt	UVA00	03:17	*SAFETY	424	01:01
VaT		UVA38	03:17	Kickoff	UVA35	03:05	Fumble	2 - 3	00:12
UVA		UVA35	03:05	Fumble	VaT14	00:30	Downs	8 - 51	02:35
VaT		VaT14	00:30	Downs	VaT12	00:00	End of half	22	00:30



VIRGINIA TECH

VIRGINIA

Pos	##	OFFENSE	Pos	##	OFFENSE
QB	3	Burmeister, Braxton	TE	0	Woods, Jelani
RB	5	Blackshear, Raheem	WR	3	Wicks, Dontayvion
WR	9	Robinson, Tayvion	WR	4	Kemp, Billy
OL	54	Smith, Lecitus	QB	5	Armstrong, Brennan
OL	68	Moore, Kaden	RB	21	Taulapapa, Wayne
OL	69	Tenuta, Luke	OL	54	Nelson, Ryan
OL	70	Clements, Parker	OL	55	Oluwatimi, Olusegun
OL	76	Hoffman, Brock	OL	69	Glaser, Chris
WR	80	Smith, Kaleb	OL	70	Haskins, Bobby
TE	86	Gallo, Nick	OL	72	Swoboda, Ryan
TE	89	Deluliis, Drake	WR	99	Thompson, Keytaon
Pos	##	DEFENSE	Pos	##	DEFENSE
DB	1	Conner, Chamarri	DB	1	Grant, Nick
DL	3	Pollard, Norell	DB	3	Johnson, Anthony
LB	4	Hollifield, Dax	LB	6	Jackson, Nick
DL	11	Barno, Amare	LB	7	Taylor, Noah
TK	12	Williams, Jordan	DB	8	Bratton, Darrius
S	17	Daley, Tae	DB	9	King, Coen
DB	27	Chatman, Armani	DE	19	Agunloye, Olasunkonmi
DB	31	Peoples, Nasir	DB	29	Blount, Joey
LB	34	Tisdale, Alan	LB	33	Weeks, West
	٥.	,			
DB	44	Strong, Dorian	DL	90	Carter, Jahmeer

Virginia Tech

0-Holston, Jalen, 4-Blumrick, Connor, 6-Fuga, Josh, 11-Turner, Tre, 13-Hodge, Changa, 15-Artis, Keshon, 16-Bussel, Luke, 18-Lofton, Da'Wain, 19-Walker, J.R., 23-King, Keshawn, 24-Thomas, Malachi, 26-Stroman, Jalen, 33-Jenkins, Keonta, 35-Ko, Keondre, 37-Murray, Brion, 39-McDonald, Jorden, 41-Griffin, Jaylen, 42-Blaker, Cole, 46-Adams, Eli, 55-Jordan, Johnny, 56-McCray, C.J., 59-Rosa, Austin, 60-Dzansi, Silas, 72-Hanson, Jesse, 79-Smith, Tyrell, 85-Moore, Peter, 88-Jones, Jaylen, 91-Pene, Wilfried, 93-Nelson, Cole, 96-Romo, John Parker, 97-Shadley, Oscar, 98-Duncan, Cody

Virginia

2-Henry, Ra'Shaun, 4-Brown, Elliott, 5-Chalmers, Chayce, 7-Hollins, Mike, 10-Smiley III, Ben, 14-Clary, Antonio, 16-Woolfolk, Jay, 16-Finn, Jacob, 17-Starling, Demick, 18-Mitchell, Hayden, 20-Sanker, Jonas, 22-Gaines, Elijah, 26-Darrington, Devin, 27-Long, Langston, 28-Ahern, Josh, 30-Jackson, James, 31-Green, Mike, 34-Johnson, Donovan, 41-Perry, D'Sean, 44-Wood Jr., Sackett, 45-Malani, Nusi, 47-Harrison, T.C., 51-Attaway, Ryan, 52-Bissinger, Joe, 53-Farrell, Brendan, 56-Diatta, Michael, 57-Finkelston, Tucker, 59-Caracciolo, Danny, 65-Leech, Jonathan, 66-Duenkel, Justin, 82-Rawlings, Joshua, 85-Misch, Grant, 86-Fields, Malachi, 93-Horton, Jonathan, 94-Faumui, Aaron, 95-Atariwa, Adeeb, 98-Rodriguez, Jacob



P6

P7

R8

P9

R10

R5

1st Quarter

Virginia Tech wins toss and will receive; UVA will defend North end-zone. #66 J.Duenkel kickoff 62 yards to the VaT03 #23 K.King return 24 yards to the VaT27 (#29 J.Blount). Virginia Tech drive starts at 15:00 1-10 VaT27 #5 R.Blackshear rush for 12 yards gain to the VaT39 (#8 D.Bratton), 1ST DOWN. R₁ 1-10 VaT39 #3 B.Burmeister rush for 13 yards gain to the UVA48, out of bounds, 1ST DOWN. R2 1-10 UVA48 #4 C.Blumrick rush for 3 yards gain to the UVA45 (#6 N.Jackson). UVA45 PENALTY VaT False Start (#54 L.Smith) 5 yards from UVA45 to UVA50. NO PLAY. 2-12 UVA50 #4 C.Blumrick rush for 4 yards gain to the UVA46 (#29 J.Blount). UVA46 PENALTY UVA Offside 5 yards from UVA46 to UVA41. NO PLAY. 3-8 (00:54) Timeout by UVA. 3-3 UVA41 #4 C.Blumrick rush for 0 yards to the UVA41 (#1 N.Grant; #6 N.Jackson). 4-3 UVA41 #85 P.Moore punt 27 yards to the UVA14 fair catch by #4 B.Kemp at UVA14. 5 plays, 32 yards, 04:30 Virginia drive starts at 10:30 1-10 UVA14 #21 W.Taulapapa rush for 5 yards gain to the UVA19 (#45 T.Garbutt; #17 T.Daley) PENALTY VaT Personal Foul 15 yards X1 from UVA19 to UVA34, 1ST DOWN. 1-10 UVA34 #5 B.Armstrong pass complete to #3 D.Wicks for 27 yards to the VaT39 (#31 N.Peoples; #44 D.Strong), 1ST DOWN, P2 PENALTY UVA Personal Foul (#70 B.Haskins) 15 yards from VaT39 to UVA46. 1-10 UVA46 #5 B.Armstrong pass complete to #3 D.Wicks for 9 yards to the VaT45 (#17 T.Daley), out of bounds. VaT45 #5 B.Armstrong pass complete to #0 J.Woods for 6 yards to the VaT39 (#17 T.Daley), 1ST DOWN.
VaT39 #5 B.Armstrong pass complete to #86 M.Fields for 18 yards to the VaT21 (#34 A.Tisdale), 1ST DOWN. 2-1 P3 1-10 VaT39 P4 1-10 VaT21 PENALTY UVA False Start 5 yards from VaT21 to VaT26. NO PLAY. 1-15 VaT26 #5 B.Armstrong pass complete to #0 J.Woods for 11 yards to the VaT15 (#44 D.Strong). 2-4 VaT15 #5 B.Armstrong pass complete to #99 K.Thompson for 6 yards to the VaT09 (#17 T.Daley), 1ST DOWN. P5 #5 B.Armstrong pass complete to #4 B.Kemp for 9 yards to the VaT00 TOUCHDOWN nullified by penalty, clock 07:10 1-G VaT09 PENALTY UVA Holding (#21 W.Taulapapa) 10 yards from VaT09 to VaT19. NO PLAY. #5 B.Armstrong rush for 8 yards gain to the VaT11 (#34 A.Tisdale; #41 J.Griffin). 1-G VaT19 2-G VaT11 #5 B.Armstrong pass incomplete to #3 D.Wicks. 3-G VaT11 #5 B.Armstrong pass complete to #0 J.Woods for 11 yards to the VaT00 TOUCHDOWN, clock 06:20. VaT03 #53 B.Farrell kick attempt good. Virginia Tech 0, Virginia 7. 10 plays, 86 yards, 04:10 PENALTY VaT Personal Foul 15 yards from UVA35 to UVA50. NO PLAY. #66 J.Duenkel kickoff 50 yards to the VaT00, Touchback. Virginia Tech drive starts at 06:20 1-10 VaT25 #5 R.Blackshear rush for 7 yards gain to the VaT32 (#3 A.Johnson). VaT32 #3 B.Burmeister pass complete to #18 D.Lofton for 7 yards to the VaT39 (#33 W.Weeks), 1ST DOWN. P3 2-3 1-10 VaT39 #3 B.Burmeister pass complete to #9 T.Robinson for 61 yards to the UVA00 TOUCHDOWN, clock 05:12, 1ST DOWN. P4 UVA03 #96 J.Romo kick attempt good. Virginia Tech 7, Virginia 7. 3 plays, 75 yards, 01:08 #96 J.Romo kickoff 59 yards to the UVA06 fair catch by #4 B.Kemp at UVA06. Virginia drive starts at 05:12

1-10 UVA25 #5 B.Armstrong pass incomplete to #3 D.Wicks.

2-10 UVA25 #5 B.Armstrong pass complete to #99 K.Thompson for 11 yards to the UVA36 (#1 C.Conner), 1ST DOWN.

1-10 UVA36 #5 B.Armstrong pass complete to #99 K.Thompson for 1 yard loss to the UVA35 (#45 T.Garbutt).

2-11 UVA35 #5 B.Armstrong pass complete to #0 J.Woods for 12 yards to the UVA47 (#4 D.Hollifield), 1ST DOWN.

1-10 UVA47 #5 B.Armstrong pass incomplete to #99 K.Thompson broken up by #3 N.Pollard.

2-10 UVA47 #5 B.Armstrong pass incomplete to #2 R.Henry PENALTY VaT Offside (#45 T.Garbutt) 5 yards from UVA47 to VaT48. NO

PLAY. The previous play is under review. The ruling on the field is confirmed.

2-5 VaT48 #7 M.Hollins rush for 4 yards gain to the VaT44 (#91 W.Pene).

VaT44 #7 M.Hollins rush for 9 yards gain to the VaT35 (#91 W.Pene), 1ST DOWN. 3-1

VaT35 #5 B.Armstrong pass complete to #3 D.Wicks for 19 yards to the VaT16 (#17 T.Daley), 1ST DOWN. 1-10

VaT16 #5 B.Armstrong rush for 12 yards gain to the VaT04 (#31 N.Peoples), 1ST DOWN. 1-10 VaT04 #7 M.Hollins rush for 3 yards gain to the VaT01 (#34 A.Tisdale) 1-G

2-G VaT01 #5 B.Armstrong rush for 1 yard gain to the VaT00 TOUCHDOWN, clock 00:54.

VaT03 #53 B.Farrell kick attempt good.

Virginia Tech 7, Virginia 14.

11 plays, 75 yards, 04:18

#66 J.Duenkel kickoff 65 yards to the VaT00, Touchback.

Virginia Tech drive starts at 00:54

1-10 VaT25 #4 C.Blumrick rush for 1 yard gain to the VaT26 (#56 M.Diatta; #94 A.Faumui).

VaT26 #3 B.Burmeister rush for 71 yards gain to the UVA03 (#8 D.Bratton), out of bounds, 1ST DOWN.

		Time		1st D	owns		Conve	ersions			
Summary	Score	Poss	R	Р	X	Т	3rd	4td	Rushing	Passing	Penalties
Virginia Tech	7	06:32	3	2	0	5	0-1	0-0	8-111	2-2-0-68	4-40
Virginia	14	08:28	2	7	1	10	2-2	0-0	7-42	11-14-0-129	4-35



FIRST QUARTER	VaT	UVA
Score	7	14
FIRST DOWNS	5	10
RUSHES-YARDS (NET)	8-111	7-42
PASSING YDS (NET)	68	129
Passes Cmp-Att-Int	2-2-0	11-14-0
TOTAL OFFENSE PLAYS-YARDS	10-179	21-171
Fumble Returns-Yards	0-0	0-0
Punt Returns-Yards	0-0	0-0
Kickoff Returns-Yards	1-24	0-0
Interception Returns-Yards	0-0	0-0
Punts (Number-Avg)	1-27.0	0-0.0
Fumbles-Lost	0-0	0-0
Penalties-Yards	4-40	4-35
Possession Time	06:32	08:28
Third-Down Conversions	0 of 1	2 of 2
Fourth-Down Conversions	0 of 0	0 of 0
Red-Zone Scores-Chances	0-1	2-2

	VIRGINIA TECH							
Rushing	No.	Gain	Loss	Net	TD	Lg	Avg	
Braxton Burmeister	2	84	0	84	0	71	42.0	
Raheem Blackshear	2	19	0	19	0	12	9.5	
Connor Blumrick	4	8	0	8	0	4	2.0	
Passing	C-A-I	Y	'ds	TD	Long		Sack	
Braxton Burmeister	2-2-0		68	1	61		0	
Receiving	TAR	No.	Yard	s Y	AC .	TD	Long	
Tayvion Robinson	1	1	61	2	5	1	61	
Da'Wain Lofton	1	1	7		1	0	7	

running	140.	ıus	Avy	Long	11120	10
Peter Moore	1	27	27.0	27	1	0
Punt Returns	No.		Yards	TD	Lo	ng
Kick Returns	No.		Yards	TD	Lo	ng
Keshawn King	1		24	0	2	4
Tackles	UA-A		Total	Sacks		TFL
Tae Daley	4-1		5	0.0		0.0
Alan Tisdale	2-1		3	0.0		0.0
Dorian Strong	1-1		2	0.0		0.0
Nasir Peoples	1-1		2	0.0		0.0
Qtr Time Scoring Pl	lay					

		VIRGI	NIA				
Rushing	No.	Gain	Loss	Net	TD	Lg	Avg
Brennan Armstrong	3	21	0	21	1	12	7.0
Mike Hollins	3	16	0	16	0	9	5.3
Wayne Taulapapa	1	5	0	5	0	5	5.0
Passing	C-A	\-l	Yds	TD	Long		Sack
Brennan Armstrong	11-1	4-0	129	1	27		0
Receiving	TAR	No.	Yards	YAC	С Т	D	Long
Jelani Woods	4	4	40	24	-	1	12
Dontayvion Wicks	5	3	55	11	()	27
Keytaon Thompson	4	3	16	6	()	11
Malachi Fields	1	1	18	14	()	18
Punting	No.	Yds	Avg	Long	g I	n20	ТВ

Punt Returns	No.	Yards	TD	Long	Punt Returns	No.	Yards	TD
Kick Returns	No.	Yards	TD	Long	Kick Returns	No.	Yards	TD
Keshawn King	1	24	0	24				
Tackles	UA-A	Total	Sacks	TFL	Tackles	UA-A	Total	Sacks
Tae Daley	4-1	5	0.0	0.0	Darrius Bratton	2-0	2	0.0
Alan Tisdale	2-1	3	0.0	0.0	Joey Blount	2-0	2	0.0
Dorian Strong	1-1	2	0.0	0.0	Nick Jackson	1-1	2	0.0
Nasir Peoples	1-1	2	0.0	0.0	Aaron Faumui	0-1	1	0.0
Qtr Time Scoring	Play							
1st 06:20 UVA - #0	J.Woods 11 y	d pass from #	5 B.Armstror	ng (#53 B.Far	rell kick), 10-86, 04:10			
1st 05:12 VaT - #9	T.Robinson 61	yd pass from	n #3 B.Burme	ister (#96 J.F	Romo kick), 3-75, 01:08			

7-14

1st 00:54 UVA - #5 B.Armstrong 1 yd rush (#53 B.Farrell kick), 11-75, 04:18



1-G UVA03 #5 R.Blackshear rush for 0 yards to the UVA03 (#4 E.Brown).

Date: Nov 27, 2021 Site: Charlottesville, Virginia Stadium: Scott Stadium Attendance: 46445

R9

P10

R11

2nd Quarter

1-G	UVAUS	#3 h.blackshear rush for a yarus to the avads (#4 E.blown).	
2-G	UVA03	#4 C.Blumrick rush for 2 yards gain to the UVA01 (#33 W.Weeks).	
		#24 M.Thomas rush for 0 yards to the UVA01 (#94 A.Faumui).	
		#4 C.Blumrick pass incomplete to #5 R.Blackshear.	
		6 plays. 74 yards. 02:49	
Virai	nia drive	e starts at 13:05	
		#26 D.Darrington rush for 0 yards to the UVA01 (#15 K.Artis).	
1-10	UVAOI	#20 D.Darmington rosi for vyalos to the OVAOT (#15 N.Artis).	
		#5 B.Armstrong pass incomplete to #99 K.Thompson.	544
		#5 B.Armstrong pass complete to #4 B.Kemp for 12 yards to the UVA13, out of bounds, 1ST DOWN.	P11
		#5 B.Armstrong pass complete to #4 B.Kemp for 3 yards to the UVA16 (#44 D.Strong).	
2-7	UVA16	#5 B.Armstrong pass complete to #21 W.Taulapapa for 8 yards to the UVA24 (#4 D.Hollifield), out of bounds, 1ST DOWN.	P12
1-10	UVA24	#5 B.Armstrong rush for 7 yards gain to the UVA31, out of bounds.	
2-3	UVA31	#21 W.Taulapapa rush for 5 yards gain to the UVA36 (#91 W.Pene; #1 C.Conner), 1ST DOWN.	R13
		#5 B.Armstrong pass complete to #4 B.Kemp for 9 yards to the UVA45 (#31 N.Peoples; #37 B.Murray).	
2-1		#5 B.Armstrong pass complete to #21 W.Taulapapa for 17 yards to the VaT38 (#17 T.Daley), 1ST DOWN.	P14
		#5 B.Armstrong pass intercepted by #17 T.Daley at VaT33 #17 T.Daley return 14 yards to the VaT47 (#54 R.Nelson).	
1 10	varoo	10 plays, 61 yards, 04:26	
Virai	nia Taak	drive starts at 08:39	
		#3 B.Burmeister rush for 4 yards gain to the UVA49 (#6 N.Jackson), out of bounds.	
		#5 R.Blackshear rush for 1 yard gain to the UVA48 (#19 O.Agunloye; #6 N.Jackson).	
		PENALTY VaT False Start (#55 J.Jordan) 5 yards from UVA48 to VaT47. NO PLAY.	
		#3 B.Burmeister pass complete to #18 D.Lofton for 35 yards to the UVA18 (#1 N.Grant), 1ST DOWN.	P6
		#3 B.Burmeister pass incomplete to #89 D.Deluliis.	
2-10	UVA18	#5 R.Blackshear rush for 18 yards gain to the UVA00 TOUCHDOWN, clock 06:05, 1ST DOWN.	R7
	UVA03	#96 J.Romo kick attempt good.	
		Virginia Tech 14, Virginia 14.	
		5 plays. 53 yards. 02:34	
		#96 J.Romo kickoff 60 yards to the UVA05 fair catch by #4 B.Kemp at UVA05.	
Virai	nia drive	estarts at 06:05	
		#5 B.Armstrong pass complete to #99 K.Thompson for 23 yards to the UVA48 (#1 C.Conner), out of bounds, 1ST DOWN.	P15
		#26 D.Darrington rush for 7 yards gain to the VaT45 (#37 B.Murray).	1 13
		#5 B.Armstrong pass incomplete to #3 D.Wicks broken up by #37 B.Murray.	
2-3	Va 140	#5 D. Armstrong pass and analysis to #00 V. The masses for 15 years to be Vo 120 (#15 V. Artis), 101 DOM/N.	P16
		#5 B.Armstrong pass complete to #99 K.Thompson for 15 yards to the VaT30 (#15 K.Artis), 1ST DOWN.	רוט
1-10	va i 30	#5 B.Armstrong pass incomplete to #3 D.Wicks PENALTY VaT Offside (#12 J.Williams) 5 yards from VaT30 to VaT25. NO	
	===	PLAY.	
		#5 B.Armstrong pass complete to #4 B.Kemp for 20 yards to the VaT05 (#4 D.Hollifield), out of bounds, 1ST DOWN.	P17
1-G		#5 B.Armstrong rush for 5 yards gain to the VaT00 TOUCHDOWN, clock 03:32.	
	VaT03	#53 B.Farrell kick attempt good.	
		Virginia Tech 14, Virginia 21.	
		6 plays, 75 yards, 02:33	
		#66 J.Duenkel kickoff 65 yards to the VaT00, Touchback.	
Virai	nia Tech	drive starts at 03:32	
		#3 B.Burmeister pass complete to #9 T.Robinson for 2 yards to the VaT27 (#33 W.Weeks).	
		#3 B.Burmeister pass incomplete to #80 K.Smith.	
ა-ი	vai2/	#3 B.Burmeister sacked for loss of 14 yards to the VaT13 (#33 W.Weeks).	
4.00	V-T40	(02:34) Timeout by UVA.	V0
4-22	va i 13	#85 P.Moore punt 47 yards to the UVA40 fair catch by #4 B.Kemp at UVA40 PENALTY UVA Roughing The Kicker (#33	X8
	• • • • •	W.Weeks) 15 vards from VaT13 to VaT28. 1ST DOWN, NO PLAY.	

W.Weeks) 15 yards from VaT13 to VaT28, 1ST DOWN. NO PLAY. 1-10 VaT28 #3 B.Burmeister rush for 2 yards gain to the VaT30, out of bounds.

2-8 VaT30 #3 B.Burmeister rush for 10 yards gain to the VaT40 (#33 W.Weeks), 1ST DOWN.

1-10 VaT40 #24 M.Thomas rush for 3 yards gain to the VaT43 (#7 N.Taylor).

#3 B.Burmeister pass complete to #9 T.Robinson for 26 yards to the UVA31 (#9 C.King), 1ST DOWN. 2-7 VaT43

1-10 UVA31 #24 M.Thomas rush for 7 yards gain to the UVA24 (#94 A.Faumui; #1 N.Grant). (00:54) Timeout by VaT.

UVA24 #3 B.Burmeister pass incomplete to #9 T.Robinson. 2-3

3-3 UVA24 #3 B.Burmeister rush for 10 yards gain to the UVA14 (#1 N.Grant), 1ST DOWN. 1-10 UVA14 #3 B.Burmeister pass incomplete to #80 K.Smith broken up by #3 A.Johnson.

2-10 UVA14 #3 B.Burmeister pass incomplete to #9 T.Robinson QB hurried by #7 N.Taylor.

3-10 UVA14 #3 B.Burmeister sacked for loss of 1 yard to the UVA15 (#6 N.Jackson, #91 M.Alonso).

(00:01) Timeout by VaT.

UVA15 #96 J.Romo field goal attempt from 32 yards GOOD, clock 00:00.

Virginia Tech 17, Virginia 21.

14 plays, 60 yards, 03:32

		Time		1st Downs			Conve	rsions			
Summary	Score	Poss	R	Р	X	Т	3rd	4td	Rushing	Passing	Penalties
Virginia Tech	10	08:01	3	2	1	6	2-5	0-1	13-42	3-9-0-63	2-10
Virginia	7	06:59	1	6	0	7	2-2	0-0	5-24	8-11-1-107	1-15



2nd 00:00 VaT - #96 J.Romo 32 yd FG, 14-60, 03:32

Date: Nov 27, 2021 Site: Charlottesville, Virginia Stadium: Scott Stadium Attendance: 46445

10-7

SECOND QUARTER										VaT				UVA		
Score										10				7		
FIRST DOWNS										6				7		
RUSHES-YARDS (NE	T)									13-42				5-24		
PASSING YDS (NET)										63				107		
Passes Cmp-Att-Int										3-9-0				8-11-	1	
TOTAL OFFENSE PL	AYS-YAF	RDS								22-105				16-13	1	
Fumble Returns-Yards										0-0				0-0		
Punt Returns-Yards										0-0				0-0		
Kickoff Returns-Yards										0-0				0-0		
Interception Returns-Y	ards									1-14				0-0		
Punts (Number-Avg)										0-0.0				0-0.0)	
Fumbles-Lost										0-0				0-0		
Penalties-Yards										2-10				1-15		
Possession Time										08:01				06:59)	
Third-Down Conversion	าร									2 of 5				2 of 2	2	
Fourth-Down Conversion	ons									0 of 1				0 of ()	
Red-Zone Scores-Char	nces									2-2				1-1		
	VIR	GINIA	A TECH	ł							VIRG	INIA				
Rushing	No.	Gain	Loss	Net	TD	Lg	Avg		Rushing	No.	Gain	Loss	Net	TD	Lg	Avg
Raheem Blackshear	3	19	0	19	1	18	6.3		Brennan Armstrong	2	12	0	12	1	7	6.0
Braxton Burmeister	6	26	15	11	0	10	1.8		Devin Darrington	2	7	0	7	0	7	3.5
Malachi Thomas	3	10	0	10	0	7	3.3		Wayne Taulapapa	1	5	0	5	0	5	5.0
Connor Blumrick	1	2	0	2	0	2	2.0									
Passing	C-A-I	Y	'ds	TD	Long	j	Sack		Passing	C-A	\-l	Yds	TD	Lon	g	Sack
Braxton Burmeister	3-8-0	(63	0	35		2		Brennan Armstrong	8-11	-1	107	0	23		0
Connor Blumrick	0-1-0		0	0	0		0									
Receiving	TAR	No.	Yard	s Y	AC	TD	Long		Receiving	TAR	No.	Yards	YA	C	TD	Long
Tayvion Robinson	4	2	28	(3	0	26		Billy Kemp	4	4	44	2	2	0	20
Da'Wain Lofton	1	1	35	2	2	0	35		Keytaon Thompson	3	2	38	1	6	0	23
Raheem Blackshear	1	0	0	()	0	0		Wayne Taulapapa	2	2	25	3	0	0	17
Drake Deluliis	1	0	0	(0	0	0		Mike Hollins	1	0	0	()	0	0
Punting	No.	Yds	Avg	Lo	ng	In20	ТВ		Punting	No.	Yds	Avg	Lor	ng	In20	ТВ
Punt Returns	No.		Yards		TD	L	.ong		Punt Returns	No.		Yards		TD	L	.ong
Kick Returns	No.		Yards		TD	L	.ong		Kick Returns	No.		Yards		TD	L	.ong
Tackles	UA-A	1	Total		Sacks		TFL		Tackles	UA	-A	Total	:	Sacks		TFL
Brion Murray	1-1		2		0.0		0.0		West Weeks	4-	0	4		1.0		1.0
Chamarri Conner	1-1		2		0.0		0.0		Nick Grant	2-	1	3		0.0		0.0
Dax Hollifield	2-0		2		0.0		0.0		Nick Jackson	1-3	2	3		0.5		0.5
Keshon Artis	2-0		2		0.0		0.0		Aaron Faumui	1-	1	2		0.0		0.0
Qtr Time Scoring F	Play															V-H
2nd 06:05 VaT - #5 F		ear 18	yd rush	(#96 J.	Romo	kick),	5-53, 02:	34								7-0
2nd 03:32 UVA - #5																7-7
			`			,.										10.7



R12

R13

P14

R22

R23

R15

3rd Quarter

#96 J.Romo kickoff 57 yards to the UVA08 fair catch by #4 B.Kemp at UVA08.

Virginia driv	e starts	at 15:00
---------------	----------	----------

1-10 UVA25 #5 B.Armstrong pass complete to #26 D.Darrington for 34 yards to the VaT41 (#17 T.Daley), out of bounds, 1ST DOWN. 1-10 VaT41 #26 D.Darrington rush for 2 yards gain to the VaT39 (#12 J.Williams; #4 D.Hollifield). P18

VaT39 2-8 #5 B.Armstrong pass complete to #2 R.Henry for 20 yards to the VaT19, out of bounds, 1ST DOWN. P19

1-10 VaT19 #5 B.Armstrong pass incomplete to #4 B.Kemp.

2-10 VaT19 #99 K.Thompson rush for 3 yards gain to the VaT16 (#1 C.Conner).

3-7 VaT16 #5 B.Armstrong pass incomplete to #3 D.Wicks.

VaT16 #53 B.Farrell field goal attempt from 34 yards GOOD, clock 12:30 4-7

Virginia Tech 17, Virginia 24.

7 plays, 59 yards, 02:30

#66 J.Duenkel kickoff 65 yards to the VaT00 #23 K.King return 39 yards to the VaT39 (#66 J.Duenkel) PENALTY VaT Holding 10 yards from VaT29 to VaT19.

Virginia Tech drive starts at 12:30

1-10 VaT19 #5 R.Blackshear rush for 21 yards gain to the VaT40 (#9 C.King), 1ST DOWN.

1-10 VaT40 #3 B.Burmeister pass incomplete to #9 T.Robinson broken up by #1 N.Grant.

2-10 VaT40 #5 R.Blackshear rush for 50 yards gain to the UVA10 (#7 N.Taylor; #29 J.Blount), 1ST DOWN.

1-G UVA10 #5 R.Blackshear rush for 7 yards gain to the UVA03 (#9 C.King; #29 J.Blount).

UVA03 #3 B.Burmeister pass incomplete to #9 T.Robinson. 2-G UVA03 #9 T.Robinson pass complete to #3 B.Burmeister for 3 yards to the UVA00 TOUCHDOWN, clock 10:19, 1ST DOWN. 3-G

UVA03 #96 J.Romo kick attempt good.

Virginia Tech 24, Virginia 24.

6 plays, 81 yards, 02:11

#96 J.Romo kickoff 63 yards to the UVA02 fair catch by #4 B.Kemp at UVA02.

Virginia drive starts at 10:19

1-10 UVA25 #5 B.Armstrong pass complete to #0 J.Woods for 18 yards to the UVA43 (#17 T.Daley; #26 J.Stroman), 1ST DOWN. P20

1-10 UVA43 #7 M.Hollins rush for 0 yards to the UVA43 (#6 J.Fuga; #91 W.Pene).

2-10 UVA43 #5 B.Armstrong pass complete to #4 B.Kemp for 17 yards to the VaT40 (#26 J.Stroman), 1ST DOWN. P21

VaT40 #5 B.Armstrong pass complete to #0 J.Woods for 0 yards to the VaT40 (#1 C.Conner).

2-10 VaT40 #5 B.Armstrong sacked for loss of 7 yards to the VaT47 (#34 A.Tisdale).
3-17 VaT47 #5 B.Armstrong pass complete to #2 R.Henry for 10 yards to the VaT37 (#44 D.Strong), out of bounds.

VaT37 #16 J.Finn punt 37 yards to the VaT00, Touchback.

6 plays, 38 yards, 03:20

3 plays, 0 yards, 01:57

Virginia Tech drive starts at 06:59

1-10 VaT20 #5 R.Blackshear rush for 6 yards gain to the VaT26 (#94 A.Faumui).

2-4 VaT26 #9 T.Robinson rush for 2 yards loss to the VaT24 fumbled by #9 T.Robinson at VaT24 recovered by VaT #9 T.Robinson at VaT24 (#29 J.Blount).

VaT24 #3 B.Burmeister sacked for loss of 4 yards to the VaT20 (#4 E.Brown). 3-6

4-10 VaT20 #85 P.Moore punt 53 yards to the UVA27 fair catch by #4 B.Kemp at UVA27.

Virginia drive starts at 05:02

1-10 UVA27 #21 W.Taulapapa rush for 8 yards gain to the UVA35 (#12 J.Williams; #17 T.Daley).

UVA35 #21 W.Taulapapa rush for 2 yards gain to the UVA37 (#1 C.Conner; #12 J.Williams), 1ST DOWN.

1-10 UVA37 #16 J.Woolfolk pass complete to #0 J.Woods for 6 yards to the UVA43 (#4 D.Hollifield).

UVA43 #16 J.Woolfolk rush for 13 yards gain to the VaT44 (#4 D.Hollifield; #26 J.Stroman), 1ST DOWN. 2-4

1-10 VaT44 #16 J.Woolfolk pass complete to #4 B.Kemp for 8 yards to the VaT36 (#27 A.Chatman), out of bounds.

VaT36 #5 B.Armstrong pass complete to #99 K.Thompson for 19 yards to the VaT17 fumbled by #99 K.Thompson at VaT19 forced 2-2 by #3 N.Pollard recovered by VaT #3 N.Pollard at VaT17, End Of Play PENALTY VaT Personal Foul 8 yards from VaT17 to VaT09.

6 plays, 56 yards, 03:07

Virginia Tech drive starts at 01:55

1-10 VaT09 #5 R.Blackshear rush for 3 yards gain to the VaT12 (#1 N.Grant).

VaT12 #5 R.Blackshear rush for 5 yards gain to the VaT17 (#3 A.Johnson; #1 N.Grant).

VaT17 #3 B.Burmeister rush for 10 yards gain to the VaT27 (#6 N.Jackson), out of bounds, 1ST DOWN.

Time 1st Downs Conversions Т R Summary Score Poss 3rd 4td Rushing Passing **Penalties** 06:03 0 2-3 9-96 Virginia Tech 4 0 - 01-3-0-3 2-18 Virginia 3 08:57 0-2 0-0 7-21 9-11-0-132 0-0



0-3

7-3

THIRD QUARTER									VaT				UVA	\	
Score									7				3		
FIRST DOWNS									4				6		
RUSHES-YARDS (NE	T)								9-96				7-21		
PASSING YDS (NET)									3				132		
Passes Cmp-Att-Int									1-3-0				9-11-	0	
TOTAL OFFENSE PL	AYS-YAF	RDS							12-99				18-15	3	
Fumble Returns-Yards									0-0				0-0		
Punt Returns-Yards									0-0				0-0		
Kickoff Returns-Yards									1-29				0-0		
Interception Returns-Y	ards								0-0				0-0		
Punts (Number-Avg)									1-53.0				1-37.	0	
Fumbles-Lost									1-0				1-1		
Penalties-Yards									2-18				0-0		
Possession Time									06:03				08:5	7	
Third-Down Conversion	าร							1	2 of 3				0 of 2	2	
Fourth-Down Conversion	ons							(0 of 0				0 of ()	
Red-Zone Scores-Char	nces								2-2				1-1		
	VIR	GINI	A TECH							VIRG	INIA				
Rushing	No.	Gain	Loss	Net	TD	Lg	Avg	Rushing	No.	Gain	Loss	Net	TD	Lg	Αvç
Raheem Blackshear	6	92	0	92	0	50	15.3	Jay Woolfolk	1	13	0	13	0	13	13.0
Braxton Burmeister	2	10	4	6	0	10	3.0	Wayne Taulapapa	2	10	0	10	0	8	5.0
Tayvion Robinson	1	0	2	-2	0	0	-2.0	Keytaon Thompson	1	3	0	3	0	3	3.0
								Devin Darrington	1	2	0	2	0	2	2.0
Passing	C-A-I	١	/ds ·	TD	Long	g	Sack	Passing	C-A-	I Y	/ds 1	D	Long	3	Sack
Tayvion Robinson	1-1-0		3	1	3		0	Brennan Armstrong	7-9-0) 1	118	0	34		1
Braxton Burmeister	0-2-0		0	0	0		1	Jay Woolfolk	2-2-0)	14	0	8		0
Receiving	TAR	No.	Yards	s Y	AC	TD	Long	Receiving	TAR	No.	Yards	YA	/C	TD	Long
Braxton Burmeister	1	1	3	()	1	3	Jelani Woods	3	3	24	9)	0	18
Tayvion Robinson	2	0	0	()	0	0	Ra'Shaun Henry	2	2	30	7	7	0	20
								Billy Kemp	3	2	25	1	2	0	17
								Devin Darrington	1	1	34	3	1	0	34
Punting	No.	Yds	Avg	Lo	ng	In20	ТВ	Punting	No.	Yds	Avg	Lor	ng	In20	ТВ
Peter Moore	1	53	53.0	53	3	0	0	Jacob Finn	1	37	37.0	37	7	0	1
Punt Returns	No.		Yards		TD		_ong	Punt Returns	No.		Yards		TD	L	ong
Kick Returns	No.		Yards		TD		_ong	Kick Returns	No.		Yards		TD	L	ong
Keshawn King	1		29		0		29								
Tackles	UA-A	4	Total		Sacks		TFL	Tackles	UA-	Α	Total	;	Sacks		TFL
Chamarri Conner	2-1		3		0.0		0.0	Joey Blount	1-2	2	3		0.0		1.0
Dax Hollifield	1-2		3		0.0		0.0	Coen King	1-1		2		0.0		0.0
Jalen Stroman	1-2		3		0.0		0.0	Nick Grant	1-1		2		0.0		0.0
Jordan Williams	0-3		3		0.0		0.0	Aaron Faumui	1-0		1		0.0		0.0
Qtr Time Scoring F															V-H



12:30 UVA - #53 B.Farrell 34 yd FG, 7-59, 02:30

3rd 10:19 VaT - #3 B.Burmeister 3 yd pass from #9 T.Robinson (#96 J.Romo kick), 6-81, 02:11

R18

P24

P26

4th Quarter

		4tii Quaitei	
1-10	VaT27	#5 R.Blackshear rush for 4 yards gain to the VaT31 (#4 E.Brown).	
2-6	VaT31	#3 B.Burmeister rush for 17 yards gain to the VaT48 (#29 J.Blount), 1ST DOWN.	R16
		#24 M.Thomas rush for 2 yards gain to the VaT50 (#9 C.King).	
2-8	VaT50	#4 C.Blumrick rush for 0 yards to the VaT50 (#3 A.Johnson) PENALTY VaT Illegal Shift offsetting UVA Offside offsetting.	
		NO PLAY.	
2-8	VaT50	#5 R.Blackshear rush for 6 yards gain to the UVA44 (#29 J.Blount; #28 J.Ahern).	
3-2	UVA44	#5 R.Blackshear rush for 16 yards gain to the UVA28 (#3 A.Johnson; #29 J.Blount), 1ST DOWN.	R17
1-10	UVA28	#4 C.Blumrick rush for 3 yards gain to the UVA25 (#29 J.Blount).	
2-7	UVA25	#4 C.Blumrick rush for 5 yards gain to the UVA20 (#19 O.Agunloye).	
3-2	UVA20	#4 C.Blumrick rush for 0 yards to the UVA20 (#6 N.Jackson; #20 J.Sanker).	
4-2	UVA20	#96 J.Romo field goal attempt from 38 yards GOOD, clock 09:31.	

Virginia Tech 27, Virginia 24.

12 plays, 71 yards, 07:24

#96 J.Romo kickoff 60 yards to the UVA05 fair catch by #4 B.Kemp at UVA05.

Virginia drive starts at 09:31

- 1-10 UVA25 #21 W.Taulapapa rush for 3 yards gain to the UVA28 (#44 D.Strong).
- 2-7 UVA28 #5 B.Armstrong pass incomplete to #3 D.Wicks.
- 3-7 UVA28 #5 B.Armstrong pass incomplete to #0 J.Woods.
- 4-7 UVA28 #16 J.Finn punt 48 yards to the VaT24 fair catch by #9 T.Robinson at VaT24.

3 plays, 3 yards, 00:42

Virginia Tech drive starts at 08:49

- 1-10 VaT24 #5 R.Blackshear rush for 5 yards gain to the VaT29 (#6 N.Jackson; #90 J.Carter).
- 2-5 VaT29 PENALTY VaT False Start 5 yards from VaT29 to VaT24. NO PLAY.
- 2-10 VaT24 #4 C.Blumrick rush for 10 yards gain to the VaT34 (#1 N.Grant), 1ST DOWN.
- 1-10 VaT34 #5 R.Blackshear rush for 2 yards gain to the VaT36 (#91 M.Alonso).
- 2-8 VaT36 #3 B.Burmeister pass complete to #80 K.Smith for 10 yards to the VaT46 (#6 N.Jackson; #28 J.Ahern), 1ST DOWN, PENALTY UVA Targeting (#28 J.Ahern) 15 yards from VaT46 to UVA39, 1ST DOWN.

Virginia #28 J.Ahern has been disqualified.

- 1-10 UVA39 #3 B.Burmeister sacked for loss of 3 yards to the UVA42 (#4 E.Brown).
- 2-13 UVA42 #5 R.Blackshear rush for 3 yards gain to the UVA39 (#6 N.Jackson).
- 3-10 UVA39 #3 B.Burmeister pass incomplete to #18 D.Lofton QB hurried by #29 J.Blount.
- 4-10 UVA39 #85 P.Moore punt 31 yards to the UVA08 fair catch by #4 B.Kemp at UVA08. 7 plays, 37 yards, 04:31

Virginia drive starts at 04:18

- 1-10 UVA08 #5 B.Armstrong pass incomplete to #0 J.Woods broken up by #1 C.Conner.
- 2-10 UVA08 #5 B.Armstrong pass incomplete to #2 R.Henry broken up by #44 D.Strong.
- 3-10 UVA08 #5 B.Armstrong pass complete to #4 B.Kemp for 8 yards to the UVA16 (#37 B.Murray).
- 4-2 UVA16 #5 B.Armstrong sacked for loss of 16 yards to the ÚVA00 (#12 J.Williams), fumble by #5 B.Armstrong recovered by UVA #70 B.Haskins at UVA00. Virginia Tech SAFETY, clock 03:17. The previous play is under review. The ruling on the field is confirmed.

Virginia Tech 29, Virginia 24.

4 plays, -24 yards, 01:01

#53 B.Farrell onside kickoff 18 yards to the UVA38, End Of Play.

Virginia Tech drive starts at 03:17

- 1-10 UVA38 #5 R.Blackshear rush for 3 yards gain to the UVA35 (#7 N.Taylor; #31 M.Green).
 - (03:11) Timeout by UVA.
- 2-7 UVA35 #4 C.Blumrick rush for 0 yards to the UVA35 fumbled by #4 C.Blumrick at UVA36 forced by #1 N.Grant recovered by UVA #19 O.Agunloye at UVA35, End Of Play.

2 plays, 3 yards, 00:12

Virginia drive starts at 03:05

- 1-10 UVA35 #5 B.Armstrong pass incomplete to #99 K.Thompson broken up by #17 T.Daley.
- 2-10 UVA35 #5 B.Armstrong pass incomplete to #2 R.Henry.
- 3-10 UVA35 #5 B.Armstrong pass complete to #4 B.Kemp for 25 yards to the VaT40 (#37 B.Murray), 1ST DOWN.
- 1-10 VaT40 #5 B.Armstrong pass incomplete to #2 R.Henry PENALTY VaT Holding (#44 D.Strong) 11 yard from VaT40 to VaT29, 1ST X25 DOWN. NO PLAY.
- 1-10 VaT29 #5 B.Armstrong pass complete to #99 K.Thompson for 18 yards to the VaT11 (#37 B.Murray), 1ST DOWN.
- 1-10 VaT11 #5 B.Armstrong rush for 2 yards gain to the VaT09 (#12 J.Williams; #4 D.Hollifield).

(01:22) Timeout by VaT.

- 2-8 VaT09 #5 B.Armstrong pass incomplete to #99 K.Thompson broken up by #11 A.Barno.
- 3-8 VaT09 #5 B.Armstrong rush for 5 yards loss to the VaT14 lateral to #70 B.Haskins to the VaT14 (#44 D.Strong). (00:34) Timeout by VaT.
- 4-13 VaT14 #5 B.Armstrong pass incomplete to #2 R.Henry broken up by #17 T.Daley. 8 plays, 51 yards, 02:35

Virginia Tech drive starts at 00:30

1-10 VaT14 Kneel down by #3 B.Burmeister at VaT13 for loss of 1 yard.

(00:07) Timeout by UVA.

2-11 VaT13 Kneel down by #3 B.Burmeister at VaT12 for loss of 1 yard.

2 plays, -2 yards, 00:30

		Time		1st D	owns		Conve	rsions			
Summary	Score	Poss	R	Р	X	Т	3rd	4td	Rushing	Passing	Penalties
Virginia Tech	5	10:42	3	1	1	5	1-3	0-0	17-71	1-2-0-10	2-16
Virginia	0	04:18	0	2	1	3	1-4	0-2	432	3-11-0-51	1-15







FOURTH QUARTER	VaT	UVA
Score	5	0
FIRST DOWNS	5	3
RUSHES-YARDS (NET)	17-71	432
PASSING YDS (NET)	10	51
Passes Cmp-Att-Int	1-2-0	3-11-0
TOTAL OFFENSE PLAYS-YARDS	19-81	15-19
Fumble Returns-Yards	0-0	0-0
Punt Returns-Yards	0-0	0-0
Kickoff Returns-Yards	0-0	0-0
Interception Returns-Yards	0-0	0-0
Punts (Number-Avg)	1-31.0	1-48.0
Fumbles-Lost	1-1	1-0
Penalties-Yards	2-16	1-15
Possession Time	10:42	04:18
Third-Down Conversions	1 of 3	1 of 4
Fourth-Down Conversions	0 of 0	0 of 2
Red-Zone Scores-Chances	0-0	0-1
VIRGINIA TECH	VIRGINIA	
Pushing No Coin Look Not TO La Ave	Dushing No Osin La	as Not TO La Avan

VIRGINIA TECH									
Rushing	No.	Gain	Loss	Net	TD	Lg	Avg		
Raheem Blackshear	7	39	0	39	0	16	5.6		
Connor Blumrick	5	18	0	18	0	10	3.6		
Braxton Burmeister	2	17	3	14	0	17	7.0		
Malachi Thomas	1	2	0	2	0	2	2.0		
Passing	C-A-I	,	Yds	TD	Long		Sack		
Braxton Burmeister	1-2-0		10	0	10		1		
Receiving	TAR	No.	Yard	s YA	C .	ΓD	Long		
Kaleb Smith	1	1	10	1	5	0	10		
Da'Wain Lofton	1	0	0	()	0	0		

Punting	No. Yds		Avg	Long	In20	ТВ			
Peter Moore	1	31	31.0	31	1	0			
Punt Returns	No.		Yards	TD	Long				
Kick Returns	No.		Yards	TD	Long				
Tackles	UA-A	1	Total	Sacks		TFL			
Brion Murray	3-0		3	0.0		0.0			
Dorian Strong	2-0		2	0.0	1.0				
Jordan Williams	1-1		2	1.0		1.0			
Dax Hollifield	0-1		1	0.0		0.0			
Qtr Time Scoring Play									

		VIIIGI					
Rushing	No.	Gain	Loss	Net	TD	Lg	Avg
Wayne Taulapapa	1	3	0	3	0	3	3.0
Bobby Haskins	0	0	16	-16	0	0	0.0
Brennan Armstrong	3	2	21	-19	0	2	-6.3

Passing	C-A-	C-A-I		TD	Long		Sack
Brennan Armstrong	3-11-	0	51	0		25	1
Receiving	TAR	No.	Yards	s	YAC	TD	Long
Billy Kemp	2	2	33		16	0	25
Keytaon Thompson	3	1	18		4	0	18
Dontayvion Wicks	1	0	0		0	0	0
Jelani Woods	2	0	0		0	0	0
Punting	No.	Yds	Avg	ı	Long	In20	ТВ
Jacob Finn	1	48	48.0		48	0	0

Punt Returns	No.	Yards	TD	Long	
Kick Returns	No.	Yards	TD	Long	
Tackles	UA-A	Total	Sacks	TFL	
Joey Blount	2-2	4	0.0	0.0	
Nick Jackson	1-3	4	0.0	0.0	
Elliott Brown	2-0	2	1.0	1.0	
Josh Ahern	0-2	2	0.0	0.0	
				V-H	
				3-0	

 4th
 09:31
 VaT - #96 J.Romo 38 yd FG, 12-71, 07:24
 3-0

 4th
 03:17
 VaT - SAFETY, 01:01
 5-0

