

SCORE BY QUARTERS

| Team | 1st | 2nd | 3rd | 4th | Total |
|----------|-----|-----|-----|-----|-------|
| Virginia | 7 | 14 | 10 | 7 | 38 |
| Pitt | 0 | 24 | 10 | 14 | 48 |

SCORING SUMMARY

| Qtr | Time | Scoring Play | V-H |
|-----|-------|---|-------|
| 1st | 10:28 | UVA - #99 K.Thompson 3 yd pass from #5 B.Armstrong (#53 B.Farrell kick), 10-70, 04:32 | 7-0 |
| 2nd | 14:56 | PIT - #3 J.Addison 11 yd pass from #8 K.Pickett (#91 S.Scarton kick), 10-88, 03:23 | 7-7 |
| 2nd | 10:01 | PIT - #3 J.Addison 18 yd pass from #8 K.Pickett (#91 S.Scarton kick), 8-75, 02:54 | 7-14 |
| 2nd | 06:52 | UVA - #7 M.Hollins 2 yd rush (#53 B.Farrell kick), 6-75, 03:09 | 14-14 |
| 2nd | 06:39 | PIT - #2 I.Abanikanda 98 yd kickoff return (#91 S.Scarton kick), 00:00 | 14-21 |
| 2nd | 02:49 | PIT - #91 S.Scarton 36 yd FG, 7-20, 02:25 | 14-24 |
| 2nd | 00:52 | UVA - #0 J.Woods 7 yd pass from #5 B.Armstrong (#53 B.Farrell kick), 9-75, 01:57 | 21-24 |
| 3rd | 12:53 | UVA - #53 B.Farrell 30 yd FG, 4-0, 01:28 | 24-24 |
| 3rd | 08:32 | PIT - #3 J.Addison 34 yd pass from #8 K.Pickett (#91 S.Scarton kick), 5-55, 01:53 | 24-31 |
| 3rd | 05:06 | UVA - #99 K.Thompson 8 yd rush (#53 B.Farrell kick), 7-75, 03:26 | 31-31 |
| 3rd | 01:46 | PIT - #91 S.Scarton 23 yd FG, 10-70, 03:20 | 31-34 |
| 4th | 09:43 | PIT - #9 R.Hammond Jr. 1 yd rush (#91 S.Scarton kick), 15-78, 05:34 | 31-41 |
| 4th | 09:18 | UVA - #2 R.Henry 39 yd pass from #5 B.Armstrong (#53 B.Farrell kick), 2-75, 00:25 | 38-41 |
| 4th | 02:10 | PIT - #3 J.Addison 62 yd pass from #8 K.Pickett (#91 S.Scarton kick), 5-77, 01:37 | 38-48 |

TIME DETAILS

Kickoff time: 03:35 PM End of Game: 07:17 PM Total elapsed: 03:42

OFFICIALS

Referee: Mike Roche Umpire: Jim Eckl Linesman: Michael Kelley Line judge: Tracy Lynch Back judge: Michael Griffith Field judge: Conor Clougherty Side judge: Milton Britton Center judge: Sean Geraghty Replay Official: Peter Vaas

WEATHER

Weather: Sunny 49 F Wind: South West 7 mph





| FULL GAME | UVA | PIT |
|--------------------------------|---------|---------|
| FIRST DOWNS | 27 | 28 |
| Rushing | 4 | 8 |
| Passing | 21 | 17 |
| Penalty | 2 | 3 |
| NET YARDS RUSHING | 27 | 169 |
| Rushing Attempts | 24 | 38 |
| Average Per Rush | 1.1 | 4.4 |
| Rushing Touchdowns | 2 | 1 |
| Yards Gained Rushing | 74 | 197 |
| Yards Lost Rushing | 47 | 28 |
| NET YARDS PASSING | 487 | 340 |
| Completions-Attempts-Int | 36-51-1 | 26-42-2 |
| Average Per Attempt | 9.5 | 8.1 |
| Average Per Completion | 13.5 | 13.1 |
| Passing Touchdowns | 3 | 4 |
| TOTAL OFFENSE YARDS | 514 | 509 |
| Total offense plays | 75 | 80 |
| Average Gain Per Play | 6.9 | 6.4 |
| Fumbles: Number-Lost | 2-0 | 1-0 |
| Penalties: Number-Yards | 8-65 | 8-65 |
| PUNTS-YARDS | 6-245 | 3-122 |
| Average Yards Per Punt | 40.8 | 40.7 |
| Net Yards Per Punt | 34.5 | 40.7 |
| Inside 20 | 1 | 1 |
| 50+ Yards | 1 | 0 |
| Touchbacks | 0 | 0 |
| Fair catch | 3 | 2 |
| KICKOFF-YARDS | 7-453 | 9-556 |
| Average Yards Per Kickoff | 64.7 | 61.8 |
| Net Yards Per Kickoff | 29.3 | 40 |
| Touchbacks | 6 | 3 |
| Fair Catch Yards | 0 | 121 |
| Punt returns: Number-Yards-TD | 0-0-0 | 2-38-0 |
| Average Per Return | 0.0 | 19.0 |
| Kickoff returns: Number-Yds-TD | 0-0-0 | 1-98-1 |
| Average Per Return | 0.0 | 98.0 |
| Interceptions: Number-Yds-TD | 2-33-0 | 1-0-0 |
| Fumble Returns: Number-Yds-TD | 0-0-0 | 0-0-0 |
| Miscellaneous Yards | 0 | 0 |
| Possession Time | 30:05 | 29:55 |
| 1st Quarter | 09:16 | 05:44 |
| 2nd Quarter | 08:44 | 06:16 |
| 3rd Quarter | 07:59 | 07:01 |
| 4th Quarter | 04:06 | 10:54 |
| Third-Down Conversions | 5-13 | 5-14 |
| Fourth-Down Conversions | 0-1 | 2-2 |
| Red-Zone Scores-Chances | 5-6 | 5-5 |
| Touchdowns | 4-6 | 3-5 |
| Field goals | 1-6 | 2-5 |
| Sacks By: Number-Yards | 3-26 | 5-31 |
| PAT Kicks | 5-5 | 6-6 |
| Field Goals | 1-1 | 2-2 |
| Points off Turnover | 3 | 0 |





FULL GAME

VIRGINIA

| RUSHING | | N | lo. G | iain | Loss | Ν | et | ТС | L | g | Avg |
|--|-------|-----|--|---------------------------------|--|--------------------|------------------------------|-------|--------------------------|-----|-------------------------------|
| Mike Hollins | | | 7 | 31 | 1 | З | 0 | 1 | 1 | З | 4.3 |
| Keytaon Thompson | | | 3 | 17 | 0 | 1 | 7 | 1 | 8 | 3 | 5.7 |
| Wayne Taulapapa | | | 2 | 11 | 0 | 1 | 1 | 0 | 1 | 7 | 5.5 |
| Devin Darrington | | | 3 | 11 | 8 | ; | 3 | 0 | 7 | 7 | 1.0 |
| TEAM | | | 1 | 0 | 7 | - | 7 | 0 | (|) | -7.0 |
| Brennan Armstrong | | | 8 | 4 | 31 | -2 | 27 | 0 | 2 | 2 | -3.4 |
| То | tals: | 2 | 24 | 74 | 47 | 2 | 27 | 2 | 1 | 3 | 1.1 |
| PASSING | | | C-A | -1 | Yds | Т | D | Lo | ong | S | Back |
| Brennan Armstrong | | | 36-49 | 9-1 | 487 | 3 | 3 | | 40 | | 5 |
| Keytaon Thompson | | | 0-1- | -0 | 0 | (|) | | 0 | | 0 |
| TEAM | | | 0-1- | -0 | 0 | (|) | | 0 | | 0 |
| Т | otals | : | 36-5 | 1-1 | 487 | 3 | 3 | | 40 | | 5 |
| RECEIVING | | | TAR | No. | Yard | s | YA | C | TD | L | .ong |
| Keytaon Thompson | | | 14 | 11 | 126 | | 4 | 7 | 1 | | 23 |
| Dontayvion Wicks | | | 13 | 10 | 144 | | 2 | 8 | 0 | | 36 |
| Jelani Woods | | | 11 | 6 | 75 | | 4 | 4 | 1 | | 40 |
| Ra'Shaun Henry | | | 4 | 3 | 76 | | ŝ |) | 1 | | 39 |
| Billy Kemp | | | 3 | 3 | 24 | | 4 | ŀ | 0 | | 9 |
| Malachi Fields | | | 2 | 2 | 32 | | 14 | 4 | 0 | | 21 |
| Devin Darrington | | | 1 | 1 | 10 | | 9 |) | 0 | | 10 |
| Jacob Rodriguez | | | 1 | 0 | 0 | | C |) | 0 | | 0 |
| Grant Misch | | | 1 | 0 | 0 | | C |) | 0 | | 0 |
| Т | otals | : | 50 | 36 | 487 | | 15 | 5 | 3 | | 40 |
| PUNTING | | | No. | Yds | Avg | | Lor | ng | In2 | 0 | ТВ |
| Jacob Finn | | | 6 | 245 | 40.8 | | 52 | | 1 | | 0 |
| | otals | | 6 | 245 | 40.8 | | 52 | | 1 | | 0 |
| RETURNS | | ınt | | | Kicko | | | | Inte | | • |
| No | - | ds | Lg | No | Yds | r | g | No | - | ds | Lg |
| Anthony Johnson 0 | |) | 0 | 0 | 0 | | 0 | 1 | | 0 | 0 |
| Joey Blount 0 | _ |) | 0 | 0 | 0 | | 0 | 1 | | 33 | 33 |
| Totals: 0 | |) | 0 | 0 | 0 | | 0 | 2 | 3 | 3 | 33 |
| FIELD GOALS | | | Qtr | ٦ | Time | | Dis | st | B | les | ult |
| Brendan Farrell | | Т | 3rd | 1 | 2:53 | Τ | 30 |) | 1 | | DD |
| | | | | | | | | | | | |
| | | I | 310 | 1. | | 1 | | | | | |
| KICKOFFS | | I | No. | 1 | ards | A | ۱vg | | тв | | OB |
| | | | | Ya | | | vg 4.0 | | TB | | OB |
| KICKOFFS | | | No. | Ya 1 | ards | 6 | | _ | | | 05 |
| KICKOFFS Brendan Farrell | | | No. | Y a 1 3 | ards 28 825 | 6 6 | 4.0 | | 1 | | 0 |
| KICKOFFS Brendan Farrell Justin Duenkel | | | No. 2 5 | Y a 1 3 | ards 28 325 2 V K I | 6 6 1 | 4.0 5.0 | 2 | 1 5 | 1 | 0 |
| KICKOFFS Brendan Farrell Justin Duenkel ALL-PURPOSE | | | No. 2 5 Rush | Ya 1 3 Ro | ards 28 325 2 v Kf 14 0 | 6 6 1 | 4.0 5.0 PF | ۲ | 1 5 IR | | 0 0 Total |
| KICKOFFS Brendan Farrell Justin Duenkel ALL-PURPOSE Dontayvion Wicks | | | No. 2 5 Rush 0 | Ya 1 3 Ro 14 | ards 28 325 cv KP 14 0 26 0 6 0 | 6 6 7 | 4.0 5.0 PF 0 | 2 | 1 5 IR 0 | | 0 0 'otal 144 |

PITT

| RUSHING | | | No | . G | air | ו L | .oss | Ν | et | т |) L | g | Avg |
|-------------------------------------|------|------|----|-------------------|-----|-----------|------|----|--------|----------|-------|-------|------|
| Vincent Davis | | | 12 | 2 1 | 00 | | 0 | 1 | 00 | 0 | 2 | 3 | 8.3 |
| Rodney Hammond Jr. | | | 15 | 5 | 66 | | 0 | 6 | 6 | 1 | 1: | 2 | 4.4 |
| Israel Abanikanda | | | 3 | | 19 | | 0 | 1 | 9 | 0 | 14 | 4 | 6.3 |
| TEAM | | | 2 | | 0 | | 2 | - | 2 | 0 | C |) | -1.0 |
| Kenny Pickett | | | 6 | | 12 | | 26 | | 14 | 0 | 5 | ; | -2.3 |
| | Tota | ls: | 38 | 3 1 | 97 | | 28 | 1 | 69 | 1 | 2 | 3 | 4.4 |
| | | | | | | • | | | | | • | | |
| PASSING | | | | C-A | -1 | ١ | /ds | Т | D | Lo | ong | S | ack |
| Kenny Pickett | | | 2 | 26-4 | 1-2 | : | 340 | 4 | 4 | | 62 | | 3 |
| Nick Patti | | | | 0-1- | 0 | | 0 | (| 0 | | 0 | | 0 |
| | Tot | als: | 2 | 26-42 | 2-2 | : | 340 | 4 | 4 | | 62 | | 3 |
| RECEIVING | | | т | AR | N | ` | Yard | e | YA | | TD | 1 | ong |
| Jordan Addison | | | - | A 11 19 | 1 | - | 202 | - | | 8 | 4 | - | 62 |
| Jared Wayne | | | | 7 | 2 | | 202 | | ، ٤ | - | 4 | | 12 |
| Shocky Jacques-Louis | | | | , 3 | 2 | | 33 | | 2 | | 0 | | 21 |
| Gavin Bartholomew | | | | 3 | 2 | _ | 32 | | 1 | - | 0 | | 17 |
| Lucas Krull | | | | 3 | 2 | | 23 | | . 7 | | 0 | | 15 |
| Israel Abanikanda | | | | 1 | - | | 15 | | 1 | | 0 | | 15 |
| Tre Tipton | | | | 1 | 1 | | 7 | | | | 0 | | 7 |
| Vincent Davis | | | | 1 | (|) | 0 | | (|) | 0 | | 0 |
| Rodney Hammond Jr. | | | | 1 | (|) | 0 | | (|) | 0 | | 0 |
| | Tot | als: | : | 39 | 2 | 6 | 340 |) | 14 | 18 | 4 | | 62 |
| PUNTING | | | | lo. | Yc | ls | Avg | | Loi | ng | In2 | D | тв |
| Kirk Christodoulou | | | | 3 | 12 | 22 | 40.7 | ' | 49 | Э | 1 | | 0 |
| | Tot | als: | | 3 | 12 | 22 | 40.7 | ' | 49 | 9 | 1 | | 0 |
| RETURNS | | Pu | nt | | | K | icko | ff | | | Inter | ce | pt |
| | No | Yd | s | Lg | N | lo | Yds | L | .g | No | o Yo | ls | Lg |
| Jordan Addison | 2 | 38 | 3 | 39 | (|) | 0 | | 0 | 0 | (|) | 0 |
| Israel Abanikanda | 0 | 0 | | 0 | | 1 | 98 | 9 | 98 | 0 | (|) | 0 |
| Phil Campbell | 0 | 0 | | 0 | - |) | 0 | | 0 | 1 | (|) | 0 |
| Totals: | 2 | 38 | | 39 | 1 | 1 | 98 | 9 | 98 | 1 | 0 | | 0 |
| FIELD GOALS | | | T | Qtr | - | | me | Т | Dis | | 1 | esi | |
| Sam Scarton | | | | 2nd | | | 2:49 | | 36 | | - | 00 | - |
| Sam Scarton | | | 1 | 3rd | | | :46 | 1 | 23 | | | 00 | |
| KICKOFFS | | | r | No. | T | Yar | | | Avg | | тв | Т | OB |
| Ben Sauls | | | | 9 | l | 55 | 6 | e | 51.8 | | 3 | | 0 |
| ALL-PURPOSE | | | R | lush | r I | Rcv | , KI | R | Ы | R | IR | Т | otal |
| | | - | 1 | | 1 | ~~~ | | | | <u> </u> | 0 | | 240 |
| Jordan Addison | | | | 0 | | 202 | 2 0 | | 3 | 5 | 0 | 4 | 240 |
| Jordan Addison Israel Abanikanda | | | | 0 19 | | 202 15 | | _ | 0 | | 0 | | 132 |
| | | | | | | | | 3 | | 1 | | | |

66

0

0

0

0

66

FUMBLES

Virginia - Dontayvion Wicks 1-0, TEAM 1-0

Pitt - Jordan Addison 1-0



Rodney Hammond Jr.



FULL GAME

| # | Name | Solo | Ast | Total | Sacks-Yds | TFL-Yds | FF | FR-Yds | Int-Yds | BrUp | Blks | QBH |
|----|----------------------|------|-----|-------|-----------|---------|----|--------|---------|------|------|-----|
| 6 | Nick Jackson | 7 | 5 | 12 | 1.0-11 | 1.0-11 | 0 | 0-0 | 0-0 | 0 | 0 | 0 |
| 33 | West Weeks | 3 | 5 | 8 | 0.0-0 | 0.0-0 | 0 | 0-0 | 0-0 | 2 | 0 | 2 |
| 4 | Elliott Brown | 4 | 3 | 7 | 0.0-0 | 1.0-1 | 0 | 0-0 | 0-0 | 0 | 0 | 2 |
| 8 | Darrius Bratton | 5 | 1 | 6 | 0.0-0 | 0.0-0 | 0 | 0-0 | 0-0 | 1 | 0 | 0 |
| 1 | Nick Grant | 4 | 2 | 6 | 0.0-0 | 0.0-0 | 0 | 0-0 | 0-0 | 1 | 0 | 0 |
| 3 | Anthony Johnson | 3 | 3 | 6 | 0.0-0 | 0.0-0 | 0 | 0-0 | 1-0 | 0 | 0 | 0 |
| 7 | Noah Taylor | 2 | 3 | 5 | 0.0-0 | 0.0-0 | 0 | 0-0 | 0-0 | 0 | 0 | 4 |
| 29 | Joey Blount | 3 | 1 | 4 | 1.0-10 | 1.0-10 | 0 | 0-0 | 1-33 | 0 | 0 | 2 |
| 13 | Hunter Stewart | 1 | 3 | 4 | 0.0-0 | 0.0-0 | 0 | 0-0 | 0-0 | 0 | 0 | 3 |
| 9 | Coen King | 3 | 0 | 3 | 0.0-0 | 0.0-0 | 0 | 0-0 | 0-0 | 1 | 0 | 0 |
| 90 | Jahmeer Carter | 2 | 0 | 2 | 0.0-0 | 0.0-0 | 0 | 0-0 | 0-0 | 0 | 0 | 1 |
| 10 | Ben Smiley III | 1 | 1 | 2 | 0.0-0 | 0.0-0 | 0 | 0-0 | 0-0 | 0 | 0 | 1 |
| 23 | Fentrell Cypress II | 1 | 0 | 1 | 0.0-0 | 0.0-0 | 0 | 0-0 | 0-0 | 0 | 0 | 0 |
| 31 | Mike Green | 1 | 0 | 1 | 1.0-5 | 1.0-5 | 0 | 0-0 | 0-0 | 0 | 0 | 0 |
| 14 | Antonio Clary | 1 | 0 | 1 | 0.0-0 | 0.0-0 | 0 | 0-0 | 0-0 | 0 | 0 | 0 |
| 19 | Olasunkonmi Agunloye | 1 | 0 | 1 | 0.0-0 | 0.0-0 | 0 | 0-0 | 0-0 | 0 | 0 | 0 |
| 16 | Jacob Finn | 0 | 1 | 1 | 0.0-0 | 0.0-0 | 0 | 0-0 | 0-0 | 0 | 0 | 0 |
| 94 | Aaron Faumui | 0 | 0 | 0 | 0.0-0 | 0.0-0 | 0 | 0-0 | 0-0 | 0 | 0 | 1 |
| 91 | Mandy Alonso | 0 | 0 | 0 | 0.0-0 | 0.0-0 | 0 | 0-0 | 0-0 | 0 | 0 | 2 |
| | Totals | 42 | 28 | 70 | 3.0-26 | 4.0-27 | 0 | 0-0 | 2-33 | 5 | 0 | 18 |

PITT

| # | Name | | Solo | Ast | Total | Sacks-Yds | TFL-Yds | FF | FR-Yds | Int-Yds | BrUp | Blks | QBH |
|----|--------------------|-------|------|-----|-------|-----------|---------|----|--------|---------|------|------|-----|
| 9 | Brandon Hill | | 5 | 2 | 7 | 0.0-0 | 0.0-0 | 0 | 0-0 | 0-0 | 0 | 0 | 0 |
| 5 | Deslin Alexandre | | 2 | 4 | 6 | 2.0-14 | 2.5-15 | 0 | 0-0 | 0-0 | 0 | 0 | 1 |
| 31 | Erick Hallett | | 5 | 0 | 5 | 0.0-0 | 0.0-0 | 0 | 0-0 | 0-0 | 0 | 0 | 0 |
| 25 | A.J. Woods | | 5 | 0 | 5 | 0.0-0 | 0.0-0 | 1 | 0-0 | 0-0 | 1 | 0 | 0 |
| 21 | Damarri Mathis | | 4 | 1 | 5 | 0.0-0 | 0.0-0 | 0 | 0-0 | 0-0 | 1 | 0 | 0 |
| 38 | Cam Bright | | 3 | 2 | 5 | 0.0-0 | 0.0-0 | 0 | 0-0 | 0-0 | 0 | 0 | 0 |
| 24 | Phil Campbell | | 2 | 2 | 4 | 0.0-0 | 0.0-0 | 0 | 0-0 | 1-0 | 0 | 0 | 0 |
| 0 | John Petrishen | | 2 | 2 | 4 | 0.0-0 | 0.0-0 | 0 | 0-0 | 0-0 | 0 | 0 | 0 |
| 36 | Chase Pine | | 2 | 2 | 4 | 0.0-0 | 1.0-1 | 0 | 0-0 | 0-0 | 0 | 0 | 0 |
| 8 | Calijah Kancey | | 2 | 2 | 4 | 1.5-10 | 3.0-24 | 0 | 0-0 | 0-0 | 0 | 0 | 0 |
| 30 | Brandon George | | 2 | 1 | 3 | 0.0-0 | 0.0-0 | 0 | 0-0 | 0-0 | 1 | 0 | 0 |
| 14 | Marquis Williams | | 2 | 1 | 3 | 0.0-0 | 0.0-0 | 0 | 0-0 | 0-0 | 0 | 0 | 0 |
| 92 | Tyler Bentley | | 1 | 1 | 2 | 0.0-0 | 0.0-0 | 0 | 0-0 | 0-0 | 0 | 0 | 0 |
| 6 | John Morgan | | 1 | 1 | 2 | 1.5-7 | 1.5-7 | 0 | 0-0 | 0-0 | 0 | 0 | 0 |
| 2 | David Green | | 0 | 2 | 2 | 0.0-0 | 0.0-0 | 0 | 0-0 | 0-0 | 0 | 0 | 0 |
| 87 | Habakkuk Baldonado | | 0 | 2 | 2 | 0.0-0 | 0.0-0 | 0 | 0-0 | 0-0 | 0 | 0 | 0 |
| 60 | Owen Drexel | | 1 | 0 | 1 | 0.0-0 | 0.0-0 | 0 | 0-0 | 0-0 | 0 | 0 | 0 |
| 12 | M.J. Devonshire | | 1 | 0 | 1 | 0.0-0 | 0.0-0 | 0 | 0-0 | 0-0 | 0 | 0 | 0 |
| 26 | Judson Tallandier | | 1 | 0 | 1 | 0.0-0 | 0.0-0 | 0 | 0-0 | 0-0 | 0 | 0 | 0 |
| 50 | Dayon Hayes | | 0 | 1 | 1 | 0.0-0 | 0.0-0 | 0 | 0-0 | 0-0 | 0 | 0 | 0 |
| | Т | otals | 41 | 26 | 67 | 5.0-31 | 8.0-47 | 1 | 0-0 | 1-0 | 3 | 0 | 1 |





VIRGINIA

| | | | Drive S | tarted | | | Driv | ve Ended | | Consi | umed |
|-------------|--------------|-------|---------|--------|--------|-------|-------|----------|--------------|----------|-------|
| Team | Qtr | Spot | Time | Obta | ained | Spot | Time | | How lost | PI - Yds | TOP |
| UVA | 1st | UVA30 | 15:00 | Kic | koff | PIT00 | 10:28 | * | TOUCHDOWN | 10 - 70 | 04:32 |
| UVA | | UVA05 | 08:03 | Pi | unt | PIT45 | 03:19 | | Punt | 10 - 50 | 04:44 |
| UVA | 2nd | UVA25 | 14:56 | Kic | koff | UVA34 | 12:55 | | Punt | 4 - 9 | 02:01 |
| UVA | | UVA25 | 10:01 | Kic | koff | PIT00 | 06:52 | * | TOUCHDOWN | 6 - 75 | 03:09 |
| UVA | | UVA25 | 06:39 | Kic | koff | UVA25 | 05:14 | | Punt | 3 - 0 | 01:25 |
| UVA | | UVA25 | 02:49 | Kic | koff | PIT00 | 00:52 | * | TOUCHDOWN | 9 - 75 | 01:57 |
| UVA | | UVA25 | 00:12 | Interc | eption | UVA47 | 00:00 | | Interception | 3 - 22 | 00:12 |
| UVA | 3rd | PIT12 | 14:21 | Interc | eption | PIT12 | 12:53 | | *FIELD GOAL | 4 - 0 | 01:28 |
| UVA | | UVA23 | 12:01 | Pi | unt | UVA08 | 10:25 | | Punt | 315 | 01:36 |
| UVA | | UVA25 | 08:32 | Kic | koff | PIT00 | 05:06 | * | TOUCHDOWN | 7 - 75 | 03:26 |
| UVA | | UVA25 | 01:46 | Kic | koff | UVA32 | 00:17 | | Punt | 3 - 17 | 01:29 |
| UVA | 4th | UVA25 | 09:43 | Kic | koff | PIT00 | 09:18 | * | TOUCHDOWN | 2 - 75 | 00:25 |
| UVA | | UVA22 | 06:37 | Pi | unt | UVA40 | 03:47 | | Punt | 5 - 18 | 02:50 |
| UVA | | UVA13 | 02:10 | Kic | koff | PIT14 | 01:19 | | Downs | 7 - 73 | 00:51 |
| Virginia | | | | Q1 | Q2 | Q3 | | Q4 | H1 | H2 | Total |
| Time of po | ssession | | | 09:16 | 08:44 | 07:59 | | 04:06 | 18:00 | 12:05 | 30:05 |
| 3rd down c | conversions | ; | | 4-5 | 0-2 | 1-4 | | 0-2 | 4-7 | 1-6 | 5-13 |
| Average fie | eld position | I. | | UVA18 | UVA25 | UVA40 | | UVA20 | UVA23 | UVA32 | UVA27 |
| 4th down c | conversions | ; | | 0-0 | 0-0 | 0-0 | | 0-1 | 0-0 | 0-1 | 0-1 |

PITT

| | ĺ | | Drive Star | ted | | Driv | e Ended | | Consu | imed |
|-------------|--------------|-------|------------|----------|-------|-------|---------|-----------|----------|-------|
| Team | Qtr | Spot | Time | Obtained | Spot | Time | He | ow lost | PI - Yds | TOP |
| PIT | 1st | PIT25 | 10:28 | Kickoff | UVA41 | 08:03 | | Punt | 6 - 34 | 02:25 |
| PIT | | PIT12 | 03:19 | Punt | UVA00 | 14:56 | *TOU | CHDOWN | 10 - 88 | 03:23 |
| PIT | 2nd | PIT25 | 12:55 | Punt | UVA00 | 10:01 | *TOU | CHDOWN | 8 - 75 | 02:54 |
| PIT | | UVA38 | 05:14 | Punt | UVA18 | 02:49 | *FIE | LD GOAL | 7 - 20 | 02:25 |
| PIT | | PIT25 | 00:52 | Kickoff | PIT43 | 00:12 | Inte | erception | 4 - 18 | 00:40 |
| PIT | 3rd | PIT25 | 15:00 | Kickoff | PIT25 | 14:21 | Inte | erception | 2 - 0 | 00:39 |
| PIT | | PIT25 | 12:53 | Kickoff | PIT28 | 12:01 | | Punt | 3 - 3 | 00:52 |
| PIT | | PIT45 | 10:25 | Punt | UVA00 | 08:32 | *TOU | CHDOWN | 5 - 55 | 01:53 |
| PIT | | PIT25 | 05:06 | Kickoff | UVA05 | 01:46 | *FIE | LD GOAL | 10 - 70 | 03:20 |
| PIT | | PIT22 | 00:17 | Punt | UVA00 | 09:43 | *TOU | CHDOWN | 15 - 78 | 05:34 |
| PIT | 4th | PIT25 | 09:18 | Kickoff | PIT41 | 06:37 | | Punt | 5 - 16 | 02:41 |
| PIT | | PIT23 | 03:47 | Punt | UVA00 | 02:10 | *TOU | CHDOWN | 5 - 77 | 01:37 |
| PIT | | PIT14 | 01:19 | Downs | PIT12 | 00:00 | En | d of half | 22 | 01:19 |
| Pitt | | | | Q1 | Q2 | Q3 | Q4 | H1 | H2 | Total |
| Time of pos | ssession | | | 05:44 | 06:16 | 07:01 | 10:54 | 12:00 | 17:55 | 29:55 |
| 3rd down c | onversions | | | 1-2 | 2-4 | 1-6 | 1-2 | 3-6 | 2-8 | 5-14 |
| Average fie | eld position | | | PIT19 | PIT37 | PIT28 | PIT21 | PIT30 | PIT26 | PIT27 |
| 4th down c | onversions | | | 0-0 | 1-1 | 1-1 | 0-0 | 1-1 | 1-1 | 2-2 |





| | | | Drive Sta | rted | | Drive E | Ended | Consu | ned |
|------|-----|-------|-----------|--------------|-------|---------|-------------------|----------|-------|
| Team | Qtr | Spot | Time | Obtained | Spot | Time | How lost | PI - Yds | TOP |
| UVA | 1st | UVA30 | 15:00 | Kickoff | PIT00 | 10:28 | *TOUCHDOWN | 10 - 70 | 04:32 |
| PIT | | PIT25 | 10:28 | Kickoff | UVA41 | 08:03 | Punt | 6 - 34 | 02:25 |
| UVA | | UVA05 | 08:03 | Punt | PIT45 | 03:19 | Punt | 10 - 50 | 04:44 |
| PIT | | PIT12 | 03:19 | Punt | UVA00 | 14:56 | *TOUCHDOWN | 10 - 88 | 03:23 |
| UVA | 2nd | UVA25 | 14:56 | Kickoff | UVA34 | 12:55 | Punt | 4 - 9 | 02:01 |
| PIT | | PIT25 | 12:55 | Punt | UVA00 | 10:01 | *TOUCHDOWN | 8 - 75 | 02:54 |
| UVA | | UVA25 | 10:01 | Kickoff | PIT00 | 06:52 | *TOUCHDOWN | 6 - 75 | 03:09 |
| UVA | | UVA25 | 06:39 | Kickoff | UVA25 | 05:14 | Punt | 3 - 0 | 01:25 |
| PIT | | UVA38 | 05:14 | Punt | UVA18 | 02:49 | *FIELD GOAL | 7 - 20 | 02:25 |
| UVA | | UVA25 | 02:49 | Kickoff | PIT00 | 00:52 | *TOUCHDOWN | 9 - 75 | 01:57 |
| PIT | | PIT25 | 00:52 | Kickoff | PIT43 | 00:12 | Interception | 4 - 18 | 00:40 |
| UVA | | UVA25 | 00:12 | Interception | UVA47 | 00:00 | Interception | 3 - 22 | 00:12 |
| PIT | 3rd | PIT25 | 15:00 | Kickoff | PIT25 | 14:21 | Interception | 2 - 0 | 00:39 |
| UVA | | PIT12 | 14:21 | Interception | PIT12 | 12:53 | *FIELD GOAL | 4 - 0 | 01:28 |
| PIT | | PIT25 | 12:53 | Kickoff | PIT28 | 12:01 | Punt | 3 - 3 | 00:52 |
| UVA | | UVA23 | 12:01 | Punt | UVA08 | 10:25 | Punt | 315 | 01:36 |
| PIT | | PIT45 | 10:25 | Punt | UVA00 | 08:32 | *TOUCHDOWN | 5 - 55 | 01:53 |
| UVA | | UVA25 | 08:32 | Kickoff | PIT00 | 05:06 | *TOUCHDOWN | 7 - 75 | 03:26 |
| PIT | | PIT25 | 05:06 | Kickoff | UVA05 | 01:46 | *FIELD GOAL | 10 - 70 | 03:20 |
| UVA | | UVA25 | 01:46 | Kickoff | UVA32 | 00:17 | Punt | 3 - 17 | 01:29 |
| PIT | | PIT22 | 00:17 | Punt | UVA00 | 09:43 | *TOUCHDOWN | 15 - 78 | 05:34 |
| UVA | 4th | UVA25 | 09:43 | Kickoff | PIT00 | 09:18 | *TOUCHDOWN | 2 - 75 | 00:25 |
| PIT | | PIT25 | 09:18 | Kickoff | PIT41 | 06:37 | Punt | 5 - 16 | 02:41 |
| UVA | | UVA22 | 06:37 | Punt | UVA40 | 03:47 | Punt | 5 - 18 | 02:50 |
| PIT | | PIT23 | 03:47 | Punt | UVA00 | 02:10 | *TOUCHDOWN | 5 - 77 | 01:37 |
| UVA | | UVA13 | 02:10 | Kickoff | PIT14 | 01:19 | Downs | 7 - 73 | 00:51 |
| PIT | | PIT14 | 01:19 | Downs | PIT12 | 00:00 | End of half | 22 | 01:19 |





VIRGINIA

| Pos | ## | OFFENSE | Pos | ## | OFFENSE |
|----------------------|-----------------------------|--|----------------------------------|-------------------------------|--|
| TE | 0 | Woods, Jelani | RB | 2 | Abanikanda, Israel |
| WR | 2 | Henry, Ra'Shaun | WR | 3 | Addison, Jordan |
| WR | 3 | Wicks, Dontayvion | WR | 5 | Wayne, Jared |
| QB | 5 | Armstrong, Brennan | TE | 7 | Krull, Lucas |
| RB | 21 | Taulapapa, Wayne | QB | 8 | Pickett, Kenny |
| OL | 54 | Nelson, Ryan | WR | 18 | Jacques-Louis, Shocky |
| OL | 55 | Oluwatimi, Olusegun | OL | 55 | Minor, Marcus |
| OL | 69 | Glaser, Chris | OL | 60 | Drexel, Owen |
| OL | 70 | Haskins, Bobby | OL | 68 | Zubovic, Blake |
| OL | 72 | Swoboda, Ryan | OL | 76 | Goncalves, Matt |
| WR | 99 | Thompson, Keytaon | OL | 77 | Warren, Carter |
| Pos | ## | DEFENSE | Pos | ## | DEFENSE |
| DB | 1 | Grant, Nick | LB | 0 | Petrishen, John |
| DB | - | | | | |
| | 3 | Johnson, Anthony | DL | 5 | Alexandre, Deslin |
| LB | 3 4 | Johnson, Anthony Brown, Elliott | DL LB | 5 7 | Alexandre, Deslin Dennis, SirVocea |
| LB LB | | · • | | | |
| | 4 | Brown, Elliott | LB | 7 | Dennis, SirVocea |
| LB | 4 6 | Brown, Elliott Jackson, Nick | LB DL | 7 8 | Dennis, SirVocea Kancey, Calijah |
| LB LB | 4 6 7 | Brown, Elliott Jackson, Nick Taylor, Noah | LB DL DB | 7 8 9 | Dennis, SirVocea Kancey, Calijah Hill, Brandon |
| LB LB DB | 4 6 7 8 | Brown, Elliott Jackson, Nick Taylor, Noah Bratton, Darrius | LB DL DB DB | 7 8 9 14 | Dennis, SirVocea Kancey, Calijah Hill, Brandon Williams, Marquis |
| LB LB DB DB | 4 6 7 8 9 | Brown, Elliott Jackson, Nick Taylor, Noah Bratton, Darrius King, Coen | LB DL DB DB DB | 7 8 9 14 21 | Dennis, SirVocea Kancey, Calijah Hill, Brandon Williams, Marquis Mathis, Damarri |
| LB DB DB DL | 4 6 7 8 9 10 | Brown, Elliott Jackson, Nick Taylor, Noah Bratton, Darrius King, Coen Smiley III, Ben | LB DL DB DB DB LB | 7 8 9 14 21 24 | Dennis, SirVocea Kancey, Calijah Hill, Brandon Williams, Marquis Mathis, Damarri Campbell, Phil |

PITT

Virginia

4-Kemp, Billy, 5-Chalmers, Chayce, 7-Hollins, Mike, 14-Clary, Antonio, 15-Jones, Perris, 16-Finn, Jacob, 17-Starling, Demick, 18-Mitchell, Hayden, 19-Agunloye, Olasunkonmi, 20-Sanker, Jonas, 22-Gaines, Elijah, 23-Cypress II, Fentrell, 26-Darrington, Devin, 28-Ahern, Josh, 31-Green, Mike, 32-Walker Jr., Ronnie, 33-Weeks, West, 34-Johnson, Donovan, 44-Wood Jr., Sackett, 47-Harrison, T.C., 52-Bissinger, Joe, 53-Farrell, Brendan, 57-Finkelston, Tucker, 59-Caracciolo, Danny, 65-Leech, Jonathan, 66-Duenkel, Justin, 82-Rawlings, Joshua, 85-Misch, Grant, 86-Fields, Malachi, 90-Carter, Jahmeer, 94-Faumui, Aaron, 98-Rodriguez, Jacob

Pitt

2-Green, David, 6-Tipton, Tre, 6-Morgan, John, 9-Hammond Jr., Rodney, 11-Kamara, Bangally, 12-Patti, Nick, 12-Devonshire, M.J., 22-O'Brien, P.J., 22-Davis, Vincent, 23-Sibley Jr., Todd, 25-Woods, A.J., 25-Mimes, Kaymar, 26-Tallandier, Judson, 27-Mack III, Buddy, 28-Biglow, Noah, 30-George, Brandon, 34-DeShields, Solomon, 36-Pine, Chase, 38-Bright, Cam, 40-Carter, Daniel, 41-Zilinskas, Jake, 50-Hayes, Dayon, 78-Taylor, Branson, 81-Bradley, Jaden, 85-Bickhart, Garrett, 86-Bartholomew, Gavin, 90-Sauls, Ben, 91-Scarton, Sam, 94-Adomitis, Cal, 95-Danielson, Devin, 96-Maloney, Chris, 98-Christodoulou, Kirk



1st Quarter

Virginia wins toss and will receive; PIT will defend South end-zone.

| #90 B.Sauls kickoff 64 yards to the UVA01 | fair catch by #98 J.Rodriguez at UVA01 PENALTY PIT Offside (#40 D.Carter) 5 |
|---|---|
| yards from UVA25 to UVA30. | |
| Virginia drivo starte at 15:00 | |

Virginia drive starts at 15:00

1-10 UVA30 #5 B.Armstrong rush for 0 yards to the UVA30 (#92 T.Bentley).

| | 0.000 | | |
|------|-------|--|----|
| 2-10 | UVA30 | #21 W.Taulapapa rush for 7 yards gain to the UVA37 (#5 D.Alexandre; #24 P.Campbell). | |
| 3-3 | UVA37 | #5 B.Armstrong pass incomplete to #99 K.Thompson broken up by #14 M.Williams QB hurried by #5 D.Alexandre PENALTY | X1 |
| | | PIT Targeting (#7 S.Dennis) 15 yards from UVA37 to PIT48, 1ST DOWN. NO PLAY. | |
| 1-10 | PIT48 | #5 B.Armstrong pass complete to #0 J.Woods for 5 yards to the PIT43 (#9 B.Hill). | |
| 2-5 | PIT43 | #5 B.Armstrong pass complete to #99 K.Thompson for 12 yards to the PIT31 (#31 E.Hallett), out of bounds, 1ST DOWN. | P2 |
| 1-10 | PIT31 | #5 B.Armstrong pass complete to #4 B.Kemp for 8 yards to the PIT23 (#21 D.Mathis). | |
| 2-2 | PIT23 | #7 M.Hollins rush for 0 yards to the PIT23 (#2 D.Green; #87 H.Baldonado). | |
| | | (11:41) Timeout by UVÁ. | |
| 3-2 | PIT23 | #5 B.Armstrong pass incomplete to #0 J.Woods PENALTY UVA False Start (#85 G.Misch) 5 yards from PIT23 to PIT28. NO | |
| | | PLAY. | |
| 3-7 | PIT28 | #5 B.Armstrong pass complete to #99 K.Thompson for 23 yards to the PIT05 (#0 J.Petrishen; #30 B.George), 1ST DOWN. | P3 |
| 1-G | PIT05 | #5 B.Armstrong rush for 2 yards gain to the PIT03 (#24 P.Campbell). | |
| 2-G | PIT03 | #5 B.Armstrong pass incomplete to #3 D.Wicks. | |
| | | | |

3-G PIT03 #5 B.Armstrong pass complete to #99 K.Thompson for 3 yards to the PIT00 TOUCHDOWN, clock 10:28.

PIT03 #53 B.Farrell kick attempt good.

Virginia 7, Pitt 0.

| | | Virginia 7, Pitt 0. | |
|------------|-----------|---|----|
| | | 10 plays, 70 yards, 04:32 | |
| | | #53 B.Farrell kickoff 65 yards to the PIT00, Touchback. | |
| | | ts at 10:28 | _ |
| | | #8 K.Pickett pass complete to #3 J.Addison for 12 yards to the PIT37 QB hurried by #7 N.Taylor (#8 D.Bratton), 1ST DOWN. | P1 |
| | | #8 K.Pickett pass complete to #3 J.Addison for 8 yards to the PIT45 (#23 F.Cypress II). | |
| | | #2 I.Abanikanda rush for 14 yards gain to the UVA41 (#29 J.Blount; #1 N.Grant), 1ST DOWN. | R2 |
| | | #8 K.Pickett pass incomplete to #5 J.Wayne broken up by #8 D.Bratton. | |
| | | #2 I.Abanikanda rush for 5 yards gain to the UVA36 (#13 H.Stewart; #6 N.Jackson). | |
| | | #8 K.Pickett sacked for loss of 5 yards to the UVA41 (#31 M.Green). | |
| 4-10 | UVA41 | #98 K.Christodoulou punt 36 yards to the UVA05 fair catch by #4 B.Kemp at UVA05. | |
| Vinai | | 6 plays, 34 yards, 02:25 | |
| • | | starts at 08:03 | |
| | | #5 B.Armstrong pass complete to #99 K.Thompson for 13 yards to the UVA18 (#36 C.Pine), 1ST DOWN. | P4 |
| | | #26 D.Darrington rush for 7 yards gain to the UVA25 (#24 P.Campbell; #50 D.Hayes). | |
| 2-3 3-3 | | #5 B.Armstrong pass incomplete to #2 R.Henry. #5 B.Armstrong pass complete to #26 D.Darrington for 10 yards to the UVA35 (#30 B.George), 1ST DOWN. | P5 |
| | | #5 B.Armstrong rush for 2 yards gain to the UVA37, End Of Play. | 15 |
| | | #7 M.Hollins rush for 3 yards gain to the UVA40 (#5 D.Alexandre; #14 M.Williams). | |
| 3-5 | | #5 B.Armstrong pass complete to #4 B.Kemp for 7 yards to the UVA47 (#0 J.Petrishen), 1ST DOWN. | P6 |
| | | #5 B.Armstrong pass complete to #3 D.Wicks for 9 yards to the PIT44 (#21 D.Mathia). | |
| 2-1 | | #26 D.Darrington rush for 1 yard loss to the PIT45 (#5 D.Alexandre; #8 C.Kancey). | |
| | | #5 B.Armstrong pass incomplete to #0 J.Woods. | |
| | | #16 J.Finn punt 33 yards to the PIT12 fair catch by #3 J.Addison at PIT12. | |
| | | 10 plays, 50 yards, 04:44 | |
| Pitt o | drive sta | ts at 03:19 | |
| | | #8 K.Pickett pass incomplete to #7 L.Krull broken up by #1 N.Grant. | |
| | | #22 V.Davis rush for 23 yards gain to the PIT35 (#8 D.Bratton), 1ST DOWN. | R3 |
| 1-10 | PIT35 | #22 V.Davis rush for 3 yards gain to the PIT38 (#7 N.Taylor). | _ |
| | | #8 K.Pickett pass complete to #5 J.Wayne for 12 yards to the PIT50 QB hurried by #7 N.Taylor (#1 N.Grant), 1ST DOWN. | P4 |
| | | #8 K.Pickett pass complete to #86 G.Bartholomew for 15 yards to the UVA35 (#1 N.Grant), out of bounds, 1ST DOWN. | P5 |
| | | #8 K.Pickett pass complete to #3 J.Addison for 12 yards to the UVA23 (#8 D.Bratton), 1ST DOWN. | P6 |
| | | #22 V.Davis rush for 5 yards gain to the UVA18 (#9 C.King). | |
| 2-5 | UVA18 | #22 V.Davis rush for 2 yards gain to the UVA16 (#4 E.Brown; #33 W.Weeks). | - |
| 2.2 | 11//416 | #8 K Pickett pass complete to #5.1 Wayne for 5 yards to the LIVA11 (#8 D Bratton: #13 H Stewart) 1ST DOWN | P7 |

3-3 UVA16 #8 K.Pickett pass complete to #5 J.Wayne for 5 yards to the UVA11 (#8 D.Bratton; #13 H.Stewart), 1ST DOWN. P7

| | | Time | | 1st D | owns | | Conve | ersions | | | |
|----------|-------|-------|---|-------|------|---|-------|---------|---------|-----------|-----------|
| Summary | Score | Poss | R | Р | Х | Т | 3rd | 4td | Rushing | Passing | Penalties |
| Virginia | 7 | 09:16 | 0 | 5 | 1 | 6 | 4-5 | 0-0 | 8-20 | 9-12-0-90 | 1-5 |
| Pitt | 0 | 05:44 | 2 | 5 | 0 | 7 | 1-2 | 0-0 | 7-47 | 6-8-0-64 | 2-20 |





7-0

| FIRST QUARTER | | | | | | | | | | UVA | | | | PIT | | | |
|------------------------|--------|------|-------|------|-------|------|------|--------|--------------|--------|------|-------|--------------|--------|------|------|--|
| Score | | | | | | | | | | 7 | | | | 0 | | | |
| FIRST DOWNS | | | | | | | | | | 6 | | | | 7 | | | |
| RUSHES-YARDS (NE | T) | | | | | | | | | 8-20 | | | | 7-47 | , | | |
| PASSING YDS (NET) | | | | | | | | | | 90 | | | | 64 | | | |
| Passes Cmp-Att-Int | | | | | | | | | | 9-12-0 | | | | 6-8-0 |) | | |
| TOTAL OFFENSE PL | AYS-YA | RDS | | | | | | | | 20-110 | | | 15-111 | | | | |
| Fumble Returns-Yards | ; | | | | | | | | | 0-0 | | | | 0-0 | | | |
| Punt Returns-Yards | | | | | | | | | | 0-0 | | | | 0-0 | | | |
| Kickoff Returns-Yards | | | | | | | | | | 0-0 | | | | 0-0 | | | |
| Interception Returns-Y | 'ards | | | | | | | | | 0-0 | | | | 0-0 | | | |
| Punts (Number-Avg) | | | | | | | | | | 1-33.0 | | | | 1-36. | 0 | | |
| Fumbles-Lost | | | | | | | | | | 0-0 | | | | 0-0 | | | |
| Penalties-Yards | | | | | | | | | | 1-5 | | | | 2-20 |) | | |
| Possession Time | | | | | | | | | | 09:16 | | | | 05:44 | 4 | | |
| Third-Down Conversion | ns | | | | | | | | | 4 of 5 | | | | 1 of 2 | 2 | | |
| Fourth-Down Conversi | ons | | | | | | | | | 0 of 0 | | | | 0 of (| 0 | | |
| Red-Zone Scores-Cha | nces | | | | | | | | | 1-1 | | | | 1-1 | | | |
| | | VIRG | INIA | | | | | | | | PIT | т | | | | | |
| Rushing | No. | Gain | Loss | Net | TD | Lg | Avg | Rush | ng | No. | Gain | Loss | Net | TD | Lg | Avg | |
| Wayne Taulapapa | 1 | 7 | 0 | 7 | 0 | 7 | 7.0 | Vince | nt Davis | 4 | 33 | 0 | 33 | 0 | 23 | 8.2 | |
| Devin Darrington | 2 | 7 | 1 | 6 | 0 | 7 | 3.0 | Israel | Abanikanda | 2 | 19 | 0 | 19 | 0 | 14 | 9.5 | |
| Brennan Armstrong | 3 | 4 | 0 | 4 | 0 | 2 | 1.3 | Kenny | Pickett | 1 | 0 | 5 | -5 | 0 | 0 | -5.0 | |
| Mike Hollins | 2 | 3 | 0 | 3 | 0 | 3 | 1.5 | | | | | | | | | | |
| Passing | C-A- | ·I | Yds | TD | Lon | g | Sack | Passi | ng | C-A-I | ١ | /ds | TD | Long | g | Sack | |
| Brennan Armstrong | 9-12- | -0 | 90 | 1 | 23 | | 0 | Kenny | Pickett | 6-8-0 | | 64 | 0 | 15 | | 1 | |
| Receiving | TAR | No. | Yard | s YA | AC | TD | Long | Recei | ving | TAR | No. | Yards | з Ү . | AC | TD | Long | |
| Keytaon Thompson | 4 | 4 | 51 | 1 | 7 | 1 | 23 | Jorda | n Addison | 3 | 3 | 32 | 1 | 9 | 0 | 12 | |
| Billy Kemp | 2 | 2 | 15 | 2 | 2 | 0 | 8 | Jared | Wayne | 3 | 2 | 17 | | 5 | 0 | 12 | |
| Devin Darrington | 1 | 1 | 10 | ç | 9 | 0 | 10 | Gavin | Bartholomew | 1 | 1 | 15 | 1 | 5 | 0 | 15 | |
| Dontayvion Wicks | 2 | 1 | 9 | C |) | 0 | 9 | Lucas | Krull | 1 | 0 | 0 | | 0 | 0 | 0 | |
| Punting | No. | Yds | Avg | Lor | ng | In20 | ТВ | Punti | ng | No. | Yds | Avg | Lo | ng | In20 | ТВ | |
| Jacob Finn | 1 | 33 | 33.0 | 33 | 3 | 1 | 0 | Kirk C | hristodoulou | 1 | 36 | 36.0 | 3 | 6 | 1 | 0 | |
| Punt Returns | No. | | Yards | | TD | L | .ong | Punt | Returns | No. | | Yards | | TD | L | .ong | |
| Kick Returns | No. | | Yards | | TD | L | .ong | Kick I | Returns | No. | | Yards | | TD | L | .ong | |
| Tackles | UA- | Α | Total | : | Sacks | | TFL | Tackl | es | UA-A | 4 | Total | | Sacks | | TFL | |
| Darrius Bratton | 3-1 | | 4 | | 0.0 | | 0.0 | Deslir | Alexandre | 0-3 | | 3 | | 0.0 | | 0.5 | |
| Nick Grant | 2-1 | | 3 | | 0.0 | | 0.0 | Phil C | ampbell | 1-2 | | 3 | | 0.0 | | 0.0 | |
| Hunter Stewart | 0-2 | | 2 | | 0.0 | | 0.0 | Brand | on George | 1-1 | | 2 | | 0.0 | | 0.0 | |
| Coen King | 1-0 |) | 1 | | 0.0 | | 0.0 | Dama | rri Mathis | 2-0 | | 2 | | 0.0 | | 0.0 | |
| Qtr Time Scoring I | Plav | | | | | | | | | | | | | | | V-H | |

1st 10:28 UVA - #99 K.Thompson 3 yd pass from #5 B.Armstrong (#53 B.Farrell kick), 10-70, 04:32



2nd Quarter

| | 2nd Quarter | |
|--------------------------|--|------------|
| | #8 K.Pickett pass complete to #3 J.Addison for 11 yards to the UVA00 TOUCHDOWN, clock 14:56, 1ST DOWN. | P8 |
| UVA03 | #91 S.Scarton kick attempt good. Virginia 7, Pitt 7. | |
| | 10 plays, 88 yards, 03:23 | |
| | #90 B.Sauls kickoff 61 yards to the UVA04 fair catch by #4 B.Kemp at UVA04. | |
| | e starts at 14:56 | D 7 |
| 1-10 UVA25 | #5 B.Armstrong pass complete to #3 D.Wicks for 11 yards to the UVA36 fumbled by #3 D.Wicks at UVA33 forced by #25 A.Woods recovered by UVA #98 J.Rodriguez at UVA36, End Of Play, 1ST DOWN. | P7 |
| 1-10 UVA36 | #5 B.Armstrong pass incomplete to #3 D.Wicks. | |
| 2-10 UVA36 | #7 M.Hollins rush for 8 yards gain to the UVA44 (#9 B.Hill). | |
| | #5 B.Armstrong sacked for loss of 10 yards to the UVA34 (#8 C.Kancey). | |
| 4-12 UVA34 | #16 J.Finn punt 40 yards to the PIT26 #3 J.Addison return for 1 yard loss to the PIT26 fumbled by #3 J.Addison at PIT26 recovered by PIT #25 A.Woods at PIT25, End Of Play. | |
| | 4 plays, 9 yards, 02:01 | |
| Pitt drive sta | | |
| 1-10 PIT25 | #8 K.Pickett pass incomplete to #3 J.Addison. | |
| 2-10 PI125 3-5 PIT30 | #8 K.Pickett rush for 5 yards gain to the PIT30 (#33 W.Weeks). #8 K.Pickett pass complete to #2 I.Abanikanda for 15 yards to the PIT45 (#1 N.Grant), out of bounds, 1ST DOWN. | P9 |
| | #8 K.Pickett pass incomplete to #3 J.Addison, 1ST DOWN, PENALTY UVA Pass Interference (#3 A.Johnson) 14 yards from | X10 |
| | PIT45 to UVA41, 1ST DOWN. NO PLAY. | |
| 1-10 UVA41 | #8 K.Pickett pass complete to #86 G.Bartholomew for 17 yards to the UVA24, out of bounds, 1ST DOWN. | P11 |
| 1-10 UVA24 2-10 ΠVΔ24 | #8 K.Pickett pass incomplete QB hurried by #94 A.Faumui and #91 M.Alonso. #8 K.Pickett pass complete to #3 J.Addison for 1 yard loss to the UVA25 (#4 E.Brown). | |
| | #8 K.Pickett pass complete to #3 J.Addison for 7 yards to the UVA18 (#9 C.King). | |
| 4-4 UVA18 | #8 K.Pickett pass complete to #3 J.Addison for 18 yards to the UVA00 TOUCHDOWN, clock 10:01, 1ST DOWN. | P12 |
| UVA03 | #91 S.Scarton kick attempt good. | |
| | <u>Virginia 7, Pitt 14.</u> 8 plays, 75 yards, 02:54 | |
| | #90 B.Sauls kickoff 65 yards to the UVA00, Touchback. | |
| | e starts at 10:01 | |
| | #5 B.Armstrong pass complete to #3 D.Wicks for 19 yards to the UVA44 (#21 D.Mathis; #2 D.Green), 1ST DOWN. | P8 |
| 1-10 UVA44 | #21 W.Taulapapa rush for 2 yards gain to the UVA46 (#5 D.Alexandre) PENALTY PIT Illegal Substitution 5 yards from UVA44 to UVA49. NO PLAY. | |
| 1-5 UVA49 | #5 B.Armstrong pass complete to #99 K.Thompson for 16 yards to the PIT35 QB hurried by #5 D.Alexandre (#14 | P9 |
| | M.Williams), out of bounds, 1ST DOWN. | |
| 1-10 PIT35 | #5 B.Armstrong pass complete to #4 B.Kemp for 9 yards to the PIT26, End Of Play. | |
| 2-1 PIT26 1-10 PIT24 | #99 K.Thompson rush for 2 yards gain to the PIT24 (#87 H.Baldonado; #38 C.Bright), 1ST DOWN. #5 B.Armstrong pass complete to #3 D.Wicks for 22 yards to the PIT02 (#25 A.Woods), 1ST DOWN. | R10 P11 |
| | #7 M.Hollins rush for 2 yards gain to the PIT00 TOUCHDOWN, clock 06:52. | |
| PIT03 | #53 B.Farrell kick attempt good. | |
| | Virginia 14, Pitt 14. | |
| | 6 plays, 75 yards, 03:09 #53 B.Farrell kickoff 63 yards to the PIT02 #2 I.Abanikanda return 98 yards to the UVA00 TOUCHDOWN, clock 06:39. | |
| UVA03 | #91 S.Scarton kick attempt good. | |
| | Virginia 14, Pitt 21. | |
| | #90 B.Sauls kickoff 58 yards to the UVA07 fair catch by #4 B.Kemp at UVA07. | |
| | e starts at 06:39 #5 B.Armstrong pass complete to #3 D.Wicks for 6 yards to the UVA31 (#21 D.Mathis). | |
| 2-4 UVA31 | #5 B.Armstrong pass incomplete to #0 J.Woods broken up by #25 A.Woods. | |
| 3-4 UVA31 | #5 B.Armstrong sacked for loss of 6 yards to the UVA25 (#6 J.Morgan). | |
| 4-10 UVA25 | #16 J.Finn punt 52 yards to the PIT23 #3 J.Addison return 39 yards to the UVA38 (#16 J.Finn; #1 N.Grant). | |
| Pitt drive sta | 3 plays, 0 yards, 01:25 | |
| | #8 K.Pickett pass incomplete to #5 J.Wayne QB hurried by #90 J.Carter. | |
| 2-10 UVA38 | #9 R.Hammond Jr. rush for 7 yards gain to the UVA31 (#4 E.Brown; #6 N.Jackson). | |
| | #8 K.Pickett pass complete to #7 L.Krull for 15 yards to the UVA16 (#14 A.Clary), 1ST DOWN. | P13 |
| | #8 K.Pickett pass incomplete to #3 J.Addison. #8 K.Pickett sacked for loss of 10 yards to the UVA26 (#29 J.Blount). | |
| 3-20 UVA26 | #8 K.Pickett pass complete to #7 L.Krull for 8 yards to the UVA18 (#6 N.Jackson). | |
| | #91 S.Scarton field goal attempt from 36 yards GOOD, clock 02:49. | |
| | Virginia 14, Pitt 24. | |
| | 7 plays, 20 yards, 02:25 #90 B Sauls kickoff 64 yards to the UVA01 fair catch by #4 B Komp at UVA01 | |
| Virginia driv | #90 B.Sauls kickoff 64 yards to the UVA01 fair catch by #4 B.Kemp at UVA01. e starts at 02:49 | |
| | #5 B.Armstrong pass incomplete to #0 J.Woods broken up by #30 B.George. | |
| 2-10 UVA25 | #5 B.Armstrong pass complete to #86 M.Fields for 11 yards to the UVA36 (#30 B.George), 1ST DOWN. | P12 |
| | #5 B.Armstrong pass complete to #99 K.Thompson for 9 yards to the UVA45 (#31 E.Hallett). | D10 |
| | #5 B.Armstrong pass complete to #3 D.Wicks for 3 yards to the UVA48 (#14 M.Williams), 1ST DOWN. #5 B.Armstrong pass complete to #86 M.Fields for 21 yards to the PIT31 (#9 B.Hill; #36 C.Pine), 1ST DOWN. | P13 P14 |
| | #5 B.Armstrong pass complete to #3 D.Wicks for 10 yards to the PIT21 (#25 A.Woods), out of bounds, 1ST DOWN. | P15 |
| 1-10 PIT21 | #5 B.Armstrong pass complete to #2 R.Henry for 5 yards to the PIT16 (#21 D.Mathis). | |
| 2-5 PIT16 | #5 B.Armstrong pass complete to #99 K.Thompson for 9 yards to the PIT07 (#9 B.Hill), out of bounds, 1ST DOWN. | P16 |
| | (00:58) Timeout by PIT. | |
| | | |

POWERED BY genius sports



1-G PIT07 #5 B.Armstrong pass complete to #0 J.Woods for 7 yards to the PIT00 TOUCHDOWN, clock 00:52. PIT03 #53 B.Farrell kick attempt good.

| PI103 | #53 B.Farrell kick attempt good. | |
|----------------|---|-----|
| | Virginia 21, Pitt 24. | |
| | 9 plays, 75 yards, 01:57 | |
| | #66 J.Duenkel kickoff 65 yards to the PIT00, Touchback. | |
| Pitt drive sta | arts at 00:52 | |
| 1-10 PIT25 | #8 K.Pickett pass complete to #5 J.Wayne for 5 yards to the PIT30 (#4 E.Brown). | |
| 2-5 PIT30 | #8 K.Pickett pass complete to #6 T.Tipton for 7 yards to the PIT37, out of bounds, 1ST DOWN. | P14 |
| 1-10 PIT37 | #8 K.Pickett pass complete to #5 J.Wayne for 6 yards to the PIT43 (#6 N.Jackson; #4 E.Brown). | |
| | (00:21) Timeout by PIT. | |
| 2-4 PIT43 | #8 K.Pickett pass intercepted by #3 A.Johnson at UVA25 broken up by #9 C.King QB hurried by #7 N.Taylor and #91 | |
| | M.Alonso, End Of Play. | |
| | 4 plays, 18 yards, 00:40 | |
| | e starts at 00:12 | |
| 1-10 UVA25 | #7 M.Hollins rush for 13 yards gain to the UVA38 (#31 E.Hallett), 1ST DOWN. | R17 |
| | (00:04) Timeout by UVA. | |
| | #5 B.Armstrong pass complete to #3 D.Wicks for 9 yards to the UVA47 (#24 P.Campbell), out of bounds. | |
| 2-1 UVA47 | #5 B.Armstrong pass intercepted by #24 P.Campbell at PIT00, End Of Play. | |
| | 3 plays, 22 yards, 00:12 | |

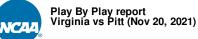
| | Time 1st Downs | | | | | | Conve | Conversions | | | | |
|----------|----------------|-------|---|---|---|----|-------|-------------|---------|-------------|-----------|--|
| Summary | Score | Poss | R | Р | Х | Т | 3rd | 4td | Rushing | Passing | Penalties | |
| Virginia | 14 | 08:44 | 2 | 9 | 0 | 11 | 0-2 | 0-0 | 6-9 | 15-19-1-167 | 1-14 | |
| Pitt | 24 | 06:16 | 0 | 6 | 1 | 7 | 2-4 | 1-1 | 3-2 | 11-16-1-108 | 1-5 | |





| Punts (Number-Avg)246.00 <th colspa<="" th=""><th>7 -2 08 16-1 110 -0 38 98 -0 0.0 -0 -5 :16 of 4 of 1 -2 D Lg Av 0 7 7.</th></th> | <th>7 -2 08 16-1 110 -0 38 98 -0 0.0 -0 -5 :16 of 4 of 1 -2 D Lg Av 0 7 7.</th> | 7 -2 08 16-1 110 -0 38 98 -0 0.0 -0 -5 :16 of 4 of 1 -2 D Lg Av 0 7 7. |
|---|---|--|
| RUSHES-YARDS (NET) 5 6-9 5 9.2 PASSING YDS (NET) 167 167 108 Passes Cmp-Att-Int 519-1 15-19-1 11-16-1 TOTAL OFFENSE JAVS VARUS 0 <td>-2 08 16-1 110 -0 38 98 -0 0.0 -0 -0 -5 :16 of 4 of 1 -2 D Lg Av 0 7 7.</td> | -2 08 16-1 110 -0 38 98 -0 0.0 -0 -0 -5 :16 of 4 of 1 -2 D Lg Av 0 7 7. | |
| hasses Cmp-Att-Intinter-application of the second | D8 16-1 110 -0 38 98 -0 0.0 -0 -0 -5 :16 of 4 of 1 -2 D Lg Av 0 7 7. | |
| Passes Cmp-Att-Int 15-19-1 11-16-1 TOTAL OFFENSE PLAYS-YARDS 25-176 9-10 Fumble Returns-Yards 0-0 -2-38 Kickoff Returns-Yards 0-0 -198 Interception Returns-Yards 0-0 -198 Interception Returns-Yards 1-0 -100 Punts (Number-Avg) -1-14 -5 Possession Time 1-14 -5 Possession Time -1-14 -5 Possession Time 0 of 0 -1 of 1 Possession Time -2-2 -2-2 Third-Down Conversions 0 of 0 -1 of 1 Red-Zone Scores-Chances -2-2 -2-2 VIRUINIATION 1 1 Rushing No. Gain Loss Net TD Red-Zone Scores-Chances -2-2 2-2 -2-2 VIRUINIATION 1 1 7 0 7 0 Mike Hollins 3 23 1 13 7.7 Redney Hammond Jr. 1 7 0 7 0 Brennan Arms | 16-1 110 -0 38 98 -0 0.0 -0 5. :16 of 1 -2 D Lg Av 0 7 7. | |
| TOTAL OFFENSE PLAYS-YARDS 25-176 19-110 Fumble Returns-Yards 0-0 2-38 Kickoff Returns-Yards 0-0 2-38 Kickoff Returns-Yards 0-0 2-38 Interception Returns-Yards 0-0 2-38 Punts (Number-Avg) 2-46.0 -0-0 Punts (Number-Avg) 2-46.0 -0-0 Punts (Number-Avg) 1-0 -0 Penatties-Yards 1-14 -0 Penatties-Yards 1-16 -0 Penatties-Yards 1-14 -0 Penatties-Yards 1-14 -0 Penatties-Yards 1-14 -0 Penatties-Yards -0 -0 Possession Time -0 -0 Red-Zone Scores-Chances -0 2 2 Wike Hollins 3 23 1 13 7.7 Redent Thompson 1 < | 110 -0 38 98 -0 0.0 -0 -5 :16 of 4 of 1 -2 D Lg Av 0 7 7. | |
| Fumble Returns-Yards 0-0 | -0 -0 -0 -0 -0 -5 :16 of 4 of 1 -2 D Lg Av 0 7 7. | |
| Punt Returns-Yards 0.0 2.38 Kickoff Returns-Yards 0.0 1.98 Interception Returns-Yards 1.0 1.98 Punts (Number-Avg) 2.46.0 0.00 Fumbles-Lost 1.0 0.00 Ponalties-Yards 1.0 0.00 Fumbles-Lost 1.14 0.00 Ponalties-Yards 1.14 0.00 Possession Time 1.14 0.00 0.00 Fourth-Down Conversions 0.00 | 38 98 -0 0.0 -0 -0 -0 -5 :16 of 4 of 1 -2 D Lg Av 0 7 | |
| Kickoff Returns-Yards $0 - 0$ $1 - 0$ <th< td=""><td>98 -0 0.0 -0 -5 :16 of 4 of 1 -2 D Lg Av 0 7 7.</td></th<> | 98 -0 0.0 -0 -5 :16 of 4 of 1 -2 D Lg Av 0 7 7. | |
| Interception Returns-Yards1-01-0Punts (Number-Avg) 246.0 246.0 0.00 Fumbles-Lost $1-0$ $1-0$ $1-0$ $1-0$ $1-0$ Penalties-Yards $1-14$ $1-5$ 0.012 $1-14$ $1-5$ Possession Time $0 \circ 12$ Fourth-Down Conversions $1-12$ $0 \circ 12$ | -0 -0 -0 -5 :16 of 4 of 1 -2 D Lg Av 0 7 7. | |
| Punts (Number-Avg) $2-46.0$ $0-0.0$ Fumbles-Lost $1-0$ $1-0$ $1-0$ $1-0$ $1-0$ Penalties-Yards $1-14$ $1-5$ $1-14$ $1-5$ Possession Time $1-14$ $0-0.14$ $1-14$ $1-14$ $1-14$ Posterson Conversions $1-14$ $0-0.14$ $0-0.14$ $1-14$ $1-14$ Fourth-Down Conversions $1-14$ $0-0.14$ $0-0.14$ $1-14$ $1-14$ Red-Conversions $1-14$ $1-14$ $0-0.14$ $1-14$ $1-14$ $1-14$ RushingNo.CainLossNetToRedney Hammond Jr. $1-14$ $0-0.14$ $1-14$ Mike Hollins 3 23 $0-2.14$ 2.14 $1-14$ </td <td>D.0 -0 -5 :16 of 4 of 1 -2 D Lg Av 0 7 7.</td> | D.0 -0 -5 :16 of 4 of 1 -2 D Lg Av 0 7 7. | |
| I.0I.0I.0Penalties-Yards1.14I.5I.5Possession Time $0 \circ I = V$ Red-Zone Scores-Chances $VIRCINERVICE$ | -0 -5 :16 of 4 of 1 -2 D Lg Av 0 7 7. | |
| Penalties-Yards 1-14 1-5 Possession Time 08:44 06:16 Third-Down Conversions 0 of 2 2 of 4 Fourth-Down Conversions 0 of 0 2 of 4 Fourth-Down Conversions 0 of 0 2 of 4 Red-Zone Scores-Charles 2-2 2-2 VIRGINIA No. Cain Loss Net To Lg Avg Mike Hollins 3 23 0 23 1 13 7.7 Keytaon Thompson 1 2 0 2 2.0 8ack Passing C-A-I Vds TD Long Sack Brennan Armstrong 15-19-1 167 1 22 2 Receiving TAR No. Yards YAC TD Long Dontayvion Wicks 8 7 80 2 0 2 1 Outage of the section 8 7 80 2 0 2 2 Mike Hollins 15-19-1 167 1 2 | -5 :16 of 4 of 1 -2 D Lg Av 0 7 7. | |
| No. Set 3 Not 3 3 | | |



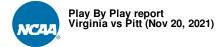


rd 0 ... 2

| 3rd Quarter | |
|--|-------------------------|
| #66 J.Duenkel kickoff 65 yards to the PIT00, Touchback. Pitt drive starts at 15:00 | |
| 1-10 PIT25 #2 I.Abanikanda rush for 0 yards to the PIT25 (#4 E.Brown). 2-10 PIT25 #8 K.Pickett pass intercepted by #29 J.Blount at PIT45 #29 J.Blount return 33 yards to the PIT12 (#60 O.I | Drexel). |
| 2 plays, 0 yards, 00:39 Virginia drive starts at 14:21 | |
| 1-10 PIT12 #7 M.Hollins rush for 5 yards gain to the PIT07 (#0 J.Petrishen; #92 T.Bentley). | |
| 2-5 PIT07 #99 K.Thompson pass incomplete to #85 G.Misch. 3-5 PIT07 #5 B.Armstrong sacked for loss of 5 yards to the PIT12 (#5 D.Alexandre). | |
| (12:57) Timeout by UVA. 4-10 PIT12 #53 B.Farrell field goal attempt from 30 yards GOOD, clock 12:53. | |
| Virginia 24, Pitt 24. | |
| 4 plays, 0 yards, 01:28 | |
| #66 J.Duenkel kickoff 65 yards to the PIT00, Touchback. Pitt drive starts at 12:53 | |
| 1-10 PIT25 #8 K.Pickett pass incomplete to #3 J.Addison. | |
| 2-10 PIT25 #22 V.Davis rush for 3 yards gain to the PIT28 (#90 J.Carter). 3-7 PIT28 #8 K.Pickett pass incomplete to #22 V.Davis QB hurried by #4 E.Brown and #7 N.Taylor. | |
| 4-7 PIT28 #98 K.Christodoulou punt 49 yards to the UVA23 fair catch by #4 B.Kemp at UVA23 PENALTY UVA Equip | ment Violation |
| declined. 3 plays, 3 yards, 00:52 | |
| Virginia drive starts at 12:01 1-10 UVA23 PENALTY UVA False Start (#55 O.Oluwatimi) 5 yards from UVA23 to UVA18. NO PLAY. | |
| 1-15 UVA18 #5 B.Armstrong sacked for loss of 9 yards to the UVA09 (#5 D.Alexandre). | |
| 2-24 UVA09 #5 B.Armstrong pass incomplete to #99 K.Thompson PENALTY UVA Illegal Motion declined. | |
| 3-24 UVA09 #5 B.Armstrong sacked for loss of 1 yard to the UVA08 (#6 J.Morgan, #8 C.Kancey). 4-25 UVA08 #16 J.Finn punt 47 yards to the PIT45, out of bounds. | |
| 3 plays, -15 yards, 01:36 | |
| Pitt drive starts at 10:25 1-10 PIT45 #9 R.Hammond Jr. rush for 12 yards gain to the UVA43 (#29 J.Blount), 1ST DOWN. | R15 |
| 1-10 UVA43 #8 K.Pickett pass complete to #3 J.Addison for 4 yards to the UVA39 (#3 A.Johnson). | 115 |
| 2-6 UVA39 #9 R.Hammond Jr. rush for 5 yards gain to the UVA34 (#3 A.Johnson). | |
| 3-1 UVA34 #9 R.Hammond Jr. rush for 0 yards to the UVA34 (#7 N.Taylor). 4-1 UVA34 #8 K.Pickett pass complete to #3 J.Addison for 34 yards to the UVA00 TOUCHDOWN, clock 08:32, 1ST D | OWN. P16 |
| UVA03 #91 S.Scarton kick attempt good. | |
| Virginia 24, Pitt 31. | |
| <i>5 plays, 55 yards, 01:53</i> #90 B.Sauls kickoff 65 yards to the UVA00, Touchback. Virginia drive starts at 08:32 | |
| 1-10 UVA25 #5 B.Armstrong pass complete to #2 R.Henry for 32 yards to the PIT43 (#31 E.Hallett), 1ST DOWN. | P18 |
| 1-10 PIT43 #5 B.Armstrong pass incomplete to #99 K.Thompson. | |
| 2-10 PIT43 #99 K.Thompson rush for 7 yards gain to the PIT36 (#36 C.Pine; #5 D.Alexandre). 3-3 PIT36 #26 D.Darrington rush for 4 yards gain to the PIT32 (#0 J.Petrishen), 1ST DOWN. | R19 |
| 1-10 PIT32 #5 B.Armstrong pass complete to #3 D.Wicks for 19 yards to the PIT13 (#25 A.Woods), 1ST DOWN. | P20 |
| 1-10 PIT13 PENALTY UVA False Start (#70 B.Haskins) 5 yards from PIT13 to PIT18. NO PLAY. | |
| 1-15 PIT18 PENALTY PIT Offside (#87 H.Baldonado) 5 yards from PIT18 to PIT13. NO PLAY. 1-10 PIT13 #5 B.Armstrong pass complete to #0 J.Woods for 5 yards to the PIT08 (#31 E.Hallett), out of bounds. | |
| 2-5 PIT08 #99 K.Thompson rush for 8 yards gain to the PIT00 TOUCHDOWN, clock 05:06, 1ST DOWN. | R21 |
| PIT03 #53 B.Farrell kick attempt good. Virginia 31, Pitt 31. |] |
| 7 plays, 75 yards, 03:26 | |
| #66 J.Duenkel kickoff 65 yards to the PIT00, Touchback. Pitt drive starts at 05:06 | |
| 1-10 PIT25 #22 V.Davis rush for 9 yards gain to the PIT34 (#6 N.Jackson; #13 H.Stewart). | |
| 2-1 PIT34 #22 V.Davis rush for 11 yards gain to the PIT45 (#4 E.Brown), 1ST DOWN. | R17 |
| 1-10 PIT45 #8 K.Pickett pass incomplete QB hurried by #10 B.Smiley III. 2-10 PIT45 #22 V.Davis rush for 20 yards gain to the UVA35 (#29 J.Blount), out of bounds, 1ST DOWN. | R18 |
| 1-10 UVA35 PENALTY PIT False Start (#68 B.Zubovic) 5 yards from UVA35 to UVA40. NO PLAY. | |
| 1-15 UVA40 #8 K.Pickett pass complete to #18 S.Jacques-Louis for 21 yards to the UVA19 QB hurried by #13 H.Stewa 1ST DOWN. | art (#8 D.Bratton), P19 |
| 1-10 UVA19 #8 K.Pickett pass complete to #18 S.Jacques-Louis for 12 yards to the UVA07 (#13 H.Stewart), 1ST DOW | /N. P20 |
| 1-G UVA07 #8 K.Pickett pass incomplete to #3 J.Addison. | |
| 2-G UVA07 #8 K.Pickett pass complete to #3 J.Addison for 2 yards to the UVA05 (#8 D.Bratton). 3-G UVA05 #8 K.Pickett pass incomplete to #3 J.Addison QB hurried by #13 H.Stewart. | |
| 4-G UVA05 #91 S.Scarton field goal attempt from 23 yards GOOD, clock 01:46. | , |
| Virginia 31, Pitt 34. 10 plays, 70 yards, 03:20 | |
| #90 B.Sauls kickoff 65 yards to the UVA00, Touchback. | |
| Virginia drive starts at 01:46 | |
| 1-10 UVA25 #21 W.Taulapapa rush for 4 yards gain to the UVA29 (#9 B.Hill; #38 C.Bright). | |

1-10 UVA25 #21 W.Taulapapa rush for 4 yards gain to the UVA29 (#9 B.Hill; #38 C.Bright).
2-6 UVA29 #5 B.Armstrong pass incomplete to #98 J.Rodriguez.
3-6 UVA29 PENALTY UVA False Start (#98 J.Rodriguez) 5 yards from UVA29 to UVA24. NO PLAY.
3-11 UVA24 #5 B.Armstrong pass complete to #99 K.Thompson for 8 yards to the UVA32 (#9 B.Hill).

POWERED BY genius sports



4-3 UVA32 #16 J.Finn punt 36 yards to the PIT32 fair catch by #3 J.Addison at PIT32 PENALTY PIT Holding (#14 M.Williams) 10 yards from PIT32 to PIT22.

Pitt drive starts at 00:17

3 plays, 17 yards, 01:29

1-10 PIT22 #22 V.Davis rush for 0 yards to the PIT22 (#7 N.Taylor; #33 W.Weeks). (11:46) Timeout by PIT.

| | | Time | | 1st D | owns | | Conve | ersions | | | |
|----------|-------|-------|---|-------|------|---|-------|---------|---------|-----------|-----------|
| Summary | Score | Poss | R | Р | Х | Т | 3rd | 4td | Rushing | Passing | Penalties |
| Virginia | 10 | 07:59 | 2 | 2 | 0 | 4 | 1-4 | 0-0 | 8-13 | 4-8-0-64 | 3-15 |
| Pitt | 10 | 07:01 | 3 | 3 | 0 | 6 | 0-3 | 1-1 | 9-60 | 5-11-1-73 | 3-20 |





| THIRD QUARTER | | | | | | | | U\ | /A | | | | PIT | | | | |
|--|--|--------------------------------|---|-----------------------------|---|--------------|---|--|---------------------------------|------|----------------------|--------|-----------------------------------|------|---|--|--|
| Score | | | | | | | | 1 | 0 | | | | 10 | | | | |
| FIRST DOWNS | | | | | | | | 2 | 1 | | | | 6 | | | | |
| RUSHES-YARDS (NET |) | | | | | | | 8- | 13 | | | | 9-60 | | | | |
| PASSING YDS (NET) | | | | | | | | 6 | 4 | | | | 73 | | | | |
| Passes Cmp-Att-Int | | | | | | | | 4-8 | | | 5-11-1 | | | | | | |
| TOTAL OFFENSE PLA | YS-YAF | RDS | | | | | | 16- | 16-77 | | | | | | | | |
| Fumble Returns-Yards | | | | | | | | 0- | -0 | | | | 0-0 | | | | |
| Punt Returns-Yards | | | | | | | | 0- | | 0-0 | | | | | | | |
| Kickoff Returns-Yards | | | | | | | | 0- | 0 | | 0-0 | | | | | | |
| Interception Returns-Ya | rds | | | | | | | 1-3 | 33 | | | 0-0 | | | | | |
| Punts (Number-Avg) | | | | | | | | 2-4 | 1.5 | | | 1-49.0 | | | | | |
| Fumbles-Lost | | | | | | | | 0- | -0 | | | 0-0 | | | | | |
| Penalties-Yards | | | | | | | | 3- | 15 | | | | 3-20 | | | | |
| Possession Time | | | | | | | | 07: | 59 | | | | 07:01 | | | | |
| Third-Down Conversions | s | | | | | | | 1 0 | f 4 | | | | 0 of 3 | | | | |
| Fourth-Down Conversion | ns | | | | | | | 0 0 | f O | | | | 1 of 1 | | | | |
| Red-Zone Scores-Chan | ces | | | | | | | 2- | 2 | | | | 2-2 | | | | |
| | | VIRGI | NIA | | | | | | | PIT | т | | | | | | |
| Rushing | No. | Gain | Loss | Net | TD | Lg | Avg | Rushing | No. | Gain | Loss | Net | TD | Lg | Avç | | |
| Keytaon Thompson | 2 | 15 | 0 | 15 | 1 | 8 | 7.5 | Vincent Davis | 5 | 43 | 0 | 43 | 0 | 20 | 8.6 | | |
| Mike Hollins | 1 | 5 | 0 | 5 | 0 | 5 | 5.0 | Rodney Hammond Jr. | 3 | 17 | 0 | 17 | 0 | 12 | 5.7 | | |
| Devin Darrington | 1 | 4 | 0 | 4 | 0 | 4 | 4.0 | Israel Abanikanda | 1 | 0 | 0 | 0 | 0 | 0 | 0.0 | | |
| Wayne Taulapapa | 1 | 4 | 0 | 4 | 0 | 4 | 4.0 | | | | | | | | | | |
| Passing | C-A-I | Y | ′ds T | D | Long | | Sack | Passing | C-A- | 4 | Yds | TD | Long | 1 | Sack | | |
| Brennan Armstrong | 4-7-0 64 | | 64 | 0 | 32 | | 3 | Kenny Pickett | 5-11- | 1 | 73 | 1 34 | | 34 0 | | | |
| Keytaon Thompson | 0-1-0 0 | | 0 0 | | | 0 | · | | | | | | | | | | |
| Receiving | TAR | No. | Yards | YA | СТ | D | Long | Receiving | TAR | No. | Yards | YA | C . | ГD | Long | | |
| Ra'Shaun Henry | 1 | 1 | 32 | 3 | с С |) | 32 | Jordan Addison | 6 | 3 | 40 | 13 | 3 | 1 | 34 | | |
| Dontayvion Wicks | 1 | 1 | 19 | 5 | i (| C | 19 | Shocky Jacques-Louis | 3 | 2 | 33 | 26 | 6 | 0 | 21 | | |
| Keytaon Thompson | 3 | 1 | 8 | 2 | : C |) | 8 | Vincent Davis | 1 | 0 | 0 | 0 | | 0 | 0 | | |
| Jelani Woods | 1 | 1 | 5 | 1 | C | C | 5 | | | | | | | | | | |
| Punting | No. | Yds | Avg | Lon | a l | n20 | TB | Punting | No. | Yds | Avg | Lon | a | In20 | тв | | |
| <u> </u> | | 83 | 41.5 | 47 | <u> </u> | 0 | 0 | Kirk Christodoulou | 1 | 49 | 49.0 | 49 | 0 | 0 | 0 | | |
| Jacob Finn | 2 | 83 | | | | | | Punt Returns | No. | | Yards | 1 | D | L | ona | | |
| Jacob Finn Punt Returns | 2 No. | 63 | Yards | Т | ΓD | Long | | 1 unit neturns | | | | | | 14 | Long | | |
| | | 63 | Yards Yards | | rd rd | | • | Kick Returns | No. | | Yards | 1 | D D | Long | | | |
| Punt Returns Kick Returns | No. No. | | Yards | Т | ٢D | | ong | Kick Returns | No. | A | | | | | • | | |
| Punt Returns Kick Returns Tackles | No. No. UA-A | 4 | Yards Total | T | FD Sacks | | ong TFL | Kick Returns Tackles | No. UA-/ | | Total | | Sacks | | TFL | | |
| Punt Returns Kick Returns Tackles Anthony Johnson | No. No. UA-A 2-0 | A | Yards Total 2 | T | FD Sacks 0.0 | | ong TFL 0.0 | Kick Returns Tackles Deslin Alexandre | No. UA-/ 2-1 | | Total 3 | | Sacks 2.0 | | TFL 2.0 | | |
| Punt Returns Kick Returns Tackles Anthony Johnson Darrius Bratton | No. No. UA-A 2-0 2-0 | A | Yards Total 2 2 | T | FD Sacks 0.0 0.0 | | 0.0 0.0 | Kick Returns Tackles Deslin Alexandre Brandon Hill | No. UA-/ 2-1 1-1 | | Total 3 2 | | Sacks 2.0 0.0 | | TFL 2.0 0.0 | | |
| Punt Returns Kick Returns Tackles Anthony Johnson Darrius Bratton Elliott Brown | No. No. UA-A 2-0 2-0 2-0 | A | Yards Total 2 2 2 2 | T | FD Sacks 0.0 0.0 0.0 | | ong TFL 0.0 0.0 0.0 0.0 | Kick Returns Tackles Deslin Alexandre Brandon Hill Erick Hallett | No. UA- 2-1 1-1 2-0 | | Total 3 2 2 | | Sacks 2.0 0.0 0.0 | | TFL 2.0 0.0 0.0 | | |
| Punt Returns Kick Returns Tackles Anthony Johnson Darrius Bratton Elliott Brown Hunter Stewart | No. No. UA-A 2-0 2-0 2-0 1-1 | A | Yards Total 2 2 | T | FD Sacks 0.0 0.0 | | 0.0 0.0 | Kick Returns Tackles Deslin Alexandre Brandon Hill | No. UA-/ 2-1 1-1 | | Total 3 2 | | Sacks 2.0 0.0 | | TFL 2.0 0.0 0.0 0.0 | | |
| Punt Returns Kick Returns Tackles Anthony Johnson Darrius Bratton Elliott Brown Hunter Stewart Qtr Time Scoring Pl | No. No. UA-4 2-0 2-0 2-0 1-1 | A | Yards Total 2 2 2 2 2 2 | T S | FD Sacks 0.0 0.0 0.0 | | ong TFL 0.0 0.0 0.0 0.0 | Kick Returns Tackles Deslin Alexandre Brandon Hill Erick Hallett | No. UA- 2-1 1-1 2-0 | | Total 3 2 2 | | Sacks 2.0 0.0 0.0 | | TFL 2.0 0.0 0.0 0.0 V-H | | |
| Punt Returns Kick Returns Tackles Tackles Darrius Bratton Darrius Bratton Elliott Brown Hunter Stewart Otr Time Scoring Pl 3rd<12:53 | No. No. UA-4 2-0 2-0 1-1 B.Farrell | A | Yards Total 2 2 2 2 7 FG, 4-0, | T S 01:28 | Sacks 0.0 0.0 0.0 0.0 0.0 0.0 | L | ong TFL 0.0 0.0 0.0 0.0 0.0 | Kick Returns Tackles Deslin Alexandre Brandon Hill Erick Hallett John Petrishen | No. UA- 2-1 1-1 2-0 | | Total 3 2 2 | | Sacks 2.0 0.0 0.0 | | TFL 2.0 0.0 0.0 0.0 0.0 3-0 | | |
| Punt Returns | No. No. UA-A 2-0 2-0 2-0 B.Farrell Addison | A I 30 yd 34 yd p | Yards Total 2 2 2 2 FG, 4-0, pass from | T S 01:28 1 #8 K.F | FD Sacks 0.0 0.0 0.0 0.0 0.0 Pickett | L((#91 : | ong TFL 0.0 0.0 0.0 0.0 S.Scarton | Kick Returns Tackles Deslin Alexandre Brandon Hill Erick Hallett John Petrishen kick), 5-55, 01:53 | No. UA- 2-1 1-1 2-0 | | Total 3 2 2 | | Sacks 2.0 0.0 0.0 | | TFL 2.0 0.0 0.0 | | |



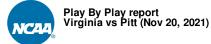


1+h 0

| | | 4th Quarter | |
|-------------|----------------|---|-------------|
| | | #8 K.Pickett pass complete to #3 J.Addison for 13 yards to the PIT35 QB hurried by #29 J.Blount (#7 N.Taylor; #3 A.Johnson), 1ST DOWN. | P21 |
| 2-6 | PIT39 | #9 R.Hammond Jr. rush for 4 yards gain to the PIT39 (#6 N.Jackson). #8 K.Pickett pass complete to #3 J.Addison for 11 yards to the PIT50 (#3 A.Johnson), out of bounds, 1ST DOWN. | P22 |
| | | #9 R.Hammond Jr. rush for 7 yards gain to the UVA43 (#33 W.Weeks). | Doo |
| 2-3 | | #9 R.Hammond Jr. rush for 4 yards gain to the UVA39 (#19 O.Agunloye), 1ST DOWN. | R23 |
| 2-5 | | #9 R.Hammond Jr. rush for 5 yards gain to the UVA34 (#3 A.Johnson; #33 W.Weeks), out of bounds. #8 K.Pickett rush for 4 yards gain to the UVA30 (#6 N.Jackson). (11:46) Timeout by PIT. | |
| 3-1 | UVA30 | #8 K.Pickett pass incomplete broken up by #33 W.Weeks QB hurried by #29 J.Blount and #33 W.Weeks. | |
| 4-1 | | #12 N.Patti pass incomplete to #5 J.Wayne QB hurried by #6 N.Jackson, 1ST DOWN, PENALTY UVA Pass Interference (#9 C.King) 14 yards from UVA30 to UVA16, 1ST DOWN. NO PLAY. | X24 |
| | | #9 R.Hammond Jr. rush for 2 yards gain to the UVA14 (#33 W.Weeks). | |
| 2-8 | | #9 R.Hammond Jr. rush for 4 yards gain to the UVA10 (#1 N.Grant). | |
| 3-4 4-4 | UVA10 UVA10 | #8 K.Pickett pass incomplete to #86 G.Bartholomew broken up by #33 W.Weeks QB hurried by #33 W.Weeks. #91 S.Scarton field goal attempt from 28 yards GOOD nullified by penalty, clock 10:32 PENALTY UVA Offside 5 yards from UVA10 to UVA05, 1ST DOWN. NO PLAY. | X25 |
| 1-G | UVA05 | #8 K.Pickett pass incomplete to #5 J.Wayne QB hurried by #6 N.Jackson and #19 O.Agunloye PENALTY PIT Ineligible | |
| | | Downfield on Pass (#68 B.Zubovic) 5 yards from UVA05 to UVA10. NO PLAY. | |
| | | #12 N.Patti pass incomplete to #9 R.Hammond Jr. QB hurried by #13 H.Stewart and #4 E.Brown. | |
| | | #8 K.Pickett pass complete to #3 J.Addison for 9 yards to the UVA01 (#6 N.Jackson). #9 R.Hammond Jr. rush for 1 yard gain to the UVA00 TOUCHDOWN, clock 09:43. | |
| J-U | | #91 S.Scarton kick attempt good. | |
| | | Virginia 31, Pitt 41. | |
| | | <i>15 plays, 78 yards, 05:34</i> #90 B.Sauls kickoff 59 yards to the UVA06 fair catch by #4 B.Kemp at UVA06. | |
| Virgi | nia drive | starts at 09:43 | |
| | | #5 B.Armstrong pass complete to #3 D.Wicks for 36 yards to the PIT39 (#12 M.Devonshire), 1ST DOWN, PENALTY PIT | P22 |
| 1 10 | | Pass Interference declined. | P23 |
| 1-10 | | #5 B.Armstrong pass complete to #2 R.Henry for 39 yards to the PIT00 TOUCHDOWN, clock 09:18, 1ST DOWN. #53 B.Farrell kick attempt good. | F23 |
| | | Virginia 38, Pitt 41. | |
| | | 2 plays, 75 yards, 00:25 | |
| Ditt d | lrivo eta | #66 J.Duenkel kickoff 65 yards to the PIT00, Touchback. ts at 09:18 | |
| | | #22 V.Davis rush for 8 yards gain to the PIT33 (#6 N.Jackson). | |
| | | #22 V.Davis rush for 11 yards gain to the PIT44 (#6 N.Jackson), 1ST DOWN. | R26 |
| | | #22 V.Davis rush for 5 yards gain to the PIT49 (#10 B.Smiley III; #33 W.Weeks). | |
| | | #8 K.Pickett rush for 3 yards gain to the UVA48 (#10 B.Smiley III), out of bounds. | |
| | | #8 K.Pickett sacked for loss of 11 yards to the PIT41 (#6 N.Jackson). #98 K.Christodoulou punt 37 yards to the UVA22. | |
| | | 5 plays, 16 yards, 02:41 | |
| | | starts at 06:37 | |
| 1-10 | UVA22 | #7 M.Hollins rush for 1 yard loss to the UVA21 (#36 C.Pine). #5 B.Armstrong pass complete to #99 K.Thompson for 22 yards to the UVA43 (#38 C.Bright), 1ST DOWN. | P24 |
| | | #5 B.Armstrong pass complete to #99 K.Thompson for 3 yards to the UVA45 (#38 C.Bright). | 124 |
| | | Virginia rush for 7 yards loss to the UVA39 fumbled by Virginia at UVA46 recovered by UVA #26 D.Darrington at UVA39 (#8 | |
| 0.01 | | C.Kancey). | |
| 3-21 | | #5 B.Armstrong pass complete to #0 J.Woods for 8 yards to the UVA40 (#38 C.Bright), out of bounds. #16 J.Finn punt 37 yards to the PIT23 fair catch by #3 J.Addison at PIT23. | |
| 4 10 | 01/140 | 5 plays, 18 yards, 02:50 | |
| | | ts at 03:47 | |
| 1-10 2-3 | | #9 R.Hammond Jr. rush for 7 yards gain to the PIT30 (#6 N.Jackson; #33 W.Weeks). #9 R.Hammond Jr. rush for 3 yards gain to the PIT33 (#90 J.Carter), 1ST DOWN. | R27 |
| | | #9 R.Hammond Jr. rush for 4 yards gain to the PIT35 (#90 3.Carter), TST DOWN. #9 R.Hammond Jr. rush for 4 yards gain to the PIT37 (#3 A.Johnson; #7 N.Taylor). | Π <i>21</i> |
| | | (02:28) Timeout by UVA. | |
| 2-6 | PIT37 | #9 R.Hammond Jr. rush for 1 yard gain to the PIT38 (#9 C.King). | |
| 3-5 | | (02:23) Timeout by UVA. #8 K.Pickett pass complete to #3 J.Addison for 62 yards to the UVA00 TOUCHDOWN, clock 02:10, 1ST DOWN. | P28 |
| | UVA03 | #91 S.Scarton kick attempt good. Virginia 38, Pitt 48. | |
| | | 5 plays, 77 yards, 01:37 | |
| | | #90 B.Sauls kickoff 55 yards to the UVA10 fair catch by #4 B.Kemp at UVA10 PENALTY UVA UNR: Unnecessary Roughness (#33 W.Weeks) 12 yards from UVA25 to UVA13. | |
| • | | starts at 02:10 #5 B.Armstrong pass complete to #0 J.Woods for 40 yards to the PIT47 (#9 B.Hill), 1ST DOWN. | P25 |
| | | #5 B.Armstrong pass incomplete to #99 K.Thompson. | 120 |
| | | #5 B.Armstrong pass incomplete to #2 R.Henry broken up by #9 B.Hill PENALTY PIT Targeting (#9 B.Hill) 15 yards from | X26 |
| 1-10 | PIT32 | PIT47 to PIT32, 1ST DOWN. NO PLAY. #5 B.Armstrong pass complete to #0 J.Woods for 10 yards to the PIT22 (#26 J.Tallandier), 1ST DOWN. | P27 |
| 1-10 | PIT22 | Virginia pass incomplete, Spike. | |
| 2-10 | PIT22 | #5 B.Armstrong pass complete to #99 K.Thompson for 8 yards to the PIT14 (#25 A.Woods), out of bounds. | |

3-2 PIT14 #5 B.Armstrong pass incomplete to #3 D.Wicks broken up by #21 D.Mathis.

POWERED BY **Senius sports**



4-2 PIT14 #5 B.Armstrong pass incomplete to #0 J.Woods.

7 plays, 73 yards, 00:51

Pitt drive starts at 01:19

1-10PIT14Pitt rush for 1 yard loss to the PIT13, End Of Play.2-11PIT13Pitt rush for 1 yard loss to the PIT12, End Of Play.

2 plays, -2 yards, 01:19

| | | | 1st Downs | | | Conve | ersions | | | | |
|----------|-------|-------|-----------|---|---|-------|---------|-----|---------|------------|-----------|
| Summary | Score | Poss | R | Р | Х | Т | 3rd | 4td | Rushing | Passing | Penalties |
| Virginia | 7 | 04:06 | 0 | 5 | 1 | 6 | 0-2 | 0-1 | 215 | 8-12-0-166 | 3-31 |
| Pitt | 14 | 10:54 | 3 | 3 | 2 | 8 | 2-5 | 0-0 | 19-60 | 4-7-0-95 | 2-20 |





| FOURTH QUARTER | | | | | | | | | VA | | | | PIT | | | |
|---|--------|-------|-----------|---------|---------|--------|---------------|--------------------|------------------|------|-------|-------|-------|--------|-------|--|
| Score | | | | | | | | | 7 | | | | 14 | | | |
| FIRST DOWNS | | | | | | | | | 6 | | | | 8 | | | |
| RUSHES-YARDS (NET |) | | | | | 215 | | | | | 19-6 | 0 | | | | |
| PASSING YDS (NET) | | | | | | 1 | 66 | | | | 95 | | | | | |
| Passes Cmp-Att-Int | | | | | | 8- | 12-0 | | | | 4-7-0 |) | | | | |
| TOTAL OFFENSE PLA | YS-YA | RDS | | | | | 14 | -151 | | | | 26-15 | 5 | | | |
| Fumble Returns-Yards | | | | | | | | (|)-0 | | | | 0-0 | | | |
| Punt Returns-Yards | | | | | | | | (|)-0 | | | | 0-0 | | | |
| Kickoff Returns-Yards | | | | | | | | (|)-0 | | | | 0-0 | | | |
| Interception Returns-Ya | ırds | | | | | | | (|)-0 | | | | 0-0 | | | |
| Punts (Number-Avg) | | | | | | | | 1- | 37.0 | | | | 1-37. | 0 | | |
| Fumbles-Lost | | | | | | | | | -0 | | | | 0-0 | | | |
| Penalties-Yards | | | | | | | | 3 | -31 | | | | 2-20 |) | | |
| Possession Time | | | | | | | | 04 | 1:06 | | | | 10:5 | 4 | | |
| Third-Down Conversion | S | | | | | | | 0 | of 2 | | | | 2 of | 5 | | |
| Fourth-Down Conversio | ns | | | | | | | 0 | of 1 | | | | 0 of | 0 | | |
| Red-Zone Scores-Chan | ces | | | | | | | |)-1 | | | | 0-0 | | | |
| | | VIRG | INIA | | | | | | | PIT | т | | | | | |
| Rushing | No. | Gain | Loss | Net | TD | Lg | Avg | Rushing | No. | Gain | Loss | Net | TD | Lg | Avg | |
| Mike Hollins | 1 | 0 | 1 | -1 | 0 | 0 | -1.0 | Rodney Hammond Jr. | 11 | 42 | 0 | 42 | 1 | 7 | 3.8 | |
| TEAM | 1 | 0 | 7 | -7 | 0 | 0 | -7.0 | Vincent Davis | 3 | 24 | 0 | 24 | 0 | 11 | 8.0 | |
| Devin Darrington | 0 | 0 | 7 | -7 | 0 | 0 | 0.0 | TEAM | 2 | 0 | 2 | -2 | 0 | 0 | -1.0 | |
| - | | | | | | | | Kenny Pickett | 3 | 7 | 11 | -4 | 0 | 4 | -1.3 | |
| Passing | C-A- | I | Yds | TD | Long | | Sack | Passing | C-A-I | Y | ds T | D | Lon | g | Sack | |
| Brennan Armstrong | 8-11-0 | | 166 1 | | 40 | | 0 | Kenny Pickett | 4-6-0 | ę | 95 | 1 | 62 | | 1 | |
| TEAM | 0-1-0 | | 0 0 | | 0 | | 0 | Nick Patti | 0-1-0 | | 0 | 0 | 0 | | 0 | |
| Receiving | TAR | No. | Yards | AY is | ст | D | Long | Receiving | TAR | No. | Yards | Y | AC | TD | Long | |
| Jelani Woods | 4 | 3 | 58 | 37 | 7 0 |) | 40 | Jordan Addison | 4 | 4 | 95 | 4 | 2 | 1 | 62 | |
| Keytaon Thompson | 4 | 3 | 33 | 11 | 1 0 |) | 22 | Gavin Bartholomew | 1 | 0 | 0 | 0 | | 0 0 | | |
| Ra'Shaun Henry 1 | | 1 | 39 | 6 | | 1 39 | | Rodney Hammond Jr. | 1 0 | | 0 | 0 0 | | 0 | | |
| Dontayvion Wicks | 2 | 1 | 36 | 0 | 0 |) | 36 | | | | | | | | | |
| Punting | No. | Yds | Avg | Lon | g li | n20 | тв | Punting | No. | Yds | Avg | Loi | ng | In20 | тв | |
| Jacob Finn | 1 | 37 | 37.0 | 37 | | 0 | 0 | Kirk Christodoulou | 1 | 37 | 37.0 | 3 | 7 | 0 | 0 | |
| Punt Returns | No. | | Yards T | | D Long | | ong | Punt Returns | Punt Returns No. | | Yards | | TD | | Long | |
| Kick Returns | No. | | Yards TD | | ſD | Long | | Kick Returns | No. | | Yards | | TD | | Long | |
| Tackles | UA-A | | Total S | | Backs | | TFL | Tackles | UA- | A | Total | | Sacks | | s TFL | |
| Nick Jackson | 6-1 7 | | 7 | 1.0 | | 1.0 | | Cam Bright | 3-0 | | 3 | | 0.0 | | 0.0 | |
| West Weeks | 2-3 | | 5 | 5 0.0 | | | 0.0 | A.J. Woods | 1-0 | | 1 | 1 0.0 | | .0 0.0 | | |
| Anthony Johnson | 1-3 | | 4 | 4 0.0 | | 0.0 | | Brandon Hill 1- | | | | 0.0 | | 0.0 | | |
| Ben Smiley III | 1-1 | | 2 | | 0.0 | | 0.0 | Calijah Kancey | 1-0 | | 1 | | 0.0 | | 1.0 | |
| Qtr Time Scoring P | | | | | | | | | | | | | | | V-H | |
| - | - | | | (1101.0 | | | | | | | | | | | 0-7 | |
| 4th 09:43 PIT - #9 R | Hammo | nd Jr | 1 vd rush | (#91 S | Scarton | I KICK | (). 15-78. Of | 5:34 | | | | | | | U-/ | |
| 4th 09:43 PIT - #9 R. 4th 09:18 UVA - #2 F | | | • | | | | , | | | | | | | | 7-7 | |

